

2020 Season in Review

PITTSBURGH STEELERS COMMUNICATIONS

Burt Lauten - Director of Communications Michael Bertsch - Communications Manager Angela Tegnelia - Communications Coordinator Thomas Chapman - Communications Intern



UPMC ROONEY SPORTS COMPLEX

PITTSBURGH STEELERS

3400 South Water Street • Pittsburgh, PA 15203 412-432-7820 • Fax: 412-432-7878

2020 SEASON IN-REVIEW

PITTSBURGH STEELERS

	WHAT'S INSIDE						
2-3	NFL Standings	151-152	Individual Game Highs				
4-6	Tomlin Final Press Conference	153	Drive Charts				
	SEASON IN REVIEW	154-157	Scoring Drives				
8-13	NFL Playoff Notes	158	Third/Fourth Down Conversions				
11	Steelers Record When	REGUI	AR-SEASON MISCELLANEOUS				
11	Steelers vectora mileti		STATISTICS				
13-26	Team Notes	160-163	Big Plays				
26-32	Mike Tomlin Notes	164-165	Sacks, Hurries, Passes Defended				
32-34	Offensive Team Notes	166	Opposing Quarterbacks				
35	Ben In The Record Book	167	Steelers vs. League (Differential)				
36	Ben By The Numbers	168-169	Game-by-Game Stats				
34-42	Ben Roethlisberger Notes	170	Steelers/Opponents Big Games				
42-46	Offensive Player Notes	171	Opening Drives By-The-Half				
47-57	Defensive Team Notes	172-184	Player Stats Breakdown				
57-65	Defensive Player Notes	185-187	Turnover Chart				
65-67	Special Teams Player Notes	188	Weekly Rankings				
68-83	Game Recaps	189-191	The Last Time				
84-88	Division Playoff Race	F	POSTSEASON STATISTICS				
89	NFL Rankings	193	Results				
90	Steeler In Domes	193-194	Individual Statistics				
91-92	Rushing Combinations	195	Game-by-Game Starters				
93-94	Receiving Combinations	196	Participation				
95	Starting QB Records	197	Individual Game Highs				
96-100	All-Time Individual Leaders	198	Drive Charts				
	FINAL ROSTERS	199	Scoring Drives				
102	Alphabetical Roster	200	Third/Fourth Down Conversions				
103	Numerical Roster	POSTSEAS	SON MISCELLANEOUS STATISTICS				
104	Practice Squad Roster	202	Big Plays				
105-106	Positional Roster	203-204	Sacks, Hurries, Passes Defended				
107	Roster By Experience	205	Opposing Quarterbacks				
108	How The Steelers Were Built	206	Steelers vs. League (Differential)				
109	Depth Chart	207	Game-by-Game Stats				
110-111	Transactions	208	Steelers/Opponents Big Games				
	STEELERS	209	Opening Drives By-The-Half				
113-138	Player Bios	210-211	Turnover Chart				
138-143	Supplemental Bios	212	Weekly Rankings				
REC	GULAR-SEASON STATISTICS		POSTSEASON HISTORY				
145	Results	214-215	Players In the Postseason				
145-147	Individual Statistics	216	Postseason Experience				
148	Game-by-Game Starters	217-253	Postseason Game Summaries				
149-150	Participation	217-253	Postseason Game Summaries				

www.Steelers.com

For all of the most up-to-date information on the Pittsburgh Steelers, visit the team's official website at www.steelers.com Updated daily, the website has the most extensive information on upcoming games and the most comprehensive news on the Steelers.

	5050 I	REGULAR SE	ASON SCHEDUL	E (12-4	Ð
Day	Date	Opponent	Location	TV	Time/Result
Mon.	Sept. 14	New York Giants	MetLife Stadium	ESPN	W, 26-16
Sun.	Sept. 20	Denver	Heinz Field	•	W, 26-21
Sun.	Sept. 27	Houston	Heinz Field	•	W, 28-21
Sun.	0ct. 4	BYE WEEK*			
Sun.	Oct. 11	Philadelphia	Heinz Field	FOX	W, 39-28
Sun.	Oct. 18	Cleveland	Heinz Field	•	W, 38-7
Sun.	0ct. 25	Tennessee*	Nissan Stadium	•	W, 27-24
Sun.	Nov. 1	Baltimore*	M&T Bank Stadium	•	W, 28-24
Sun.	Nov. 8	Dallas	AT&T Stadium	•	W, 24-19
Sun.	Nov. 15	Cincinnati	Heinz Field	FOX	W, 36-10
Sun.	Nov. 22	Jacksonville	EverBank Field	•	W, 27-3
Wed.	Dec. 2	Baltimore#	Heinz Field		W, 19-14
Mon.	Dec. 7	Washington#	Heinz Field	FOX	L, 17-23
Sun.	Dec. 13	Buffalo	New Era Field		L, 15-26
Mon.	Dec. 21	Cincinnati	Paul Brown Stadium	ESPN	L, 17-27
Sun.	Dec. 27	Indianapolis	Heinz Field	•	W, 28-24
Sun.	Jan. 3	Cleveland	FirstEnergy Stadium	•	L, 22-24

*The Steelers game at Tennessee originally scheduled for Week 4, was rescheduled for Week 7. Pittsburgh's game at Baltimore moved from Week 7 to Week 8. The Steelers bye week was moved from Week 8 to Week 4.

#The Steelers game vs. Baltimore, originally scheduled for Thanksgiving (Nov. 26), was postponed three times and ultimately moved to Dec. 2 (Wednesday). It forced Pittsburgh's next game vs. Washington to get moved from Dec. 6 (Sunday) to Dec. 7 (Monday).

2020 POSTSEASON SCHEDULE (0-1)

Day	Date	Opponent	Location	TV	Time/Result
Sun.	Jan. 10	Cleveland	Heinz Field		L, 37-48

NOTE: All times are Eastern | Home games in **Bold**

2021 OPPONENTS

AWAY					
Baltimore Ravens					
Cincinnati Bengals					
Cleveland Browns					
Buffalo Bills					
Green Bay Packers					
Kansas City Chiefs					
Los Angeles Chargers					
Minnesota Vikings					

@SteelersPRDept

The Steelers Communications Department has created a Twitter account — @SteelersPRDept — for media to follow for news and information relating to the team. The department's Twitter account is the primary platform for how the team disseminates news and information including press releases, media advisories, practice and media availability times and more.











AFC F	0	II I t .	D' ' '			1	ON STANDING		0 II DE		0	No
AFC East	Overall Record	Head to Head	Division Record	Common Games Record	Conf Record	Strength of Victory (Wins)	Strength of Schedule (Wins)	Conf PF + PA Rank	Overall PF + PA Rank	Common Game Net Pts	Overall Net Pts	
yx-Buffalo	13-3-0		6-0-0	0-0-0	10-2-0	.471 (98)	.512 (131)	8	18	0	126	16
Miami	10-6-0		3-3-0	0-0-0	7-5-0	.347 (55)	.467 (119)	12	21	0	66	1
New England	7-9-0		3-3-0	0-0-0	6-6-0	.429 (48)	.527 (135)	16	34	0	-27	-5
NY Jets	2-14-0		0-6-0	0-0-0	1-11-0	.656 (21)	.594 (152)	29	58	0	-214	-27
AFC North	Overall	Head to	Division	Common	Conf	Strength of	Strength of	Conf PF +	Overall PF	Common	Overall	Net
	Record	Head	Record	Games Record	Record	Victory (Wins)	Schedule (Wins)	PA Rank	+ PA Rank	Game Net Pts	Net Pts	TDs
yx-Pittsburgh	12-4-0		4-2-0	0-0-0	9-3-0	.448 (85)	.475 (120)	9	15	0	104	14
x-Baltimore	11-5-0	2	4-2-0	0-0-0	7-5-0	.401 (69)	.494 (125)	5	9	0	165	18
x-Cleveland	11-5-0	-2	3-3-0	0-0-0	7-5-0	.406 (70)	.451 (114)	16	35	0	-11	0
Cincinnati	4-11-1		1-5-0	0-0-0	4-8-0	.420 (28)	.529 (131)	23	51	0	-113	-14
AFC South	Overall	Head to	Division	Common	Conf	Strength of	Strength of	Conf PF +	Overall PF	Common	Overall	Net
	Record	Head	Record	Games Record	Record	Victory (Wins)	Schedule (Wins)	PA Rank	+ PA Rank	Game Net Pts	Net Pts	TDs
yx-Tennessee	11-5-0	0	5-1-0	0-0-0	8-4-0	.398 (70)	.475 (121)	13	28	0	52	7
x-Indianapolis	11-5-0	0	4-2-0	0-0-0	7-5-0	.384 (67)	.443 (113)	10	19	0	89	7
Houston	4-12-0		2-4-0	0-0-0	3-9-0	.219 (14)	.541 (138)	24	45	0	-80	-11
Jacksonville	1-15-0		1-5-0	0-0-0	1-11-0	.688 (11)	.549 (140)	31	61	0	-186	-20
AFC West	Overall	Head to	Division	Common	Conf	Strength of	Strength of	Conf PF +	Overall PF	Common	Overall	Net
	Record	Head	Record	Games Record	Record	Victory (Wins)	Schedule (Wins)	PA Rank	+ PA Rank	Game Net Pts	Net Pts	TDs
*zyx-Kansas City	14-2-0		4-2-0	0-0-0	10-2-0	.464 (104)	.465 (119)	8	16	0	111	13
Las Vegas	8-8-0		4-2-0	0-0-0	6-6-0	.477 (61)	.539 (138)	21	40	0	-44	-7
LA Chargers	7-9-0		3-3-0	0-0-0	6-6-0	.344 (38)	.482 (123)	20	41	0	-42	-4
Denver	5-11-0		1-5-0	0-0-0	4-8-0	.388 (31)	.566 (145)	25	53	0	-123	-12
	Overall Record	Head to Head	Division Record	Common Games Record	Conf Record	Strength of Victory (Wins)	Strength of Schedule (Wins)	Conf PF + PA Rank	Overall PF + PA Rank	Common Game Net Pts	Overall Net Pts	Net TDs
yx-Washington	7-9-0		4-2-0	0-0-0	5-7-0	.388 (42)	.459 (116)	16	29	0	6	0
NY Giants	6-10-0	0	4-2-0	0-0-0	5-7-0	.427 (40)	.502 (127)	21	40	0	-77	-11
Dallas	6-10-0	0	2-4-0	0-0-0	5-7-0	.333 (31)	.471 (119)	22	45	0	-78	-15
Philadelphia	4-11-1		2-4-0	0-0-0	4-8-0	.448 (30)	.537 (133)	28	46	0	-84	-6
NFC North	Overall Record	Head to Head	Division Record	Common Games Record	Conf Record	Strength of Victory (Wins)	Strength of Schedule (Wins)	Conf PF + PA Rank	Overall PF + PA Rank	Common Game Net Pts	Overall Net Pts	
*zyx-Green Bay	13-3-0		5-1-0	0-0-0	10-2-0	.387 (80)	.428 (109)	8	14	0	140	24
x-Chicago	8-8-0		2-4-0	0-0-0	6-6-0	.336 (43)	.488 (125)	19	36	0	2	-1
Minnesota	7-9-0		4-2-0	0-0-0	5-7-0	.366 (41)	.504 (129)	20	40	0	-45	2
Detroit	5-11-0		1-5-0	0-0-0	4-8-0	.350 (28)	.508 (130)	25	52	0	-142	-23
NFC South	Overall Record	Head to Head	Division Record	Common Games Record	Conf Record	Strength of Victory (Wins)	Strength of Schedule (Wins)	Conf PF + PA Rank	Overall PF + PA Rank	Common Game Net Pts	Overall Net Pts	
yx-New Orleans	12-4-0		6-0-0	0-0-0	10-2-0	.406 (78)	.459 (117)	6	10	0	145	20
x–Tampa Bay	11-5-0		4-2-0	0-0-0	8-4-0	.392 (69)	.488 (125)	6	11	0	137	17
Carolina	5-11-0		1-5-0	0-0-0	4-8-0	.388 (31)	.531 (136)	24	42	0	-52	-8
Atlanta	4-12-0		1-5-0	0-0-0	2-10-0	.391 (25)	.551 (141)	19	35	0	-18	-8
NFC West	Overall Record	Head to Head	Division Record	Common Games Record	Conf Record	Strength of Victory (Wins)	Strength of Schedule (Wins)	Conf PF + PA Rank	Overall PF + PA Rank	Common Game Net Pts	Overall Net Pts	
yx-Seattle	12-4-0	neau	4-2-0	0-0-0	9-3-0	.404 (77)	.447 (114)	13	23	0	88	13
yn "Jeallie	12-4-0											
<i>'</i>	10_6.0		3_3_N	1 0-0-0	Q_2_N	1 121 (77)	1 494 (176)	1 1 7	1 73	10	1 76	10
x-LA Rams Arizona	10-6-0 8-8-0		3-3-0	0-0-0	9-3-0 6-6-0	.484 (77) .441 (56)	.494 (126) .475 (121)	12	23	0	76 43	7

x - clinched playoff berth y - clinched division title

z - clinched first-round bye * - clinched home-field advantage







					202	O NFL	REGULA	R-SEASON	STANDINGS	6				
	AFC Team	Div	Overall Record	Head to Head	Div Seed (intra-div tie brkr)	Conf Record	Common Games Record	Strength of Victory (Wins)	Strength of Schedule (Wins)	Conf PF + PA Rank	Overall PF + PA Rank	Conf Net Pts	Overall Net Pts	
1	*zyx-Kansas City	West	14-2-0		1	10-2-0	0-0-0	.464 (104)	.465 (119)	8	16	100	111	13
2	yx-Buffalo	East	13-3-0		1	10-2-0	0-0-0	.471 (98)	.512 (131)	8	18	105	126	16
3	yx-Pittsburgh	North	12-4-0		1	9-3-0	0-0-0	.448 (85)	.475 (120)	9	15	86	104	14
4	yx-Tennessee	South	11-5-0		1	8-4-0	0-0-0	.398 (70)	.475 (121)	13	28	49	52	7
5	x-Baltimore	North	11-5-0	1	2	7-5-0	0-0-0	.401 (69)	.494 (125)	5	9	118	165	18
6	x-Cleveland	North	11-5-0	1(b)	3	7-5-0	0-0-0	.406 (70)	.451 (114)	16	35	-55	-11	0
7	x-Indianapolis	South	11-5-0	-1(a),-1(b)	2	7-5-0	0-0-0	.384 (67)	.443 (113)	10	19	41	89	7
8	Miami	East	10-6-0		2	7-5-0	0-0-0	.347 (55)	.467 (119)	12	21	34	66	1
9	Las Vegas	West	8-8-0		2	6-6-0	0-0-0	.477 (61)	.539 (138)	21	40	4	-44	-7
10	New England	East	7-9-0	1	3	6-6-0	0-0-0	.429 (48)	.527 (135)	16	34	23	-27	-5
11	LA Chargers	West	7-9-0	-1	3	6-6-0	0-0-0	.344 (38)	.482 (123)	20	41	-30	-42	-4
12	Denver	West	5-11-0		4	4-8-0	0-0-0	.388 (31)	.566 (145)	25	53	-75	-123	-12
13	Cincinnati	North	4-11-1		4	4-8-0	0-0-0	.420 (28)	.529 (131)	23	51	-77	-113	-14
14	Houston	South	4-12-0		3	3-9-0	0-0-0	.219 (14)	.541 (138)	24	45	-44	-80	-11
15	NY Jets	East	2-14-0		4	1-11-0	0-0-0	.656 (21)	.594 (152)	29	58	-142	-214	-27
16	Jacksonville	South	1-15-0		4	1-11-0	0-0-0	.688 (11)	.549 (140)	31	61	-137	-186	-20
	NFC Team	Div	Overall Record	Head to Head	Div Seed (intra-div tie brkr)	Conf Record	Common Games Record	Strength of Victory (Wins)	Strength of Schedule (Wins)	Conf PF + PA Rank	Overall PF + PA Rank	Conf Net Pts	Overall Net Pts	Net TDs
1	*zyx-Green Bay	North	13-3-0		1	10-2-0	0-0-0	.387 (80)	.428 (109)	8	14	98	140	24
2	yx-New Orleans	South	12-4-0		1	10-2-0	0-0-0	.406 (78)	.459 (117)	6	10	127	145	20
3	yx-Seattle	West	12-4-0		1	9-3-0	0-0-0	.404 (77)	.447 (114)	13	23	48	88	13
4	yx-Washington	East	7-9-0		1	5-7-0	0-0-0	.388 (42)	.459 (116)	16	29	17	6	0
5	x-Tampa Bay	South	11-5-0		2	8-4-0	0-0-0	.392 (69)	.488 (125)	6	11	90	137	17
6	x-LA Rams	West	10-6-0		2	9-3-0	0-0-0	.484 (77)	.494 (126)	12	23	72	76	10
7	x-Chicago	North	8-8-0		2	6-6-0	3-2-0	.336 (43)	.488 (125)	19	36	-36	2	-1
8	Arizona	West	8-8-0		3	6-6-0	1-4-0	.441 (56)	.475 (121)	12	25	27	43	7
9	Minnesota	North	7-9-0		3	5-7-0	0-0-0	.366 (41)	.504 (129)	20	40	-38	-45	2
10	San Francisco	West	6-10-0	1	4	4-8-0	0-0-0	.448 (43)	.549 (140)	20	38	-23	-14	3
11	NY Giants	East	6-10-0	-1	2	5-7-0	0-0-0	.427 (40)	.502 (127)	21	40	-41	-77	-11
12	Dallas	East	6-10-0		3	5-7-0	0-0-0	.333 (31)	.471 (119)	22	45	-68	-78	-15
13	Carolina	South	5-11-0	1	3	4-8-0	0-0-0	.388 (31)	.531 (136)	24	42	-46	-52	-8
14	Detroit	North	5-11-0	-1	4	4-8-0	0-0-0	.350 (28)	.508 (130)	25	52	-103	-142	-23
15	Philadelphia	East	4-11-1		4	4-8-0	0-0-0	.448 (30)	.537 (133)	28	46	-68	-84	-6
16	Atlanta	South	4-12-0		4	2-10-0	0-0-0	.391 (25)	.551 (141)	19	35	-56	-18	-8

x - clinched playoff berth y - clinched division title z - clinched first-round bye * - clinched home-field advantage



Opening Statement:

Good afternoon. Before we get into the football, there are a few people I wanted to acknowledge. The 2020 season was a challenge in some unusual ways. We really had some outstanding efforts and leadership in the areas of combating COVID, starting first and foremost with our central COVID worker in John Norwig and his staff and the medical staff. They did an awesome job in terms of relaying league protocols and working to develop an environment that kept us as safe as we possibly could be in the circumstance. They're to be commended for that. I would also be remiss if I didn't express gratitude to our IT department under the leadership of Scott Phelps. There was some alternative teaching and learning approaches utilized in this environment and we really had to test ourselves in some of those areas. I just thought the support we had in that area was outstanding. We were able to give and receive information. We were able to adjust and to keep development going. They're to be credited for that. Outstanding, outstanding efforts.

In regards to the ball, still experiencing the disappointment associated with our last performance. It's just tough to swallow, it's tough to accept. Coming to grips with that, assessing what transpired. Going through or starting the process of going through the normal things you do unfortunately at this time of year, I start first and foremost saying obviously I didn't anticipate being here in this position. Disappointed by it. Understand that we better make some changes in terms of the things we do. We better look at every aspect of it. Schematics, personnel, approach to business. I am committed to that. I am also committed to not sitting in this position and feeling the way we feel right now moving forward. Those are just the general thoughts and feelings. Not a lot of work has transpired in terms of bringing some of those thoughts and feelings to fruition. You know our building was closed in the early portion of this week to protect the group from COVID. We had a virtual team meeting yesterday. We have just begun the exit interview process and it will continue throughout the remainder of the week and into next week. I think before you proceed, first you have to assess and evaluate and summarize the things that have transpired. We'll diligently push through those things and let those discussions and discoveries be our guide in terms of how we formulate our plan to move forward. I'll always acknowledge that change is a part of our business, particularly this time of year, particularly when you experience the type of ending that we have. I'll acknowledge that is a truth. I am not going to get into a lot of details. It's not time for that. We just have so many meetings and things to discover and talk about in the upcoming days and maybe even weeks. There's free agency to ready ourselves for, draft preparation, look at salary cap ramifications. We're just at the very infancy of that process in terms of meeting and talking about what that looks like. Gathering even information about what the pre-draft process looks like. What the Combine might look like, professional days, pro days and things of that nature. But more than anything just coming to grips with how our season ended and working to maybe learn from that as we move forward. I can't sit here and tell you that I am ready to do that at this juncture. But that's not abnormal. We put a lot into these journeys so there's a lot at stake so that is probably a reasonable feeling as I sit here today.

From a health standpoint of our team, we're still going through the exit physical procedures. A lot of these injuries that transpired in season, those surgeries have already transpired, and those people are in the rehab process, guys like Bud Dupree, and Devin Bush, [Zach] Gentry, Zach Banner and others. If there are surgeries on the horizon for us at the end of the season those things will be discussed and planned in the upcoming days and weeks. Our intentions are always to move as swiftly as we can in those circumstances in an effort to not adversely affect the preparation process for the 2021 season.

I am just so appreciative of all of the efforts of players and coaches and support people like I mentioned after the game on Sunday night. That feeling remains the same, but the sting is still there. And it's probably going to be a while. Like I said it's natural. Hopefully we utilize those feelings as positive fuel for us as we make the necessary changes to get better and improve our positioning and position ourselves to pursue a World Championship next season.

Can you identify the reasons for the late season collapses the last three or four years? Is it fixable? (Gerry Dulac, Post-Gazette)

It is something that I am in the process of researching and working to identify and to make necessary changes to ensure that we are not having similar conversations as we move forward. It has been a disappointment. I will acknowledge that. I'm not going to maintain status quo and hope that the outcome changes. That's the definition of insanity.

You have a lot of guys contemplating retirement, when would you want to know that they are returning? (Joe Rutter, Tribune-Review)

I don't know what the timeline is for those types of decisions, to be honest. Like I mentioned, I'm still very much assessing what transpired and just beginning the process of evaluating what transpired and information gathering in an effort to plot a course in terms of moving forward. Those roads usually converge in the upcoming weeks or so, and I imagine that they will. I don't know that I have any level of anticipation specifically as I sit here of when that might be.

Did the 'bubble' that you have to deal with all year take a toll on the guys and did it just start to wear on them psychologically toward the end of the season? (Will Graves, Associated Press)

I'm sure there was a cumulative toll, but I'm sure that cumulative toll is shared by the entire National Football League. I don't know that has a significant baring in terms of the trajectory of our season. We better look to other things in terms of the analysis of that. Those issues and problems you mentioned were universal and thus fair.

You mentioned change, does that include changes on your coaching staff? Did anyone indicate this may be their last year with the team? Are you anticipating making any changes with your staff? (Dale Lolley, DK Pittsburgh

We haven't had any of those discussions. Change is a part of our business. I'll acknowledge the possibility for that. We are just beginning the process of having those types of meaty discussions that usually produce changes or non-changes. And so, it is that time of year. I anticipate those discussions happening and happening rather soon as we plot a course to move forward.

How would you assess the performance of your offensive and defensive coordinators? (Jeff Hathhorn, 93.7 the Fan)

I'm not ready to individually asses anything at this juncture. There is a level of disappointment in all our performances collectively, starting with my own, as I sit here. And that is what I will be doing in the subsequent days and the upcoming days as I begin to meet and talk.

As an organization, have you made a decision if you want Ben Roethlisberger back? Could you assess his play this year? (Mark Kaboly, The Athletic)

We haven't made any decisions about any of our personnel along those lines. As I mentioned, all of those discussions are interrelated, and we are just beginning to scratch the surface in terms of what 2021 looks like in terms of the make up of our team and the issues relative to it. In regards to Ben [Roethlisberger], I can't say enough about his performance this year. With the uncertainly coming off of injury, and particularly not having an opportunity to perform in preseason games and so forth, there really was a high level of concern about his health and his ability to perform. I can't say enough about his efforts. I can't say enough about the efforts of our medical staff and our rehabilitation stay that worked hand in hand with him to get him to that process and get him to stadiums this year. I was more than pleased with the performance of his health and his ability to stay up. In terms of the quality of his play and our play, we'll begin to assess that in the upcoming days, but in terms of him responding to the challenges that he specifically came into the season ready to face, spectacular.





T.J. Watt and Cameron Heyward said the playoff game loss was a lack of execution. Was it that or a number of other things? (Mike Prisuta, WDVE)

It was a lot of things. We didn't perform well. When I say we, I mean us, players and coaches. I think specifically when a game started in the manner that it did and we spotted them the type of points that we spotted them, I think it was going to make splash plays and types of things that we like to do with our defensive unit more difficult. I think that the trajectory of our game changes when you are down the way that you are down. That probably had a lot to do with some of the challenges. More than anything, we didn't perform well enough, and that is just the truth of it.

How do you start navigating an offseason with so many free agents when you don't know what the pre-draft process will look like? (Brooke Pryor, ESPN)

There's uncertainty in every season. You just comb through it page by page. And you start, first and foremost, with assessing your in-house things, the state of our team, the depth of our team, the issues relative to personnel with our team. And then we look at our looming potential free agents. I think that is the place we shop first and foremost. And then we look at the global map from that perspective. There's just so many meetings ahead of us, discussions that are ahead of us in regards to those things. The salary cap ramifications and the things we can do to get within compliance there. There's just a lot of work ahead. But that's not unusual. Maybe there are some unusual specific challenges, but just in general, it is challenging. The depths of it is challenging. So, there is a lot of work ahead.

Do you think it is realistic that Ben Roethlisberger will be back given the cap implications? (Alby Oxenreiter, WPXI)

I don't have a clear assessment of the overall impact of the cap ramifications, so I might not have a direct answer to your question, but I think it is reasonable to assume that there is a chance that he will be back, certainly. The depths of the ramifications of the cap discussions, I am not privy to as I sit here right now.

Is it possible to get back to the standard of making deep postseason runs with so much potential change or is this more of a one-year process in your mind? (Tim Benz, Tribune-Review)

It is our desire to be competitive, to compete for and pursue a world championship each and every year. As we begin this process to prepare for 2021, that will be our mindset, no doubt.

What is it like with a veteran player or two or three that has contributed a lot to your team, and you have to have the conversation with them that you can't have them back? (Jim Colony, 93.7 the Fan)

I've experienced that some of the years and it's never easy, but it is the nature of our game and this business. It's something that you come to understand.

Do you think the issues in the run game were related to personnel or scheme? (Ray Fittipaldo, Post-Gazette)

I think when you are dead last in anything, it is all the above. We better assess it as such. We will not accept our current position in that area. We cannot. We have to attack that and we will.

The salary cap is projected to not increase, how do you feel like that has changed your outlook going into the offseason? (Alan Saunders, Pittsburgh Sports Now)

It definitely has and will present some unique challenges for us, but I would imagine it's going to present similar challenges for all of us across the global landscape. We will be given a fair opportunity to pivot and to deal with those ramifications.

Do you feel like you had the physical personality you envisioned and what is the challenge when you are losing so many veterans that had that personality? (Aditi Kinkhabwala, NFL Network)

I think the personality is reflective of the makeup of the group. That is subject to change year in and year out. So, we will be working to establish what that's going to be in 2021 in an effort to have a consistent level of play, to be a consistent winner, to highlight our strengths and to minimize our weaknesses. That's what that is all about. In regards to were we able to attain that this year? I would have to say no. Just the overall trajectory of our group was not trending in the right direction over the second half of the season. Obviously, we weren't able to establish the things that we value in that regard in an effort to produce consistent wins and particularly consistent wins in the significant moments.

Do you expect Kevin Colbert to be back next year? There are reports out there that he has been offered other jobs, do you know anything about that? (Chris Adamski, Tribune-Review)

I've worked with Kevin [Colbert] for 14 years. We have an awesome working relationship. We communicate each and every day multiple times a day. We've communicated today. I look forward to beginning this process with him. I know next to nothing about the rumors of things that you mentioned.

How do you catch teams that have quarterbacks on their rookie deals when you don't have the same resources they might? (Will Graves, Associated Press)

That's been life for us for over a decade, the variables that you mentioned. Those guys are on rookie deals that teams are benefiting from that. I would imagine that they are in the process of earning deals and they will be in a similar circumstance that we are in and that's why they are still in the tournament. Those are things that are part of our business. I know when you have a quality quarterback and a quy that is capable of having you in that field, that's just the cost of doing business and I'm sure they're OK with doing that.

With the NFL getting more aggressive with fourth down situations, has your philosophy changed in recent years in whether to go for those types of situations? (Tom Reed, DK Pittsburgh Sports)

I think my general attitude or receptiveness has been more liberal. Again, I make decisions based on what is transpiring in stadiums, the flow of the game, how are units are playing, etc.

Are you still all in and are you as confident as you have ever been that you can achieve the success you have? (Mike Prisuta, WDVE)

Don't ask me about my confidence as I sit here today, man. I've just been kicked out of the single-elimination tournament. I probably can't give you a legitimate answer in terms of that. In terms of being all in? You bet.

How do you get back to getting the physicality that the Steelers brand is built around? (Brooke Pryor, ESPN)

That's part of the investigation that I mentioned in my opening statement. We are not going to answer those questions in one sitting or succinctly in one sentence. We will investigate, we will plot a course, and then we will plan and walk that course at the appropriate time.

How confident are you in Mason Rudolph moving forward? (Noah Strackbein, Sports Illustrated)

I thought he displayed that he took a step in growth and development in his performance, even though it was a small sample size. I would imagine that he is going to continue with that growth and development. We will see where that leads us in terms of what he is able to provide us. I'm excited that he was able to display that and I think it is reasonable for me to expect or him to expect that general trajectory to continue.





Can you talk about the positive trajectory of some of the players that are under contract next season? (Bo Marchionte, College2Pro)

I will say this, I was really pleased with the contributions and the level of maturity displayed by the draft class given the circumstances of how they came into the season. To get the type of contributions that we got from a Chase Claypool or a Kevin Dotson and the growth and development of some of the others over the course of the season, it is a tip of the cap to them and the people that worked alongside them, coaches—and not only the coaches, the other players and older players that mentored them. I was generally pleased with that and I'm excited about getting them in an offseason mentoring program that may be more normal and is reasonable to expect those types of contributions to continue to solidify and get better.

Is this loss hard to expect because it was a loss or because of where you were at 11-0? (Gerry Dulac, Post-Gazette)

It's all of the above. It is the loss, the nature of the loss, where we were, how we were trending. The fact that we are simply not playing this week. It's all something to deal with.

Is there any player you know you want to lock in for the future this offseason? (Aditi Kinkhabwala, NFL Network)

These guys know how I feel about them. That doesn't necessarily help get business done to make statements of that nature in this setting. I am appreciative of the efforts and the productivity and the capability of many of the men. I don't know that that is prudent at this time.

Have you had a talk with Art Rooney II about your performance? (Mark Kaboly, The Athletic)

We assess and meet continually and have since the end of the season and will continue. Those conversations and evaluations I'm sure will be intermingled in a lot of discussions as we proceed. I think that is normal business for us.

Do you have any confidence to hold on to some of the younger free agents? (Jim Colony, 93.7 the Fan)

I don't have a level of confidence that I can reference at this juncture, but just because I am gaining an understanding of the landscape in regards to the salary cap issues and how it could effect our decision making and prioritizing the things we need to get done. I'm very much in the information gathering stage there.





2020 Season In Review

- **♦ Season-In-Review Notes**
- **♦** Game Summaries
- **♦ AFC North Playoff Race Week-by-Week**
- → Steelers NFL Rankings
- **♦ Steelers in Domes (Since 1970)**
- **♦ Steelers Rushing/Receiving Combinations**
- ★ Steelers Quarterbacks Starting Records
- **♦ Steelers All-Time Leaders**





KINGS OF THE NORTH

- Pittsburgh captured the 2020 AFC North title, which marked the franchise's 24th overall division title, ninth since 2002 and fourth in the last seven years (2014, 2016, 2017 and 2020).
- The Steelers earned a division title for the 24th time since the 1970 AFL-NFL merger the most division crowns by an NFL team in that span.
- Pittsburgh clinched a playoff berth for the 32nd time since the 1970 AFL-NFL merger the most playoff berths by an NFL team in that span.
- Since the AFC North was adopted after the restructuring of the 2002 NFL season when the league realigned divisions after expanding to 32 teams, **Mike Tomlin** has won the division seven times (2007, 2008, 2010, 2014, 2016, 2017 and 2020).
- No other head coach has won the AFC North more than four times (John Harbaugh and Marvin Lewis).
- Pittsburgh's nine AFC North titles nearly equal the combined total from the rest of the division since 2002.

AFC NORTH TITLES

Team	Titles
Pittsburgh Steelers	9
Baltimore Ravens/ Cincinnati Bengals/ Cleveland Browns	10

AFC NORTH TITLES

Rank	Team	Titles
1.	Pittsburgh Steelers	9
2.	Baltimore Ravens	6
3.	Cincinnati Bengals	4
4.	Cleveland Browns	0

- There were six teams with one-or-fewer losses entering Week 8 of 2020, tied for the most such teams at that point of a season since at least 1970. Two of those teams, the Ravens and Steelers, met in Baltimore on Nov. 1 in a battle for first place in the AFC North.
- The Week 8 game marked the sixth divisional match-up where both teams had one-orfewer losses in Week 8 or later since 1970.
- The eventual division winner has won five of the six match-ups.

A COMMON FOE IN THE SAME YEAR

- The Steelers played Cleveland for the third time in 2020 when they met in the AFC Wild Card playoff game.
- With its 48-37 defeat vs. Cleveland, Pittsburgh dropped to 10-2 (.833) in the third matchup of the season, including 2–1 against the Browns (1994, 2002 and 2020).
- The following is a look at the Steelers' matchups when playing a team three times in the same season.

Date	Opponent	Result	Game
10/23/1978	vs. Houston Oilers	L, 24-17	Regular Season
12/3/1978	at Houston Oilers	W, 13-3	Regular Season
1/7/1979	vs. Houston Oilers	W, 34-5	AFC Championship
		,	
9/9/1979	vs. Houston Oilers	W, 38-7	Regular Season
12/10/1979	at Houston Oilers	L, 20-17	Regular Season
1/6/1980	vs. Houston Oilers	W, 27-13	AFC Championship
10/22/1989	at Houston Oilers	L, 27-0	Regular Season
12/3/1989	vs. Houston Oilers	L, 23-16	Regular Season
12/31/1989	vs. Houston Oilers	W, 26-23 (OT)	AFC Wild Card
9/11/1994	at Cleveland Browns	W, 17-10	Regular Season
12/18/1994	vs. Cleveland Browns	W, 17-7	Regular Season
1/7/1995	vs. Cleveland Browns	W, 29-9	AFC Divisional Playoff
			,
11/4/2001	vs. Baltimore Ravens	L, 13-10	Regular Season
12/16/2001	at Baltimore Ravens	W, 26-21	Regular Season
1/20/2002	vs. Baltimore Ravens	W, 27-10	AFC Divisional Playoff
9/29/2002	vs. Cleveland Browns	W, 16-13 (OT)	Regular Season
11/3/2002	at Cleveland Browns	W, 23-20	Regular Season
1/5/2003	vs. Cleveland Browns	W, 36-33	AFC Wild Card
10/23/2005	at Cincinnati Bengals	W, 27-13	Regular Season
12/4/2005	vs. Cincinnati Bengals	L, 38-31	Regular Season
1/8/2006	at Cincinnati Bengals	W, 31-17	AFC Wild Card
9/29/2008	vs. Baltimore Ravens	W, 23-20	Regular Season
12/14/2008	at Baltimore Ravens	W, 13-9	Regular Season
1/18/2009	vs. Baltimore Ravens	W, 23-14	AFC Championship
10/3/2010	vs. Baltimore Ravens	L, 17-14	Regular Season
12/5/2010	at Baltimore Ravens	W, 13-10	Regular Season
1/5/2011	vs. Baltimore Ravens	W, 31-24	AFC Divisional Playoff
9/11/2014	at Baltimore Ravens	L, 26-6	Regular Season
11/2/2014	vs. Baltimore Ravens	W, 43-23	Regular Season
1/3/2015	vs. Baltimore Ravens	L, 30-17	AFC Wild Card
11/1/2015	vs. Cincinnati Bengals	L, 16-10	Regular Season
12/13/2015	at Cincinnati Bengals	W, 33-20	Regular Season
1/9/2016	at Cincinnati Bengals	W, 18-16	AFC Wild Card
10/18/2020	vs. Cleveland Browns	W, 38-7	Regular Season
1/3/2020	at Cleveland Browns	L, 24-22	Regular Season
1/10/2020	vs. Cleveland Browns	L, 48-37	AFC Wild Card



STEELERS VS. TEAMS: PLAYOFFS

Total	36-25	.581
Jacksonville Jaguars	0-2	.000
Philadelphia Eagles*	0-1	.000
Detroit Lions	0-1	.000
Green Bay Packers**	0-1	.000
New England Patriots	1-4	.200
San Diego Chargers	1-2	.333
Denver Broncos	3-5	.375
Oakland/Los Angeles Raiders	3-3	.500
Miami Dolphins	2-2	.500
Kansas City Chiefs	1-1	.500
Dallas Cowboys**	2-1	.667
Buffalo Bills	2-1	.667
Cleveland Browns	2-1	.667
Houston Oilers/Tennessee Titans	3-1	.750
Baltimore Ravens	3-1	.750
Seattle Seahawks**	1-0	1.000
Minnesota Vikings**	1-0	1.000
Los Angeles Rams**	1-0	1.000
Arizona Cardinals**	1-0	1.000
New York Jets	2-0	1.000
Cincinnati Bengals	2-0	1.000
Baltimore/Indianapolis Colts	5-0	1.000

STEELERS IN THE WILD CARD

- The Steelers made their 12th appearance in an NFL Wild Card playoff in franchise history when they played host to the Cleveland Browns on Sunday, Jan. 10.
- Pittsburgh owns a 6-6 (.500) record in the Wild Card round.
- Pittsburgh is 3-4 (.429) in home Wild Card games.

WILD CARD GAME-BY-GAME

Date	Opponent	Result
1/9/1983	vs. San Diego Chargers	L, 31-28
12/31/1989	at Houston Oilers	W, 26-23
1/8/1994	at Kansas City Chiefs	L, 24-27 (OT)
12/29/1996	vs. Indianapolis Colts	W, 42-14
1/5/2003	vs. Cleveland Browns	W, 36-33
1/8/2006	at Cincinnati Bengals	W, 31-17
1/5/2008	vs. Jacksonville Jaguars	L, 31-29
1/8/2012	at Denver Broncos	L, 29-23
1/3/2015	vs. Baltimore Ravens	L, 30-17
1/9/2016	at Cincinnati Bengals	W, 18-16
1/8/2017	vs. Miami Dolphins	W, 30-12
1/10/2021	vs. Cleveland Browns	L, 48-37
TOTALS		6-6 (.500)

STEELERS PLAYOFF OT GAMES

- Pittsburgh's last overtime playoff game a loss at Denver in a 2011 Wild Card was the team's fifth overtime postseason game in franchise history.
- The Steelers are 2–3 in those contests (1–3 on the road), with all games being decided by six points (except for the Broncos game). All three of the Steelers' overtime losses have come on the road.

STEELERS IN PLAYOFF OVERTIME

Date	Opponent	Result	Round
12/31/1989	at Houston Oilers	W, 26-23	Wild Card
1/8/1994	at Kansas City Chiefs	L, 27-24	Wild Card
1/11/2003	at Tennessee Titans	L, 34-31	Divisional
1/15/2005	vs. New York Jets	W, 20-17	Divisional
1/8/2012	at Denver Broncos	L, 29-23	Wild Card

HEINZ FIELD: PLAYOFF HISTORY

- The Steelers have hosted 14 playoff games at Heinz Field since the stadium opened in 2001 - the second-most home postseason games in the NFL in the time span (New England, 23).
- Pittsburgh holds an 8-6 (.571) mark in playoff games at Heinz Field.

STEELERS HEINZ FIELD PLAYOFF GAME HISTORY

Date	Opponent	Result	Round
1/20/2002	Baltimore	W, 27-10	AFC Divisional Playoff
1/27/2002	New England	L, 24-17	AFC Championship
1/5/2003	Cleveland	W, 36-33	AFC Wild Card
1/15/2005	NY Jets	W, 20-17 (OT)	AFC Divisional Playoff
1/23/2005	New England	L, 41-27	AFC Championship
1/5/2008	Jacksonville	L, 31-29	AFC Wild Card
1/11/2009	San Diego	W, 35-24	AFC Divisional Playoff
1/18/2009	Baltimore	W, 23-14	AFC Championship
1/15/2011	Baltimore	W, 31-24	AFC Divisional Playoff
1/23/2011	NY Jets	W, 24-19	AFC Championship
1/3/2015	Baltimore	L, 30-17	AFC Wild Card
1/8/2017	Miami	W, 30-12	AFC Wild Card
1/14/2017	Jacksonville	L, 45-42	AFC Divisional Playoff
1/10/2021	Cleveland	L, 48-37	AFC Wild Card
TOTAL		8-6 (.571)	

MOST HOME PLAYOFF GAMES SINCE 2001

Rank	Team	Games
1.	New England Patriots	23
2.	Pittsburgh Steelers	14
3.	Green Bay Packers	13
4.	Seattle Seahawks	12
5.	Philadelphia Eagles	10

^{**} Super Bowl opponent

STEELERS IN THE DIVISIONAL ROUND

Pittsburgh owns a 16-10 (.615) record in its 26 Divisional Playoff games:

DIVISIONAL ROUND GAME-BY-GAME

Date	Opponent	Result
12/21/1947	vs. Philadelphia Eagles	L, 21-0
12/23/1972	vs. Oakland Raiders	W, 13-7
12/22/1973	at Oakland Raiders	L, 33-14
12/22/1974	vs. Buffalo Bills	W, 32-14
12/27/1975	vs. Baltimore Colts	W, 28-10
12/19/1976	at Baltimore Colts	W, 40-14
12/24/1977	at Denver Broncos	L, 34-21
12/30/1978	vs. Denver Broncos	W, 33-10
12/30/1979	vs. Miami Dolphins	W, 34-14
1/1/1984	at Los Angeles Raiders	L, 38-10
12/30/1984	at Denver Broncos	W, 24-17
1/7/1990	at Denver Broncos	L, 24-23
1/9/1993	vs. Buffalo Bills	L, 24-3
1		,
1/7/1995	vs. Cleveland Browns	W, 29-9
	vs. Cleveland Browns vs. Buffalo Bills	
1/7/1995		W, 29-9
1/7/1995 1/6/1996	vs. Buffalo Bills	W, 29-9 W, 40-21
1/7/1995 1/6/1996 1/5/1997	vs. Buffalo Bills at New England Patriots	W, 29-9 W, 40-21 L, 28-3
1/7/1995 1/6/1996 1/5/1997 1/3/1998	vs. Buffalo Bills at New England Patriots vs. New England Patriots	W, 29-9 W, 40-21 L, 28-3 W, 7-6
1/7/1995 1/6/1996 1/5/1997 1/3/1998 1/20/2002	vs. Buffalo Bills at New England Patriots vs. New England Patriots vs. Baltimore Ravens	W, 29-9 W, 40-21 L, 28-3 W, 7-6 W, 27-10
1/7/1995 1/6/1996 1/5/1997 1/3/1998 1/20/2002 1/11/2003	vs. Buffalo Bills at New England Patriots vs. New England Patriots vs. Baltimore Ravens at Tennessee Titans	W, 29-9 W, 40-21 L, 28-3 W, 7-6 W, 27-10 L, 34-31 (OT)
1/7/1995 1/6/1996 1/5/1997 1/3/1998 1/20/2002 1/11/2003 1/15/2005	vs. Buffalo Bills at New England Patriots vs. New England Patriots vs. Baltimore Ravens at Tennessee Titans vs. New York Jets	W, 29-9 W, 40-21 L, 28-3 W, 7-6 W, 27-10 L, 34-31 (OT) W, 20-17 (OT)
1/7/1995 1/6/1996 1/5/1997 1/3/1998 1/20/2002 1/11/2003 1/15/2005 1/15/2006	vs. Buffalo Bills at New England Patriots vs. New England Patriots vs. Baltimore Ravens at Tennessee Titans vs. New York Jets at Indianapolis Colts	W, 29-9 W, 40-21 L, 28-3 W, 7-6 W, 27-10 L, 34-31 (OT) W, 20-17 (OT) W, 21-18
1/7/1995 1/6/1996 1/5/1997 1/3/1998 1/20/2002 1/11/2003 1/15/2005 1/15/2006 1/11/2009	vs. Buffalo Bills at New England Patriots vs. New England Patriots vs. Baltimore Ravens at Tennessee Titans vs. New York Jets at Indianapolis Colts vs. San Diego Chargers	W, 29-9 W, 40-21 L, 28-3 W, 7-6 W, 27-10 L, 34-31 (OT) W, 20-17 (OT) W, 21-18 W, 35-24
1/7/1995 1/6/1996 1/5/1997 1/3/1998 1/20/2002 1/11/2003 1/15/2005 1/15/2006 1/11/2009 1/15/2011	vs. Buffalo Bills at New England Patriots vs. New England Patriots vs. Baltimore Ravens at Tennessee Titans vs. New York Jets at Indianapolis Colts vs. San Diego Chargers vs. Baltimore Ravens	W, 29-9 W, 40-21 L, 28-3 W, 7-6 W, 27-10 L, 34-31 (OT) W, 20-17 (OT) W, 21-18 W, 35-24 W, 31-24
1/7/1995 1/6/1996 1/5/1997 1/3/1998 1/20/2002 1/11/2003 1/15/2006 1/11/2009 1/15/2011 1/17/2016	vs. Buffalo Bills at New England Patriots vs. New England Patriots vs. Baltimore Ravens at Tennessee Titans vs. New York Jets at Indianapolis Colts vs. San Diego Chargers vs. Baltimore Ravens at Denver Broncos	W, 29-9 W, 40-21 L, 28-3 W, 7-6 W, 27-10 L, 34-31 (OT) W, 20-17 (OT) W, 21-18 W, 35-24 W, 31-24 L, 23-16

STEELERS IN THE AFC CHAMPIONSHIP

The Steelers have made 16 appearances in the AFC Championship. Pittsburgh has an 8-8 (.500) record in its 16 AFC Championship games.

AFC CHAMPIONSHIP GAME-BY-GAME

Date	Opponent	Result
12/31/72	vs. Miami Dolphins	L, 21-17
12/29/74	at Oakland Raiders	W, 24-13
1/4/76	vs. Oakland Raiders	W, 16-10
12/26/76	at Oakland Raiders	L, 24-7
1/7/79	vs. Houston Oilers	W, 34-5
1/6/80	vs. Houston Oilers	W, 27-13
1/6/85	at Miami Dolphins	L, 45-28
1/15/95	vs. San Diego Chargers	L, 17-13
1/14/96	vs. Indianapolis Colts	W, 20-16
1/11/98	vs. Denver Broncos	L, 24-21
1/27/02	vs. New England Patriots	L, 24-17
1/23/05	vs. New England Patriots	L, 41-27
1/22/06	at Denver Broncos	W, 34-17
1/18/09	vs. Baltimore Ravens	W, 23-14
1/23/11	vs. New York Jets	W, 24-18
1/22/17	at New England Patriots	L, 36-17
TOTAL		8-8 (.500)

The Steelers have made more AFC Championship games since the 1970 AFL-NFL merger than any franchise in history.

MOST AFC CHAMPIONSHIP GAME APPEARANCES SINCE 1970

Rank	Team	Games
1.	Pittsburgh Steelers	16
2.	New England Patriots	15
3.	Oakland Raiders	11
4.	Denver Broncos	10
5.	Miami Dolphins	7
	Indianapolis Colts	7
7.	Buffalo Bills	6
8.	Tennessee Titans	5
9.	Los Angeles Chargers	4
	New York Jets	4
	Baltimore Ravens	4
	Kansas City Chiefs	4



STEELERS RECORD WHEN				
	2020		2020	
Overall:	12-4	Leading after the first quarter:	4-0	
At Home:	7-1	Trailing after the first quarter:	5-2	
On the Road:	5-3	Tied after the first quarter:	3-2	
September	3-0	Leading at the Half:	9-0	
October	3-0	Trailing at the Half:	4-3	
November	3-0	Tied at the Half:	0-0	
December	2-3	Leading after three quarters:	9-1	
January	0-1	Trailing after three quarters:	3-3	
vs. AFC:	9-3	Tied after three quarters:	0-0	
vs. AFC North	4-2	Out-rushing the Opponent:	7-0	
vs. AFC East	0-1	Out-rushed by Opponent	5-4	
vs. AFC South	3-0	35 or More Rushing Attempts:	2-0	
vs. AFC West	1-0	Less Than 25 Passing Attempts:	1-0	
vs. NFC:	3-1	Led in Time of Possession:	8-0	
vs. NFC East	3-1	Trailed in Time of Possession:	4-4	
vs. NFC North	0-0	Led in Takeaway/Turnover Ratio:	9-0	
vs. NFC South	0-0	Even in Takeaway/Turnover Ratio:	2-1	
vs. NFC West	0-0	Trailed in Takeaway/Turnover Ratio:	1-3	
Win the coin toss:	8-0	Individual 100-Yard Rusher:	4-0	
Lose the coin toss:	4-4	Individual 300-Yard Passer:	4-2	
On Turf:	2-2	Individual 100-Yard Receiver:	3-1	
On Grass:	10-2	Individual Opponent 100-Yard Rusher:	1-1	
Scoring First:	8-2	Individual Opponent 300-Yard Passer:	0-0	
Opponent Scored First:	4-2	Individual Opponent 100-Yard Receiver:	4-1	
Scoring 20 or More Points:	11-1	Outdoors:	11-4	
Scoring Less Than 20 Points:	1-3	Indoors:	1-0	

ocorning Less main 20 Foline	5. 1-5 11100015.	1-0		
THE COACHES				
Coach	Position	Location		
Mike Tomlin	Head Coach	Sideline		
John Mitchell	Assistant Head Coach	Sideline		
Randy Fichtner	Offensive Coordinator	Sideline		
Matt Canada	Quarterbacks	Sideline		
James Daniel	Tight Ends	Press Box		
Ike Hilliard	Wide Receivers	Sideline		
Eddie Faulkner	Running Backs	Sideline		
Shaun Sarrett	Offensive Line	Sideline		
Adrian Klemm	Assistant Offensive Line	Press Box		
Keith Butler	Defensive Coordinator	Sideline		
Teryl Austin	Senior Defensive Assistant/Secondary	Press Box		
Tom Bradley	Defensive Backs	Sideline		
Karl Dunbar	Defensive Line	Sideline		
Jerry Olsavsky	Inside Linebackers	Sideline		
Danny Smith	Special Teams	Sideline		
Denzel Martin	Assistant Outside Linebackers	Press Box		
Blaine Stewart	Assistant Wide Receivers	Sideline		
Matt Symmes	Coaching Assistant	Press Box		

STEELERS SUPER BOWL HISTORY

- The Steelers are 36-26 (.581) in the postseason, including 21-12 (.636) at home, 9-12 (.429) on the road and 6-2 (.750) at neutral sites (Super Bowls IX, X, XIII, XIV, XXX, XL, XLIII and XLV).
- Pittsburgh has played in the Super Bowl three times since 2005 and the franchise's eight trips to the Super Bowl rank tied for second in NFL history with Dallas and Denver. New England leads the League with 11 Super Bowl appearances.
- The Steelers' six wins in the Super Bowl are tied with New England for the most in League history.

SUPER BOWL GAME-BY-GAME

Date	Opponent	Result	Site
1/12/75	Minnesota Vikings	W, 16-6	New Orleans, La.
1/18/76	Dallas Cowboys	W, 21-17	Miami, Fla.
1/21/79	Dallas Cowboys	W, 35-31	Miami, Fla.
1/20/80	Los Angeles Rams	W, 31-19	Pasadena, Calif.
1/28/96	Dallas Cowboys	L, 27-17	Tempe, Ariz.
2/5/06	Seattle Seahawks	W, 21-10	Detroit, Mich.
2/1/09	Arizona Cardinals	W, 27-23	Tampa, Fla.
2/6/11	Green Bay Packers	L, 31-25	Arlington, Texas
Total		6-2 (.750)	

MOST SUPER BOWL APPEARANCES (as of Jan. 20)

Rank	Team	Games
1.	New England Patriots	11
2.	Pittsburgh Steelers	8
	Dallas Cowboys	8
	Denver Broncos	8
5.	San Francisco 49ers	7
6.	Green Bay Packers	5
	New York Giants	5
	Oakland/L.A. Raiders	5
	Washington Redskins	5
	Miami Dolphins	5

MOST SUPER BOWL VICTORIES (as of Jan. 20)

Rank	Team	Games
1.	Pittsburgh Steelers	6
	New England Patriots	6
3.	San Francisco 49ers	5
	Dallas Cowboys	5
5.	Green Bay Packers	4
	New York Giants	4
7.	Oakland/L.A. Raiders	3
	Washington Redskins	3
	Denver Broncos	3
10.	Kansas City Chiefs	2
	Baltimore Ravens	2
	Indianapolis/Baltimore Colts	2
	Miami Dolphins	2





TOMLIN IN THE PLAYOFFS

- **Mike Tomlin** is only the second coach in NFL history to reach two Super Bowls in his first four seasons as a head coach (Joe Gibbs - Washington Redskins).
- The Steelers are 8-8 (.500) during the Tomlin era in the postseason, with four of the eight losses being by six points or less.
- Tomlin is the youngest coach in NFL history to win a Super Bowl.
- The following is a look at the youngest head coaches in Super Bowl history.

Season	Head Coach	Team	Year, Days	
2008	Mike Tomlin	Pittsburgh	36, 323*	
1995	Bill Cowher	Pittsburgh	38, 265	
1968	Don Shula	Baltimore	39, 8	
2002	Jon Gruden	Tampa Bay	39, 162	
1967	John Rauch	Oakland	40, 147	
* Age on F	* Age on Feb. 1, 2009			

- Mike Tomlin became just the seventh coach in NFL history to win a Super Bowl within his first two seasons as head coach.
- The following is a look at the eight coaches who have won a Super Bowl within their first two seasons.

Year	Head Coach	Team	Season
2017	Doug Pederson	Philadelphia Eagles	2nd
2008	Mike Tomlin	Pittsburgh Steelers	2nd
2000	Brian Billick	Baltimore Ravens	2nd
1995	Barry Switzer	Dallas Cowboys	2nd
1989	George Siefert	San Francisco 49ers	1st
1982	Joe Gibbs	Washington Redskins	2nd
1980	Tom Flores	Oakland Raiders	2nd
1971	Don McCafferty	Baltimore Colts	2nd

WINNINGEST ACTIVE COACHES: POSTSEASON

Rank	Coach	Years	Games	Wins	Losses	Win %
1.	Mike Priefer	1	1	1	0	1.000
2.	Bill Belichick	18	43	31	12	.721
3.	Kyle Shanahan	1	3	2	1	.667
	Doug Pederson	3	6	4	2	.667
	Matt LaFleur	2	3	2	1	.667
6.	Bruce Arians	3	5	3	2	.600
7.	John Harbaugh	9	19	11	8	.579
8.	Mike McCarthy	9	18	10	8	.556
	Jon Gruden	5	9	5	4	.556
10.	Andy Reid	16	30	16	14	.533
11.	Sean Payton	9	17	9	8	.529
12.	Pete Carroll	11	21	11	10	.524
13.	Mike Tomlin	9	16	8	8	.500
	Sean McVay	3	6	3	3	.500
	Mike Vrabel	2	4	2	2	.500
	Sean McDermott	3	4	2	2	.500
17.	Mike Zimmer	3	5	2	3	.400
18.	Ron Rivera	5	8	3	5	.375
19.	Frank Reich	2	3	1	2	.333
20.	Matt Nagy	2	2	0	2	.000
	Kevin Stefanski	1	1	0	1	.000

MISCELLANEOUS STEELERS POSTSEASON NOTES

- In 2005, the Steelers became the first No. 6 seed in NFL history to win the Super Bowl. Since then two other Wild Card teams have gone on to win the Super Bowl ('10 Green Bay, sixth seed and '07 Giants, fifth seed).
- Pittsburgh has played in 62 playoff games, which is second all-time behind Dallas (63).

MOST PLAYOFF GAMES IN NFL HISTORY

Rank	Team	Games
1.	Dallas Cowboys	63
2.	Pittsburgh Steelers	62
3.	Green Bay Packers	59
4.	New England Patriots	58
5.	San Francisco 49ers	53
6.	Minnesota Vikings	51
7.	New York Giants	49
	Los Angeles/St. Louis/Cleveland Rams	49
9.	Indianapolis/Baltimore Colts	48
10.	Philadelphia Eagles	46



Pittsburgh has registered 36 playoff victories, which ranks tied for second with Green Bay for second in League history.

MOST PLAYOFF WINS IN NFL HISTORY

Rank	Team	Wins
1.	New England/Boston Patriots	37
2.	Pittsburgh Steelers	36
	Green Bay Packers	36
4.	Dallas Cowboys	35
5.	San Francisco 49ers	32
6.	Oakland/L.A./Las Vegas Raiders	25
7.	New York Giants	24
8.	Washington Football Team	23
	Denver Broncos	23
	Indianapolis/Baltimore Colts	23
	Philadelphia Eagles	23

Pittsburgh's 36–26 (.581) all-time playoff record ranks fourth in NFL history.

HIGHEST PLAYOFF WIN PERCENTAGE IN NFL HISTORY (MIN. 30 GAMES)

Rank	Team	Wins	Losses	Win %
1.	New England/Boston Patriots	37	21	.638
2.	Green Bay Packers	36	23	.610
3.	San Francisco 49ers	32	21	.604
4.	Pittsburgh Steelers	36	26	.581
5.	Oakland/L.A./Las Vegas Raiders	25	19	.568
6.	Dallas Cowboys	35	28	.556
7.	Denver Broncos	23	19	.548
8.	Washington Football Team	23	20	.535
9.	Philadelphia Eagles	23	23	.500
10.	New York Giants	24	25	.490

- The Steelers won the AFC Central title a team–record six consecutive seasons from 1974-79. They also won four consecutive division titles from 1994-97.
- The Steelers won a team-record seven consecutive postseason games, including two Super Bowls (IX and X), from Dec. 22, 1974 through Dec. 19, 1976.
- Pittsburgh won six consecutive postseason games from Dec. 30, 1978 through Jan. 20, 1980, including victories in Super Bowls XIII and XIV.
- The Steelers have been shut out only once in the postseason, during the 1947 Eastern Division Playoff game, Dec. 21, 1947, versus the Philadelphia Eagles.
- The Steelers and Eagles finished that season with 8-4 records and tied for first place in the Eastern Division.
- In those days, there was only one NFL Championship Game, so the two Pennsylvania neighbors squared off for the right to face the Chicago Cardinals in the Championship
- The Eagles won, 21–0, but lost in the Championship Game, 28–21, to the Cardinals, the same franchise the Steelers faced in Super Bowl XLIII.

- The Steelers record for fewest points allowed in a playoff game is five, during a 34-5 win in the 1978 AFC Championship Game versus the Houston Oilers at Three Rivers Stadium, on Jan. 7, 1979.
- The Steelers allowed a team-high 45 points during a 45-28 AFC Championship Game road loss to the Miami Dolphins on Jan. 6, 1985.
- Pittsburgh has faced 22 different teams in the postseason and has a winning record against 12 of those opponents.
- The Steelers have split their postseason contests with three teams and have a losing record versus seven teams.

STEELERS ON MONDAY NIGHT

- Since Monday Night Football debuted in 1970, the Steelers have played in 75 contests and hold a 50-25 (.667) mark under the lights on Monday, including 27-5 (.844) at home and 23-20 (.535) on the road.
- Pittsburgh's 75 appearances on Monday Night Football rank tied for fourth in the NFL.

MOST MONDAY NIGHT FOOTBALL APPEARANCES

Rank	Team	Appearances
1.	Miami Dolphins	85
2.	Dallas Cowboys	83
3.	San Francisco 49ers	78
4.	Pittsburgh Steelers	75
	Denver Broncos	75
6.	Washington Football Team	74
7.	Chicago Bears	72
8.	Oakland/L.A./Las Vegas Raiders	71
9.	New York Giants	70
10.	Green Bay Packers	68

Pittsburgh's .667 winning percentage on Monday Night Football ranks second in the NFL.

BEST ALL-TIME MONDAY NIGHT FOOTBALL RECORD

Rank	Team	Record	Win Pct.
1.	Seattle Seahawks	28-10	.737
2.	Pittsburgh Steelers	50-25	.667
3.	San Francisco 49ers	49-29	.628
4.	Kansas City Chiefs	30-19	.612
5.	Carolina Panthers	10-7	.588
6.	Oakland/L.A./Las Vegas Raiders	41-29-1	.585
7.	Houston Oilers/Tennessee/Oilers/Titans	24-18	.571
8.	Philadelphia Eagles	37-28	.569
9.	Dallas Cowboys	47-36	.566
10.	Baltimore/Indianapolis Colts	23-18	.561





The Steelers' 50 victories on Monday Night Football rank first in the NFL.

MOST MONDAY NIGHT FOOTBALL VICTORIES

Rank	Team	Wins
1.	Pittsburgh Steelers	50
2.	San Francisco 49ers	49
3.	Dallas Cowboys	47
4.	Miami Dolphins	42
5.	Oakland/L.A./Las Vegas Raiders	41
6.	Philadelphia Eagles	37
7.	Green Bay Packers	35
8.	Denver Broncos	32
	Chicago Bears	32
10.	Kansas City Chiefs	30
	Minnesota Vikings	30
	St. Louis/Los Angeles Rams	30

- Pittsburgh's .844 home winning percentage on Monday Night Football ranks first in
- Pittsburgh has won 19 consecutive Monday Night Football home games. The Steelers last lost a MNF home game on Oct. 14, 1991 vs. New York Giants (23-20).

BEST ALL-TIME MONDAY NIGHT FOOTBALL HOME RECORD

Rank	Team	Record	Win Pct.
1.	Pittsburgh Steelers	27-5	.844
2.	Seattle Seahawks	20-6	.769
3.	Kansas City Chiefs	16-7	.696
4.	Baltimore/Indianapolis Colts	13-6	.684
5.	Oakland/L.A./Las Vegas Raiders	19-9	.679
6.	Green Bay Packers	18-9-1	.667
	San Francisco 49ers	28-14	.667
8.	Denver Broncos	24-13-1	.645
9.	Jacksonville Jaguars	7-4	.636
	Carolina Panthers	7-4	.636

The Steelers' 27 home victories on Monday Night Football rank third in the NFL.

MOST HOME MONDAY NIGHT FOOTBALL VICTORIES

Rank	Team	Victories
1.	Miami Dolphins	34
2.	San Francisco 49ers	28
3.	Pittsburgh Steelers	27
4.	Denver Broncos	24
5.	Philadelphia Eagles	22
6.	Dallas Cowboys	21
7.	Seattle Seahawks	20
8.	Oakland/L.A./Las Vegas Raiders	19
9.	New Orleans Saints	18
	Green Bay Packers	18

Pittsburgh's .535 road winning percentage on Monday Night Football ranks third in the NFL (minimum 30 appearances).

BEST ALL-TIME MONDAY NIGHT FOOTBALL ROAD RECORD

Rank	Team	Record	Win Pct.
1.	Dallas Cowboys	26-18	.591
2.	San Francisco 49ers	21-15	.583
3.	Pittsburgh Steelers	23-20	.535
4.	Oakland/L.A./Las Vegas Raiders	22-20-1	.523
5.	St. Louis/Los Angeles Rams	16-16	.500
6.	New England Patriots	14-18	.438
7.	Green Bay Packers	17-23	.425
8.	Chicago Bears	15-25	.375
9.	New York Giants	17-30-1	.365
10.	Washington Football Team	12-23	.343

The Steelers' 23 road victories on Monday Night Football rank second in the NFL.

MOST ROAD MONDAY NIGHT FOOTBALL VICTORIES

Rank	Team	Victories
1.	Dallas Cowboys	26
2.	Pittsburgh Steelers	23
3.	Oakland/L.A./Las Vegas Raiders	22
4.	San Francisco 49ers	21
5.	Green Bay Packers	17
	New York Giants	17
7.	St. Louis/Los Angeles Rams	16
8.	Chicago Bears	15
9.	New England Patriots	14
10.	Minnesota Vikings	13

STEELERS ON SUNDAY NIGHT

- Since Sunday Night Football debuted in 1978, the Steelers have played in 54 contests and hold a 29-25 (.537) mark under the lights on Sunday.
- Pittsburgh made one appearance on Sunday Night Football in 2020.
- Mike Tomlin has guided the Steelers to an 18-13 (.581) record on Sunday Night Football, including 9-7 (.563) at home and 9-6 (.643) on the road.
- Pittsburgh's 54 appearances on Sunday Night Football rank tied for second in the NFL.

MOST ALL-TIME SUNDAY NIGHT FOOTBALL APPEARANCES

Rank	Team	Appearances
1.	Dallas Cowboys	71
2.	Pittsburgh Steelers	54
	New England Patriots	54
4.	New York Giants	53
5.	Denver Broncos	50



• Pittsburgh's 29 victories on Sunday Night Football rank tied for third in the NFL.

MOST ALL-TIME SUNDAY NIGHT FOOTBALL VICTORIES

Rank	Team	Victories
1.	Dallas Cowboys	35
2.	New England Patriots	32
3.	Pittsburgh Steelers	29
	Green Bay Packers	29
5.	Denver Broncos	27

Pittsburgh's .537 winning percentage on Sunday Night Football ranks fifth in the NFL (minimum 45 games played).

BEST ALL-TIME SUNDAY NIGHT FOOTBALL RECORD (MIN. 45 GAMES PLAYED)

Rank	Team	Record	Win Pct.
1.	Green Bay Packers	29-16	.644
2.	New England Patriots	32-22	.593
3.	Philadelphia Eagles	26-22	.542
4.	Denver Broncos	27-23	.540
5.	Pittsburgh Steelers	29-25	.537

WORKING WEDNESDAY

- Thirty-nine games have been played on Wednesday in NFL history, but only two (including the Steelers-Ravens game in Week 12 of 2020) since 1949.
- Interestingly enough, the Steelers have played in 11 games on Wednesday in franchise
- In fact, Pittsburgh played its first four games on Wednesdays, all at home, in the 1933 inaugural season.
- The Steelers own a 5-6 (.455) record on Wednesday in franchise history.
- The Detroit Lions/Portsmouth Spartans (13) are the only NFL franchise with more games played on Wednesday in League history than the Steelers.

BROTHERLY LOVE

- Prior to Week 15 of 2019, the last known instance of three brothers appearing in the same NFL game was in 1927 when Joe, Cobb and Bill Rooney (all played for the Duluth Eskimos).
- It's now occurred three times in the last two NFL seasons, and all three involved the
- **S Terrell Edmunds** and **RB Trey Edmunds** squared off with their brother, Bills'LB Tremaine Edmunds, in Week 14 of 2020. The Edmunds' brothers also faced off in Week 15 of 2019.
- **LB T.J. Watt** and **FB Derek Watt** squared off with their brother, Texans DE J.J. Watt in Week 3 of 2020.

LET'S GO STREAKING

- With the 19-14 victory over Baltimore in Week 12 of 2020, Pittsburgh extended its winning streak to 11 consecutive games, which was tied for the second-longest streak overall and tied for the longest single-season winning streak in franchise history.
- The Steelers won 16-straight regular season games over the 2004 and 2005 seasons, and the 1975 Pittsburgh club won 11-straight regular season games.

LONGEST REGULAR-SEASON WINNING STREAKS IN FRANCHISE HISTORY (OVERALL)

Rank	From	То	Games
1.	Sept. 26, 2004	Sept. 18, 2005	16
2.	Sept. 14, 2020	Dec. 2, 2020	11
	Oct. 5, 1975	Dec. 13, 1975	11
4.	Oct. 17, 1976	Sept. 19, 1977	10
5.	Nov. 20, 2016	Sept. 17, 2017	9
	Nov. 19, 1978	Sept. 23, 1979	9
7.	Oct. 15, 2017	Dec. 10, 2017	8
	Oct. 29, 1995	Dec. 16, 1995	8
	Dec. 18, 1977	Oct. 15, 1978	8
	Nov. 26, 1972	Oct. 7, 1973	8

LONGEST REGULAR-SEASON WINNING STREAKS IN FRANCHISE HISTORY (SEASON)

Rank	From	То	Games
1.	Sept. 14, 2020	Dec. 2, 2020	11
	Oct. 5, 1975	Dec. 13, 1975	11
3.	Oct. 15, 2017	Dec. 10, 2017	8
	Oct. 29, 1995	Dec. 16, 1995	8

STEELERS FOLLOWING A BYE WEEK

- Since the bye week returned to the NFL in 1990, the Steelers have played in 32 contests following a bye week and hold a 20-12 (.625) record.
- Pittsburgh's 20 victories following a bye week rank tied for fifth in the NFL.

MOST VICTORIES FOLLOWING A BYE WEEK SINCE 1990

Rank	Team	Victories
1.	Denver Broncos	23
2.	Philadelphia Eagles	22
	Dallas Cowboys	22
4.	Buffalo Bills	21
5.	Pittsburgh Steelers	20
	Minnesota Vikings	20
	Indianapolis Colts	20

• Pittsburgh's .625 winning percentage following a bye week ranks tied for sixth in the

BEST ALL-TIME RECORD FOLLOWING A BYE WEEK SINCE 1990

Rank	Team	Record	Win Pct.
1.	Denver Broncos	23-9	.719
2.	Philadelphia Eagles	22-10	.688
	Dallas Cowboys	22-10	.688
4.	Baltimore Ravens	17-8	.680
5.	Buffalo Bills	21-11	.656
6.	Pittsburgh Steelers	20-12	.625
	Minnesota Vikings	20-12	.625
	Indianapolis Colts	20-12	.625





- Pittsburgh owns a 10–3 (.769) record following a bye week when playing at home.
- Mike Tomlin has guided the Steelers to a 10-4 (.714) record in games following a bye week, including a 5-1 (.833) mark at Heinz Field.
- Tomlin's .714 winning percentage and 10 victories following a bye week each rank tied for second in the NFL since 2007.

BEST HOME RECORD FOLLOWING A BYE WEEK SINCE 2007

Rank	Team	Record	Win Pct.
1.	Indianapolis Colts	11-3	.786
2.	Pittsburgh Steelers	10-4	.714
	New England Patriots	10-4	.714
	Baltimore Ravens	10-4	.714
	Atlanta Falcons	10-4	.714

MOST HOME VICTORIES FOLLOWING A BYE WEEK SINCE 2007

Rank	Team	Victories
1.	Indianapolis Colts	11
2.	Pittsburgh Steelers	10
	New England Patriots	10
	Baltimore Ravens	10
	Atlanta Falcons	10

- Pittsburgh has won four straight games following its bye week and 10 of its last 13.
- Pittsburgh's .769 home winning percentage following a bye week since 2007 ranks third in the NFL.

BEST HOME RECORD FOLLOWING A BYE WEEK SINCE 2007

Rank	Team	Record	Win Pct.
1.	Minnesota Vikings	11-2	.846
2.	Green Bay Packers	10-2	.833
3.	Pittsburgh Steelers	10-3	.769
4.	Denver Broncos	15-5	.750
5.	Dallas Cowboys	8-3	.727

HOME OPENER

- The Steelers defeated the Denver Broncos, 26-21, in their regular-season home opener on September 20, 2020, at Heinz Field.
- Pittsburgh owns a 51–34–3 (.597) record in home openers.
- Since Heinz Field opened in 2001, the Steelers are 16-4 (.800) in their first home game of the season.
- The .800 winning percentage in regular-season home openers since 2001 ranks tied for the fourth-best in the NFL.

BEST HOME OPENING RECORD SINCE 2001

Rank	Team	Record	Win. Pct.
1.	Denver Broncos	17-3	.842
2.	New England Patriots	17-3	.842
	Seattle Seahawks	17-3	.842
4.	Pittsburgh Steelers	16-4	.800
	Baltimore Ravens	16-4	.800

KICKOFF WEEKEND

- Pittsburgh owns a 45-38-5 (.540) all-time record on Kickoff Weekend, including 31-18-3 (.625) at home and 14-20-2 (.417) on the road.
- The Steelers have opened six consecutive seasons (2015–20) away from Heinz Field. Pittsburgh is 3–3 (.500) in those six games.
- The Steelers opened the 2020 season on the road against an NFC foe for the first time since 2016 (at Washington, W, 38-16).
- Pittsburgh owns a 9-4 (.692) record against NFC foes on Kickoff Weekend.
- Pittsburgh had not previously faced the New York Giants in a season opener since Sept. 15, 1968, when the Steelers lost at home, 34-20.
- The meeting with the Giants in Week 1 marked the first time in franchise history that Pittsburgh opened a season in New York against the Giants.
- The Steelers have played the New York Giants on Kickoff Weekend six times. Pittsburgh is 2-2-2 (.500) in those six meetings.
- Since 1960, Pittsburgh is 14-2-1 on Kickoff Weekend when a Steelers running back rushes for 100 yards or more.
- The Steelers are 16-1-1 in Week 1 games since 1940 when the team scores 30+
- Pittsburgh QB **Ben Roethlisberger** owns franchise Kickoff Weekend records (since 1960) for the most completions (33), passing attempts (43) and passing yards (365) the first two during the team's 2009 opening day, 13–10, win over Tennessee and his yardage total in 2014's Week 1 win vs. Cleveland (30-27).
- Pittsburgh's 45 all-time victories on Kickoff Weekend rank first among AFC teams.

REGULAR-SEASON FINALES

- Pittsburgh owns a record of 43-41 (.512) in regular-season finales.
- The Steelers are 21–5 (.808) in regular-season finales at home.
- Pittsburgh is 22-36 (.379) in regular-season finales on the road.
- Pittsburgh carried an 11-game winning streak in regular-season finales into the Week 17 matchup at Baltimore in 2019, but the Ravens upended the Steelers, 28–10.
- Cleveland defeated the Steelers, 24-22, in Week 17 of 2020.
- The Steelers have captured four of their last six regular-season finales on the road.
- Pittsburgh has captured 17 of its last 22 regular-season finales, including 11 of the last 14 under head coach Mike Tomlin.
- The Steelers have won seven of their last 12 road regular-season finales, including four of the last seven under head coach Mike Tomlin.
- Since 1978 (when the NFL went to the 16-game schedule), Pittsburgh is 25-16 (.610) in regular-season finales.
- The Steelers' 25 victories in regular-season finales rank tied for third in the NFL since
- Pittsburgh's .610 winning percentage in regular-season finales ranks tied for the third in the NFL since 1978.

MOST WINS IN REGULAR-SEASON FINALES SINCE 1978

Rank	Team	Wins
1.	Green Bay Packers	28
2.	Kansas City Chiefs	26
3.	Pittsburgh Steelers	25
	Philadelphia Eagles	25
	New England Patriots	25
	Baltimore/Indianapolis Colts	25
	San Diego/Los Angeles Chargers	25
8.	San Francisco 49ers	24
	Houston Oilers/Tennessee/Oilers/Titans	24
10.	Seattle Seahawks	23





BEST WIN PERCENTAGE IN REGULAR-SEASON FINALES SINCE 1978

Rank	Team	Win Pct.
1.	Green Bay Packers	.683
2.	Kansas City Chiefs	.634
3.	Pittsburgh Steelers	.610
	Philadelphia Eagles	.610
	New England Patriots	.610
	Baltimore/Indianapolis Colts	.610
	San Diego/Los Angeles Chargers	.610
8.	Baltimore Ravens	.600
9.	San Francisco 49ers	.585
	Houston Oilers/Tennessee/Oilers/Titans	.585

STEELERS WIN AGAIN ON A SHORT WEEK

- Pittsburgh has played 68 games in franchise history on a short week following Monday Night Football.
- The Steelers own an impressive 39-29 (.574) mark in such contests, including victories over Denver and Indianapolis in Week 2 and Week 16.
- Pittsburgh has won eight of its last 10 games on a short week following Monday Night
- The Steelers own a 12-7 (.632) record under head coach **Mike Tomlin** on a short week following Monday Night Football.
- Pittsburgh is 30-22 (.577) at home on a short week following Monday Night Football, including a 16-12 (.571) record at Heinz Field.

STEELERS DOMINATE THE AFC NORTH

- The AFC North was adopted after the restructuring of the 2002 NFL season when the league realigned divisions after expanding to 32 teams.
- Pittsburgh has either won or shared the AFC North Title 10 times (2002, 2004, 2007, 2008, 2010, 2011, 2014, 2016, 2017 and 2020) and finished second six other occasions (2005, 2006, 2009, 2013, 2015 and 2018).
- With its 48–37 defeat vs. Cleveland in the Super Wild Card Round, Pittsburgh dropped its overall record against the AFC North to 84-36-1 (.698).
- The Steelers' 84 all-time victories against the AFC North are the most of any divisional
- Pittsburgh's .698 all-time winning percentage against the AFC North is the highest of any divisional team.
- Pittsburgh owns a regular-season record of 79-34-1 (.697) vs. AFC North.
- The Steelers' 79 regular-season victories against the AFC North are the most of any divisional team.
- Pittsburgh's .697 regular-season winning percentage against the AFC North is the highest of any divisional team.
- The Steelers' 79 regular-season wins and .697 regular season winning percentage against division opponents are the second-most and second-highest among all NFL teams in divisional games (New England, 88 and .772).

REGULAR-SEASON AFC NORTH INTER-DIVISION RECORD

Rank	Team	W	L	T	Win Pct.
1.	Pittsburgh Steelers	79	34	1	.697
2.	Baltimore Ravens	67	47	0	.588
3.	Cincinnati Bengals	51	63	0	.447
4.	Cleveland Browns	30	83	1	.268

- Pittsburgh owns a regular-season home record of 43-14 (.754) vs. AFC North.
- The Steelers 43 regular-season home victories vs. AFC North foes are the most of any divisional team.
- Pittsburgh's .754 regular-season home winning percentage vs. AFC North is the highest of any divisional team.
- Pittsburgh's 43 regular-season home wins and .754 regular-season home winning percentage against division opponents are tied for the second-most and second-highest among all NFL teams in divisional games (New England, 48 and .842).

REGULAR-SEASON AFC NORTH INTER-DIVISION HOME RECORD

Rank	Team	W	L	T	Win Pct.
1.	Pittsburgh Steelers	43	14	0	.754
2.	Baltimore Ravens	39	18	0	.684
3.	Cincinnati Bengals	28	29	0	.491
4.	Cleveland Browns	19	37	1	.342

- Pittsburgh owns a regular-season road record of 36-20-1 (.640) vs. AFC North.
- The Steelers' 36 regular-season road victories against the AFC North are the most of any divisional team.
- Pittsburgh's .640 regular-season road winning percentage against the AFC North is the highest of any divisional team.
- Pittsburgh's 36 regular-season road wins and .640 regular-season road winning percentage against division opponents are the second-most and second-highest among all NFL teams in divisional games (New England, 40 and .702).

REGULAR-SEASON AFC NORTH INTER-DIVISION ROAD RECORD

Rank	Team	W	L	T	Win Pct.
1.	Pittsburgh Steelers	36	20	1	.640
2.	Baltimore Ravens	28	29	0	.491
3.	Cincinnati Bengals	23	34	0	.404
4.	Cleveland Browns	11	46	0	.193

WHEN FACING STARTING OB DRAFTED NO. 1 OVERALL

- Pittsburgh played five games in 2020 against an opposing starting QB who was drafted No. 1 overall.
- Pittsburgh faced Cleveland's Baker Mayfield (three times), Washington's Alex Smith and Cincinnati's Joe Burrow.
- Four of the five meetings took place at Heinz Field.
- Pittsburgh routed the Bengals, 36–10, in Week 10 and Browns, 38–7, in Week 6.
- With Cleveland's 24–22 victory over Pittsburgh in Week 17, Pittsburgh dropped to 63-34-3 (.645) in the regular season when facing a starting QB who was drafted No. 1 overall (since QB starts were first tracked beginning in 1950).
- Smith and Washington upended the Steelers, 23–17, in Week 13 at Heinz Field.
- The defeat snapped Pittsburgh's 14-game regular-season home winning streak when facing a starting QB drafted No. 1 overall was the longest streak in NFL history.
- Pittsburgh is 35–17–3 (.664) in the regular season at home when facing a starting QB who was drafted No. 1 overall.
- The Steelers are 28–17 (.622) in the regular season on the road when facing a starting OB who was drafted No. 1 overall.
- Pittsburgh is 22–12 (.647) in the regular season under head coach Mike Tomlin when facing a starting QB who was drafted No. 1 overall.





HIGHEST WIN PCT VS. STARTING QB DRAFTED NO. 1 OVERALL - SINCE 1950

Rank	Team	W	L	T	Win Pct.
1.	Pittsburgh Steelers	63	34	3	.645
2.	Philadelphia Eagles	78	53	2	.594
3.	New England Patriots	57	41	0	.582
4.	Denver Broncos	50	38	0	.568
5.	Minnesota Vikings	54	43	1	.556

MOST WINS VS. STARTING QB DRAFTED NO. 1 OVERALL - SINCE 1950

Rank	Team	W	L	T	Win Pct.
1.	Philadelphia Eagles	78	53	2	.594
2.	Pittsburgh Steelers	63	34	3	.645
	San Francisco 49ers	63	62	1	.504
4.	Seattle Seahawks	61	62	1	.492
5.	Green Bay Packers	60	51	1	.540
	Baltimore/Indianapolis Colts	60	52	0	.536
	New Orleans Saints	60	61	0	.496

FILM AT 11

- Pittsburgh opened the season with an 11-0 record, which was the best start in franchise history. The previous mark was established by the 1978 club when it opened 7-0, finished 14-2 and won the Super Bowl.
- The Steelers were the League's first 11-0 team since Carolina in 2015.
- Only 12 NFL teams have started the season with an 11-0 record since the AFL-NFL merger in 1970.
- All 12 teams reached the playoffs, nine played in the Super Bowl and five brought home the Vince Lombardi Trophy (most recently was New Orleans in 2009).

12 NFL TEAMS THAT STARTED 11-0

Year	Team	W	L	T	Playoff Result
2020	Pittsburgh Steelers	12	4	0	Lost Wild Card
2015	Carolina Panthers	15	1	0	Lost Super Bowl
2011	Green Bay Packers	15	1	0	Lost Divisional
2009	New Orleans Saints	13	3	0	Won Super Bowl
2009	Indianapolis Colts	14	2	0	Lost Super Bowl
2007	New England Patriots	16	0	0	Lost Super Bowl
2005	Indianapolis Colts	14	2	0	Lost Divisional
1998	Denver Broncos	14	2	0	Won Super Bowl
1991	Washington Redskins	14	2	0	Won Super Bowl
1985	Chicago Bears	15	1	0	Won Super Bowl
1984	Miami Dolphins	14	2	0	Lost Super Bowl
1972	Miami Dolphins	14	0	0	Won Super Bowl
Reached	the Super Bowl				

10, 11, 12, 13 WIN SEASONS

Pittsburgh has recorded 10 or more wins in 26 different seasons since the 1970 NFL-AFL merger. The 26 10-win seasons are tied with Dallas and New England for the most in the League over the last 50 years.

MOST 10-WIN SEASONS SINCE 1970

Rank	Team	Seasons
1.	Pittsburgh Steelers	26
	Dallas Cowboys	26
	New England Patriots	26
4.	San Francisco 49ers	24
5.	Miami Dolphins	22

Pittsburgh has recorded 11 or more wins in 18 different seasons since the 1970 NFL-AFL merger. The 18 11-win seasons are the second most in the League over the last 50 years.

MOST 11-WIN SEASONS SINCE 1970

Rank	Team	Seasons
1.	New England Patriots	21
2.	Pittsburgh Steelers	18
3.	Dallas Cowboys	17
4.	San Francisco 49ers	16
5.	Denver Broncos	15

Pittsburgh has recorded 12 or more wins in 11 different seasons since the 1970 NFL-AFL merger. The 11 12-win seasons are the fifth most in the League over the last 50 years.

MOST 12-WIN SEASONS SINCE 1970

Rank	Team	Seasons
1.	San Francisco 49ers	14
2.	New England Patriots	13
3.	Dallas Cowboys	12
4.	Pittsburgh Steelers	11
	Denver Broncos	11

Pittsburgh has recorded 13 or more wins in four different seasons since the 1970 NFL-AFL merger. The four 13-win seasons are tied for the fifth most in the League over the last 50 years.

MOST 13-WIN SEASONS SINCE 1970

Rank	Team	Seasons
1.	San Francisco 49ers	10
2.	New England Patriots	7
3.	Denver Broncos	6
4.	Green Bay Packers	5
5.	Pittsburgh Steelers	4
	Chicago Bears	4
	Indianapolis Colts	4
	New Orleans Saints	4



STEELERS 2020 TEAM CAPTAINS

- The Steelers selected five players to serve as team captains for the 2020 season determined by a vote of their teammates.
- QB Ben Roethlisberger and C Maurkice Pouncey were selected to serve as offensive captains, DT **Cameron Heyward** and LB **T.J. Watt** were picked to serve as defensive captains and S **Jordan Dangerfield** was chosen to serve as the special teams captain.
- Roethlisberger was selected as an offensive captain for the 12th time in his career (2008-09, 2011-20). This marks Heyward's sixth consecutive year as a captain (2015-20), and the fourth time Pouncey has been named a captain (2013, 2018-20).
- Watt and Dangerfield were named captains for the first time in their respective careers.

HALFTIME GOT YOU DOWN

Pittsburgh won four games when trailing at halftime, which tied for the most in the NFL in 2020.

MOST VICTORIES WHEN TRAILING AT HALFTIME IN 2020

Rank	Team	Wins
1.	Pittsburgh Steelers	4
	Kansas City Chiefs	4
3.	Miami Dolphins	3
	Arizona Cardinals	3
	Washington Football Team	3
	Indianapolis Colts	3
	Tampa Bay Buccaneers	3

BEST WIN PERCENTAGE WHEN TRAILING AT HALFTIME IN 2020

Rank	Team	Record	Win Pct.
1.	Kansas City Chiefs	4-1	.800
2.	Indianapolis Colts	3-2	.600
3.	Pittsburgh Steelers	4-3	.571
4.	Green Bay Packers	1-1	.500
	New Orleans Saints	2-2	.500

- The Steelers won three games when trailing at the end of the third quarter, which tied for the most in the NFL in 2020.
- Pittsburgh won three games in which it trailed by 10 or more points in the second half, which was the most in the League in 2020.

MOST VICTORIES WHEN TRAILING IN SECOND HALF BY 10+ POINTS IN 2020

Rank	Team	Wins
1.	Pittsburgh Steelers	3
2.	Arizona Cardinals	2
	Seattle Seahawks	2
	Tampa Bay Buccaneers	2
	Tennessee Titans	2
	Chicago Bears	2
	Minnesota Vikings	2
	Washington Football Team	2

The Steelers won four games in which they trailed by 10 or more points, which was the most in the NFL in 2020

MOST VICTORIES WHEN TRAILING BY 10+ POINTS IN 2020

Rank	Team	Wins
1.	Pittsburgh Steelers	4
	Tampa Bay Buccaneers	4
	New Orleans Saints	4
4.	Kansas City Chiefs	3
	Arizona Cardinals	3
	Chicago Bears	3
	Dallas Cowboys	3

The four victories by the Steelers when trailing by 10 or more points in 2020 rank tied for third overall in the NFL and tied for second by the franchise since 1991.

MOST SINGLE-SEASON VICTORIES WHEN TRAILING BY 10+ POINTS SINCE 1991

Rank	Team	Year	Wins
1.	Pittsburgh Steelers	1997	5
	Seattle Seahawks	1997	5
3.	Pittsburgh Steelers	2020	4
	Pittsburgh Steelers	2012	4
	16 other teams		

The three victories by the Steelers when trailing by 10 or more points in the second half in 2020 rank tied for third overall in the NFL and tied for first by the franchise since 1991.

MOST SINGLE-SEASON VICTORIES WHEN TRAILING BY 10+ POINTS IN THE **SECOND HALF SINCE 1991**

Rank	Team	Year	Wins
1.	New England Patriots	2013	4
	Detroit Lions	2011	4
3.	Pittsburgh Steelers	2020	3
	Pittsburgh Steelers	2012	3
	11 other teams		

- Pittsburgh trailed Indianapolis by 17 points (24-7) in the waning minutes of the third quarter but rallied for a 28-21 victory with 21 unanswered points in Week 16.
- The 17-point come-from-behind victory was tied for the third largest second-half comeback in franchise history.

LARGEST SECOND-HALF COMEBACKS IN FRANCHISE HISTORY

Ra	ınk	Date	Opponent	2nd Half Deficit	Final
1.		10/11/1953	vs. Chicago Cardinals	21	W, 31-28
2.		11/19/1995	at Cincinnati Bengals	18	W, 49-31
3.		12/27/2020	vs. Indianapolis Colts	17	W, 28-24
		10/5/1997	at Baltimore Ravens	17	W, 42-34
		1/5/2003	vs. Cleveland Browns	17	W, 36-33

The 17-point come-from-behind victory was tied for the fifth largest comeback in franchise history, tied for third longest in franchise home history and equaled the Heinz Field record.





LARGEST COMEBACKS IN FRANCHISE HISTORY

Rank	Date	Opponent	2nd Half Deficit	Final
1.	12/15/1985	vs. Buffalo Bills	21	W, 30-24
	10/5/1997	at Baltimore Ravens	21	W, 42-34
	10/11/1953	vs. Chicago Cardinals	21	W, 31-28
4.	11/19/1995	at Cincinnati Bengals	18	W, 49-31
5.	12/27/2020	vs. Indianapolis Colts	17	W, 28-24
	1/5/2003	vs. Cleveland Browns	17	W, 36-33
	12/4/2017	at Cincinnati Bengals	17	W, 23-20
	12/20/2015	vs. Denver Broncos	17	W, 34-27

LARGEST HOME COMEBACKS IN FRANCHISE HISTORY

Rank	Date	Opponent	2nd Half Deficit	Final
1.	12/15/1985	vs. Buffalo Bills	21	W, 30-24
	10/11/1953	vs. Chicago Cardinals	21	W, 31-28
3.	12/27/2020	vs. Indianapolis Colts	17	W, 28-24
	1/5/2003	vs. Cleveland Browns	17	W, 36-33
	12/20/2015	vs. Denver Broncos	17	W, 34-27

LARGEST COMEBACKS IN HEINZ FIELD HISTORY

Rank	Date	Opponent	2nd Half Deficit	Final
1.	12/27/2020	vs. Indianapolis Colts	17	W, 28-24
	1/5/2003	vs. Cleveland Browns	17	W, 36-33
	12/20/2015	vs. Denver Broncos	17	W, 34-27
4.	11/11/2007	vs. Cleveland Browns	15	W, 31-28
5.	1/15/2011	vs. Baltimore Ravens	14	W, 31-24
	1/1/2017	vs. Cleveland Browns	14	W, 27-24
	10/29/2019	vs. Miami Dolphins	14	W, 27-14

- Pittsburgh rallied from second-half deficits of 10 or more points in back-to-back weeks (Week 8 at Baltimore, Week 9 at Dallas).
- The Steelers have not erased 10-point deficits en route to back-to-back wins on the road since Week 11 and 12 of 1953.
- Pittsburgh has registered 17 regular-season victories when trailing in the second half by 10 or more points since QB **Ben Roethlisberger** entered the NFL in 2004, which ranks second in the League over that span.

MOST VICTORIES WHEN TRAILING BY 10+ POINTS IN THE SECOND HALF **SINCE 2004**

Rank	Team	Wins
1.	Indianapolis Colts	20
2.	Pittsburgh Steelers	17
3.	Denver Broncos	16
4.	Los Angeles/San Diego Chargers	14
	Miami Dolphins	14

Pittsburgh has registered 10 regular-season road victories when trailing in the second half by 10 or more points since QB Ben Roethlisberger entered the NFL in 2004, which ranks tied for second in the League over that span.

MOST ROAD VICTORIES WHEN TRAILING BY 10+ POINTS IN THE SECOND **HALF SINCE 2004**

Rank	Team	Wins
1.	Los Angeles/San Diego Chargers	11
2.	Pittsburgh Steelers	10
	Indianapolis Colts	10
4.	Dallas Cowboys	9
	Kansas City Chiefs	9

- The Steelers rallied from a second-half, 13-point deficit (19-6) to defeat Dallas, 24-19, in Week 9.
- The 13-point come-from-behind road victory over the Cowboys was the fifth best second-half comeback in the regular season since 2000.

LARGEST COMEBACK ROAD WINS WHEN TRAILING BY 10+ POINTS IN THE **SECOND HALF SINCE 2000**

Rank	Date	Opponent	2nd Half Deficit	Final
1.	12/4/2017	at Cincinnati Bengals	17	W, 23-20
2.	11/18/2018	at Jacksonville Jaguars	16	W, 20-16
3.	11/12/2017	at Indianapolis Colts	14	W, 20-17
	12/18/2016	at Cincinnati Bengals	14	W, 24-20
5.	11/8/2020	at Dallas Cowboys	13	W, 24-19

- Pittsburgh outscored Dallas, 15-0, in the fourth quarter of its 24-19 victory in Week 9.
- The 15-point margin for the Steelers in the fourth quarter was their largest since Week 11 of 2017 when Pittsburgh routed Tennessee, 40-17.

STEELERS HARBOR NO ILL WILL WITH BALTIMORE

- Pittsburgh overcame a 10-point halftime deficit to win, 27-24, in Week 8 at Baltimore (17–7). The Steelers had not overcome a deficit of 10 or more points and won on the road since a 23-20 victory at Cincinnati in Week 13 of 2017 at Cincinnati (17-3).
- Pittsburgh was the first opponent to overcome a halftime deficit of 10 or more points at Baltimore since Oct. 5, 1997.
- The comeback was tied for sixth best in road franchise history. The franchise record occurred in Week 6 of 1997 when the Steelers overcame a 17-point halftime deficit (24-7) en route to a 42-34 victory over Baltimore.
- The Ravens entered their Week 8 meeting with the Steelers 110-17-1 (.857) in franchise history at home when leading at halftime.
- Baltimore is now 59–3 (.952) in franchise history at home when leading at halftime by 10 or more points with all three defeats coming against the Steelers.

TEAMS TO WIN AT BALTIMORE WHEN TRAILING BY 10+ POINTS AT HALFTIME

Date	Team	Halftime Deficit (Score)	Final Score
11/1/2020	Pittsburgh Steelers	10 (7-17)	W, 28-24
10/5/1997	Pittsburgh Steelers	17 (7-24)	W, 42-34
11/3/1996	Cincinnati Bengals	18 (3-21)	W, 24-21



WEEK 4 BYE WEEK

Since the NFL went to a 17-week schedule in 1994, 140 teams have had a bye week in Week 4 or earlier.

SEASON OUTCOMES OF TEAMS WITH WEEK 4 BYE WEEK

Result	Teams
Missed Playoffs	72 of 140
Wild Card Defeat	27 of 140
Divisional Playoff Defeat	22 of 140
Conference Championship Defeat	11 of 140
Super Bowl Defeat	8 of 140
Super Bowl Victory	3 of 140

One of the three teams to win the Super Bowl following a Week 4 bye -- Pittsburgh in 2005. The Steelers played 17 straight weeks and defeated Seattle, 21-10, in Super Bowl XL.

BATTLE OF THE UNDEFEATED

- Pittsburgh and Tennessee, two of the last three undefeated teams in the NFL, both entered their Week 7 game with 5-0 records.
- It marked the first time in franchise history that the Steelers face another undefeated foe in Week 5 or later.
- It was the eighth meeting in League history of undefeated and untied teams with at least five victories.
- It was the sixth such meeting since the 1970 AFL-NFL merger, and just the fifth in the last 46 seasons.

Date	Home Team (Record)	Visiting Team (Record)	Result
Oct. 25, 2020	Tennessee (5-0)	Pittsburgh (5-0)	24-27
Nov. 1, 2015	*Denver (6-0)	Green Bay (6-0)	29-10
Nov. 4, 2007	Indianapolis (7-0)	+New England (8-0)	20-24
Oct. 14, 2007	Dallas (5-0)	+New England (5-0)	27-48
Oct. 24, 2004	*New England (5-0)	N.Y. Jets (5-0)	13-7
Oct. 28, 1973	+Minnesota (6-0)	Los Angeles Rams (6-0)	10-9
Nov. 4, 1923	Chicago Cardinals (5–0)	*Canton Bulldogs (5-0)	3-7
Nov. 13, 1921	Buffalo All-Americans (6-0)	Akron Pros (7-0)	0-0
*Won Super Bowl/league championship			
+Advanced to Super Bowl			

Six of the last seven victors in these meetings either reached the Super Bowl/league championship and three captured the title (Denver 2015, New England in 2004 and Canton in 1923).

WIN FIRST FIVE ROAD GAMES OF A SEASON

- Pittsburgh has opened three seasons in franchise history with victories in its first five road games (1975, 1983 and 2020).
- The Steelers had not opened a season with victories in each of its first five road games since 1983. The Steelers upended Green Bay, 25-21 (Week 2), Houston, 40-28 (Week 3), Cincinnati, 24–14 (Week 6), Seattle, 27–21 (Week 8) and Baltimore, 24–13 (Week 11).
- Pittsburgh reached the playoffs in all three seasons and won the Super Bowl following the '75 season.

STEELERS ALL-TIME 5-0 ROAD STARTS

Year	W	L	T	Playoff Result
2020	12	4	0	Lost Wild Card
1983	10	6	0	Lost Divisional
1975	12	2	0	Won Super Bowl
Reached the Super Bowl				

WIN FIRST SIX HOME GAMES OF A SEASON

- Pittsburgh has opened eight seasons in franchise history with victories in its first six home games (1972, 1973, 1979, 1992, 1996, 2004, 2007 and 2020).
- The Steelers had not opened a season with victories in each of its first six home games since 2007 when Pittsburgh won its first seven home games. The Steelers upended Buffalo, 26-3 (Week 2), San Francisco, 37-16 (Week 3), Seattle, 21-0 (Week 5), Baltimore, 38-7 (Week 9), Cleveland, 31-28 (Week 10), Miami, 3-0 (Week 12) and Cincinnati, 24-10 (Week 13).
- Pittsburgh reached the playoffs in all eight seasons and played in the Super Bowl once, winning in 1979.

STEELERS ALL-TIME 6-0 HOME STARTS

Year	W	L	T	Playoff Result	
2020	12	4	0	Lost Wild Card	
2007	10	6	0	Lost Wild Card	
2004	15	1	0	Lost Conference Title	
1996	10	6	0	Lost Divisional	
1992	11	5	0	Lost Divisional	
1979	12	4	0	Won Super Bowl	
1973	10	4	0	Lost Divisional	
1972	11	3	0	Lost Conference Title	
Reached	Reached the Super Bowl				

DIFFICULT STRETCH

- Pittsburgh completed a treacherous three-game stretch of the 2020 schedule (Weeks 6-8) with a 3-0 record.
- The Steelers toppled Cleveland (4-1) in Week 6, Tennessee in Week 7 (5-0) and Baltimore in Week 8 (5-1).
- Pittsburgh's three opponents had a combined 14-2 record entering the game with the Steelers.
- The last NFL team to play three consecutive games against teams with 1 or fewer losses starting in Week 6 or later was the 2004 New England Patriots.
- The Patriots only won two of those three games but would ultimately win Super Bowl XXXIX.

HEINZ FIELD ADVANTAGE

- Pittsburgh is 124-49-1 (.716) all-time at Heinz Field since the stadium opened in 2001.
- The Steelers are 116-43-1 (.728) in regular season games at Heinz Field.
- Pittsburgh's 116 regular-season victories at Heinz Field rank third in the NFL since 2001.
- Pittsburgh's .728 regular-season winning percentage at Heinz Field ranks third in the NFL since 2001.



MOST REGULAR-SEASON HOME WINS SINCE 2001

Rank	Team	Wins
1.	New England Patriots	132
2.	Baltimore Ravens	117
3.	Pittsburgh Steelers	116
4.	Green Bay Packers	115
5.	Seattle Seahawks	112

BEST REGULAR-SEASON HOME WIN PERCENTAGE SINCE 2001

Rank	Team	Record	Win Pct.
1.	New England Patriots	132-28	.825
2.	Baltimore Ravens	117-43	.731
3.	Pittsburgh Steelers	116-43-1	.728
4.	Green Bay Packers	115-43-2	.725
5.	Seattle Seahawks	112-48	.700

Pittsburgh's .728 regular-season winning percentage at Heinz Field is the second-best of any NFL franchise in its current stadium (minimum of 100 games).

BEST REGULAR-SEASON RECORD IN CURRENT STADIUM

Rank	Venue	Record	Win Pct.
1.	Gillette Stadium	126-26	.829
2.	Heinz Field	116-43-1	.728
3.	M&T Bank Stadium	131-53	.712
4.	Lumen Field	106-46	.697
5.	Lucas Oil Stadium	68-36	.654
6.	Lambeau Field	206-109-4	.652
7.	Empower Field at Mile High	101-59	.631
8.	Arrowhead Stadium	226-153-1	.596
9.	Lincoln Financial Field	84-59-1	.587
10.	Hard Rock Stadium	157-111	.586

- Pittsburgh is 93-41 (.694) overall at home against AFC opponents since opening Heinz Field in 2001.
- The Steelers are 85–35 (.708) at home in the regular season against AFC opponents since opening Heinz Field in 2001.
- Pittsburgh's 85 regular-season victories against the AFC at Heinz Field rank tied for second in the AFC since 2001.
- Pittsburgh's .708 regular-season winning percentage against the AFC at Heinz Field ranks tied for second in the AFC since 2001.

MOST REGULAR-SEASON HOME WINS BY AFC TEAM VS. AFC SINCE 2001

Rank	Team	Wins
1.	New England Patriots	101
2.	Pittsburgh Steelers	85
	Baltimore Ravens	85
4.	Indianapolis Colts	81
5.	Denver Broncos	75

BEST REGULAR-SEASON HOME WIN PERCENTAGE BY AFC TEAM VS. AFC **SINCE 2001**

Rank	Team	Record	Win Pct.
1.	New England Patriots	101-19	.842
2.	Pittsburgh Steelers	85-35	.708
	Baltimore Ravens	85-35	.708
4.	Indianapolis Colts	81-39	.675
5.	Denver Broncos	75-45	.625

HEINZ FIELD IS NOT THE FRIENDLY CONFINES TO THE NFC

- The Steelers are 31–8–1 (.788) at home against NFC opponents since opening Heinz Field in 2001.
- Pittsburgh's 31 regular-season victories against the NFC at Heinz Field rank tied for second in the AFC since 2001.
- Pittsburgh's .788 regular-season winning percentage against the NFC at Heinz Field ranks second in the AFC since 2001.

MOST REGULAR-SEASON HOME WINS BY AFC TEAM VS. NFC SINCE 2001

Rank	Team	Wins
1	Baltimore Ravens	32
2.	Pittsburgh Steelers	31
	New England Patriots	31
4.	Indianapolis Colts	28
5.	Kansas City Chiefs	27

BEST REGULAR-SEASON HOME WIN PERCENTAGE BY AFC TEAM VS. NFC **SINCE 2001**

Rank	Team	Record	Win Pct.
1.	Baltimore Ravens	32-8	.800
2.	Pittsburgh Steelers	31-8-1	.788
3.	New England Patriots	31-9	.775
4.	Indianapolis Colts	28-12	.700
5.	Kansas City Chiefs	27-13	.675

THE STANDARD IS THE STANDARD

Pittsburgh has recorded 17 consecutive seasons with a .500 record or better, which is the longest active streak in the NFL, and the longest streak in team history (1972–1984, 13).

MOST ACTIVE CONSECUTIVE NON-LOSING SEASONS

Rank	Team	Seasons	Years
1.	Pittsburgh Steelers	17	2004-20
2.	Seattle Seahawks	9	2012-20
3.	Kansas City Chiefs	8	2013-20
4.	Tennessee Titans	5	2016-20
	Baltimore Ravens	5	2016-20



MOST CONSECUTIVE NON-LOSING SEASONS SINCE 1970 AFL-NFL MERGER

Rank	Team	Seasons	Years
1.	New England Patriots	19	2001-19
2.	Pittsburgh Steelers	17	2004-20
3.	San Francisco 49ers	16	1983-98
	Dallas Cowboys	16	1970-85
5.	Miami Dolphins	15	1989-2003
6.	Pittsburgh Steelers	13	1972-84
	Green Bay Packers	13	1992-2004

- Steelers QB Ben Roethlisberger (2004–20) has played on a team with a .500 record or better in each of his 17 seasons in the NFL, which is an NFL record for an individual
- C Frank Winters (1987-2002; Cleveland, New York Giants, Kansas City and Green Bay) held the previous League record with 16 seasons. G Gene Hickerson (1958-60, 1962-73; Cleveland) and LB James Harrison (2002-17; Pittsburgh, Cincinnati and New England) had 15.

MOST CONSECUTIVE NON-LOSING SEASONS (PLAYER)

Rank	Player, Team	Seasons
1.	Ben Roethlisberger, Pittsburgh Steelers	17 (2004-20)
2.	Frank Winters, Cleveland-N.Y. Giants-Kansas City-Green Bay	16 (1987-2002)
3.	Gene Hickerson, Cleveland	15 (1958-60, 1962-73)
	James Harrison, Pittsburgh-Cincinnati-New England	15 (2002-17)

WINNING ERA OF FREE AGENCY

- Pittsburgh has the third-best regular-season record in the NFL during the free agency era, since 1993, with a 283-163-2 (.634) mark.
- The Steelers are one of three teams (New England, 303; Green Bay 284) with at least 275 regular-season wins since 1993.
- Pittsburgh's 283 regular-season victories during the free agency era (since 1993) rank third in the League.
- Pittsburgh's .634 regular-season winning percentage during the free agency era (since 1993) ranks third in the League.
- The following is a look at the best regular-season records in the free agency era.

MOST REGULAR-SEASON WINS IN THE FREE AGENCY ERA

Rank	Team	Wins
1.	New England Patriots	303
2.	Green Bay Packers	284
3.	Pittsburgh Steelers	283
4.	Indianapolis Colts	257
5.	Denver Broncos	256

BEST REGULAR-SEASON WIN PERCENTAGE IN THE FREE AGENCY ERA

Rank	Team	Record	Win Pct.
1.	New England Patriots	303-145	.676
2.	Green Bay Packers	284-162-2	.636
3.	Pittsburgh Steelers	283-163-2	.634
4.	Indianapolis Colts	257-191	.574
5.	Denver Broncos	256-192	.571

- Pittsburgh's 160 regular-season home victories during the free agency era (since 1993) rank third in the League.
- Pittsburgh's .717 regular-season home winning percentage during the free agency era (since 1993) ranks third in the League.

MOST REGULAR-SEASON HOME WINS IN THE FREE AGENCY ERA

Rank	Team	Wins
1.	Green Bay Packers	169
	New England Patriots	169
3.	Pittsburgh Steelers	160
3. 4.	Pittsburgh Steelers Denver Broncos	160 149

BEST REGULAR-SEASON HOME RECORD IN THE FREE AGENCY ERA

Rank	Team	Record	Win Pct.
1.	Green Bay Packers	169-53-2	.759
2.	New England Patriots	169-55	.754
3.	Pittsburgh Steelers	160-63-1	.717
4.	Baltimore Ravens	138-61-1	.693
5.	Denver Broncos	149-75	.665
	Minnesota Vikings	149-75	.665

- Pittsburgh's 123 regular-season road victories during the free agency era (since 1993) rank second in the League.
- Pittsburgh's .551 regular-season road winning percentage during the free agency era (since 1993) ranks second in the League.

MOST REGULAR-SEASON ROAD WINS IN THE FREE AGENCY ERA

Rank	Team	Wins
1.	New England Patriots	134
2.	Pittsburgh Steelers	123
3.	Green Bay Packers	115
4.	New Orleans Saints	113
5.	Indianapolis Colts	112

BEST REGULAR-SEASON ROAD RECORD IN THE FREE AGENCY ERA

Rank	Team	Record	Win Pct.
1.	New England Patriots	134-90	.598
2.	Pittsburgh Steelers	123-100-1	.551
3.	Green Bay Packers	115-109	.513
4.	New Orleans Saints	113-111	.504
5.	Philadelphia Eagles	111-111-2	.500
	Indianapolis Colts	112-112	.500



SINCE THE 1970 AFL-NFL MERGER

- Pittsburgh recorded its 475th regular-season win since the 1970 AFL-NFL merger in Week 1 of 2020 at New York Giants. The Steelers became the first NFL team since the merger to reach 475 wins.
- The Steelers are 486–303–3 (.616) during the regular season since 1970.
- Pittsburgh's 486 victories since the 1970 AFL-NFL merger rank first in the League.
- The Steelers are one of four teams (Dallas, 459; Boston/New England, 456; Miami, 452) with at least 450 regular-season wins since the 1970 AFL-NFL merger.
- Pittsburgh's .616 winning percentage since the 1970 AFL-NFL merger ranks first in the League.

MOST REGULAR-SEASON WINS SINCE 1970 AFL-NFL MERGER

Rank	Team	Wins
1.	Pittsburgh Steelers	486
2.	Dallas Cowboys	459
3.	Boston/New England Patriots	456
4.	Miami Dolphins	452
5.	Denver Broncos	449

BEST REGULAR-SEASON WIN PERCENTAGE SINCE 1970 AFL-NFL MERGER

Rank	Team	Record	Win Pct.
1.	Pittsburgh Steelers	486-303-3	.616
2.	Dallas Cowboys	459-333	.580
3.	Boston/New England Patriots	456-336	.576
4.	Miami Dolphins	452-338-2	.572
5.	Denver Broncos	449-337-6	.571

- The Steelers own the best regular-season home record in the NFL with a 285-110-1 mark (.721) since 1970.
- Pittsburgh's 285 regular-season home victories since the 1970 AFL-NFL merger rank first in the League.
- The Steelers are the only team with at least 275 regular-season home wins since the 1970 AFL-NFL merger.
- Pittsburgh's .721 regular-season home winning percentage since the 1970 AFL-NFL merger ranks first in the League.

MOST REGULAR-SEASON HOME WINS SINCE 1970 AFL-NFL MERGER

Rank	Team	Wins
1.	Pittsburgh Steelers	285
2.	Denver Broncos	268
3.	Minnesota Vikings	264
4.	Boston/New England Patriots	260
5.	Miami Dolphins	258

BEST REGULAR-SEASON HOME WIN PERCENTAGE SINCE 1970 AFL-NFL **MERGER**

Rank	Team	Record	Win Pct.
1.	Pittsburgh Steelers	285-110-1	.721
2.	Baltimore Ravens	138-61-1	.693
3.	Denver Broncos	268-125-4	.681
4.	Minnesota Vikings	264-132-1	.666
5.	Boston/New England Patriots	260-136	.657

- The Steelers own the best regular-season road record in the NFL with a 201-193-2 mark (.510) since 1970.
- Pittsburgh's 201 regular-season road victories since the 1970 AFL-NFL merger rank second in the League.
- The Steelers are one of two teams (Dallas, 202) with at least 200 regular-season road wins since the 1970 AFL-NFL merger.
- Pittsburgh's .511 regular-season road winning percentage since the 1970 AFL-NFL merger ranks tied for first in the League.

MOST REGULAR-SEASON ROAD WINS SINCE 1970 AFL-NFL MERGER

Rank	Team	Wins
1.	Dallas Cowboys	202
2.	Pittsburgh Steelers	201
3.	Boston/New England Patriots	196
	San Francisco 49ers	196
5.	Miami Dolphins	194

BEST REGULAR-SEASON ROAD WIN PERCENTAGE SINCE 1970 AFL-NFL MERGER

Rank	Team	Record	Win Pct.
1.	Pittsburgh Steelers	201-193-2	.510
	Dallas Cowboys	202-194	.510
3.	San Francisco 49ers	196-200-1	.495
	Boston/New England Patriots	196-200	.495
5.	Miami Dolphins	194-202-1	.490

KINGS OF THE AFC

- Pittsburgh is 370–232–2 (.614) in regular-season games against the AFC since the 1970 AFL-NFL merger.
- The Steelers' 370 regular-season victories against the AFC since the 1970 AFL-NFL merger rank first in the League.
- Pittsburgh is the only team in the NFL with at least 360 regular season wins against the AFC since the 1970 AFL-NFL merger.
- The Steelers' .614 regular-season winning percentage against the AFC since the 1970 AFL-NFL merger ranks first in the League.

MOST REGULAR-SEASON WINS BY AFC TEAM VS. AFC SINCE 1970 AFL-NFL **MERGER**

Rank	Team	Wins
1.	Pittsburgh Steelers	370
2.	Boston/New England Patriots	352
3.	Denver Broncos	342
4.	Miami Dolphins	338
5.	Kansas City Chiefs	310
	Indianapolis/Baltimore Colts	310



BEST REGULAR-SEASON WIN PERCENTAGE BY AFC TEAM VS. AFC SINCE 1970 **AFL-NFL MERGER**

Rank	Team	Record	Win Pct.
1.	Pittsburgh Steelers	370-232-2	.614
2.	Boston/New England Patriots	352-254	.581
3.	Denver Broncos	342-252-4	.576
4.	Miami Dolphins	338-263-2	.562
5.	Baltimore Ravens	167-135	.553

- Pittsburgh is 216-85 (.718) in regular-season home games against the AFC since the 1970 AFL-NFL merger.
- The Steelers' 216 regular-season home victories against the AFC since the 1970 AFL-NFL merger rank first in the League.
- Pittsburgh's .718 regular-season home winning percentage against the AFC since the 1970 AFL-NFL merger ranks first in the League.

MOST REGULAR-SEASON HOME WINS BY AFC TEAM VS. AFC SINCE 1970 AFL-**NFL MERGER**

Rank	Team	Wins
1.	Pittsburgh Steelers	216
2.	Boston/New England Patriots	205
3.	Denver Broncos	202
4.	Miami Dolphins	195
5.	Kansas City Chiefs	180

BEST REGULAR-SEASON HOME WIN PERCENTAGE BY AFC TEAM VS. AFC **SINCE 1970 AFL-NFL MERGER**

Rank	Team	Record	Win Pct.
1.	Pittsburgh Steelers	216-85	.718
2.	Denver Broncos	202-93-4	.684
3.	Boston/New England Patriots	205-98	.677
4.	Baltimore Ravens	101-51	.664
5.	Miami Dolphins	195-106-1	.647

- Pittsburgh is 154-147-2 (.512) in regular-season road games against the AFC since the 1970 AFL-NFL merger.
- The Steelers' 154 regular-season road victories against the AFC since the 1970 AFL-NFL merger rank first in the League.
- Pittsburgh's .512 regular-season road winning percentage against the AFC since the 1970 AFL-NFL merger ranks first in the League.
- The Steelers are the only franchise in the AFC with an above .500 record in conference road games since the 1970 AFL-NFL merger.

MOST REGULAR-SEASON ROAD WINS BY AFC TEAM VS. AFC SINCE 1970 AFL-**NFL MERGER**

Rank	Team	Wins
1.	Pittsburgh Steelers	154
2.	Boston/New England Patriots	147
3.	Baltimore/Indianapolis Colts	143
	Miami Dolphins	143
5.	Denver Broncos	140

BEST REGULAR-SEASON ROAD WIN PERCENTAGE BY AFC TEAM VS. AFC SINCE 1970 AFL-NFL MERGER

Rank	Team	Record	Win Pct.
1.	Pittsburgh Steelers	154-147-2	.512
2.	Boston/New England Patriots	147-156	.485
3.	Miami Dolphins	143-157-1	.477
4.	Baltimore/Indianapolis Colts	143-162	.469
5.	Denver Broncos	140-159	.468

STEELERS, THE KRAFT HEINZ COMPANY ANNOUNCE ONE-YEAR EXTENSION ON NAMING RIGHTS FOR HEINZ FIELD

- The Steelers and The Kraft Heinz Company announced a one-year extension on the naming rights for Heinz Field. The one-year extension will ensure the name of the Steelers and the Pitt Panthers home stadium will remain Heinz Field through at least the 2021 season.
- When the stadium opened in 2001, the Steelers and Heinz announced a 20-year partnership that would include the naming rights at the football stadium on the North Shore through 2020.

STEELERS ELECT T.J. WATT MOST VALUABLE PLAYER

- LB **T.J. Watt** earned franchise MVP honors for the second consecutive season.
- Watt was the first player to earn the award in back-to-back seasons since linebacker James Harrison in 2007 and 2008.
- Watt is sixth player in franchise history to take home the honor in consecutive seasons.
- Watt joins Harrison, wide receiver Hines Ward (2002, 2003), linebacker Levon Kirkland (1998, 1999), running back Jerome Bettis (1996, 1997) and quarterback Terry Bradshaw (1977, 1978).

TUITT NAMED ED BLOCK COURAGE AWARD RECIPIENT

- DE **Stephon Tuitt** was selected as the club's 2020 Ed Block Courage Award recipient.
- Tuitt, who was selected with the 46th pick of the 2014 NFL Draft, battled back from season-ending injury in 2019 to achieve the best statistical performance of his career in
- Tuitt posted career-highs in sacks (11.0), tackles for loss (10) and quarterback hits (25).
- Tuitt's 11.0 sacks and 25 quarterback hits ranked eighth and tied for eighth in the League, respectively.

WATT, FITZPATRICK, HEYWARD NAMED ALL-PRO

- LB **T.J. Watt** and S **Minkah Fitzpatrick** were each named First-Team All-Pro by the Associated Press.
- DT **Cameron Heyward** earned second-team honors.
- Watt, who received his second consecutive All-Pro honor (2019), led the NFL with 15.0 sacks, 23 tackles for loss and 41 quarterback hits.
- Watt was the seventh player to lead the League in sacks, tackles for loss and quarterback hits in the same season since 2006 when quarterback hits became an officially recognized statistic.
- Fitzpatrick, who took home the honor for the second straight year, led the Steelers with 74 tackles, and added 11 passes defended, four interceptions, one tackle for loss, one forced fumble and one fumble recovery in 2020.
- Heyward, who was a first-team selection in 2019, registered 54 tackles, 18 quarterback hits, seven tackles for loss, 4.0 sacks, three passes defensed and one interception.





STEELERS DONATE AS PART OF SOCIAL JUSTICE FUND

- Th Steelers' first donation went to Homewood Children's Village, which included a \$50,000 commitment from DT **Cameron Heyward**.
- The grant also included an additional combined \$11,100 from S **Steven Nelson**, S Sean Davis, WR Diontae Johnson and OT Jerald Hawkins, which brought the total of the donation to \$122,200 after a matching contribution from the team.
- DE **Stephon Tuitt** donated \$5,000 to Casa San Jose, and the Steelers' matching donation brought the total contribution to \$10,000.
- LB **T.J. Watt** donated \$10,000 to 412 Food Rescue, and the Steelers' matching donation brought the total contribution to \$20,000.
- C Maurkice Pouncey donated a total of \$50,000, with \$20,000 going to Urban Impact Foundation, \$20,000 to the Pittsburgh Public Safety Trust Fund and \$10,000 to the Best of the Batch Foundation.
- The Steelers' matching donation brought the total contribution to \$100,000
- OT **Zach Banner** donated \$5,000 to Tree of Life Synagogue, and the Steelers' matching donations brought the total contribution to \$10,000.
- P Jordan Berry and CB Joe Haden each donated \$5,000 to ACTION-Housing, and the Steelers' matching donations brought the total contribution to \$20,000.

JOSH DOBBS JOINS NASA ABOARD SPACE STATION

QB **Josh Dobbs** joined NASA astronaut Victor Glover via Zoom from the International Space Station (ISS) to answer questions from STEM students. The Earth-to-space call linked students directly to astronauts aboard the space station which provided unique, authentic experiences designed to enhance student learning, performance, and interest in STEM.

STEELERS ANNOUNCE RETIREMENT OF JAMES DANIEL

- The Steelers announced the retirement of long-time tight ends coach, James Daniel.
- Daniel was hired in 2004 as the Steelers' tight ends coach under former head coach Bill Cowher.
- Daniel was retained when Mike Tomlin was hired in 2007 and spent a total of 17 seasons in that position for the team.
- Daniel began his NFL coaching career in 1993 with the New York Giants (1993–96) as the tight ends coach before being hired by the Atlanta Falcons.
- Daniel was the Falcons' tight ends coach on two occasions (1997–99, 2001–03) as well as serving as their offensive line coach for one year (2000).

STEELERS MAKE COACHING CHANGES

- The Steelers announced that offensive coordinator Randy Fichtner, offensive line coach Shaun Sarrett and defensive backs coach Tom Bradley did not have their contracts
- Fichtner was the wide receivers coach (2007-09), quarterbacks coach (2010-17), offensive coordinator/quarterbacks coach (2018–19) and offensive coordinator (2020).
- Sarrett was the offensive assistant (2012-17), assistant offensive line coach (2018) and offensive line coach (2019-20).
- Bradley spent the past three seasons (2018–20) as the defensive backs coach.

STEELERS SIGN 15 TO RESERVE/FUTURE CONTRACTS

- The Steelers signed 15 players to Reserve/Future contracts.
- The players are RB **Trey Edmunds**, OT **Jarron Jones**, WR **Anthony Johnson**, WR Cody White, TE Kevin Rader, OT Anthony Coyle, OT Brandon Walton, S John Battle, LB Tegray Scales, DT Demarcus Christmas, DE Calvin Taylor, P Corliss Waitman, LS Christian Kuntz, OT John Leglue and CB Trevor Williams.

FIVE STEELERS NAMED TO THE PRO BOWL

- DT Cameron Heyward, LB T.J. Watt, C Maurkice Pouncey, S Minkah Fitzpatrick and G David DeCastro were named to the 2021 Pro Bowl.
- The Steelers have multiple players in the Pro Bowl for the 20th-straight season and for the 29th time in the last 32 seasons. Pittsburgh has had five or more selections in the Pro Bowl for five consecutive years (2017–21).
- Heyward has been selected to his third-straight Pro Bowl and fourth trip overall (replaced an injured player following the 2017 season).
- Watt earned his second Pro Bowl selection in as many years. He was named to the 2019 Pro Bowl following the 2018 season in place of an injured player.
- Fitzpatrick is also a two-time Pro Bowl selection (2020-21).
- This marks DeCastro's sixth-straight Pro Bowl selection (2015–20 seasons) and Pouncey's ninth time being named to the Pro Bowl in his NFL career (2010–12, 2014 and 2016-20 seasons).

TOMLIN IN THE DIVISION

- **Mike Tomlin** is 58-25-1 (.696) in the regular season against AFC North teams since becoming Pittsburgh's head coach in 2007.
- His 58 regular season wins against division opponents are the most of any AFC North team since 2007, and the second-most among all NFL teams in divisional games (New England, 65):

AFC NORTH INTER-DIVISION RECORD SINCE 2007

Rank	Team	W	L	T	Win Pct.
1.	Pittsburgh Steelers	58	25	1	.696
2.	Baltimore Ravens	50	34	0	.595
3.	Cincinnati Bengals	37	47	0	.440
4.	Cleveland Browns	22	61	1	.268

• Tomlin owns an impressive 33-9 (.786) record against divisional foes at Heinz Field during the regular season.

AFC NORTH INTER-DIVISION HOME RECORD SINCE 2007

Rank	Team	W	L	T	Win Pct.
1.	Pittsburgh Steelers	33	9	0	.786
2.	Baltimore Ravens	28	14	0	.667
3.	Cincinnati Bengals	22	20	0	.524
4.	Cleveland Browns	15	26	1	.369

- Tomlin has won at least four games against division opponents in 11 of his 14 seasons, including 4-2 in 2020.
- Tomlin is 25–16–1 (.607) on the road against divisional foes during the regular season.

AFC NORTH INTER-DIVISION ROAD RECORD SINCE 2007

Rank	Team	W	L	T	Win Pct.
1.	Pittsburgh Steelers	25	16	1	.607
2.	Baltimore Ravens	22	20	0	.524
3.	Cincinnati Bengals	15	27	0	.357
4.	Cleveland Browns	7	35	0	.167





TOMLIN AMONG THE BEST

- Mike Tomlin has led Pittsburgh to a 145–78–1 (.650) record in the regular season since becoming the team's head coach in 2007.
- Tomlin ranks 12th in NFL history with a regular-season record of 67 games over .500.

MOST REGULAR-SEASON GAMES ABOVE .500 BY HEAD COACH IN NFL HISTORY

Rank	Coach	Games > .500
8.	Marty Schottenheimer, 1984–2006	74
9.	John Madden, 1969-1978	71
10.	Tony Dungy, 1996-2008	70
11.	George Allen, 1966-1977	69
12.	Mike Tomlin, 2007-2020	67

- Tomlin, Bill Belichick, Andy Reid and Marty Schottenheimer are the only coaches in NFL history with career records of 60 or more games over .500 not in the Pro Football Hall
- Tomlin's 145 regular-season victories are second best in the NFL since 2007.

NFL TEAM RECORDS SINCE 2007

Rank	Team	Record	Playoff Apps.	Super Bowl Apps.
1.	New England Patriots	169-55	13	4
2.	Pittsburgh Steelers	145-78-1	9	2
3.	Green Bay Packers	145-77-2	12	1
4.	New Orleans Saints	140-84	9	1
5.	Baltimore Ravens	134-90	10	1

His 145 regular-season victories are the third most among active coaches in the NFL.

MOST REGULAR-SEASON WINS BY AN ACTIVE NFL HEAD COACH

Rank	Coach	Wins
1.	Bill Belichick, Cleveland-New England	280
2.	Andy Reid, Philadelphia-Kansas City	221
3.	Mike Tomlin, Pittsburgh	145
	Pete Carroll, New York Jets-New England-Seattle	145
5.	Sean Payton, New Orleans	143

Tomlin's 145 regular-season victories rank tied for 21st in NFL history.

MOST REGULAR-SEASON WINS BY HEAD COACH IN NFL HISTORY

Rank	Coach	Wins
18.	Joe Gibbs, Washington	154
19.	Steve Owen, N.Y. Giants	153
20.	Bill Cowher, Pittsburgh	149
21.	Mike Tomlin, Pittsburgh	145
	Pete Carroll, New York Giants-Seattle	145

Tomlin's .650 regular-season win percentage ranks 11th in NFL history (minimum 100 games).

BEST WIN PERCENTAGE BY HEAD COACH IN NFL HISTORY (MIN. 100 GAMES)

Rank	Coach	Win Pct.
7.	Don Shula, Baltimore–Miami	.677
8.	Bill Belichick, Cleveland-New England	.674
9.	Paul Brown, Cleveland-Cincinnati	.672
10.	Tony Dungy, Tampa Bay–Indianapolis	.668
11.	Mike Tomlin, Pittsburgh	.650
12.	George Seifert, San Francisco-Carolina	.648

Tomlin's .650 regular-season win percentage ranks second among active NFL head coaches (minimum 100 games).

ACTIVE HEAD COACH WINNING PERCENTAGE (MIN. 100 GAMES)

Rank	Coach	W	L	T	Win Pct.
1.	Bill Belichick, Cleveland-New England	280	136	0	.673
2.	Mike Tomlin, Pittsburgh	145	78	1	.650
3.	Sean Payton, New Orleans	143	81	0	.638
4.	Andy Reid, Philadelphia-Kansas City	221	130	1	.629
5.	John Harbaugh, Baltimore	129	79	0	.620

TOMLIN AT HEINZ FIELD

- Mike Tomlin has guided Pittsburgh to a 82-30 (.732) regular-season record at Heinz
- Tomlin earned his 80th regular-season home win in Week 10 of 2020 vs. Cincinnati and joined **Chuck Noll** (119) and **Bill Cowher** (85) as the third head coach in Steelers history with 80 regular season home victories.
- Tomlin has led Pittsburgh to at least five home wins in each of his first 14 seasons as the team's head coach and six home wins in nine of his 14 at the helm.
- Tomlin's 82 regular-season home victories rank third in the NFL since 2007.
- Tomlin's .732 regular-season home winning percentage ranks third in the NFL since 2007.

MOST REGULAR-SEASON HOME WINS SINCE 2007

Rank	Team	Wins
1.	New England Patriots	95
2.	Green Bay Packers	85
3.	Pittsburgh Steelers	82
4.	Baltimore Ravens	81
5.	Seattle Seahawks	77

BEST REGULAR-SEASON HOME WIN PERCENTAGE SINCE 2007

Rank	Team	Record	Win Pct.
1.	New England Patriots	95-17	.848
2.	Green Bay Packers	85-25-2	.768
3.	Pittsburgh Steelers	82-30	.732
4.	Baltimore Ravens	81-31	.723
5.	Seattle Seahawks	77-35	.688



- Tomlin's 63 regular-season road victories rank third in the NFL since 2007.
- Tomlin's .567 regular-season road winning percentage ranks third in the NFL since 2007.

MOST REGULAR-SEASON ROAD WINS SINCE 2007

Rank	Team	Wins
1.	New England Patriots	74
2.	New Orleans Saints	64
3.	Pittsburgh Steelers	63
4.	Dallas Cowboys	60
	Green Bay Packers	60

BEST REGULAR-SEASON ROAD WIN PERCENTAGE SINCE 2007

Rank	Team	Record	Win Pct.
1.	New England Patriots	74-38	.661
2.	New Orleans Saints	64-48	.571
3.	Pittsburgh Steelers	63-48-1	.567
4.	Dallas Cowboys	60-52	.536
	Green Bay Packers	60-52	.536

TOMLIN VS. AFC

- During his career, **Mike Tomlin's** regular-season record against the AFC is 108-59-1 (.646).
- Tomlin's 108 regular-season victories against the AFC rank ninth in NFL history.
- Tomlin's .646 regular-season winning percentage against the AFC ranks fifth in NFL history.

MOST REGULAR-SEASON WINS VS. AFC BY HEAD COACH IN NFL HISTORY

Rank	Coach	Wins
1.	Bill Belichick, Cleveland-New England	209
2.	Don Shula, Miami	190
3.	Chuck Noll, Pittsburgh	147
4.	Marty Schottenheimer, Cleveland-Kansas City-Washington- San Diego	142
5.	Mike Shanahan, L.A. Raiders-Denver-Washington	116
6.	Bill Cowher, Pittsburgh	115
7.	Marv Levy, Kansas City-Buffalo	112
8.	Chuck Knox, Buffalo-Seattle-L.A. Rams	109
9.	Mike Tomlin, Pittsburgh	108
10.	Jeff Fisher, Houston/Tennessee-St. Louis/L.A. Rams	106

BEST REGULAR-SEASON WIN PERCENTAGE VS. AFC BY HEAD COACH IN NFL **HISTORY (MIN. 100 GAMES)**

Rank	Coach	Win Pct.
1.	Tony Dungy, Tampa Bay–Indianapolis	.731
2.	John Madden, Oakland	.724
3.	Bill Belichick, Cleveland-New England	.670
4.	Andy Reid, Philadelphia-Kansas City	.668
5.	Mike Tomlin, Pittsburgh	.646
6.	Don Shula, Miami	.631
7.	Bill Cowher, Pittsburgh	.628
8.	John Harbaugh, Baltimore	.615
9.	Marty Schottenheimer, Cleveland-Kansas City-Washington- San Diego	.599
10.	Chuck Noll, Pittsburgh	.583

- Pittsburgh's 108 regular-season victories against the AFC under Tomlin ranks second among AFC teams since 2007.
- Pittsburgh's .646 regular-season winning percentage against the AFC under Tomlin ranks second among AFC teams since 2007.

AFC TEAMS VS. AFC SINCE 2007

Rank	Team	W	L	T	Win Pct.
1.	New England Patriots	127	41	0	.756
2.	Pittsburgh Steelers	108	59	1	.646
3.	Indianapolis Colts	98	70	0	.583
	Baltimore Ravens	98	70	0	.583
5.	San Diego/L.A. Chargers	89	79	0	.530

- Pittsburgh's 61 regular-season home victories against the AFC under Tomlin rank second among AFC teams since 2007.
- Pittsburgh's .726 regular-season home winning percentage against the AFC under Tomlin ranks second among AFC teams since 2007.

AFC TEAMS VS. AFC AT HOME SINCE 2007

Rank	Team	W	L	T	Win Pct.
1.	New England Patriots	74	10	0	.881
2.	Pittsburgh Steelers	61	23	0	.726
3.	Baltimore Ravens	58	26	0	.690
4.	Indianapolis Colts	55	29	0	.655
5.	Houston Texans	50	34	0	.595



- Pittsburgh's 47 regular-season road victories against the AFC under Tomlin rank second among AFC teams since 2007.
- Pittsburgh's .565 regular-season road winning percentage against the AFC under Tomlin ranks second among AFC teams since 2007.

AFC TEAMS VS. AFC ON THE ROAD SINCE 2007

Rank	Team	W	L	T	Win Pct.
1.	New England Patriots	53	31	0	.631
2.	Pittsburgh Steelers	47	36	1	.565
3.	Kansas City Chiefs	45	39	0	.536
4.	Indianapolis Colts	43	41	0	.512
5.	San Diego/L.A. Chargers	42	42	0	.500

Including the postseason Tomlin has a .635 winning percentage (115-66-1) against the AFC during his first 14 years.

TOMLIN VS. NFC

- During his career, Mike Tomlin's regular-season record against the NFC is 37-19 (.661), including 21-7 (.750) at Heinz Field.
- Pittsburgh's 37 regular-season victories against the NFC under Tomlin rank second among AFC teams.
- Pittsburgh's .661 regular-season winning percentage against the NFC under Tomlin ranks second among AFC teams.

AFC RECORDS VS. NFC SINCE 2007

Rank	Team	W	L	T	Win Pct.
1.	New England Patriots	42	14	0	.750
2.	Pittsburgh Steelers	37	19	0	.661
3.	Baltimore Ravens	36	20	0	.643
4.	Indianapolis Colts	34	22	0	.607
5.	Tennessee Titans	33	23	0	.589

- Pittsburgh's 21 regular-season home victories against the NFC under Tomlin rank tied for second among AFC teams.
- Pittsburgh's .750 regular-season home winning percentage against the NFC under Tomlin ranks tied for second among AFC teams.

AFC HOME RECORDS VS. NFC SINCE 2007

Rank	Team	W	L	T	Win Pct.
1.	Baltimore Ravens	23	5	0	.821
2.	Pittsburgh Steelers	21	7	0	.750
	New England Patriots	21	7	0	.750
4.	Kansas City Chiefs	19	9	0	.679
	Denver Broncos	19	9	0	.679
	Indianapolis Colts	19	9	0	.679

- Pittsburgh's 16 regular-season road victories against the NFC under Tomlin rank third among AFC teams.
- Pittsburgh's .571 regular-season road winning percentage against the NFC under Tomlin ranks third among AFC teams.

AFC ROAD RECORDS VS. NFC SINCE 2007

Rank	Team	W	L	T	Win Pct.
1.	New England Patriots	21	7	0	.750
2.	Tennessee Titans	17	11	0	.607
3.	Pittsburgh Steelers	16	12	0	.571
4.	Indianapolis Colts	15	13	0	.536
5.	Baltimore Ravens	13	15	0	.464
	Kansas City Chiefs	13	15	0	.464

Including the postseason Tomlin has a .655 winning percentage (38-20) against the NFC during his first 14 years.

PRIMETIME SPECIALIST

- The Steelers have played in 45 regular-season primetime games since 2011, including three games in 2020: Week 1 victory over the New York Giants, 26-16, on Monday Night Football, Week 14 loss at Buffalo, 26-15, on Sunday Night Football and Week 15 loss at Cincinnati, 27-17, on Monday Night Football.
- **Mike Tomlin** has guided Pittsburgh to a 42-23 (.646) record in regular-season primetime games.
- Tomlin's 42 victories in regular-season primetime games rank second in the NFL since
- Tomlin's .646 winning percentage in regular-season primetime games ranks third in the NFL since 2007.

MOST REGULAR-SEASON PRIMETIME WINS SINCE 2007

Rank	Team	Wins
1.	New England Patriots	44
2.	Pittsburgh Steelers	42
3.	Dallas Cowboys	40
4.	Green Bay Packers	38
5.	Philadelphia Eagles	36

BEST REGULAR-SEASON PRIMETIME WIN PERCENTAGE SINCE 2007

Rank	Team	Record	Win Pct.
1.	Seattle Seahawks	33-10-1	.761
2.	New England Patriots	44-20	.688
3.	Pittsburgh Steelers	42-23	.646
4.	New Orleans Saints	34-19	.642
5.	Baltimore Ravens	29-18	.617

- Tomlin has guided the Steelers to a 16-3 (.842) record in Monday Night Football contests, including a 7-0 mark at Heinz Field.
- Tomlin's 16 victories on Monday Night Football rank tied for first in the NFL since 2007.
- Tomlin's .842 winning percentage on Monday Night Football ranks second in the NFL since 2007.
- Tomlin is 18-13 (.581) on Sunday Night Football and 8-7 (.533) on Thursday Night Football.









WINNING RECORD IN FIRST 14 SEASONS

- Mike Tomlin secured his 14th straight non-losing season with the Steelers' eighth win in 2020, a 24-19 win at Dallas in Week 9, a streak dating back to his first season as the team's head coach in 2007.
- Tomlin is one of two head coaches in NFL history to begin a head coaching tenure with at least 14 consecutive non-losing seasons.

MOST CONSECUTIVE NON-LOSING SEASONS TO BEGIN NFL HEAD COACHING CAREER

Rank	Head Coach	Years	Seasons
1.	Mike Tomlin	2007-20	14
	Marty Schottenheimer	1984-97	14
3.	Don Shula	1963-75	13
4.	George Allen	1966-77	12
	Curly Lambeau	1921-32	12

WIN NO. 140

- Mike Tomlin earned his 140th regular-season win with the Steelers in the 28-24 victory at Baltimore in Week 8 of 2020.
- The game was Tomlin's 215th of his regular-season tenure, tying him with Curly Lambeau for the third-fewest games by an NFL head coach to secure 140 wins.

FEWEST NFL GAMES COACHED TO 140 WINS

Rank	Head Coach	Teams	Games
1.	Don Shula	Baltimore-Miami	185
2.	George Halas	Chicago	210
3.	Mike Tomlin	Pittsburgh	215
	Curly Lambeau	Green Bay	215
5.	Joe Gibbs	Washington	216

AMONG COACHES IN FIRST 14 YEARS

- Mike Tomlin earned his 145th regular-season victory in Week 16 vs. Indianapolis in 2020, and accumulated a 145-78-1 regular-season record in his first 14 seasons as a head coach in NFL (2007-20).
- Tomlin became the first head coach in NFL history with 145 or more regular-season wins in their first 14 seasons as a head coach.

MOST WINS AMONG NFL HEAD COACHES DURING FIRST 14 SEASONS

Rank	Head Coach	Years	Wins
1.	Mike Tomlin	2007-20	145
2.	Don Shula	1963-76	144
3.	Sean Payton	2006-20	142
4.	Bill Cowher	1992-2005	141
5.	Joe Gibbs	1981-92, 2004-05	140

TOMLIN IN 14

- In his first 14 seasons as the head coach of the Steelers, **Mike Tomlin** has an extensive list of accomplishments.
- Tomlin's 145 regular-season wins in his first 14 seasons rank as the most wins in team history for any coach in his first 14 campaigns and his two Super Bowl appearances rank second for the franchise for a coach in his first 14 seasons.
- Tomlin's nine postseason berths rank tied for first in a coach's first 14 seasons with the Steelers and his seven division titles rank tied for second.

Below is a look at where Tomlin ranks among Steelers coaches in their first 14 seasons.

STEELERS HEAD COACHES RECORD THROUGH 14 SEASONS

Rank	Head Coach	Record	Years
1.	Mike Tomlin	145-78-1 (.650)	2007-20
2.	Bill Cowher	141-82-1 (.632)	1992-2005
3.	Chuck Noll	123-75-1 (.621)	1969-1982
Rank	Head Coach	Super Bowl App.	Super Bowl Wins
1.	Chuck Noll	4 (1974, '75, '78, '79)	4 (1974, '75, '78, '79)
2.	Mike Tomlin	2 (2008, '10)	1 (2008)
	Bill Cowher	2 (1995, 2006)	1 (2006)
Rank	Head Coach	Playoff App.	Years
1	Bill Cowher	9	1992-97, 2001, '02, '04
1	DIII COVVIICI	2	1332-31, 2001, 02, 04
	Mike Tomlin	9	2007-08, '10-11, '14-17, '20
3.			, , ,
	Mike Tomlin Chuck Noll	9	2007-08, ′10-11, ′14-17, ′20
3.	Mike Tomlin Chuck Noll	9 8	2007-08, '10-11, '14-17, '20 1972-79
3. Rank	Mike Tomlin Chuck Noll Head Coach	9 8 Division Titles	2007-08, '10-11, '14-17, '20 1972-79 Years

TOMLIN'S 100 WINS IN 10 SEASONS

- Mike Tomlin became the third head coach in Steelers history to record 100 regularseason wins in Week 14 of 2016, with the team's 27–20 victory at Buffalo.
- Tomlin joined **Chuck Noll** (1969-91, 193) and **Bill Cowher** (1992-2006, 149) in the team's 100-win club. The Steelers became the first NFL franchise with three 100-win head coaches.
- Tomlin earned his 100th regular-season victory in his 157th career regular-season game, which marked the fewest games by a Steelers head coach to reach the century mark (Chuck Noll, 158; Bill Cowher, 163).
- Tomlin's 100th win occurred in his 10th season with the Steelers, becoming the first Pittsburgh head coach to reach 100 wins in his first 10 years (Bill Cowher, 1992-2001, 99; Chuck Noll, 1976-78, 88).
- Tomlin is the ninth head coach in NFL history to win 100 games in his first 10 seasons with one franchise, joining Bill Belichick (New England), Mike Ditka (Chicago), Joe Gibbs (Washington), John Madden (Oakland), Mike McCarthy (Green Bay), Marty Schottenheimer (Kansas City), Mike Shanahan (Denver) and Don Shula (Miami).

AMONG COACHES IN FIRST 10 YEARS

- Mike Tomlin earned his 100th regular-season victory in Week 14 at Buffalo in 2016, and accumulated a 103-57 regular-season record in his first 10 seasons as a head coach in NFL (2007-16).
- Tomlin became the eighth head coach in NFL history with 100 or more regular-season wins in their first 10 seasons as a head coach.

MOST WINS AMONG NFL HEAD COACHES IN THEIR FIRST 10 SEASONS

Rank	Head Coach	Years	Wins
1.	George Seifert	1989-96, 1999-2000	113
2.	Don Shula	1963-72	105
3.	Mike McCarthy	2006-15	104
4.	Mike Tomlin	2007-16	103
	John Madden	1969-78	103







FEWEST TO 100

Mike Tomlin reached 100 regular-season wins in 157 games, the sixth-fewest games to reach 100 career victories among coaches who began their career after 1970.

FEWEST GAMES COACHED TO 100 WINS

Rank	Head Coach	Years	Wins
1.	George Seifert	San Francisco-Carolina	133
2.	Mike Ditka	Chicago	150
	Joe Gibbs	Washington	150
	Mike McCarthy	Green Bay	150
5.	Tony Dungy	Tampa Bay-Indianapolis	156
6.	Mike Tomlin	Pittsburgh	157

TOMLIN-BEN

- Mike Tomlin and QB Ben Roethlisberger recorded their 108th regular-season win together in Week 5 of 2018 against Atlanta, breaking a tie with Chuck Noll and Terry Bradshaw for the most wins by a head coach-quarterback tandem in franchise history.
- Tomlin and Roethlisberger picked up their 117th regular-season victory in Week 2 of 2020 against Denver, breaking a tie with Don Shula and Dan Marino for the third most wins by a head coach-quarterback tandem in NFL history.
- The duo's 127 regular-season wins are the third-most by a head coach-quarterback pairing in NFL history.

MOST REGULAR-SEASON WINS BY A HEAD COACH-QUARTERBACK IN NFL **HISTORY**

Rank	Duo	Wins
1.	Bill Belichick–Tom Brady	219
2.	Sean Payton–Drew Brees	141
3.	Mike Tomlin-Ben Roethlisberger	127
4.	Don Shula-Dan Marino	116
5.	Chuck Noll-Terry Bradshaw	107
Active Head Coach-Quarterback		

COMING OUT OF THE GATES

- Pittsburgh scored 24 or more points in each of its first 10 games in 2020. Prior to this year, the Steelers had never previously opened a season with eight straight games of 24 or more points in franchise history.
- Pittsburgh scored 24 or more points in 10 consecutive regular-season games (ended Week 12 vs. Baltimore). The 10-game regular-season streak of 24 or more points was the longest in single-season franchise history. The Steelers registered an eight-game streak, previous franchise record, in 2016.

LONGEST STREAK IN FRANCHISE HISTORY WITH 24 OR MORE POINTS

From	То	Games
Sept. 14, 2020	Dec. 2, 2020	10
Nov. 13, 2016	Jan. 1, 2017	8
Oct. 3, 2004	Nov. 14, 2004	6
Nov. 8, 2015	Dec. 20, 2015	6
Dec. 3, 1973	Sept. 22, 1974	5
Oct. 4, 2009	Nov. 9, 2009	5
Dec. 17, 1972	Oct. 7, 1973	5
Nov. 2, 1958	Nov. 30, 1958	5

NFL MOST GAMES WITH 24 OR MORE POINTS

Rank	Team	Games
1.	New Orleans Saints	14
	Green Bay Packers	14
3.	Buffalo Bills	13
	Baltimore Ravens	13
	Tampa Bay Buccaneers	13
6.	Tennessee Titans	12
	Minnesota Vikings	12
	Indianapolis Colts	12
	Kansas City Chiefs	12
10.	Pittsburgh Steelers	11
	Las Vegas Raiders	11
	Seattle Seahawks	11

LET THE HORSES RUN

- Pittsburgh registered a 100-yard rusher in four of the season's first five games. RB **James Conner** ran for 101 yards on 20 carries (5.0 yards/rush) in Week 6 against the Browns. **RB Benny Snell Jr.** ran for 113 yards on 19 carries (5.9 yards/rush) in Week 1 at New York Giants. **RB James Conner** followed with 106 yards on 16 carries (6.6 yards/rush) and 109 yards on 18 carries (6.1 yards/rush) against Denver and Houston, respectively, in Weeks 2 and 3.
- The Steelers had not registered 100-yard rushers in the season's first three games since
- Pittsburgh owns a nine-game winning streak when it features a 100-yard rusher. The Steelers have won 21 of their last 23 such games (21–1–1, .935).
- Pittsburgh's all-time record when it features a 100-yard rusher is 251-52-2 (.826).
- Since the AFL-NFL merger in 1970, the Steelers are 222-37-2 (.854) when they feature a 100-yard rusher.

LIMITING SACKS

- Pittsburgh allowed 14 sacks in 2020, which was the fewest in the NFL.
- The 14 sacks allowed by the Steelers are the fewest allowed by the team and tied for the ninth-fewest allowed in the League since 1982 when sacks became an official statistic.

NFL FEWEST SACKS ALLOWED SINCE 1982

Rank	Team (Year)	Sacks Allowed
1.	Miami Dolphins (1988)	7
2.	Washington Redskins (1991)	9
3.	Miami Dolphins (1989)	10
4.	Detroit Lions (2003)	11
5.	Denver Broncos (2008)	12
	Tennessee Titans (2008)	12
7.	Indianapolis Colts (2009)	13
	New Orleans Saints (2008)	13
9.	Pittsburgh Steelers (2020)	14
	Cleveland Browns (1994)	14
	Indianapolis Colts (2004)	14
	Indianapolis Colts (1999)	14
	Miami Dolphins (1984)	14
	Indianapolis Colts (2008)	14
	Green Bay Packers (2004)	14



- The Steelers allowed 1.0 sack or less in 12 games this season, including six games without a sack.
- Pittsburgh did not allow a sack over a five-game stretch (Nov. 8-Dec. 7).
- The Steelers' five-game streak without surrendering a sack is the franchise's longest streak since 1982 when sacks became an official statistic.
- The Steelers' five-game streak without allowing a sack is tied for the third longest in the NFL since 1982 when sacks became an official statistic.

NFL MOST CONSECUTIVE GAMES WITHOUT SURRENDERING A SACK SINCE 1982

Rank	Team	From	То	Games
1.	Miami Dolphins	Oct. 2, 1988	Oct. 22, 1989	19
2.	Washington Redskins	Oct. 6, 1991	Dec. 1, 1991	8
3.	Pittsburgh Steelers	Nov. 8, 2020	Dec. 2, 2020	5
	Tennessee Titans	Sept. 21, 2008	Oct. 27, 2008	5
	New York Giants	Nov. 7, 2010	Dec. 5, 2010	5
	Indianapolis Colts	Oct. 14, 2018	Nov. 18, 2018	5

- Steelers QB Ben Roethlisberger attempted 51 passes in the Week 12 victory over Baltimore (19-14) and was not sacked.
- Roethlisberger attempted 53 passes in Week 13 against Washington, and once again,
- The 53 pass attempts without a sack are the most in a single-game in franchise history.
- The previous franchise record, 51, was set the week prior against Baltimore (Week 12).
- Pittsburgh has not yielded a sack when attempting more than 45 passes in 12 different games since 1982, and six have come in 2020.

STEELERS MOST SINGLE-GAME PASS ATTEMPTS WITHOUT A SACK SINCE 1982

Rank	Opponent (Date)	Pass Att.
1.	vs. Washington Football Team (Dec. 7, 2020)	53
2.	vs. Baltimore Ravens (Dec. 2, 2020)	51
3.	vs. Tennessee Titans (Nov. 1, 1998)	49
	vs. Indianapolis Colts (Oct. 26, 2014)	49
	at Tennessee Titans (Oct. 25, 2020)	49
6.	at New England Patriots (Dec. 13, 1997)	48
7.	vs. New England Patriots (Oct. 23, 2016)	47
8.	at Seattle Seahawks (Sept. 25, 1994)	46
	at Cincinnati Bengals (Oct. 14, 2018)	46
	Cincinnati Bengals (Nov. 15, 2020)	46
	at Jacksonville Jaguars (Nov. 22, 2020)	46
12.	at Dallas Cowboys (Nov. 8, 2020)	45

Pittsburgh did not allow a sack in 278 consecutive pass attempts, which was the second longest streak since the 1970 NFL-AFL merger. Miami (775 pass attempts, 1988-89) is the only franchises to own a longer streak.

NFL FEWEST SACKS ALLOWED IN 2020

Rank	Team	Sacks Allowed
1.	Pittsburgh Steelers	14
2.	Green Bay Packers	21
	Indianapolis Colts	21
4.	Tampa Bay Buccaneers	22
5.	Kansas City Chiefs	24
6.	Los Angeles Rams	25
	Tennessee Titans	25
8.	Cleveland Browns	26
9.	Buffalo Bills	27
10.	Las Vegas Raiders	28

The 14 sacks allowed by the Steelers in 2020 are the fewest by the franchise in a single season since 1982 when sacks became an official statistic.

STEELERS FEWEST SACKS ALLOWED SINCE 1982

Rank	Year	Sacks Allowed
1.	2020	14
2.	1982	19
3.	1986	20
	1997	20
5.	2016	21
	1996	21
7.	2018	24
	1995	24
	2017	24
10.	1987	27

Pittsburgh yielded a sack on just 2.13% per pass attempt in 2020, which ranked the best in the NFL.

NFL FEWEST SACKS/PASS ATTEMPT IN 2020

Rank	Team	Sacks/Attempt
1.	Pittsburgh Steelers	2.13%
2.	Tampa Bay Buccaneers	3.51%
3.	Indianapolis Colts	3.80%
4.	Kansas City Chiefs	3.81%
5.	Green Bay Packers	3.99%
6.	Los Angeles Rams	4.24%
7.	Buffalo Bills	4.53%
8.	Arizona Cardinals	5.04%
9.	Las Vegas Raiders	5.08%
10.	Tennessee Titans	5.15%



NFL FEWEST SACKS/PASS ATTEMPT SINCE 1991

Rank	Team (Year)	Sacks/Attempt
1.	Detroit Lions (2003)	1.87%
2.	Denver Broncos (2008)	1.94%
3.	Washington Football Team (1991)	2.01%
4.	Pittsburgh Steelers (2020)	2.13%
5.	Indianapolis Colts (2009)	2.16%

The Steelers have allowed 46 sacks since 2019, which ranks tied for first in the NFL.

NFL FEWEST SACKS ALLOWED SINCE 2019

Rank	Team	Sacks Allowed
1.	Pittsburgh Steelers	46
2.	Los Angeles Rams	47
3.	Kansas City Chiefs	49
4.	Indianapolis Colts	53
5.	New Orleans Saints	54
6.	Oakland/Las Vegas Raiders	57
	Green Bay Packers	57
8.	Baltimore Ravens	60
9.	New England Patriots	65
10.	Four teams with	67

Since 2014, the Steelers have yielded 181 sacks, which is the fewest sacks allowed among all NFL teams.

NFL FEWEST SACKS ALLOWED SINCE 2014

Rank	Team	Sacks Allowed
1.	Pittsburgh Steelers	181
2.	New Orleans Saints	183
3.	Baltimore Ravens	195
4.	New England Patriots	209
5.	Las Vegas/Oakland Raiders	212
6.	Los Angeles/St. Louis Rams	222
7.	Los Angeles/San Diego Chargers	233
8.	Indianapolis Colts	237
9.	Kansas City Chiefs	239
10.	Dallas Cowboys	246

BIG BEN, BIG PLAYOFF NUMBERS

- QB **Ben Roethlisberger** set NFL playoff single-game records for both completions (47) and attempts (68) in the Wild Card defeat to Cleveland.
- Roethlisberger also became the second signal caller to ever throw for at least 500 yards
- Roethlisberger's 501 yards passing against the Browns ranks second in single-game postseason history. QB Tom Brady owns the postseason record with 505 yards passing in Super Bowl XXXIX.
- In NFL postseason history, Roethlisberger ranks fourth in completions (469), fourth in pass attempts (744) and fifth in passing yards (5,757).
- Roethlisberger also ranks seventh in League postseason history with 34 TD passes.
- Roethlisberger ranks fifth in NFL postseason history in both games played (22) and games started (22) at the quarterback position.

Roethlisberger ranks tied for sixth in League postseason history with eight quarterback victories.

MOST QB VICTORIES IN NFL POSTSEASON HISTORY (as of Jan. 20)

Rank	Player	Games Played
1.	Tom Brady	32
2.	Joe Montana	16
3.	Peyton Manning	14
	Terry Bradshaw	14
	John Elway	14
6.	Ben Roethlisberger	13
	Brett Favre	13
8.	Roger Staubach	11
	Troy Aikman	11
	Aaron Rodgers	11
Active F	Players	

MOST QB GAMES PLAYED IN NFL POSTSEASON HISTORY (as of Jan. 20)

Rank	Player	Games Played
1.	Tom Brady	43
2.	Peyton Manning	27
3.	Brett Favre	24
4.	Joe Montana	23
5.	Ben Roethlisberger	22
	John Elway	22
	Steve Young	22
8.	Roger Staubach	20
	Aaron Rodgers	20
10.	George Blanda	19
	Terry Bradshaw	19
Active F	Players	

MOST QB GAMES STARTED IN NFL POSTSEASON HISTORY (as of Jan. 20)

Rank	Player	Games Started
1.	Tom Brady	43
2.	Peyton Manning	27
3.	Brett Favre	24
4.	Joe Montana	23
5.	Ben Roethlisberger	22
6.	John Elway	21
7.	Terry Bradshaw	19
	Aaron Rodgers	19
9.	Dan Marino	18
	Drew Brees	18
Active F	Players	



MOST PASSING YARDS IN NFL POSTSEASON HISTORY (as of Jan. 20)

Rank	Player	Passing Yds
1.	Tom Brady	11,968
2.	Peyton Manning	7,339
3.	Brett Favre	5,855
4.	Joe Montana	5,772
5.	Ben Roethlisberger	5,757
6.	Drew Brees	5,366
7.	Aaron Rodgers	5,323
8.	John Elway	4,964
9.	Dan Marino	4,510
10.	Kurt Warner	3,952
Active Players		

MOST TOUCHDOWN PASSES IN NFL POSTSEASON HISTORY (as of Jan. 20)

Rank	Player	TDs
1.	Tom Brady	77
2.	Joe Montana	45
3.	Brett Favre	44
4.	Aaron Rodgers	42
5.	Peyton Manning	40
6.	Drew Brees	37
7.	Ben Roethlisberger	34
8.	Dan Marino	32
9.	Kurt Warner	31
10.	Terry Bradshaw	30
Active F	layers	

MOST PASS COMPLETIONS IN NFL POSTSEASON HISTORY (as of Jan. 20)

Rank	Player	Completions
1.	Tom Brady	1,065
2.	Peyton Manning	649
3.	Brett Favre	481
	Drew Brees	481
5.	Ben Roethlisberger	469
6.	Joe Montana	460
7.	Aaron Rodgers	448
8.	Dan Marino	385
9.	John Elway	355
10.	Donovan McNabb	341
Active F	Players	

MOST PASS ATTEMPTS IN NFL HISTORY (as of Jan. 20)

Rank	Player	Attempts
1.	Tom Brady	1,699
2.	Peyton Manning	1,027
3.	Brett Favre	791
4.	Ben Roethlisberger	744
5.	Joe Montana	734
6.	Drew Brees	721
7.	Aaron Rodgers	697
8.	Dan Marino	687
9.	John Elway	651
10.	Donovan McNabb	577
Active Players		

BIG BEN, BIG COMEBACKS

In Pittsburgh's 28–24 victory over Indianapolis in Week 16 of 2020, when the Steelers came-from-behind despite a 17-point deficit, QB **Ben Roethlisberger** rallied the Steelers from a tie or deficit in the fourth quarter for the 46th time in his career, which is a franchise record and ranks fifth in NFL history.

MOST GAMEWINNING DRIVES IN NFL HISTORY

Rank	Team	GWD
1.	Peyton Manning, Indianapolis-Denver	54
2.	Drew Brees, San Diego-New Orleans	53
3.	Tom Brady, New England-Tampa Bay	48
4.	Dan Marino, Miami	47
5.	Ben Roethlisberger, Pittsburgh	46

Roethlisberger led the Steelers to an offensive scoring drive in the 4th quarter, with the team trailing by one score, to either tie or take the lead for the 35th time in his career, which is a franchise record and ranks fourth in NFL history.

MOST 4TH QUARTER COMEBACKS IN NFL HISTORY

Rank	Team	4QC
1.	Peyton Manning, Indianapolis-Denver	43
2.	Tom Brady, New England-Tampa Bay	39
3.	Drew Brees, San Diego-New Orleans	36
4.	Ben Roethlisberger, Pittsburgh	35
5.	Johnny Unitas, Baltimore-San Diego	34

- Roethlisberger picked up his 59th victory (regular season and post season), fifth in 2020 (Week 2 vs. Denver, Week 7 at Tennessee, Week 8 at Baltimore, Week 9 at Dallas and Week 12 vs. Baltimore), in games decided by six points or less.
- Pittsburgh improved to 59-36-1 (.620) in games decided by six points or less with him under center.
- Roethlisberger's 59 victories (regular season and post season) in games decided by six points or less with him under center ranks fourth in NFL history.



MOST QB VICTORIES IN GAMES DECIDED BY SIX POINTS OR LESS

Rank	Team	Wins
1.	Tom Brady, New England-Tampa Bay	64
2.	John Elway, Denver	62
	Drew Brees, San Diego-New Orleans	62
4.	Ben Roethlisberger, Pittsburgh	59
5.	Peyton Manning, Indianapolis-Denver	58
	Brett Favre, Atlanta-Green Bay-New York-Minnesota	58

HIGHEST QB WIN PERCENTAGE IN GAMES DECIDED BY SIX POINTS OR LESS (MIN. 50 GAMES STARTED)

Rank	Team	Pct.
1.	Tom Brady, New England-Tampa Bay	64-29 (.688)
2.	Ben Roethlisberger, Pittsburgh	59-36-1 (.620)
3.	Jay Cutler, Denver-Chicago-Miami	37-24 (.607)
4.	Jim Kelly, Buffalo	40-26 (.606)
5.	Terry Bradshaw, Pittsburgh	35-23 (.603)

BEN IN YEAR 17

QB Ben Roethlisberger ranked third in the NFL in both attempts (608) and completions (399) in 2020. He also ranked tied for seventh in TD passes (33).

Category	Stat	Rank	NFL Leader
Completions	399	3rd	Matt Ryan, Atlanta (407)
Attempts	608	3rd	Matt Ryan, Atlanta (626)
Pass Yards	3,803	16th	Deshaun Watson, Houston (4,823)
Pass TDs	33	t-7th	Aaron Rodgers, Green Bay (48)

In NFL history among quarterbacks in their 17th season in the NFL, Roethlisberger ranked first in pass TDs (33), first in completions (399), first in attempts (608), fourth in pass yards (3,804), sixth in completion percentage (65.6%) and sixth in passer rating (94.1).

NFL PASSING RECORDS IN YEAR 17

Category	Name, Team	Stat
Completions	Ben Roethlisberger, Pittsburgh (2020)	399
	Drew Brees, New Orleans (2017)	386
Attempts	Ben Roethlisberger, Pittsburgh (2020)	608
	Drew Brees, New Orleans (2017)	536
Completion Pct.	Drew Brees, New Orleans (2017)	72.0%
	Ben Roethlisberger, Pittsburgh (2020)	65.6%
Pass Yards	Drew Brees, New Orleans (2017)	4,334
	Ben Roethlisberger, Pittsburgh (2020)	3,804
Pass TDs	Ben Roethlisberger, Pittsburgh (2020)	33
	Brett Favre, Green Bay (2007)	28
	Tom Brady, New England (2016)	28
QB Rtg.	Tom Brady, New England (2016)	112.2
	Ben Roethlisberger, Pittsburgh (2020)	94.1

MOVING ON UP

QB Ben Roethlisberger leads the Steelers in nearly all major career statistics. The following is where Roethlisberger ranks in Steelers history in several key passing categories:

Category	Statistic	Ranl
Single-Season TD Passes (2018)	34	1s
Single-Season Passing Yards (2018)	5,129	1s
Career Passing TDs (regular season)	396	1s
Single-Season Completions (2018)	452	1s
Single-Season Pass Attempts (2018)	675	1s
Single-Season Completion Pct. (2015)	68.0	1s
Single-Season Passer Rating (2007)	104.1	1s
3,000-Yard Passing Seasons (2006-18, 2020)	14	1s
Consecutive 3,000-Yard Passing Seasons (2006-18)	13	1s
Single-Game Completion Pct. (9/7/08 vs. Houston)	92.9	1s
Seasons w/ 250+ Completions (2006-09, '11-18, 2020)	13	1s
Seasons w/ Completion Pct. of 60.0+ (2004, '05, '07, '09-'18, 2020)	14	1s
Seasons w/ Passer Rating of 90.0+ (2004, '05, '07, '09-'18, 2020)	14	1s
Completions in Single Game (12/10/17 vs. Baltimore)	44	1s
Attempts in Single Game (12/10/17 vs. Baltimore)	66	1s
Passing Yards in Single Game (10/26/14 vs. Indianapolis)	522	1s
Career Winning Pct.	.677	19
Career Completions	5,050	19
Career Attempts	7,838	19
Career Passing Yards	60,348	19
Career Completion Pct.	64.4	19
Career Passing Yards/Attempts	7.70	19
Career QB Rating	94.0	19
Career 300-yard Passing Games (reg and postseason)	72	19
Career Games w/ 30+ Completions (reg and postseason)	35	19
Career Games w/ 100.0+ Passer Rating (reg and postseason)	102	19
Career Perfect Passer Rating Games (158.3) **	4	19
Career QB Rating in 4th Qtr. *	93.5	19
Career Touchdown Passes in Final 2 mins./game *	46	19
Consecutive Reg. Gms. w/ At Least One TD Pass (2012–Week 1 of 2014)	30	19
Games Played by Rookie QB (2004)	14	19
Passing Attempts by Rookie QB (2004)	295	19
Pass Completions by Rookie QB (2004)	196	19
Passing Yards by Rookie QB (2004)	2,621	19
Passing TDs by Rookie QB (2004)	17	19
Rushing Attempts by Rookie QB (2004)	56	19
Rushing Yards by Rookie QB (2004)	144	19
Completion Pct. by Rookie QB (2004) **	66.4	19
Passer Rating by Rookie QB (2004) **	98.1	19
Comp. %./Single Game by Rookie QB (10/17/04 vs. Dal.) **	84.0	1:
Consecutive Wins to Start Career (2004) **	13	1:
Total Wins by Rookie QB (2004) **	13	19
Passing TDs in Single Game (10/26/14 vs. Ind. and 11/2/14 vs. Bal.)	6	19
Single-Game TD Passes at Heinz Field (10/26/14 vs. Ind. and 11/2/14 vs. B	al.) 6	1
Passing TDs in Back-to-Back Games **	12	19
Total Wins When Throwing for 300-plus Yards	38	19
Seasons w/ 25+ Passing TDs (2007, '09, '12-14, '16-18, '20)	9	19
Career Wins (Regular Season)	156	1:
Career TD Passes (indoors)	35	19
Career Touchdown Passes in Dec./Jan.	112	1:
Single-Game TD Passes on MNF (11/5/07 vs. Bal.) **	5	T-19
Consecutive Passes Completed (11/26/07 vs. Miami)	15	T-19
Career Rushing Yards (by QB)	1,371	3r
Career Rushing Touchdowns (by QB)	19	3r

^{*} Since 1991



^{**} NFL Record



Roethlisberger has thrown 25 or more TD passes nine times over his 17-year career. The nine 25+ TD passing seasons ranks seventh since the 1970 AFL-NFL merger.

25+TD PASS SEASONS

Rank	Team	Seasons
1.	Peyton Manning, Indianapolis-Denver	16
2.	Tom Brady, New England-Tampa Bay	15
3.	Drew Brees, San Diego-New Orleans	14
4.	Brett Favre, Green Bay-Minnesota	11
	Philip Rivers, San Diego/L.A. Chargers	11
	Aaron Rodgers, Green Bay	11
7.	Ben Roethlisberger, Pittsburgh	9
8.	Matt Ryan, Atlanta Falcons	8
9.	Dan Marino, Miami Dolphins	7
	Russell Wilson, Seattle Seahawks	7
	Tony Romo, Dallas Cowboys	7
	Eli Manning, New York Giants	7

Roethlisberger has thrown 30 or more TD passes four times over his 17-year career. The four 30+ TD passing seasons ranks tied for eighth since the 1970 AFL-NFL merger.

30+ TD PASS SEASONS

Rank	Team	Seasons
1.	Drew Brees, San Diego-New Orleans	10
2.	Peyton Manning, Indianapolis-Denver	9
	Brett Favre, Green Bay-Minnesota	9
4.	Tom Brady, New England-Tampa Bay	8
5.	Aaron Rodgers, Green Bay	7
6.	Philip Rivers, San Diego/L.A. Chargers	6
7.	Russell Wilson, Seattle Seahawks	5
8.	Ben Roethlisberger, Pittsburgh	4
	Dan Marino, Miami Dolphins	4
	Tony Romo, Dallas Cowboys	4

Roethlisberger has thrown for 3,000+ yards in 14 of his 17 seasons in the NFL. Only Tom Brady (18), Brett Favre (18), Drew Brees (16), Peyton Manning (16) and Philip Rivers (15) have registered more 3,000-yard passing seasons in NFL history.

3,000-YARD PASSING SEASONS

Player, Team	Seasons
Tom Brady, New England-Tampa Bay	18
Brett Favre, Green Bay-N.Y. Jets-Minnesota	18
Drew Brees, San Diego-New Orleans	16
Peyton Manning, Indianapolis-Denver	16
Philip Rivers, San Diego/L.A. Chargers-Indianapolis	15
Ben Roethlisberger, Pittsburgh	14
Eli Manning, N.Y. Giants	14
Dan Marino, Miami	13
John Elway, Denver	12
Matt Ryan, Atlanta	12
	Tom Brady, New England-Tampa Bay Brett Favre, Green Bay-N.Y. Jets-Minnesota Drew Brees, San Diego-New Orleans Peyton Manning, Indianapolis-Denver Philip Rivers, San Diego/L.A. Chargers-Indianapolis Ben Roethlisberger, Pittsburgh Eli Manning, N.Y. Giants Dan Marino, Miami John Elway, Denver

	BEN BY THE NUMBERS
IST	Roethlisberger is the first quarterback in NFL history with 500 passing
	yards in three games (Week 8 2014, Week 15 2009 and Week 14 2017).
3RD	Roethlisberger has thrown 226 TD passes at Heinz Field, which is the third
	most all time at a particular venue in NFL history behind Drew Brees (281
	at Mercedes-Benz Superdome) and Tom Brady (258 at Gillette).
6	Roethlisberger is one of six quarterbacks in NFL history to throw at least 200 TDs at home during the regular season (226).
8	Roethlisberger is the fifth quarterback (eighth occasion) to record at least 20
0	regular-season wins against one opponent since the 1970 AFL-NFL merger.
9	Roethlisberger has nine career TD passes of 80 yards or longer, which is
	tied with Pro Football Hall of Famer Brett Favre for the most in NFL history.
10	Roethlisberger has 10 career completions of 80 yards or longer.
11	Roethlisberger has thrown 20 or more TD passes during his NFL career in
	11 seasons – a franchise record – including eight consecutive seasons prior
	to 2019 (2007, 2009, 2011-18, 2020).
15	Roethlisberger threw at least 15 TD passes in each of his first 15 NFL
	seasons, the most consecutive seasons with 15 or more scoring tosses
	to start a NFL career. He added his 16th season with at least 15 TD passes
	in 2020.
50+	The Steelers have scored at least 20 points in 93 of the 116 regular-season
F1	games at home with Roethlisberger as the starter.
51	Roethlisberger has now thrown a TD pass to 51 different players over his regular-season NFL career (including TE Eric Ebron , WR Chase
	Claypool and WR Diontae Johnson in 2020).
57	Roethlisberger has registered 57 games with three or more TD passes
31	(regular season and post season), which is a franchise record and eighth
	in NFL history.
72	Roethlisberger has registered 72 games with 300 or more yards passing
	(regular season and post season), which is a franchise record and tied for
	fifth in NFL history.
87	Roethlisberger improved his career record n the regular season as a
	starting quarterback at Heinz Field to 87-29 (.750).
100.0	Roethlisberger has registered 102 career games (regular season and post
	season) with a passer rating of 100.0 or higher, which is a franchise record
100.0	and seventh in NFL history. Roethlisberger has recorded a passer rating of 125.0 or higher 22 times
125.0	in his NFL regular-season career (minimum 20 attempts), most recently
	Week 5 of 2020 against the Philadelphia Eagles (125.4).
129	Roethlisberger has registered 129 career multi-TD pass games (regular
165	season and post season), which is a franchise record and eighth in NFL
	history.
156-74-1	Roethlisberger's regular-season record as a starting quarterback is 156-
	74–1 (.677) – third best record in the NFL among all active quarterbacks
	(min. 50 starts).
158.3	Roethlisberger has posted a perfect passer rating of 158.3 or better in
	four games during his NFL regular-season career (min. 10 attempts/
400	game) - the most all-time.
400	Roethlisberger has thrown for 400 or more yards in 14 games (regular
	season and post season), which is a franchise record and fourth in NFL
400.	history. Pootblisheraer is the eighth quarterback in NEL history to surpass 400.
400+	Roethlisberger is the eighth quarterback in NFL history to surpass 400 career passing TDs (regular season and post season). He surpassed 400
	career passing TDs in his 242nd game (regular season and postseason).
	1 Passing 125 in this 2 12114 gains (regular scasor and postscasor).





BEN'S YEAR 15 IN 2018

- **Ben Roethlisberger** set single-season franchise records for TD passes (34), pass completions (452) and passing yards (5,129) in 2018, while leading all NFL players in pass completions and passing yardage.
- In Week 17 at Heinz Field, Roethlisberger eclipsed 5,000 passing yards in 2018 to become the seventh player in League record books to reach the milestone.
- Below is a look at where Roethlisberger ranked in the NFL in 2018.

Statistic	Total	Rank
Pass Completions	452	1st
Passing Yards	5,129	1st
Passes for First Downs	248	1st
300-Yard Passing Games	8	t-2nd
Passes for 25-Plus Yards	36	t-3rd
Touchdown Passes	34	5th
3+ Touchdown Pass Games	5	8th

STARTING IN STYLE

- QB Ben Roethlisberger owns a 156-74-1 (.677) career record as a starting quarterback in the regular season, which is the second-best regular season mark in the NFL among all active quarterbacks (min. 100 starts).
- The following is a look at the top five starting records among active quarterbacks in the NFL (min. 100 starts).

BEST STARTING RECORD AMONG ACTIVE QUARTERBACKS (MIN. 100 STARTS)

Rank	Player, Team	W	L	T	Pct.
1.	Tom Brady, New England/Tampa Bay	230	69	0	.769
2.	Ben Roethlisberger, Pittsburgh	156	74	1	.677
3.	Russell Wilson, Seattle	98	45	1	.684
4.	Aaron Rodgers, Green Bay	126	63	1	.666
5.	Drew Brees, New Orleans	172	114	0	.601

- Roethlisberger earned 117 wins in his first 175 regular-season starts, which is the second-most by an NFL QB in NFL history through 175 starts (Tom Brady, 136).
- Roethlisberger made his 150th career regular-season start in Week 8 vs. Indianapolis in 2014 to become the fourth quarterback in NFL history to record 100 wins in their first 150 regular season starts (Tom Brady, 116; Joe Montana, 108; Terry Bradshaw, 102).
- Roethlisberger registered his 90th career win in his 135th career start, becoming the fifth-fastest quarterback who began their career in the Super Bowl era to reach 90 wins.
- Roethlisberger earned his 130th win as a starting quarterback in his 192nd start in Week 10 of 2017 at Indianapolis to mark the third-fewest starts in NFL history to win 130 games (Tom Brady, 168; Peyton Manning, 189).

SIX CAREER 450-YARD PASSING GAMES

- QB **Ben Roethlisberger** threw for at least 450 passing yards twice in 2018 (Week 2 vs. Kansas City and Week 12 at Denver).
- Roethlisberger has six career regular-season games with at least 450 passing yards the most by any player in NFL history.

Rank	Player	450-Yard Games
1.	Ben Roethlisberger, Pittsburgh	6
2.	Dak Prescott, Dallas	5
3.	Dan Marino, Miami	4
4.	Drew Brees, New Orleans	3
	Peyton Manning, Indianapolis-Denver	3
	Matt Schaub, Atlanta	3

BEN TO 5K AND 450 IN 2018

- In 2018, QB **Ben Roethlisberger** led all NFL quarterbacks and became the seventh player in league history to reach at least 5,000 passing yards in a season.
- Roethlisberger threw for 5,129 yards the seventh-most in NFL single-season history.
- Roethlisberger reached the 5,000-yard passing milestone in the team's regular-season finale at Heinz Field in Week 17.

2018 NFL PASSING YARDAGE LEADERS

Rank	Player, Team	Yards
1.	Ben Roethlisberger, Pittsburgh	5,129
2.	Patrick Mahomes, Kansas City	5,097
3.	Matt Ryan, Atlanta	4,924
4.	Jared Goff, Los Angeles Rams	4,688
5.	Andrew Luck, Indianapolis	4,593

NFL SINGLE-SEASON PASSING YARDAGE LEADERS

Rank	Player, Team	Year	Yards
1.	Peyton Manning, Denver	2013	5,477
2.	Drew Brees, New Orleans	2011	5,476
3.	Tom Brady, New England	2011	5,235
4.	Drew Brees, New Orleans	2016	5,208
5.	Drew Brees, New Orleans	2012	5,177
7.	Ben Roethlisberger, Pittsburgh	2018	5,129

Roethlisberger's 452 pass completions in 2018 were an NFL-best and fourth-most in a season in league history.

2018 NFL SINGLE-SEASON PASS COMPLETIONS LEADERS

Rank	Player, Team	Completions
1.	Ben Roethlisberger, Pittsburgh	452
2.	Andrew Luck, Indianapolis	430
3.	Kirk Cousins, Minnesota	425
4.	Matt Ryan, Atlanta	422
5.	Patrick Mahomes, Kansas City	383

NFL SINGLE-SEASON PASS COMPLETION LEADERS

Rank	Player, Team	Year	Yards
1.	Drew Brees, New Orleans	2016	471
2.	Drew Brees, New Orleans	2011	468
3.	Drew Brees, New Orleans	2014	456
4.	Ben Roethlisberger, Pittsburgh	2018	452
5.	Peyton Manning, Indianapolis	2010	450
	Peyton Manning, Denver	2013	450





CONTROLLING THE NORTH

- QB **Ben Roethlisberger** is 62–19–1 (.762) as a starter in the regular season against AFC North opponents during his career, including a 4-1 mark in 2020.
- Since 2010, Roethlisberger is 38-12-1 against divisional foes during the regular season.
- Roethlisberger has finished with a .500 or above record against AFC North opponents during the regular season in 15 of his 17 NFL seasons, including winning at least five games in five campaigns.

ROETHLISBERGER VS. AFC NORTH AS A STARTER

Season	Record	Season	Record
2020	4-1	2011	4-2
2018	4-1-1	2010	5-0
2017	5-0	2009	2-3
2016	4-1	2008	6-0
2015	2-2	2007	5-0
2014	4-2	2006	3-3
2013	4-2	2005	3-1
2012	2-1	2004	5-0

- In his 82 career starts versus division opponents, Roethlisberger has posted a perfect passer rating once (11/5/07 vs. Baltimore) and 25 times has recorded a passer rating
- The following is a look at his statistics against the AFC North in his 82 games as a starter.

ROETHLISBERGER STATISTICS VS. AFC NORTH

Category	Statistic
Record	62-19-1
Completion Pct. (CompAtt.)	62.2 (1,717-2,761)
Passing Yards	20,483
Passing Touchdowns	126
Interceptions	76
Passer Rating	88.6

The following is a look at Roethlisberger's career statistics against AFC North opponents as a starter at home compared to the road.

ROETHLISBERGER STATISTICS VS. AFC NORTH (HOME/AWAY)

Category	Home	Away
Record	33-8	29-11-1
Completion Pct. (CompAtt.)	62.7 (850-1,350)	61.4 (867-1,411)
Passing Yards	10,538	9,945
Passing Touchdowns	73	53
Interceptions	41	35
Passer Rating	92.4	84.8

BACK HOME IN OHIO

- QB Ben Roethlisberger is from Findlay, Ohio, and played collegiately at Miami (Ohio), so it is no wonder he feels at home while playing at Cincinnati or Cleveland.
- Including the postseason, Roethlisberger is a combined 25-5-1 in games played in Ohio (Paul Brown Stadium, 14-3; FirstEnergy Stadium, 11-2-1).
- Below is Roethlisberger's passing stats for games at Cincinnati and Cleveland.

ROETHLISBERGER IN GAMES PLAYED IN OHIO

Opponent	GP	Att.	Cmp.	Pct.	Yds	TDs	Int	Rat.
at Cincinnati	17	570	370	65.9	4,354	25	11	92.3
at Cleveland	14	442	266	60.2	3,233	19	11	86.7
Total	31	1,012	636	62.8	7,587	44	22	89.5

HOME COOKING

- QB **Ben Roethlisberger** owns a 86-29 (.748) mark in his Heinz Field regular-season career as a starting quarterback, including victories in each of his first eight starts as a rookie in 2004.
- Below is a breakdown of Roethlisberger's statistics in his Heinz Field career.

ROETHLISBERGER STATISTICS AT HEINZ FIELD

Category	Statistic		
Record	86-29		
Completion Pct. (CompAtt.)	65.0 (2,528-of-3,889)		
Passing Yards	30,813		
Passing Touchdowns	226		
Interceptions	90		
Passer Rating	99.0		
300-plus Yard Games	37		
Multi-Touchdown Performances	67 (52-14 record)*		
Threw 3 touchdowns in Week 10 of 2015, but did not start			

Roethlisberger has thrown 226 TD passes at Heinz Field, which ranks third all time at a venue behind Drew Brees (281 at Mercedes-Benz Superdome) and Tom Brady (258 at Gillette).

TD PASSES IN PARTICULAR VENUE IN NFL HISTORY

Rank	Player (Stadium)	TD Passes		
1.	Drew Brees (Mercedes-Benz Superdome)	281		
2.	Tom Brady (Gillette Stadium)	258		
3.	Ben Roethlisberger (Heinz Field)	226		
4.	Aaron Rodgers (Lambeau Field)	218		
5.	Brett Favre (Lambeau Field)	214		
Active P	Active Players			

Roethlisberger threw at least one TD pass in 45 consecutive home games at Heinz Field (2010–17), which was the third-longest streak in NFL history.

CONSECUTIVE HOME GAMES WITH AT LEAST ONE TD PASS

Rank	Player (Year)	Games	
1.	Drew Brees (10/18/09-11/27/16)	60	
2.	Tom Brady (9/14/09-12/14/14)	47	
3.	Ben Roethlisberger (12/19/10-9/17/17)	46	
4.	Dan Marino (10/9/83-11/14/88)	39	
5.	Aaron Rodgers (10/5/08-12/2/12)	35	
Active Players			



FACING THE NFC

- In 60 career regular-season games against NFC opponents, QB Ben Roethlisberger has posted a 41-19 (.683) record, including winning each of his first seven starts against conference members.
- Roethlisberger completed 33-of-53 passes (62.3 percent) for 305 yards, two TDs and a 82.7 guarterback rating in the 23–17 loss to Washington in Week 13 of 2020.
- In his four games against the NFC in 2020, Roethlisberger has completed 110-of-161 passes (68.3 percent) for 1,079 yards, 11 TDs, one interception and a 107.1 quarterback
- Below is a look at the guarterback's numbers in regular-season games against NFC opponents.

ROETHLISBERGER STATISTICS VS. NFC

Category	Statistic
Record	41-19
Completion Pct. (CompAtt.)	65.2 (1,271-of-1,948)
Passing Yards	15,737
Passing Touchdowns	106
Interceptions	40
Passer Rating	99.7
300-plus Yard Games	23
Multi-Touchdown Performances	32 (24–8 record)

- Roethlisberger's statistics against the NFC are equally impressive in games at Heinz Field.
- In 30 career regular-season home games against NFC opponents, Roethlisberger has a 23-7 record while completing 626-of-965 passes (64.90 pct.) for 7,960 yards with 60 TDs and 17 interceptions for a passer rating of 103.9.

ROETHLISBERGER HOME STATISTICS VS. NFC

Category	Statistic
Record	23-7
Completion Pct. (CompAtt.)	64.9 (626-of-965)
Passing Yards	7,960
Passing Touchdowns	60
Interceptions	17
Passer Rating	103.9

WINNING NO. 150

- QB **Ben Roethlisberger** became the fifth quarterback in NFL history to record 150 regular-season wins as a starter during the Steelers' Week 7 win against Tennessee (27-
- Roethlisberger joined Peyton Manning, Brett Favre, Drew Brees and Tom Brady as the only quarterbacks in NFL history with at least 150 regular-season wins as a starting quarterback.

MOST REGULAR-SEASON WINS AS A STARTING QUARTERBACK

Rank	Player	Wins
1.	Tom Brady, New England-Tampa Bay	230
2.	Brett Favre, Green Bay-N.Y. Jets-Minnesota	186
	Peyton Manning, Indianapolis-Denver	186
4.	Drew Brees, San Diego-New Orleans	172
5.	Ben Roethlisberger, Pittsburgh	156
6.	John Elway, Denver	148
7.	Dan Marino, Miami	147
8.	Philip Rivers, San Diego-Los Angeles-Indianapolis	134
9.	Aaron Rodgers, Green Bay	126
10.	Fran Tarkenton, Minnesota-New York Giants	124
Active F	Players	

FIRST TO 500x3

QB **Ben Roethlisberger** became the first player in NFL history to register three regular-season 500-yard passing yards during Week 14's, 39-38, victory over Baltimore in 2017.

ROETHLISBERGER'S 500-YARD PASSING GAMES

Oppo	onent (Date)	Att.	Cmp.	Pct.	Yds	TDs	INT	Rat.
Green	Bay (12/20/09)	46	29	63.0	503	3	0	121.9
Indian	napolis (10/26/14)	49	40	81.6	522	6	0	150.6
Baltim	nore (12/10/17)	44	66	66.7	506	2	0	99.7

THE 45 AND 50,000 CLUB

- QB **Ben Roethlisberger** became the eighth guarterback in NFL history first in team history — to reach 50,000 career passing yards in regular-season games.
- Roethlisberger accomplished the feat in Week 13 of 2017 at Cincinnati.
- Roethlisberger reached 50,000 career passing yards in his 197th regular-season game. He become the fifth quarterback in NFL history to reach the milestone in fewer than 200
- Roethlisberger became the first player in Steelers history to register 45,000 career passing yards, which he accomplished Week 10 of 2016 vs. Dallas.
- Roethlisberger was the 11th quarterback in NFL history to reach the mark, the eighth to do so with one franchise, and the fourth active signal caller with 45,000 passing yards.

BEN GOING OVER 90

- QB **Ben Roethlisberger** threw his fourth career TD of 94+ yards in Week 12 at Denver in 2018, becoming the first quarterback in NFL history with four TD passes of 94+ yards and the only in NFL history with four TD throws of 90+ yards.
- Roethlisberger's 97-yard connections, (Oct. 29, 2017 at Detroit and Nov. 25, 2018 at Denver) with WR **JuJu Smith-Schuster** are the longest passing plays in franchise history and tie as the longest offensive play in franchise record books.



135 IN FIRST 200

QB **Ben Roethlisberger** earned 135 regular-season wins in his first 200 career starts, which is the third-most wins by a quarterback in NFL history in their first 200 starts.

MOST REGULAR-SEASON WINS AS A STARTING OB IN FIRST 200 STARTS

Rank	Player	Wins
1.	Tom Brady, New England	155
2.	Peyton Manning, Indianapolis	136
3.	Ben Roethlisberger, Pittsburgh	135
4.	Brett Favre, Green Bay	132
5.	Dan Marino, Miami	125

BEN AMONG ACTIVE BESTS

QB **Ben Roethlisberger** ranks in the top 10 among active NFL quarterbacks with 7.70 yards per attempt (fifth), 60,348 passing yards (fourth), 5,050 completions (fourth), 7,838 attempts (fourth), 396 passing TDs (fifth) and a 94.0 passer rating (eighth).

NFL ACTIVE PASSING YARDS PER ATTEMPT LEADERS (MIN. 3,000 ATTEMPTS)

Rank	Player	Cpm-Att	Yds	Yds/Att
1.	Russell Wilson, Seattle	2,820-4,335	33,946	7.83
2.	Philip Rivers, San Diego- L.AIndianapolis	5,277-8,134	63,440	7.80
3.	Aaron Rodgers, Green Bay	4,285-6,587	51,245	7.78
4.	Kirk Cousins, Washington-Minnesota	2,453-3,662	28,372	7.75
5.	Ben Roethlisberger, Pittsburgh	5,050-7,838	60,348	7.70

NFL ACTIVE PASSING YARDAGE LEADERS

Rank	Player	GP	Yds
1.	Drew Brees	287	80,358
2.	Tom Brady	301	79,204
3.	Philip Rivers	244	63,440
4.	Ben Roethlisberger	233	60,348
5.	Matt Ryan	205	55,767

NFL ACTIVE PASS COMPLETIONS LEADERS

Rank	Player	GP	Comp.
1.	Drew Brees	287	7,142
2.	Tom Brady	301	6,778
3.	Philip Rivers	244	5,277
4.	Ben Roethlisberger	233	5,050
5.	Matt Ryan	205	4,867

NFL ACTIVE PASS ATTEMPTS LEADERS

Rank	Player	GP	Att.
1.	Tom Brady	301	10,598
2.	Drew Brees	287	10,551
3.	Philip Rivers	244	8,134
4.	Ben Roethlisberger	233	7,838
5.	Matt Ryan	205	7,443

NFL ACTIVE PASSING TOUCHDOWN LEADERS

Rank	Player	GP	TDs
1.	Tom Brady	301	581
2.	Drew Brees	287	571
3.	Philip Rivers	244	421
4.	Aaron Rodgers	197	412
5.	Ben Roethlisberger	233	396

NFL ACTIVE PASSER RATING LEADERS (MIN. 3,000 ATTEMPTS)

Rank	Player	GP	Rtg.
1.	Aaron Rodgers	197	103.9
2.	Russell Wilson	144	101.7
3.	Drew Brees	287	98.7
4.	Kirk Cousins	109	97.9
5.	Tom Brady	301	97.3
8.	Ben Roethlisberger	233	94.0

TOP OF THE STEELERS CHARTS

- QB **Ben Roethlisberger** holds nearly every passing record in Pittsburgh Steelers franchise history.
- Roethlisberger became the first player in Steelers history to record 40,000 passing yards, a feat he reached during Week 8 vs. Cincinnati in 2015 and reach 50,000 which he accomplished in Week 13 at Cincinnati in 2017.
- Roethlisberger's 60,348 passing yards, 396 passing TDs and 5,050 completions are tops in the team's record books.

STEELERS ALL-TIME PASSING YARDAGE LEADERS

Rank	Player, Years	Cmp-Att	Yds
1.	Ben Roethlisberger, 2004-2020	5,050-7,838	60,348
2.	Terry Bradshaw, 1970-83	2,025-3,901	27,989
3.	Kordell Stewart, 1995–2002	1,190-2,107	13,328
4.	Neil O'Donnell, 1991-95	1,069-1,871	12,867
5.	Bubby Brister, 1986-92	776-1,477	10,104

STEELERS ALL-TIME PASSING TDS LEADERS

Rank	Player, Years	GP	TDs
1.	Ben Roethlisberger, 2004-2020	233	396
2.	Terry Bradshaw, 1970-83	168	212
3.	Kordell Stewart, 1995-2002	113	70
4.	Neil O'Donnell, 1991-95	66	68
5.	Bobby Layne, 1958-62	55	66

STEELERS ALL-TIME PASS COMPLETIONS LEADERS

Rank	Player, Years	GP	Cmp
1.	Ben Roethlisberger, 2004-2020	233	5,050
2.	Terry Bradshaw, 1970–83	168	2,025
3.	Kordell Stewart, 1995-2002	113	1,190



BEN AMONG THE ALL-TIME BEST

QB **Ben Roethlisberger** ranks in the top 10 in NFL history in pass yards (seventh; 60,348), pass completions (sixth; 5,050), pass attempts (eighth, 7,838) and TD passes (eighth; 396).

MOST PASSING YARDS IN NFL HISTORY

Rank	Player	Passing Yds	
1.	Drew Brees	80,358	
2.	Tom Brady	79,204	
3.	Peyton Manning	71,940	
4.	Brett Favre	71,838	
5.	Philip Rivers	63,440	
6.	Dan Marino	61,361	
7.	Ben Roethlisberger	60,348	
8.	Eli Manning	57,023	
9.	Matt Ryan	55,767	
10.	John Elway	51,475	
Active	Active Players		

MOST TOUCHDOWN PASSES IN NFL HISTORY

Rank	Player	TDs	
1.	Tom Brady	581	
2.	Drew Brees	571	
3.	Peyton Manning	539	
4.	Brett Favre	508	
5.	Philip Rivers	421	
6.	Dan Marino	420	
7.	Aaron Rodgers	412	
8.	Ben Roethlisberger	396	
9.	Eli Manning	366	
10.	Fran Tarkenton	342	
Active	Active Players		

MOST PASS COMPLETIONS IN NFL HISTORY

Rank	Player	Completions	
1.	Drew Brees	7,142	
2.	Tom Brady	6,778	
3.	Brett Favre	6,300	
4.	Peyton Manning	6,125	
5.	Philip Rivers	5,277	
6.	Ben Roethlisberger	5,050	
7.	Dan Marino	4,967	
8.	Eli Manning	4,895	
9.	Matt Ryan	4,867	
10.	Aaron Rodgers	4,285	
Active F	Active Players		

MOST PASS ATTEMPTS IN NFL HISTORY

Rank	Player	Attempts	
1.	Tom Brady	10,598	
2.	Drew Brees	10,551	
3.	Brett Favre	10,169	
4.	Peyton Manning	9,380	
5.	Dan Marino	8,358	
6.	Eli Manning	8,119	
7.	Philip Rivers	8,134	
8.	Ben Roethlisberger	7,838	
9.	Matt Ryan	7,443	
10.	John Elway	7,250	
Active F	Active Players		

BEN'S CAREER GAME

- QB **Ben Roethlisberger** set single-game Steelers franchise records in a 51-34 win over Indianapolis in Week 8 of 2014 with 40 pass completions, 522 passing yards and
- Roethlisberger's 522 passing yards tied as the fourth-most in an NFL game.

MOST SINGLE-GAME PASSING YARDS IN NFL HISTORY

Rank	Player	Yards
1.	Norm Van Brocklin, Los Angeles Rams, 9/28/1951	554
2.	Matt Schaub, Atlanta, 11/18/2012	527
	Warren Moon, Houston Oilers, 12/16/1990	527
4.	Ben Roethlisberger, Pittsburgh, 10/26/2014	522
	Boomer Esiason, Cincinnati, 11/10/1996	522

HITTING 3,000 IN 13 STRAIGHT SEASONS

- QB **Ben Roethlisberger** extended his consecutive seasons of throwing for 3,000 yards to 13 during Week 11's game at the Jacksonville Jaguars in 2018.
- Roethlisberger is one of six players in NFL history to have recorded at least 10 consecutive 3,000-passing yard seasons.
- Roethlisberger's 14 seasons with 3,000 or more pass yards ranks tied for fourth in NFL

CONSECUTIVE SEASONS WITH 3,000 PASS YARDS IN NFL HISTORY

Rank	Player	Seasons
1.	Brett Favre, Green Bay-N.Y. Jets-Minnesota	18 (1992-2009)
2.	Peyton Manning, Indianapolis	16 (1998-2014)
	Drew Brees, New Orleans	16 (2004-19)
4.	Ben Roethlisberger, Pittsburgh	14 (2006-18, 2020)
	Eli Manning, New York Giants	14 (2005-18)
	Philip Rivers, San Diego	14 (2006-18)

15 IN FIRST 15

- QB **Ben Roethlisberger** threw three TDs in Week 11 of 2017 vs. Tennessee to increase his season total to 16, which broke a tie with Peyton Manning to set the longest streak of 15 TD campaigns to start an NFL career.
- In Week 9 of 2018, Roethlisberger threw a scoring pass to WR Antonio Brown giving him 15 TD passes on the season. It marked the 15th consecutive year to open his NFL career with at least 15 TD passes.





MOST CONSECUTIVE SEASONS WITH 15+TD PASSES TO OPEN NFL CAREER

Rank	Player, Years	Seasons
1.	Ben Roethlisberger, Pittsburgh, 2004-18	15
2.	Peyton Manning, Indianapolis, 1998-2010	13
3.	Jim Kelly, Buffalo, 1986–95	10
4.	Dan Marino, Miami, 1983-92	10
5.	Fran Tarkenton, Minnesota, 1961–70	10

O CLAYPOOL, OUR HOME AND NATIVE WIDEOUT

- Rookie WR **Chase Claypool** led the Steelers in receiving TDs (tied w/ nine), yards/ catch (14.1) and total TDs (11). He ranked second in receiving yards (873).
- Claypool's nine receiving TDs in 2020 led all rookies.
- Claypool's 11 total TDs in 2020 led all rookie wideouts and ranked tied for second regardless of position (Washington RB Antonio Gibson).

NFL ROOKIE TD LEADERS

Rank	Player, Team	Total TDs
1.	Jonathan Taylor, Indianapolis Colts	12
2.	Chase Claypool, Pittsburgh Steelers	11
	Antonio Gibson, Washington Football Team	11
4.	James Robinson, Jacksonville Jaguars	10
	D'Andre Swift, Detroit Lions	10

NFL ROOKIE RECEIVING TO LEADERS

Rank	Player, Team	Receiving TDs
1.	Chase Claypool, Pittsburgh Steelers	9
2.	Justin Jefferson, Minnesota Vikings	7
	Gabriel Davis, Buffalo Bills	7
4.	Tee Higgins, Cincinnati Bengals	6
5.	Brandon Aiyuk, San Francisco 49ers	5
	CeeDee Lamb, Dallas Cowboys	5

NFL ROOKIE RECEPTION LEADERS

Rank	Player, Team	Receptions
1.	Justin Jefferson, Minnesota Vikings	88
2.	CeeDee Lamb, Dallas Cowboys	74
3.	Tee Higgins, Cincinnati Bengals	67
4.	Chase Claypool, Pittsburgh Steelers	62
5.	Darnell Mooney	61

NFL ROOKIE RECEIVING YARDS LEADERS

Rank	Player, Team	Receiving Yards
1.	Justin Jefferson, Minnesota Vikings	1,400
2.	Tee Higgins, Cincinnati Bengals	935
3.	CeeDee Lamb, Dallas Cowboys	908
4.	Chase Claypool, Pittsburgh Steelers	873
5.	Jerry Jeudy, Denver Broncos	856

Claypool ranked among the rookie leaders in Steelers' history in TD grabs (nine, tied first), receptions (62, first) and receiving yards (873, third).

STEELERS ROOKIE RECEIVING YARDS LEADERS

Rank	Player, Year	Yards
1.	JuJu Smith-Schuster, 2017	917
2.	Jimmy Orr, 1958	910
3.	Chase Claypool, 2020	873
4.	Louis Lipps, 1984	860
5.	Santonio Holmes, 2006	824

STEELERS ROOKIE RECEPTION LEADERS

Rank	Player, Year	Receptions
1.	Chase Claypool, 2020	62
2.	Troy Edwards, 1999	61
3.	Diontae Johnson, 2019	59
4.	JuJu Smith-Schuster, 2017	58
5.	Santonio Holmes, 2006	49

STEELERS ROOKIE RECEIVING TO LEADERS

Rank	Player, Year	Receiving TD
1.	Chase Claypool, 2020	9
	Louis Lipps, 1984	9
3.	Martavis Bryant, 2014	8
4.	JuJu Smith-Schuster, 2017	7
	Eric Green, 1990	7
	Jimmy Orr, 1958	7

- Claypool caught two TD passes in the Wild Card loss to Cleveland, which tied the NFL rookie postseason record for TD receptions in a game.
- Claypool was the first rookie wide receiver with multiple TD receptions since Corey Davis had two at New England on Jan. 13, 2018.
- Claypool was the ninth rookie and seventh rookie wide receiver to catch multiple TD passes in a single postseason game since the 1970 AFL-NFL merger.

MOST RECEIVING TO BY ROOKIE IN SINGLE-GAME PLAYOFF HISTORY

Rank	Player, Team (Year)	TDs
1.	Chase Claypool, Pittsburgh Steelers (1/10/2021)	2
	Corey Davis, Tennessee Titans (1/13/2018)	2
	Kelvin Benjamin, Carolina Panthers (1/10/2015)	2
	Keenan Allen, San Diego Chargers (1/12/2014)	2
	Julian Edelman, New England Patriots (1/10/2010)	2
	David Sloan, Detroit Lions (12/30/1995)	2
	James Brooks, San Diego Chargers (1/2/1982)	2
	Sammy White, Minnesota Vikings (12/18/1976)	2
	Drew Pearson, Dallas Cowboys (12/23/1973)	2

Claypool was the first wide receiver in the Super Bowl era and the fourth in league history with at least 10 TDs in his first 10 career games, joining Billy Howton (11 TDs in 1952), Bill Groman (10 in 1960) and Harlon Hill (10 in 1954).

@Steelers



MOST TOUCHDOWNS BY ROOKIE WR IN FIRST 10 CAREER GAMES IN NFL **HISTORY**

Rank	Player, Team (Year)	TDs
1.	Billy Howton, Green Bay Packers (1952)	11
2.	Chase Claypool, Pittsburgh Steelers (2020)	10
	Bill Groman, Houston Oilers (1960)	10
	Harlon Hill, Chicago Bears (1954)	10

Claypool's 11 TDs in 2020 ranked tied for sixth by a rookie wideout since the 1970 AFL-NFL merger.

MOST TOUCHDOWNS BY ROOKIE WIDE RECEIVER SINCE 1970

Rank	Player, Team	TDs
1.	Randy Moss, Minnesota Vikings (1998)	17
2.	John Jefferson, San Diego Chargers (1978)	13
3.	Odell Beckham Jr., New York Giants (2014)	12
	Mike Evans, Tampa Bay Buccaneers (2014)	12
	Tyreek Hill, Kansas City Chiefs (2016)	12
6.	Chase Claypool, Pittsburgh Steelers (2020)	11
	Louis Lipps, Pittsburgh Steelers (1984)	11
	Eddie Kennison, St. Louis Rams (1996)	11
	Mike Williams, Tampa Bay Buccaneers (2010)	11
10.	Calvin Ridley, Atlanta Falcons (2018)	10
	Daryl Turner, Seattle Seahawks (1984)	10
	Sammy White, Minnesota Vikings (1976)	10

Claypool's nine receiving TDs in 2020 ranked tied for ninth by a rookie since the 1970 AFL-NFL merger.

MOST TOUCHDOWNS BY ROOKIE WIDE RECEIVER SINCE 1970

Rank	Player, Team	TDs
1.	Randy Moss, Minnesota Vikings (1998)	17
2.	John Jefferson, San Diego Chargers (1978)	13
3.	Odell Beckham Jr., New York Giants (2014)	12
	Mike Evans, Tampa Bay Buccaneers (2014)	12
5.	Mike Williams, Tampa Bay Buccaneers (2010)	11
6.	Calvin Ridley, Atlanta Falcons (2018)	10
	Daryl Turner, Seattle Seahawks (1984)	10
	Sammy White, Minnesota Vikings (1976)	10
t-9.	Chase Claypool, Pittsburgh Steelers (2020)	9

MOST TOUCHDOWNS BY ROOKIE IN FIRST 5 CAREER GAMES IN NFL HISTORY

Rank	Player, Team	TDs
1.	Chase Claypool, Pittsburgh Steelers (2020)	6
	Randy Moss, Minnesota Vikings (1998)	6
	Martavis Bryant, Pittsburgh Steelers (2014)	6
	Willie Gault, Chicago Bears (1983)	6
	Calvin Ridley, Atlanta Falcons (2018)	6

- Claypool, a native of Abbotsford, British Columbia, Canada, registered seven receptions for 110 yards and three TDs, and added a rushing TD, in the Steelers' 38-29 win over Philadelphia in Week 5.
- Claypool was the third rookie wide receiver to record four TDs in a single game in NFL history, joining Jerry Butler (Sept. 23, 1979) and Harlon Hill (Oct. 31, 1954).

MOST TOUCHDOWNS BY ROOKIE IN A SINGLE GAME IN NFL HISTORY

Rank	Player, Team	Opponent	TDs
1.	Gale Sayers, Chicago Bears	vs. San Francisco (1965)	6
t-2.	Chase Claypool, Pittsburgh Steelers	vs. Philadelphia (2020)	4

MOST TOUCHDOWNS IN A SINGLE GAME BY ROOKIE WR IN NFL HISTORY

Rank	Player, Team	Opponent	TDs
1.	Chase Claypool, Pittsburgh Steelers	vs. Philadelphia (2020)	4
	Jerry Butler, Buffalo Bills	vs. New York Jets (1979)	4
	Harlon Hill, Chicago Bears	at San Francisco (1954)	4

Claypool was the fourth rookie with at least two receiving TDs and one rushing TD in a single game since 1970, joining Lynn Cain (Oct. 14, 1979), Joey Galloway (Nov. 12, 1995) and Kareem Hunt (Sept. 7, 2017).

ROOKIE WR WITH 2 REC TD, 1 RUSH 1 TD IN NFL HISTORY

Player, Team	Opponent
Chase Claypool, Pittsburgh Steelers	vs. Philadelphia Eagles (2020)
Lynn Cain, Atlanta Falcons	at Oakland Raiders (1979)
Joey Galloway, Seattle Seahawks	at Jacksonville Jaguars (1995)
Kareem Hunt, Kansas City Chiefs	at New England Patriots (2017)

Claypool was the fourth player since 1990 to register at least three receiving TDs and one rushing TD in a game.

PLAYERS WITH 3 REC TD, 1 RUSH TD IN NFL HISTORY

Player, Team	Opponent
Chase Claypool, Pittsburgh Steelers	vs. Philadelphia Eagles (2020)
Jamaal Charles, Kansas City Chiefs	at Oakland Raiders (2013)
Eric Metcalf, Cleveland Browns	at Los Angels Raiders (1992)
Danny Woodhead, New England Patriots	vs. Miami Dolphins (2017)

- Claypool was the first Steelers rookie with three TDs in a game since TE Eric Green in
- Claypool was the first Steelers rookie with four TDs in a game and first Steelers player since Roy Jefferson on November 3, 1968.
- Claypool was the fourth Steelers rookie in franchise history with at least three TDs, joining Green, RB Franco Harris and E Jimmy Orr.
- Claypool was the first Steelers rookie with a rush TD and reception TD in the same game since Franco Harris at Buffalo (Oct. 29, 1972).
- Claypool was the first Steelers wideout with a Rush TD and Rec TD in the same game since Hines Ward in Week 9, 2004, against the Eagles.
- Claypool was the sixth rookie in NFL history to record 2 Rec TD and a Rush TD in a game, joining Kareem Hunt (2017), Joey Galloway (1995), Lynn Cain (1979), Gale Sayers (1965) and Abner Hayes (1960).



2020 SEASON IN-REVIEW | 44



JUJU JUST 24

- **WR JuJu Smith-Schuster** became the fourth-youngest player in NFL history to reach 3,000 career receiving yards and 20 career receiving TDs.
- At 23 years, 310 days, when he reached the mark, Smith-Schuster passed Odell Beckham Jr. (23 years, 325 days).

YOUNGEST PLAYERS TO REACH 3,000 RECEIVING YARDS/20 RECEIVING TDS

Rank	Player, Team	Age
1.	Mike Evans, Tampa Bay Buccaneers	23 years, 74 days
2.	Larry Fitzgerald, Arizona Cardinals	23 years, 108 days
3.	Randy Moss, Minnesota Vikings	23 years, 231 days
4.	JuJu Smith-Schuster, Pittsburgh Steelers	23 years, 303 days
5.	Odell Beckham, New York Giants	23 years, 325 days

- Smith-Schuster turned 23 on Nov. 22, 2019. With his five catch, 103-yard effort against Miami Dolphins on Oct. 28, 2019, Smith-Schuster became the first wide receiver in NFL history to post 12 100-yard receiving games prior to their 23rd birthday.
- Smith Schuster bested the previous NFL record of 11 held by Hall of Fame wide out Randy Moss.

MOST 100-YARD RECEIVING GAMES IN NFL HISTORY BEFORE 23RD **BIRTHDAY**

Rank	Player, Team	100-Yd Receiving Gms
1.	JuJu Smith-Schuster, Pittsburgh Steelers	12
2.	Randy Moss, Minnesota Vikings	11
3.	Odell Beckham, New York Giants	10
4.	Amari Cooper, Oakland Raiders	9
	Sammy Watkins, Buffalo Bills	9

- Smith-Schuster finished with nine receptions for 96 yards (10.7 avg.) and caught a 28yard TD pass from QB **Ben Roethlisberger** in the fourth quarter that proved to be the gamewinning score in a 28-24 victory over Indianapolis in Week 16 of 2020.
- Smith-Schuster caught eight passes for 37 yards, including a one-yard TD grab from QB Ben Roethlisberger in the fourth quarter to give Pittsburgh a 19-7 lead over Baltimore in Week 12 of 2020.
- Smith-Schuster caught nine passes for 77 yards, including an eight-yard TD grab from QB **Ben Roethlisberger** in the second quarter to give Pittsburgh a 19-7 lead over Cincinnati in Week 10 of 2020.
- Smith-Schuster caught four passes for 43 yards, including a 26-yard TD grab from QB **Ben Roethlisberger** that gave the Steelers a 17-14 lead over Houston with 1:22 left in the first half (Week 3) of 2020.
- Smith-Schuster recorded six catches for 69 yards and two TDs against the New York Giants in Week 1 of 2020.
- Smith-Schuster is the only NFL player since the 1970 AFL-NFL merger to register at least 250 receptions, 3,300 receiving yards and 21 receiving TDs before his 24th birthday.

YOUNGEST TO 300

WR JuJu Smith-Schuster caught nine passes vs. Indianapolis (Dec. 27, 2020). At 24 years and 37 days old (at the time of the game), Smith-Schuster surpassed Larry Fitzgerald (24 years, 86 days) as the second-youngest player to reach 300 career receptions in NFL history.

YOUNGEST PLAYERS TO REACH 300 CAREER RECEPTIONS

Rank	Player, Team	Age
1.	Christian McCaffrey, Carolina Panthers	23 years, 205 days
2.	JuJu Smith-Schuster, Pittsburgh Steelers	24 years, 35 days
3.	Larry Fitzgerald, Arizona Cardinals	24 years, 86 days
4.	Mike Evans, Tampa Bay Buccaneers	24 years, 125 days
5.	DeAndre Hopkins, Houston Texans	24 years, 195 days

JUJU FLYING TO 250

- WR JuJu Smith-Schuster was the third player in NFL history to register 250 career receptions before his 24th birthday.
- Smith-Schuster's 265 receptions were the second most by a player before his 24th birthday since the 1970 AFL-NFL merger.

MOST NFL RECEPTIONS BEFORE 24TH BIRTHDAY

Rank	Player, Team	Receptions
1.	Christian McCaffrey, Carolina Panthers	303
2.	JuJu Smith-Schuster, Pittsburgh Steelers	265
3.	Jarvis Landry, Miami Dolphins	258
4.	DeAndre Hopkins, Houston Texans	239
5.	Mike Evans, Tampa Bay Buccaneers	238

JUJU ECLIPSES 200

- WR **JuJu Smith-Schuster** had three receptions, including his 200th career catch, in the Steelers' 26-24 win over the Colts on Nov. 3, 2019.
- At 22 years and 346 days old, when he reached the mark, Smith-Schuster was the first player to record 200 career receptions before his 23rd birthday in NFL history.
- The previous youngest player to reach 200 career receptions was Brandin Cooks (23 years and 77 days old).

YOUNGEST PLAYERS TO REACH 200 CAREER RECEPTIONS

Rank	Player, Team	Age
1.	JuJu Smith-Schuster, Pittsburgh Steelers	22 years, 346 days
2.	Brandin Cooks, New Orleans Saints	23 years, 77 days
3.	Mike Evans, Tampa Bay Buccaneers	23 years, 84 days
4.	Larry Fitzgerald, Arizona Cardinals	23 years, 87 days
5.	Christian McCaffrey, Carolina Panthers	23 years, 107 days

- Smith-Schuster accomplished the feat in his 38th career regular-season game.
- Smith-Schuster became the 11th player since the 1970 NFL-AFL merger to record at least 200 catches over their first 38 regular-season games.
- In 58 career regular-season games, the fourth-year receiver has 308 catches for 3,726 yards and 26 receiving TDs.

MOST RECEPTIONS IN FIRST 58 REGULAR-SEASON GAMES SINCE 1970 AFL-**NFL MERGER**

Rank	Player, Team	Receptions
1.	Michael Thomas, New Orleans Saints	425
2.	Odell Beckham, New York Giants	387
3.	Julio Jones, Atlanta Falcons	358
4.	Jarvis Landry, Miami Dolphins	355
5.	Anquan Boldin, Arizona Cardinals	350
t-11.	JuJu Smith-Schuster, Pittsburgh Steelers	308





JUJU ON THAT BEAT

WR **JuJu Smith-Schuster** had 84 receiving yards vs. Seattle (Sept. 15, 2019). At 22 years and 297 days old (at the time of the game), Smith-Schuster surpassed Pro Football Hall of Famer Randy Moss (22 years, 310 days) as the youngest player to reach 2,500 career receiving yards in NFL history.

YOUNGEST PLAYERS TO REACH 2,500 CAREER RECEIVING YARDS

Rank	Player, Team	Age
1.	JuJu Smith-Schuster, Pittsburgh Steelers	22 years, 297 days
2.	Randy Moss, Minnesota Vikings	22 years, 310 days
3.	Larry Fitzgerald, Arizona Cardinals	23 years, 31 days
4.	Mike Evans, Tampa Bay Buccaneers	23 years, 35 days
5.	Odell Beckham, New York Giants	23 years, 39 days

GOOD IN FOUR FOR JUJU

- Since entering the NFL in 2017, WR **JuJu Smith-Schuster** has totaled 308 receptions for 3,726 receiving yards and 12 100-yard receiving games.
- Smith-Schuster's 11 100-yard receiving games combined in 2017 and 2018 were tied for the fourth-most in League history over a player's first two seasons, while his 169 catches were fifth and his 2,343 receiving yards were 10th.

MOST 100-YARD RECEIVING GAMES IN FIRST TWO SEASONS IN NFL HISTORY

Rank	Player, Team (Year)	Games
1.	Bill Groman, Houston Oilers (1960-61)	16
2.	Odell Beckham, Jr., New York Giants (2014-15)	15
3.	Charley Hennigan, Houston Oilers (1960-61)	12
4.	JuJu Smith-Schuster, Pittsburgh Steelers (2017-18)	11
5.	Randy Moss, Minnesota Vikings (1998–99)	11

MOST RECEPTIONS IN FIRST TWO SEASONS IN NFL HISTORY

Rank	Player, Team (Years)	Receptions	
1.	Michael Thomas, New Orleans (2016-17) 196		
2.	Jarvis Landry, Miami (2014-15)	194	
3.	Odell Beckham, Jr., New York Giants (2014–15)	187	
	Christian McCaffrey, Carolina Panthers (2017–18)	187	
5.	JuJu Smith-Schuster, Pittsburgh Steelers (2017-18)	169	

MOST RECEIVING YARDS IN FIRST TWO SEASONS IN NFL HISTORY

Rank	Player, Team (Years)	Yards
1.	Odell Beckham, Jr., New York Giants (2014-15)	2,755
2.	Randy Moss, Minnesota Vikings (1998–99)	2,726
3.	Bill Groman, Houston Oilers (1960-61)	2,648
4.	Jerry Rice, San Francisco 49ers (1985–86)	2,497
5.	Charley Hennigan, Houston Oilers (1960-61)	2,468
10.	JuJu Smith-Schuster, Pittsburgh Steelers (2017-18)	2,343

FIRST 25

WR JuJu Smith-Schuster totaled 1,972 receiving yards in the first 25 regular-season games of his NFL career, which is the fourth-most by any player in the NFL since the 1970 AFL-NFL merger over his first 25 games.

MOST RECEIVING YARDS IN NFL HISTORY OVER FIRST 25 CAREER GAMES

Rank	Player, Team	Yards
1.	Odell Beckham Jr., New York Giants	2,625
2.	Victor Cruz, New York Giants	2,032
3.	Charlie Brown, Washington Redskins	1,975
4.	JuJu Smith-Schuster, Pittsburgh Steelers 1,972	
5.	Anquan Boldin, Arizona Cardinals	1,969

CONNER STRONG

- RB **James Conner** rushed for 721 yards on 169 carries and six TDs in 2020. He ranks 17th in franchise history with 2,302 rush yards.
- Conner ran for 101 yards on 20 carries and one TD in the Week 6 victory over Cleveland (28-7). He scored on a three-yard run in the second quarter to extend Pittsburgh's lead to 17-0. The TD run was his fourth of the season and 20th of his career.
- Conner registered a TD run in four consecutive games earlier this season for the first time in his career (Week 2-Week 6)
- Conner is the first Steeler with a TD run in at least four straight games since Le'Veon Bell had a five-game streak over the 2013-14 seasons. His four-game streak with a TD run is tied for the fifth longest in franchise history. Jerry Shipkey and Franco Harris each recorded six game streaks in 1948 and 1972, respectively.
- Conner has registered nine career 100-yard rushing games, which is the seventh-most in franchise history.

MOST 100-YARD RUSHING GAMES IN STEELERS HISTORY

Rank	Player, Years	100-Yd Rushing Gms
1.	Jerome Bettis (1996-2005)	50
2.	Franco Harris (1972–83)	47
3.	Willie Parker (2004-09)	25
4.	Barry Foster (1990–94)	20
5.	Le'Veon Bell (2013-17)	18
6.	John Henry Johnson (1960-64)	15
7.	James Conner (2017-2020)	9
8.	Rashard Mendenhall (2009–11)	8
9.	John Fuqua (1970-73)	7
	Earnest Jackson (1986–87)	7

- Pittsburgh improved to 8-0-1 (.944) when he runs for 100 yards or more.
- Conner rushed for 109 yards on 18 carries, including a 25-yard run and 12-yard TD run in the Week 3 victory over Houston. He registered his eighth career 100-yard rushing game, which is tied for the seventh-most in franchise history (Rashard Mendenhall, 2009–11).
- Conner has recorded consecutive 100-yard rushing games for the fourth time in his career and first time since a four-game streak during the 2018 season (Weeks 5-9).
- Conner ranks fifth in franchise history with a 4.33 rush yards/carry average (minimum 1,500 yards rushing).



HIGHEST PER RUSH AVERAGE IN STEELERS HISTORY

Rank	Player, Years	Yards/carry average
1.	Kordell Stewart (1995–2002)	5.16
2.	Terry Bradshaw (1970–83)	5.08
3.	John Henry Johnson (1960-65)	4.35
4.	Le'Veon Bell (2013-17)	4.34
5.	James Conner (2017-20)	4.33
6.	Barry Foster (1990-94)	4.31
7.	Willie Parker (2004–09)	4.29
8.	Sidney Thornton (1977-82)	4.25
9.	John Fuqua (1970-76)	4.21
10.	Frank Pollard (1980–88)	4.19

NO DAYS OFF

OT **Alejandro Villanueva** has played in 96 consecutive regular-season games, which is tied for the second-longest active streak among active NFL offensive tackles.

MOST CONSECUTIVE REGULAR-SEASON GAMES PLAYED AMONG ACTIVE **OFFENSIVE TACKLES**

Rank	Player, Team	GP
1.	Jake Matthews, Atlanta Falcons	110
2.	Alejandro Villanueva, Pittsburgh Steelers 96	
	Morgan Moses, Washington Football Team	96
4.	Taylor Moton, Carolina Panthers	64
	Dion Dawkins, Buffalo Bills	64

Villanueva also has started 90 consecutive regular-season games, which is the thirdlongest active streak among active NFL offensive tackles.

MOST CONSECUTIVE REGULAR-SEASON GAMES STARTED AMONG ACTIVE **OFFENSIVE TACKLES**

Rank	Player, Team	GS
1.	Jake Matthews, Atlanta Falcons	110
2.	Morgan Moses, Washington Football Team	96
3.	Alejandro Villanueva, Pittsburgh Steelers	90
4.	Dion Dawkins, Buffalo Bills	56

HOLY TOLEDO, WR DIONTAE JOHNSON

- WR **Diontae Johnson** recorded 88 receptions for 923 yards and seven TDs in 2020. Among all rookies in 2019, Johnson ranked first in receptions (59), sixth in receiving yards (680) and tied for seventh in receiving TDs (five).
- Johnson caught eight passes for 75 yards (9.4 avg.) and one receiving TD in the Week 16 victory over Indianapolis. He registered a 39-yard TD pass from QB Ben **Roethlisberger** in the third guarter that cut the Indianapolis lead to 24-14.
- Johnson recorded eight receptions for 59 yards and one TD in the Steelers 27-17 loss to Cincinnati in Week 15 of 2020.
- Johnson recorded eight receptions for 71 yards and one TD in the Steelers 23–17 loss to Washington in Week 13 of 2020.

- Johnson caught a career-high 12 passes for 111 yards in the Steelers 27-3 rout at Jacksonville in Week 11 of 2020. His 12 receptions were the most by a Steelers player since Jaylen Samuels had 13 vs. Indianapolis on Nov. 3, 2019.
- Johnson has registered two 100-yard receiving games in his career (both in 2020).
- Johnson caught six passes for 116 yards and one TD in Pittsburgh's 36-10 rout of Cincinnati in Week 10 of 2020.
- Johnson was the first Steelers wideout with back-to-back 100-yard receiving games since JuJu Smith-Schuster in Weeks 11 and 12 of 2018.
- Johnson caught six or more passes in five straight games (Week 9–13) for the Steelers. He was the fifth Steelers receiver in the Super Bowl era to record such a streak, joining WR Hines Ward, WR Santonio Holmes, WR Antonio Brown and RB Le'Veon Bell.

LONGEST STREAK WITH 6+ RECEPTIONS IN FRANCHISE HISTORY

Rank	Player	Dates	Streak
1.	Antonio Brown	Oct. 12, 2014 - Sept. 27, 2015	14
2.	Antonio Brown	Oct. 25, 2015 - Sept. 12, 2016	11
3.	Hines Ward	Sept. 12, 2014 - Oct. 31, 2004	7
4.	Le'Veon Bell	Oct. 9, 2016 - Nov. 20, 2016 6	
	Antonio Brown	Sept. 16, 2013 - Oct. 27, 2013	6
	Santonio Holmes	Nov. 9, 2009 - Dec. 10, 2009	6
7.	Diontae Johnson Nov. 8, 2020 - Dec. 7, 2020		5
	Hines Ward	Dec. 14, 2008 - Sept. 20, 2009	5

LONGEST ACTIVE NFL STREAK WITH 6+ RECEPTIONS

Rank	Player, Team	Dates	Streak
1.	Stefon Diggs, Buffalo Bills	Oct. 4-Dec. 7, 2020	9
2.	Davante Adams, Green Bay Packers	Oct. 18-Dec. 6, 2020	8
3.	Diontae Johnson, Pittsburgh Steelers	Nov. 8-Dec. 7, 2020	5
	Travis Kelce, Kansas City Chiefs	Nov. 1-Dec. 6, 2020	5
	Allen Robinson, Chicago Bears	Nov. 1-Dec. 6, 2020	5

SPREADING THE WEALTH

- WR Chase Claypool (nine), WR JuJu Smith-Schuster (nine), WR Diontae **Johnson** (seven), WR **James Washington** (five) and TE **Eric Ebron** (five) each registered at least five receiving TDs in 2020.
- The Steelers were the first team to have five different receivers with at least five TD receptions since Tampa Bay in 2018 (also had five).
- Pittsburgh was the seventh team in NFL history with at least five receivers with five or more TD receptions. Each of the previous six teams also had five. The Steelers joined the New York Giants (1963), St. Louis Rams (1999), Indianapolis Colts (2004), Green Bay Packers (2011), New Orleans Saints (2011) and Tampa Bay Buccaneers (2018).
- Claypool (873), Johnson (923) and Smith-Schuster (831) each had 800 or more yards receiving in 2020. The Steelers, Cowboys and Panthers are the only teams to feature three wideouts with at least 800 yards receiving in 2020 season.
- Claypool (62), Johnson (88), Smith-Schuster (97) and TE Eric Ebron (56) each registered at least 50 receptions in 2020. Pittsburgh was the only team with a quartet of receivers with at least 50 receptions this season.





DEFENSIVE DOMINANCE

- Pittsburgh ranked in the top five in the NFL in 46 defensive categories in 2020.
- The Steelers either led or shared the NFL lead in 20 different defensive categories, including tackles for loss (103), tackles for loss/game (6.4), quarterback hit percentage on pass plays (22.4%), quarterback pressures (198), quarterback pressures/game (12.4), sacks/game (3.50), sacks (56.0), yards lost by sack (384.0), quarterback hits (136), quarterback hits/game (8.5), defensive completion percentage (56.7%), fewest completions allowed (298), interceptions/game (1.13), interceptions (18), fourth down defense (25.0), opposing QB rating (76.7), quarterback hurries (81), quarterback hurries/ game (5.1), sacks/pass attempt (10.65%) and passes defensed (84).

Category	Statistic (NFL Rank)
Tackles for loss	103 (1st)
Tackles for loss/game	6.4 (1st)
Quarterback hit percentage on pass plays	22.4% (1st)
Quarterback pressures	198 (1st)
Quarterback pressures/game	12.4 (1st)
Sacks/game	3.50 (1st)
Sacks	56.0 (1st)
Quarterback hits	136 (1st)
Quarterback hits/game	8.5 (1st)
Defensive Completion Percentage	56.7% (1st)
Fourth Down Defense	25.0 (1st)
Opposing QB Rating	76.7 (1st)
Quarterback hurries	81 (1st)
Quarterback hurries/game	5.1 (1st)
Sacks/pass attempt	10.65% (1st)
Passes Defended	84 (1st)
Fewest Completions Allowed	298 (1st)
Yards Lost by Sack	384.0 (1st)
Interceptions/game	1.13 (t-1st)

Category	Statistic (NFL Rank)
Interceptions	18 (t-1st)
Interception rate	3.42% (2nd)
Opponent Scoring Drive Efficiency	29.3% (2nd)
Takeaways	27 (2nd)
Fewest First Downs Allowed/Game	17.6 (2nd)
Defensive TDs	3 (t-2nd)
Redzone Takeaways	5 (t-2nd)
Defensive Knockdowns	61 (3rd)
Defensive Knockdowns/Game	3.8 (3rd)
Scoring Defense	19.5 (3rd)
Net pass yards Allowed	3,110 (3rd)
Net pass yards Allowed/Game	194.4 (3rd)
Passing yards Allowed/Play	5.91 (3rd)
Total yards Allowed/Play	4.91 (3rd)
Total yards Allowed	4,893 (3rd)
Total yards Allowed/Game	305.8 (3rd)
Negative Rush Attempts	47 (3rd)
Gross pass yards Allowed/Game	218.4 (3rd)
Gross pass yards Allowed	3,494 (3rd)
Fewest Scrimmage TDs Allowed	35 (t-3rd)
Opponent Scoring Drives	55 (t-3rd)
Stuff Percentage	10.9 (4th)
Net pass yards Allowed/Attempt	6.6 (t-4th)
Fewest 1st Downs (Rush)	94 (t-4th)
First Down % (Rush)	22.7 (5th)
Defensive 3rd Down Percentage	37.4% (5th)
Pass TDs Allowed	22 (t-5th)









STEELERS GROUND THE PASSING GAME

- Pittsburgh ranked in the top five in the NFL in 29 passing defensive categories in 2020.
- The Steelers either led or shared the NFL lead in 17 different passing defensive categories, including quarterback hit percentage on pass plays (22.4%), quarterback pressures (198), quarterback pressures/game (12.4), sacks/game (3.50), sacks (56.0), yards lost by sack (384.0), quarterback hits (136), quarterback hits/game (8.5), defensive completion percentage (56.7%), interceptions/game (1.13), interceptions (18), opposing QB rating (76.7), quarterback hurries (81), quarterback hurries/game (5.1), sacks/pass attempt (10.65%), passes defensed (84) and fewest completions allowed (298).

Category	Statistic (NFL Rank)
Quarterback hit percentage on pass plays	22.4% (1st)
Quarterback pressures	198 (1st)
Quarterback pressures/game	12.4 (1st)
Sacks/game	3.50 (1st)
Sacks	56.0 (1st)
Quarterback hits	136 (1st)
Quarterback hits/game	8.5 (1st)
Defensive Completion Percentage	56.7% (1st)
Opposing QB Rating	76.7 (1st)
Quarterback hurries	81 (1st)
Quarterback hurries/game	5.1 (1st)
Sacks/pass attempt	10.65% (1st)
Passes Defended	84 (1st)
Fewest Completions Allowed	298 (1st)
Yards Lost by Sack	384.0 (1st)
Interceptions/game	1.13 (t-1st)
Interceptions	18 (t-1st)
Interception rate	3.42% (2nd)
Takeaways	27 (2nd)
Redzone Takeaways	5 (t-2nd)
Defensive Knockdowns	61 (3rd)
Defensive Knockdowns/Game	3.8 (3rd)
Net pass yards Allowed	3,110 (3rd)
Net pass yards Allowed/Game	194.4 (3rd)
Passing yards Allowed/Play	5.91 (3rd)
Gross pass yards Allowed/Game	218.4 (3rd)
Gross pass yards Allowed	3,494 (3rd)
Net pass yards Allowed/Attempt	6.6 (t-4th)
Pass TDs Allowed	22 (t-5th)

Pittsburgh limited its opponents to 56.7 completion percentage and a 76.7 quarterback rating, which both not only led the NFL, but did so by a fairly wide margin.

NFL DEFENSIVE COMPLETION PERCENTAGE LEADERS

Rank	Team	Def. Comp. Pct.
1.	Pittsburgh Steelers	56.7
2.	New Orleans Saints	59.8
3.	Washington Football Team	62.4
4.	Los Angeles Chargers	62.6
5.	Kansas City Chiefs	62.7
6.	Cincinnati Bengals	62.8
7.	Miami Dolphins	62.9
8.	Los Angeles Rams	63.3
9.	Cleveland Browns	63.4
10.	San Francisco 49ers	63.5

NFL OPPOSING QUARTERBACK RATING LEADERS

Rank	Team	Opp. QB Rtg.
1.	Pittsburgh Steelers	76.7
2.	Los Angeles Rams	80.4
3.	Washington Football Team	81.4
4.	New Orleans Saints	83.3
5.	Buffalo Bills	86.9
6.	Miami Dolphins	87.0
7.	Baltimore Ravens	87.2
8.	San Francisco 49ers	88.6
9.	New England Patriots	89.3
10.	Kansas City Chiefs	89.4

- Pittsburgh's opponent 56.7 completion percentage was the lowest by a Steelers defense since 2011 (54.5).
- The Steelers opponent 76.7 quarterback rating was the lowest by a Pittsburgh defense since 2011 (71.7).



The Steelers limited 11 opponents below 60.0 completion percentage in 2020, which led the NFL.

MOST GAMES WITH 60.0 OR LESS OPPONENT COMPLETION PERCENTAGE IN 2020

Rank	Team	Games
1.	Pittsburgh Steelers	11
2.	New Orleans Saints	9
3.	Kansas City Chiefs	8
	Arizona Cardinals	8
5.	Cincinnati Bengals	7
	Cleveland Browns	7
7.	Los Angeles Chargers	6
	Indianapolis Colts	6
	Buffalo Bills	6
	San Francisco 49ers	6

Pittsburgh limited eight straight opponents (Weeks 5-12) to less than 60.0 completion percentage, which was the longest streak in the NFL since Jacksonville had a 10-game streak in 2017.

LONGEST NFL STREAK WITH 60.0 OR LESS OPPONENT COMPLETION PERCENTAGE SINCE 2012

Rank	Team	Dates	Streak
1.	Houston Texans	Nov. 11, 2012 - Sept. 15, 2013	10
	Jacksonville Jaguars	Oct. 8, 2017 - Dec. 17, 2017	10
3.	Green Bay Packers	Oct. 28, 2012 - Dec. 30, 2012	9
	Kansas City Chiefs	Dec. 8, 2016 - Oct. 8, 2017	9
5.	Pittsburgh Steelers	Oct. 11, 2020 - Dec. 2, 2020	8
	New York Jets	Dec. 2, 2012 - Sept. 22, 2013	8

- Pittsburgh registered nine passes defended in the first half of the Week 14 game in 2020 at Buffalo.
- It was the most passes defended by an NFL team in the first half since Houston had 11 before halftime at Tennessee on Dec. 2, 2012.
- It was tied for the sixth most passes defended in a first half in the League since 2000.
- It was the most passes defended in a half by the Steelers since Dec. 20, 2015 vs. Denver.
- It was tied for the fourth most passes defended in a half by the Steelers since 2000.

NFL MOST PASSES DEFENDED IN FIRST HALF SINCE 2000

Rank	Team	Opponent (Date)	PDs
1.	Philadelphia Eagles	vs. Tennessee Titans (11/19/2006)	12
2.	Houston Texans	at Tennessee Titans (12/2/2012)	11
	Philadelphia Eagles	vs. Green Bay Packers (10/2/2006)	11
	Philadelphia Eagles	vs. Green Bay Packers (11/27/2005)	11
5.	Philadelphia Eagles	vs. Oakland Raiders (9/25/2005)	10
t-6.	Pittsburgh Steelers	at Buffalo Bills (12/13/2020)	9

STEELERS MOST PASSES DEFENDED IN FIRST HALF SINCE 2000

Rank	Opponent (Date)	Half	PDs
1.	vs. Denver Broncos (12/20/2015)	2nd	10
	at Buffalo Bills (11/28/2010)	2nd	10
	vs. Kansas City Chiefs (10/15/2006)	2nd	10
4.	at Buffalo Bills (12/13/2020)	1st	9
	vs. Los Angeles Rams (11/10/2019)	2nd	9

STEELERS STALL THE GROUND GAME

- Pittsburgh ranked in the top five in the NFL in six run defensive categories in 2020.
- The Steelers either led or shared the NFL lead in four different rushing defense categories, including tackles for loss (103) and tackles for loss/game (6.4).

Category	Statistic (NFL Rank)
Tackles for loss	103 (1st)
Tackles for loss/game	6.4 (1st)
Negative Rush Attempts	47 (3rd)
Stuff Percentage	10.9 (4th)
Fewest 1st Downs (Rush)	94 (t-4th)
First Down % (Rush)	22.7 (5th)

- Pittsburgh twice limited an opponent to 29 yards rushing or less in 2020. Both the New York Giants (Week 1) and Houston Texans (Week 3) ran for 29 yards against the Steelers.
- Tennessee came into the game with the Steelers ranked in the top five in the NFL in rushing offense (5th - 157.8 yards/game). RB Derrick Henry led the League in rush yards (663), rush yards/game (110.5), rush TDs (seven), first down runs (33) and rush yards after contact/game (60.8).

Week 1-7	Statistic	Week 7 vs. Steelers
663	Rush Yards	75
110.5	Rush Yards/Game	75.0
33	First Down Runs	4
60.8	Rush Yards After Contact/Game	0.0

- The Steelers limited the Titans to 82 yards on 23 carries (3.6 yards/rush). Henry managed just 75 yards on 20 carries (3.8 yards/rush).
- The 82 yards on the ground for Tennessee was its fewest in the last 17 games.



The Steelers limited seven opponents below 100 rushing yards in 2020, which ranked tied for eighth in the NFL.

MOST GAMES OF 100 RUSH YARDS ALLOWED OR LESS IN 2020

Rank	Team	Games
1.	Tampa Bay Buccaneers	12
2.	Indianapolis Colts	11
	New Orleans Saints	11
4.	Seattle Seahawks	10
5.	Cleveland Browns	8
	Buffalo Bills	8
	Los Angeles Rams	8
8.	Pittsburgh Steelers	7
	Tennessee Titans	7
	Kansas City Chiefs	7
	Atlanta Falcons	7
	Atlanta Falcons San Francisco 49ers	7
		,
	San Francisco 49ers	7

The Steelers have limited the eighth-most opponents (15) to 100 yards or less of rushing offense in the NFL since 2019.

MOST GAMES OF 100 RUSH YARDS ALLOWED OR LESS SINCE 2019

Rank	Team	Games
1.	Tampa Bay Buccaneers	25
2.	Indianapolis Colts	20
	New Orleans Saints	20
4.	Seattle Seahawks	18
5.	Los Angeles Rams	17
6.	Las Vegas Raiders, Oakland Raiders	16
	New York Jets	16
8.	Pittsburgh Steelers	15
	Baltimore Ravens	15
	Philadelphia Eagles	15
	Buffalo Bills	15
	New England Patriots	15

300: RISE OF AN EMPIRE

- Pittsburgh allowed a season-low 206 yards in the 27-3 rout of Jacksonville in Week 11
- The 206 yards of total offense for the Jaguars were the fewest by a Steelers opponent since Cincinnati managed just 175 in Week 4 of 2019.
- Pittsburgh held Baltimore in Week 12 of 2020 to just 219 total yards, including 90 yards through the air.
- Pittsburgh limited Cleveland to just 220 total yards in Week 6 of 2020, including just 70 yards in the second half.
- The Steelers limited Cincinnati to 230 total yards in Week 15 of 2020. The Bengals threw for just 78 yards and converted four of 14 third-down attempts.

- Cincinnati had 14 offensive possessions against the Steelers and gained 40 or more yards on just one drive. Pittsburgh held the Bengals to 10 or fewer yards on nine of those 14 possessions, including seven possessions in which they failed to gain more than five yards.
- Four of Cincinnati's five scoring drives started following either a Steelers turnover or turnover on downs. Those four Bengals scoring drives have totaled 77 yards (four, 38, 26 and nine).
- The Steelers yielded just 260 total yards to the Texans in Week 3 of 2020, including just 51 yards in the second half.
- The Steelers yielded just 291 total yards to the Giants in Week 1 of 2020, and 75 of those yards came late in the fourth guarter when Pittsburgh owned a 16-point lead.
- The Steelers allowed 324 total yards to the Bengals in Week 10 of 2020, but 78 of those yards came late in the fourth quarter when Pittsburgh held a 36-7 lead.
- Pittsburgh limited seven opponents to 306 total yards or less in 2020, which ranked tied for fourth in the NFL.

MOST GAMES OF 306 YARDS ALLOWED OR LESS IN 2020

Rank	Team	Games
1.	Los Angeles Rams	10
2.	Washington Football Team	9
3.	San Francisco 49ers	8
4.	Pittsburgh Steelers	7
	Baltimore Ravens	7
	Los Angeles Chargers	7
	Indianapolis Colts	7
8.	Tampa Bay Buccaneers	6
	New Orleans Saints	6
	Miami Dolphins	6
	Chicago Bears	6

- Pittsburgh has held 15 of its last 23 opponents to 306 yards of total offense or less (Los Angeles Rams, Cleveland, Cincinnati, Cleveland, Arizona, Buffalo, New York Jets and Baltimore in 2019; New York Giants, Houston, Cleveland, Tennessee, Jacksonville, Baltimore and Cincinnati in 2020).
- Pittsburgh has held 18 opponents to 306 total yards or less since 2019, which ranks tied for first the NFL over the span.

MOST GAMES OF 306 YARDS ALLOWED OR LESS SINCE 2019

Rank	Team	Games
1.	Pittsburgh Steelers	18
	San Francisco 49ers	18
3.	Los Angeles Rams	16
4.	Buffalo Bills	15
	Baltimore Ravens	15
6.	Washington Football Team	14
7.	Los Angeles Chargers	13
	Chicago Bears	13
	Indianapolis Colts	13
10.	New Orleans Saints	12
	Tampa Bay Buccaneers	12
	New England Patriots	12





- Tennessee came into the Week 7 match-up with the Steelers ranked in the top five in the NFL in total offense (2nd - 423.2 yards/game), total yards/play (t-4th - 6.19 yards), rushing offense (5th - 157.8 yards/game), first downs/game (2nd - 25.6) and scoring offense (2nd - 32.8 points/game).
- Pittsburgh yielded just 292 total yards to the Titans.

Week 1-6	Statistic	Week 7 vs. Pittsburgh
423.2	Total Offense	292.0
6.19	Yards/Play	5.2
157.8	Rushing Offense	82.0
25.6	First Downs/Game	15.0
32.8	Scoring Offense	24.0

- Pittsburgh yielded just 90 passing yards to Baltimore in Week 12 of 2020.
- The Steelers surrendered just 78 passing yards to Cincinnati in Week 15 of 2020.
- The Steelers limited seven opponents to 200 passing yards or less in 2020, which ranked tied for fourth in the NFL.

MOST GAMES OF 200 PASSING YARDS ALLOWED OR LESS IN 2020

Rank	Team	Games
1.	San Francisco 49ers	9
2.	Los Angeles Rams	8
	Washington Football Team	8
4.	Pittsburgh Steelers	7
	Los Angeles Chargers	7
	Miami Dolphins	7
	New England Patriots	7
8.	Buffalo Bills	6
	Baltimore Ravens	6
	New York Giants	6
	Philadelphia Eagles	6
	Arizona Cardinals	6
	Denver Broncos	6
	Tampa Bay Buccaneers	6

Pittsburgh has held 18 opponents to 200 passing yards or less since 2019, which ranks second in the NFL over the span.

MOST GAMES OF 200 PASSING YARDS ALLOWED OR LESS SINCE 2019

Rank	Team	Games
1.	San Francisco 49ers	19
2.	Pittsburgh Steelers	18
3.	Los Angeles Chargers	17
	New England Patriots	17
5.	Buffalo Bills	15
	Baltimore Ravens	15
7.	Los Angeles Rams	14
8.	Washington Football Team	13
	Denver Broncos	13
10.	Carolina Panthers	12
	Kansas City Chiefs	12
	Minnesota Vikings	12
	Indianapolis Colts	12

STEELERS TAKEAWAYS

Pittsburgh ranked second in the NFL with 27 takeaways in 2020.

NFL MOST TAKEAWAYS IN 2020

Rank	Team	Takeaways
1.	Miami Dolphins	29
2.	Pittsburgh Steelers	27
3.	Buffalo Bills	26
	New Orleans Saints	26
5.	Indianapolis Colts	25
	Tampa Bay Buccaneers	25
7.	Dallas Cowboys	23
	Tennessee Titans	23
	Washington Football Team	23

The Steelers have forced a turnover in 26 games since 2019, which ranks tied for eighth in the NFL in that span.

NFL MOST GAMES WITH AT LEAST ONE TAKEAWAY SINCE 2019

Rank	Team	Games
1.	Minnesota Vikings	29
	Tampa Bay Buccaneers	29
3.	Baltimore Ravens	28
4.	Seattle Seahawks	27
	Miami Dolphins	27
	Tennessee Titans	27
7.	New England Patriots	27
8.	Pittsburgh Steelers	26
	Kansas City Chiefs	26
	Buffalo Bills	26
	Washington Football Team	26





The Steelers ranked tied for first in the NFL with 18 interceptions in 2020.

NFL MOST INTERCEPTIONS IN 2020

Rank	Team	INT
1.	Pittsburgh Steelers	18
	Miami Dolphins	18
	New Orleans Saints	18
	New England Patriots	18
5.	Washington Football Team	16
	Kansas City Chiefs	16

The Steelers ranked second in the NFL in interception rate (3.42%) in 2020.

NFL MOST INTERCEPTIONS PER PASS ATTEMPT PERCENTAGE IN 2020

Rank	Team	INT/Pass Attempt
1.	New England Patriots	3.64%
2.	Pittsburgh Steelers	3.42%
3.	Miami Dolphins	3.30%
4.	New Orleans Saints	3.23%
5.	Washington Football Team	3.02%

- Pittsburgh ranks second in the NFL with 38 interceptions since the start of the 2019
- The four interceptions by the Steelers against Jacksonville in Week 11 are the most in a game since Nov. 16, 2017 when Pittsburgh had four against Tennessee.

NFL MOST INTERCEPTIONS SINCE 2019

Rank	Team	INT
1.	New England Patriots	43
2.	Pittsburgh Steelers	38
3.	Kansas City Chiefs	32
	Minnesota Vikings	32
5.	New Orleans Saints	31
	Miami Dolphins	31

Pittsburgh leads the NFL with 65 takeaways since the start of the 2019 season.

NFL MOST TAKEAWAYS SINCE 2019

Rank	Team	Takeaways
1.	Pittsburgh Steelers	65
2.	New England Patriots	58
3.	Seattle Seahawks	54
4.	Tampa Bay Buccaneers	53
	Minnesota Vikings	53

Pittsburgh forced multiple turnovers in 11 different games in 2020, which led the NFL.

NFL MOST GAMES WITH MULTIPLE TAKEAWAYS IN 2020

Rank	Team	Games
1.	Pittsburgh Steelers	11
2.	Buffalo Bills	9
	Tampa Bay Buccaneers	9
4.	Los Angeles Rams	8
	Miami Dolphins	8
	Indianapolis Colts	8

The Steelers have forced multiple turnovers in 24 games since 2019, which leads the NFL in that span (seven more multiple takeaway games than any other team in the League).

NFL MOST GAMES WITH MULTIPLE TAKEAWAYS SINCE 2019

Rank	Team	Games
1.	Pittsburgh Steelers	24
2.	Tampa Bay Buccaneers	17
3.	Seattle Seahawks	16
4.	Indianapolis Colts	15
	New England Patriots	15
	Baltimore Ravens	15

Pittsburgh has forced four or more turnovers in five different games since 2019, which is tied for the NFL lead in that span.

MOST GAMES WITH FOUR TAKEAWAYS SINCE 2019

Rank	Team	Games
1.	Pittsburgh Steelers	5
	New England Patriots	5
	San Francisco 49ers	5
4.	Buffalo Bills	4

Pittsburgh has recovered 27 opponent fumbles since the start of the 2019 season, which is the most in the NFL.

NFL MOST FUMBLE RECOVERIES SINCE 2019

Rank	Team	FR
1.	Pittsburgh Steelers	27
2.	Tampa Bay Buccaneers	26
3.	Baltimore Ravens	24
	Seattle Seahawks	24
5.	San Francisco 49ers	23



Pittsburgh ranks fourth in the NFL with 35 forced fumbles since the start of the 2019

NFL MOST FORCED FUMBLES SINCE 2019

Rank	Team	FF
1.	Baltimore Ravens	40
2.	Tampa Bay Buccaneers	36
	San Francisco 49ers	36
4.	Pittsburgh Steelers	35
5.	Atlanta Falcons	34
	Seattle Seahawks	34
	Arizona Cardinals	34

BLITZBURGH

- Pittsburgh has registered at least 4.0 sacks in 17 games since 2019, including eight times in 2020 (7.0 vs. Denver in Week 2, 5.0 vs. Houston in Week 3, 5.0 vs. Philadelphia in Week 5, 5.0 vs. Cleveland in Week 6, 4.0 at Baltimore in Week 8, 4.0 vs. Cincinnati in Week 10, 5.0 vs. Indianapolis in Week 16 and 4.0 at Cleveland in Week 17).
- The Steelers registered 4.0 or more sacks in eight games in 2020, which ranked tied for first in the NFL.

MOST GAMES WITH 4.0 SACKS IN 2020

Rank	Team	Games
1.	Pittsburgh Steelers	8
	Los Angeles Rams	8
3.	Washington Football Team	7
4.	Denver Broncos	5
	Baltimore Ravens	5
	Tampa Bay Buccaneers	5
	Indianapolis Colts	5

Pittsburgh has recorded at least 4.0 sacks in 17 games since 2019, which is the most in the NFL.

MOST GAMES WITH 4.0 SACKS SINCE 2019

Rank	Team	Games
1.	Pittsburgh Steelers	17
2.	Los Angeles Rams	13
3.	Washington Football Team	12
4.	Denver Broncos	10
	Indianapolis Colts	10
	Tampa Bay Buccaneers	10

The Steelers tied a franchise record with three consecutive games of at least 5.0 sacks (Week 2-6). Pittsburgh also accomplished the feat spanning the 2017-18 seasons and the 1982 campaign.

LONGEST STREAK IN FRANCHISE HISTORY WITH AT LEAST 5.0 SACKS

Rank	From	То	Games
1.	Sept. 20, 2020	Oct. 11, 2020	3
	Dec. 25, 2017	Sept. 9, 2018	3
	Nov. 21, 1982	Dec. 5, 1982	3

The three-game streak with at least 5.0 sacks was tied for the eighth-longest since 1982 (when sacks became an officially recognized stat by the NFL).

LONGEST NFL STREAK WITH AT LEAST 5.0 SACKS SINCE 1982

Rank	Team	Dates	Streak
1.	Denver Broncos	Sept. 21, 1986 - Oct. 26, 1986	6
2.	Kansas City Chiefs	Nov. 16, 1997 - Dec. 14, 1997	5
3.	New England Patriots	Sept. 15, 2019 - Oct. 6, 2019	4
	Dallas Cowboys	Nov. 27, 2008 - Dec. 20, 2008	4
	Minnesota Vikings	Oct. 8, 1989 - Oct. 30, 1989	4
	Chicago Bears	Oct. 14, 1984 - Nov. 4, 1984	4
	Miami Dolphins	Jan. 2, 1983 - Sept. 19, 1983	4
t-8.	Pittsburgh Steelers	Sept. 20, 2020 - Oct. 11, 2020	3

- The Steelers recorded 3.0 or more sacks in six straight games, which came to an end in Week 7 at Tennessee.
- The Steelers streak of six consecutive games with at least 3.0 sacks was tied for the longest in franchise history. Pittsburgh also accomplished the feat in 1994, 2001 and 2004.

LONGEST STREAK IN FRANCHISE HISTORY WITH AT LEAST 3.0 SACKS

Rank	From	To	Games
1.	Dec. 29, 2019	Oct. 25, 2020	6
	Oct. 17, 2004	Nov. 28, 2004	6
	Oct. 14, 2001	Nov. 18, 2001	6
	Nov. 6, 1994	Dec. 11, 1994	6
5.	Dec. 1, 2002	Dec. 29, 2002	5
	Oct. 21, 1984	Nov. 19, 1984	5

- Pittsburgh was the only team in the NFL with two players that registered at least 11.0 sacks in 2020 (LB T.J. Watt with 15.0 and DE Stephon Tuitt with 11.0).
- Watt and Tuitt are the third pair of Steelers teammates to register at least 11.0 sacks in the same season.

STEELERS TANDEM WITH 11.0+ SACKS IN A SINGLE SEASON

Year	Player	Sacks	
2020	T.J. Watt	15.0	
	Stephon Tuitt	11.0	
2019	T.J. Watt	14.5	
	Bud Dupree	11.5	
2008	James Harrison	16.0	
	LaMarr Woodley	11.5	

Pittsburgh and Tampa Bay were the only teams in the NFL with three players that registered at least 8.0 sacks in 2020 (Watt with 15.0, Tuitt with 11.0 and LB Bud Dupree with 8.0).

2020 SEASON IN-REVIEW | 54



Pittsburgh has registered at least 1.0 sack in an NFL record 73 consecutive regular-season

ACTIVE STREAK OF CONSECUTIVE GAMES WITH AT LEAST 1 SACK

Rank	Team	Streak
1.	Pittsburgh Steelers	73
2.	Philadelphia Eagles	29
3.	Green Bay Packers	11
4.	Carolina Panthers	10
	Los Angeles Rams	10
	Seattle Seahawks	10
	San Francisco 49ers	10

STEELERS LONGEST STREAK OF CONSECUTIVE GAMES WITH AT LEAST 1 SACK

Rank	Dates	Streak
1.	Nov. 6, 2016 - Current	73
2.	Nov. 3, 2008 - Nov. 8, 2010	33
3.	Jan. 2, 2005 - Nov. 19, 2006	27
4.	Dec. 21, 1997 - Nov. 14, 1999	26
	Sept. 13, 1992 - Nov. 28, 1993	26

The previous NFL record for consecutive games with at least 1.0 sack was 69 games by Tampa Bay (Oct. 10, 1999 to Nov. 9, 2003). Head coach **Mike Tomlin** was on the Buccaneers staff during the final three seasons of the streak.

LONGEST STREAK OF CONSECUTIVE GAMES WITH AT LEAST 1 SACK IN NFL HISTORY

Rank	Team (Years)	Games
1.	Pittsburgh Steelers (2016-present)	73
2.	Tampa Bay Buccaneers (1999–2003)	69
3.	New Orleans Saints (1994-98)	60
	Washington Football Team (1984–87)	60
5.	Arizona Cardinals (2015–19)	59

STACKING UP SACKS

The Steelers registered 56 sacks in 2020, which led the League. Pittsburgh has now led the NFL in sacks in four straight seasons. The Steelers are the first team in NFL history to accomplish the feat.

NFL MOST SACKS IN 2020

Rank	Team	Sacks
1.	Pittsburgh Steelers	56
2.	Los Angeles Rams	53
3.	Philadelphia Eagles	49
4.	Tampa Bay Buccaneers	48
	Arizona Cardinals	48

The Steelers led the NFL in sacks per pass attempt percentage (10.65%) in 2020.

NFL MOST SACKS PER PASS ATTEMPT PERCENTAGE IN 2020

Rank	Team	Sacks/Pass Attempt
1.	Pittsburgh Steelers	10.65%
2.	Los Angeles Rams	9.67%
3.	Philadelphia Eagles	9.25%
4.	Washington Football Team	8.88%
5.	Arizona Cardinals	8.42%

Since 2019, the Steelers have recorded 110 sacks, which is the most sacks among all NFL teams. Pittsburgh has seven more sacks than the next best NFL team.

NFL MOST SACKS SINCE 2019

Rank	Team	Sacks
1.	Pittsburgh Steelers	110
2.	Los Angeles Rams	103
3.	New Orleans Saints	96
4.	Tampa Bay Buccaneers	95
5.	Washington Football Team	93

The Steelers have registered an NFL-best 162 sacks since 2018. Pittsburgh has 17 more sacks than the next best NFL team.

NFL MOST SACKS SINCE 2018

Rank	Team	Sacks
1.	Pittsburgh Steelers	162
2.	New Orleans Saints	145
3.	Los Angeles Rams	144
4.	Washington Football Team	139
5.	Arizona Cardinals	137

Pittsburgh has registered an NFL-best 337 sacks since 2014. The Steelers have 33 more sacks than the next best NFL team.

NFL MOST SACKS SINCE 2014

Rank	Team	Sacks
1.	Pittsburgh Steelers	337
2.	St. Louis/Los Angeles Rams	304
3.	Carolina Panthers	298
4.	Denver Broncos	294
	Philadelphia Eagles	294

- Pittsburgh has recorded 50 or more sacks in each of the last four seasons (2017–20).
- The Steelers are the first team in the NFL to recorded 50 or more sacks in four consecutive seasons since the New York Giants (1985-88).
- Pittsburgh is the eighth team to accomplish the feat since sacks became an official statistic in 1982.



The four-year streak with 50 or more sacks ranks tied for fourth in NFL history.

NFL MOST CONSECUTIVE 50-SACK SEASONS SINCE 1982

Rank	Team	Seasons
1.	Washington Redskins (1983–87)	5
	Chicago Bears (1983–87)	5
	Dallas Cowboys (1983–87)	5
4.	Pittsburgh Steelers (2017-20)	4
	New York Giants (1985–88)	4
	Philadelphia Eagles (1984–87)	4
	San Francisco 49ers (1983–86)	4
	Los Angeles Raiders (1983-86)	4

The Steelers have eclipsed the 50-sack plateau 10 times since sacks became an official statistic in 1982. No NFL team has registered more 50-sack seasons over the span.

NFL MOST 50-SACK SEASONS SINCE 1982

Rank	Team	Seasons
1.	Pittsburgh Steelers	10
	Philadelphia Eagles	10
3.	New Orleans Saints	9
	St. Louis/Los Angeles Rams	9
5.	New York Giants	7
6.	Chicago Bears	6
	Dallas Cowboys	6
	Kansas City Chiefs	6
	Denver Broncos	6
	San Francisco 49ers	6
	Washington Redskins	6

STEELERS DOMINATE THE LINE OF SCRIMMAGE

The Steelers recorded at least six tackles for loss in 12 different games in 2020, which was the most in the NFL.

MOST GAMES WITH 6+ TFL IN 2020

Rank	Team	Games
1.	Pittsburgh Steelers	12
2.	Tampa Bay Buccaneers	9
	Seattle Seahawks	9
4.	Arizona Cardinals	8
5.	New Orleans Saints	7
6.	Chicago Bears	6
	New York Giants	6
	Philadelphia Eagles	6
9.	Baltimore Ravens	5
	Washington Football Team	5
	New York Jets	5

Pittsburgh has recorded six or more tackles for loss in 20 different games since 2019, which leads the NFL in that span.

MOST GAMES WITH 6+ TFL SINCE 2019

Rank	Team	Games
1.	Pittsburgh Steelers	20
2.	Tampa Bay Buccaneers	18
3.	Arizona Cardinals	17
4.	New York Jets	14
5.	Buffalo Bills	13
6.	New Orleans Saints	12
	Seattle Seahawks	12
	New York Giants	12
9.	Washington Football Team	11
	San Francisco 49ers	11
	Philadelphia Eagles	11

- The Steelers registered 10 or more tackles for loss twice in 2020. Only one other team in the NFL has totaled 10 or more in a game.
- The Steelers were the first team in the League since 2006 (when the statistic became recognized) with at least 19 quarterback hits and 10 tackles for loss in a single game (Week 2 vs. Denver).
- Pittsburgh led the NFL with 103 tackles for loss in 2020, which was the most by the franchise and ranks tied for third in the League since 2008.

2020 TACKLES FOR LOSS GAME-BY-GAME

Week	Opponent	Date	TFLs
1	at New York Giants	Sept. 14	11
2	vs. Denver Broncos	Sept. 20	11
3	vs. Houston Texans	Sept. 27	7
5	vs. Philadelphia Eagles	Oct. 11	7
6	vs. Cleveland Browns	Oct. 18	6
7	at Tennessee Titans	Oct. 25	6
8	at Baltimore Ravens	Nov. 1	4
9	at Dallas Cowboys	Nov. 8	7
10	vs. Cincinnati Bengals	Nov. 15	6
11	at Jacksonville Jaguars	Nov. 22	3
12	vs. Baltimore Ravens	Dec. 2	8
13	vs. Washington Football Team	Dec. 7	7
14	at Buffalo Bills	Dec. 13	3
15	at Cincinnati Bengals	Dec. 21	5
16	vs. Indianapolis Colts	Dec. 27	6
17	at Cleveland Browns	Jan. 3	6

2020 SEASON IN-REVIEW | 56



MOST TACKLES FOR LOSS IN A SINGLE SEASON SINCE 2008

Rank	Team	Season	TFLs
1.	Tampa Bay Buccaneers	2012	105
	Arizona Cardinals	2016	105
3.	Pittsburgh Steelers	2020	103
	Detroit Lions	2014	103
4.	St. Louis Rams	2013	100
	New York Giants	2008	100

- With 4.0 sacks and two interceptions in their Week 6 victory over Cleveland (38-7), Pittsburgh became the second team in NFL history with 3.0 or more sacks and an interception in each of their first five games of a season.
- The Steelers joined the 1985 New York Giants as the only teams in NFL history to record at least 3.0 sacks and an interception in each of their first five games of a season.

3+ SACKS, 1 INTERCEPTION IN FIRST FIVE GAMES OF A SEASON

Year	Team
2020	Pittsburgh Steelers
1985	New York Giants

STEELERS BOTTLE UP THE BENGALS

- The Steelers limited Cincinnati to 230 total yards in Week 15 of 2020. The Bengals threw for just 78 yards and converted four of 14 third-down attempts.
- Cincinnati had 14 offensive possessions against the Steelers and gained 40 or more yards on just one drive. Pittsburgh held the Bengals to 10 or fewer yards on nine of those 14 possessions, including seven possessions in which they failed to gain more than five
- Four of Cincinnati's five scoring drives started following either a Steelers turnover or turnover on downs. Those four Bengals scoring drives have totaled 77 yards (four, 38, 26 and nine).
- In the prior meeting of 2020, Pittsburgh forced Cincinnati into six 3-and-outs over their 14 offensive possessions in Week 10. The Steelers limited the Bengals to 22 yards or less on 10 of those 14 drives.
- Pittsburgh held Cincinnati to 0-for-13 on third down. The last time an NFL team held an opponent to 0-for-13 or worse on third down attempts was the New York Jets when they held Arizona on December 2, 2012 (0-for-15).
- The last time the Steelers held an opponent without a third-down conversion was Week 9 of 2014. Pittsburgh routed unbeaten Philadelphia, 27-3, and held the Eagles to 0-for-8 on third down.
- Pittsburgh was the fourth team in the League in 2020 to hold an opponent without a third down conversion.
- The Steelers were the eighth team in the NFL to hold a foe without a third down conversion with at least 13 third down attempts since 1991.

BEST SINGLE-GAME DEFENSIVE THIRD DOWN CONVERSION PERCENTAGE **SINCE 1991**

Rank	Team	Opponent (Date)	Def. 3rd %
1.	New York Jets	vs. Arizona Cardinals (12/2/2012)	0.0%, 0-15
2.	New York Jets	at Tampa Bay (12/13/2009)	0.0%, 0-14
3.	Pittsburgh Steelers	vs. Cincinnati Bengals (11/15/2020)	0.0%, 0-13
	New York Giants	vs. Chicago Bears (10/3/2010)	0.0%, 0-13
	Tennessee Titans	at Houston Texans (10/9/2005)	0.0%, 0-13
	Minnesota Vikings	vs. Chicago Bears (12/6/1998)	0.0%, 0-13
	Oakland Raiders	vs. Seattle Seahawks (11/15/1998)	0.0%, 0-13
	New York Jets	vs. Tampa Bay Buccaneers (12/14/1997)	0.0% (0-13)

The Steelers have limited two foes without a third down conversion on at least 10 third down attempts since 1991.

STEELERS BEST SINGLE-GAME DEFENSIVE THIRD DOWN CONVERSION **PERCENTAGE SINCE 1991**

Rank	Opponent (Date)	Def. 3rd %
1.	vs. Cincinnati Bengals (11/15/2020)	0.0%, 0-13
2.	at Detroit Lions (11/26/1998)	0.0%, 0-10
3.	vs. Philadelphia Eagles (11/7/2004)	0.0%, 0-8
4.	at Cleveland Browns (9/12/1999)	0.0%, 0-7

STEELERS STIFLE BROWNS ATTACK

- Cleveland entered the Week 6 match-up against Pittsburgh ranked among the top 5 in the following offensive categories: rush yards after contact/game (112.8), 10+ yard runs/game (6.6), rush yards/carry (5.48, 2nd), rushing/game (188.2, 1st) scoring/game (31.2, 4th) and sacks allowed/game (1.2, t-4th).
- The Steelers completely shut down the Browns ground game.

Week 1-5	Statistic	Week 6 vs. Steelers
112.8	Rush yards after contact/game	0.0
6.6	10+ yard runs/game	2.0
5.48	Rush yards/carry	3.41
188.2	Rushing/game	75.0
31.2	Scoring/game	7.0
1.2	Sacks allowed/game	4.0

STEELERS RUSH DEFENSE TURNS EAGLES TO THE AIR

- Pittsburgh allowed just 162 yards rushing on the year entering its game with Philadelphia in Week 5 of 2020. The Steelers then yielded a first-quarter 74-yard TD run to Eagles' running back Miles Sanders.
- Pittsburgh limited Philadelphia to only 20 rushing yards over its other 15 carries (1.3 yards per rush).
- Sanders rushed for just 8 yards over his final seven carries of the game.



STEELERS HANDLE HOUSTON IN THE SECOND HALF

- After allowing 209 total yards and 21 points in the first half against Houston in Week 3 of 2020, the Steelers defense shut out the Texans in the second half and limited Houston to just 51 total yards.
- The Texans had TD drives of 74, 54 and 75 in the opening 30 minutes, but managed more than 6 total yards on one of their four offensive possessions in the second half, including a trio of three-and-outs.
- Pittsburgh yielded 11 first downs in the first half and just two after halftime.
- Pittsburgh held the Texans to 29 yards rushing on 15 carries, good for a 1.9 yards per rush average. The 29-yard rushing output was Houston's fourth-lowest total in franchise history and lowest total since they ran for 24 yards against the Giants in Week 5 of 2010.
- Here's a full breakdown of the halftime adjustments.

First Half	Statistic	Second Half
21	Rush yards allowed	8
2.1	Rush yards allowed/carry	1.6
1	Rush TDs	0
202	Pass yards allowed	62
14.4	Pass yards allowed/completion	8.6
10.4	Pass yards allowed/attempt	4.8
77.8	Defensive completion percentage	55.6
150.5	Opponent QB Rating	37.5
209	Total yards allowed	51
7.0	Total yards allowed/play	3.0
11	First Downs	2
6	Quarterback hits	6
3	Tackles for loss	4
2	Sacks	3
0	Takeaways	1
0	Interceptions	1
1	Passes defended	3

STEELERS BUCK THE BRONCOS

- Pittsburgh registered 7.0 sacks in the 26-21 victory over Denver in Week 2 of 2020. The 7.0 sacks were the most since September 30, 2019 vs. Cincinnati (8-69).
- The Steelers also recorded six passes defended, 11 tackles for loss and 19 quarterback
- Pittsburgh's 19 guarterback hits are the most in a game in the NFL since Jacksonville recorded 20 vs. Indianapolis on October 22, 2017.

MOST QUARTERBACK HITS IN A SINGLE-GAME SINCE 2006

Rank	Team, Date	Opponent	Hits
1.	Baltimore Ravens, Sept. 24, 2006	at Cleveland Browns	22
2.	Jacksonville Jaguars, Oct. 22, 2017	at Indianapolis Colts	20
3.	Pittsburgh Steelers, Sept. 20, 2020	vs. Denver Broncos	19
4.	Cleveland Browns, September 24, 2006	vs. Baltimore Ravens	18
	Denver Broncos, Oct. 2, 2016	at Tampa Bay Buccaneers	18
	Washington Redskins, Sept. 14, 2014	vs. Jacksonville Jaguars	18

The 19 quarterback hits were the most by the Steelers in a game since 2006 (when the statistic became recognized) and third most by any team in the League.

- Pittsburgh was the first team in the League since 2006 (when the statistic became recognized) with at least 19 quarterback hits and 10 tackles for loss in the same game (Week 2 vs. Denver).
- Pittsburg 2018) recorded 11 tackles for loss in back-to-back games (Weeks 1 and 2).

MOST TACKLES FOR LOSS IN A SINGLE-GAME SINCE 2016

Rank	Team, Date	Opponent	TFLs
1.	San Diego Chargers, Dec. 24, 2016	at Cleveland Browns	13
	New Orleans Saints, Nov. 28, 2019	at Atlanta Falcons	13
	Detroit Lions, Oct. 8, 2017	vs. Carolina Panthers	13
	L.A. Rams, Oct. 21, 2018	at San Francisco 49ers	13
t9.	Pittsburgh Steelers, Sept. 20, 2020	vs. Denver Broncos	11

STEELERS D-MEN DOMINATES GIANTS

- Pittsburgh bottled up Giants' RB Saquon Barkley in Week 1 of 2020. The Steelers limited the dynamic back to just six yards on 15 carries, tied for the second-fewest yards by any player with 15 or more rushes in a game since the 1970 NFL-AFL merger.
- Barkley's six yards rushing were the second-fewest of his career. He had one yard rushing in Week 10 of 2019 at the New York Jets.
- The Steelers were just the sixth defense since 1970 NFL-AFL merger to limit an opposing running back to fewer than 10 yards on 15 or more carries.
- Pittsburgh held the Giants to 29 yards rushing on 20 carries, good for a 1.5 yards per rush average. The 29-yard rushing output was New York's lowest total since they ran for 23 yards at the Jets in Week 10 of 2019.
- The Steelers registered 11 tackles for loss, eight quarterback hits, five passes defensed, 3.0 sacks and two interceptions. Pittsburgh forced 3 three-and-outs and limited the Giants to two yards or less on six of their 11 offensive possessions.

TURN DOWN FOR WATT

- LB **T.J. Watt** recorded 15.0 sacks, 23 tackles for loss and 41 quarterback hits in 2020. He was the third player since at least 2006 to record at least 15.0 sacks, 23 tackles for loss and 40 quarterback hits in a season.
- Older brother J.J. Watt of the Houston Texans had 20.5 sacks, 39 tackles for loss and 43 quarterback hits in 2012, 20.5 sacks, 29 tackles for loss and 51 quarterback hits in 2014 and 17.5 sacks, 29 tackles for loss and 50 quarterback hits in 2015 -- en route to NFL Defensive Player of the Year honors in 2012, 2014 and 2015.
- Los Angeles Rams' DT Aaron Donald had 20.5 sacks, 25 tackles for loss and 41 quarterback hits in 2018 when he captured NFL Defensive Player of the Year.

T.J. WATT, J.J. WATT AND AARON DONALD COMPARISON

Year	Player, Team	Sacks	TFL	QB Hits		
2020	T.J. Watt, Pittsburgh Steelers	15.0	23	41		
2018	Aaron Donald, Los Angeles Rams	20.5	25	41		
2015	J.J. Watt, Houston Texans	17.5	29	50		
2014	J.J. Watt, Houston Texans	20.5	29	51		
2012	J.J. Watt, Houston Texans	20.5	39	43		
NFL D	NFL Defensive Player of the Year					

In addition to his 15.0 sacks, 23 tackles for loss and 41 quarterback hits in 2020, which all led the NFL, Watt had seven passes defended, two forced fumbles and one interception.

Category	Stat	Rank	NFL Leader
Sacks	15.0	1st	
Tackles for Loss	23	1st	
Quarterback Hits	41	1st	



2020 SEASON IN-REVIEW | 58



- Six players have led the NFL in sacks, tackles for loss and quarterback hits in the same season since 2006 when quarterback hits became an officially recognized statistic.
- Four went on to capture NFL Defensive Player of the Year.

LED THE NFL IN SACKS, TACKLES FOR LOSS AND QUARTERBACK HITS

Year	Player, Team	Sacks	TFL	QB Hits	
2020	T.J. Watt, Pittsburgh Steelers	15.0	23	41	
2018	Aaron Donald, Los Angeles Rams	20.5	25	41	
2017	Chandler Jones, Arizona Cardinals	17.0	28	33	
2015	J.J. Watt, Houston Texans	17.5	29	50	
2014	J.J. Watt, Houston Texans	20.5	29	51	
2012	J.J. Watt, Houston Texans	20.5	39	43	
2008	DeMarcus Ware, Dallas Cowboys	20.0	27	30	
NFL De	NFL Defensive Player of the Year				

Watt was the 11th player to register at least 15.0 sacks and 23 TFL in a single season since 1999.

NFL PLAYERS WITH 15.0+ SACKS, 23+ TFLS IN A SEASON SINCE 1999

Year	Player, Team	Sacks	TFL
2020	T.J. Watt, Pittsburgh Steelers	15.0	23
2018	Aaron Donald, Los Angeles Rams	20.5	25
2017	Chandler Jones, Arizona Cardinals	17.0	28
2015	J.J. Watt, Houston Texans	17.5	29
2015	Khalil Mack, Chicago Bears	15.0	23
2014	J.J. Watt, Houston Texans	20.5	29
2014	Justin Houston, Kansas City Chiefs	22.0	23
2013	Robert Quinn, St. Louis Rams	19.0	23
2012	J.J. Watt, Houston Texans	20.5	39
2012	Von Miller, Denver Broncos	18.5	28
2011	DeMarcus Ware, Dallas Cowboys	19.5	26
2011	Jason Pierre-Paul, New York Giants	16.5	23
2008	DeMarcus Ware, Dallas Cowboys	20.0	27
2003	Michael Strahan, New York Giants	18.5	23
2001	Michael Strahan, New York Giants	22.5	24
NFL De	efensive Player of the Year		

NFL QUARTERBACK HIT LEADERS IN 2020

Rank	Player, Team	QB Hits
1.	T.J. Watt, Pittsburgh Steelers	41
2.	Carl Lawson, Cincinnati Bengals	32
3.	Leonard Williams, New York Giants	30
4.	Chris Jones, Kansas City Chiefs	28
5.	Joey Bosa, Los Angeles Chargers	27

LB **T.J. Watt's** 41 quarterback hits in 2020 ranked tied for fifth since the NFL started recognizing the statistic in 2006.

NFL SINGLE-SEASON QUARTERBACK HIT LEADERS SINCE 2006

Rank	Player, Team	QB Hits	
1.	J.J. Watt, Houston Texans (2014)	51	
2.	J.J. Watt, Houston Texans (2015)	50	
3.	J.J. Watt, Houston Texans (2013)	46	
4.	J.J. Watt, Houston Texans (2012)	43	
5.	T.J. Watt, Pittsburgh Steelers (2020)	41	
	Aaron Donald, L.A. Rams (2018)	41	
NFL De	NFL Defensive Player of the Year		

NFL TFL LEADERS IN 2020

Rank	Player, Team	TFLs
1.	T.J. Watt, Pittsburgh Steelers	23
2.	Roquan Smith, Chicago Bears	18
3.	Joey Bosa, Los Angeles Chargers	15
	Devin White, Tampa Bay Buccaneers	15
	Haason Reddick, Arizona Cardinals	15

NFL SACK LEADERS IN 2020

Rank	Player, Team	Sacks
1.	T.J. Watt, Pittsburgh Steelers	15.0
2.	Aaron Donald, Los Angeles Rams	13.5
	Trey Hendrickson, Las Vegas Raiders	13.5
4.	Za'Darius Smith, Green Bay Packers	12.5
	Haason Reddick, Arizona Cardinals	12.5

- Watt has recorded at least 1.5 sacks in 12 career games.
- Watt has registered at least 2.0 sacks in 10 career games.
- Watt recorded three tackles, 2.0 sacks, one tackle for loss, one quarterback hit and one forced fumble in the 28-24 victory vs. Indianapolis in Week 16 of 2020.
- Watt registered four tackles, three tackles for loss, 1.0 sack and one quarterback hit in the 27-17 loss at Cincinnati in Week 15 of 2020.
- Watt recorded six tackles, five solo stops, 1.0 sack, two tackles for loss, four quarterback hits and one forced fumble in the 23–17 loss to Washington in Week 13 of 2020.
- Watt collected seven tackles, 2.0 sacks, three tackles for loss and three quarterback hits in the 19-14 victory over Baltimore in Week 12 of 2020.
- Watt recorded four tackles, four quarterback hits, 2.0 sacks and two tackles for loss in the 36-10 rout of Cincinnati in Week 10 of 2020.
- Watt registered five tackles, five QB hits and 1.0 sack in the 28-24 victory in Week 8 at Baltimore in 2020.
- Watt outperformed his brother J.J. in Pittsburgh's 28-21 victory over Houston in Week 3 of 2020. He recorded four tackles, four QB hits, two TFLs and 1.0 sack.
- Watt registered four tackles, four quarterback hits, two quarterback hits and 2.5 sacks in the Week 2 victory over Denver.
- Watt registered two passes defensed, two quarterback hits, one tackle for loss and one interception in Week 1 against the Giants. Watt has now picked off four passes over his career. The interception set up the Steelers at the Giants' 36-yard line. Pittsburgh would take advantage and score a touchdown.
- Watt has recorded 34.0 sacks in 32 career games at Heinz Field. He has collected at least half a sack in 20 of the Steelers last 22 home games, including 17 of the last 18 home
- Only one player in NFL history has registered more sacks over their first 32 career home games.



MOST SACKS IN NFL HISTORY OVER FIRST 32 CAREER HOME GAMES

Rank	Player, Years	Sacks	
1.	Derrick Thomas, Kansas City Chiefs (1989–92)	39.5	
2.	T.J. Watt, Pittsburgh Steelers (2017-20)	34.0	
	Reggie White, Philadelphia Eagles (1985-88)	34.0	
4.	Dwight Freeney, Indianapolis Colts (2002–05)	32.0	
NFL Ha	NFL Hall of Famer		

Watt's 77 QB hits lead the NFL since 2019.

NFL QUARTERBACK HIT LEADERS SINCE 2019

Rank	Player, Team	QB Hits
1.	T.J. Watt, Pittsburgh Steelers	77
2.	Za'Darius Smith, Green Bay Packers	60
3.	Joey Bosa, Los Angeles Chargers	58
4.	Matt Judon, Baltimore Ravens	54
	Carl Lawson, Cincinnati Bengals	54

Watt's 10 forced fumbles rank tied for first in the NFL since 2019.

NFL FORCED FUMBLE LEADERS SINCE 2019

Rank	Player, Team	FF
1.	T.J. Watt, Pittsburgh Steelers	10
	Marlon Humphrey, Baltimore Ravens	10
3.	Chandler Jones, Arizona Cardinals	8
	Shaquil Barrett, Tampa Bay Buccaneers	8
	Khalil Mack, Chicago Bears	8
	Yannick Ngakoue, Jacksonville Jaguars-Minnesota Vikings-Baltimore Ravens	8

Watt's 29.5 sacks lead the NFL since 2019.

NFL SACK LEADERS SINCE 2019

Rank	Player, Team	Sacks
1.	T.J. Watt, Pittsburgh Steelers	29.5
2.	Shaquill Barrett, Tampa Bay Buccaneers	27.5
3.	Aaron Donald, Los Angeles Rams	26.0
	Za'Darius Smith, Green Bay Packers	26.0
5.	Cameron Jordan, New Orleans Saints	23.0

Watt's four fumble recoveries rank tied for fifth in the NFL since 2019.

FUMBLE RECOVERIES LEADERS SINCE 2019

Rank	Player, Team	FR
1.	Von Bell, New Orleans Saints-Cincinnati Bengals	7
2.	Devin White, Tampa Bay Buccaneers	5
	DeForest Buckner, Indianapolis Colts-San Francisco 49ers	5
	Justin Houston, Indianapolis Colts	5
5.	T.J. Watt, Pittsburgh Steelers	4
	Devin Bush, Pittsburgh Steelers	4
	Minkah Fitzpatrick, Pittsburgh Steelers-Miami Dolphins	4
	Five other players	4

- Watt was the first player in franchise history with 14.0 or more sacks in multiple seasons.
- Watt was the 14th player in NFL history with at least 14.5 sacks in back-to-back seasons, and just the sixth since 1993.
- Watt's 15.0 sacks, which are a single-season high for him, led the NFL in 2020. His previous single-season high in sacks was 14.5 in 2019.
- Watt's 15.0 sacks in 2020 ranked tied for second in single-season franchise history. His 14.5 sacks in 2019 rank fourth and his 13.0 sacks in 2018 rank tied for ninth in a season by a Steelers' defender since the statistic became official in 1982.
- Watt was the only player in franchise history with 13.0 sacks or more in multiple seasons.

STEELERS SINGLE-SEASON SACK LEADERS

Rank	Player, Years	Sacks
1.	James Harrison, 2008	16.0
2.	T.J. Watt, 2020	15.0
	Mike Merriweather, 1984	15.0
4.	T.J. Watt, 2019	14.5
5.	Kevin Greene, 1994	14.0
	Keith Willis, 1983	14.0
7.	LaMarr Woodley, 2009	13.5
	Jason Gildon, 2000	13.5
9.	T.J. Watt, 2018	13.0
	Chad Brown, 1996	13.0
NFL De	efensive Player of the Year	

Watt's 36 tackles for loss lead the NFL since 2019.

TFL LEADERS SINCE 2019

Rank	Player, Team	TFLs
1.	T.J. Watt, Pittsburgh Steelers	36
2.	Aaron Donald, Los Angeles Rams	34
3.	Joey Bosa, Los Angeles Chargers	33
4.	Shaquil Barrett, Tampa Bay Buccaneers	30
	Maxx Crosby, Las Vegas Raiders	30

2020 SEASON IN-REVIEW | 60



Watt's 17 combined interceptions (three), forced fumbles (10) and fumble recoveries (four) rank tied for first in the NFL since 2019.

NFL COMBINED (INT, FF, FR) LEADERS SINCE 2019

Rank	Player, Team	Int.	FF	FR	Tot.
1.	T.J. Watt, Pittsburgh Steelers	3	10	4	17
	Marlon Humphrey, Baltimore Ravens	4	10	3	17
3.	Minkah Fitzpatrick, Pittsburgh Steelers	9	3	4	16
	Marcus Peters, L.A. Rams-Baltimore Ravens	9	4	3	16
	J.C. Jackson, New England Patriots	14	0	2	16

WATT SINCE 2017

- Since entering the NFL in 2017, LB T.J. Watt has recorded 49.5 sacks and forced 17 fumbles.
- Watt (three seasons) has joined Pro Football Hall of Famers Reggie White (four) and Derrick Thomas (three) as the only players to record at least 13 sacks in three of their first four seasons since 1982, when the individual sack became an official NFL statistic. Watt recorded 13 sacks in 2018, 14.5 sacks in 2019 and 15.0 sacks in 2020.

NFL PLAYERS WITH THREE OR MORE 13.0+ SACK SEASONS IN FIRST FOUR **YEARS**

Player, Team	Years
Reggie White, Philadelphia Eagles	4 (1985-88)
Derrick Thomas, Kansas City Chiefs	3 (1989-91)
T.J. Watt, Pittsburgh Steelers	3 (2018-20)
NFL Hall of Famer	<u> </u>

Watt is the only active player in the NFL with at least 13.0 sacks in each of the last three seasons.

NFL PLAYERS WITH THREE STRAIGHT 13.0+ SACK SEASONS

Player, Team	Years
Reggie White, Philadelphia Eagles-Green Bay Packers	4 (1990-93)
Reggie White, Philadelphia Eagles	4 (1985-88)
T.J. Watt, Pittsburgh Steelers	3 (2018-20)
Chandler Jones, Arizona Cardinals	3 (2017-19)
Jared Allen, Minnesota Vikings	3 (2007-09)
Dexter Manley, Washington Redskins	3 (1984-86)
Simon Fletcher, Denver Broncos	3 (1991-93)
Mark Gastineau, New York Jets	3 (1983-85)
Kevin Greene, Los Angeles Rams	3 (1988-90)
Derrick Thomas, Kansas City Chiefs	3 (1990-92)
Jacob Green, Seattle Seahawks	3 (1983-85)
NFL Hall of Famer	

Watt's 17 forced fumbles lead the NFL since the start of the 2017 season.

NFL FORCED FUMBLE LEADERS SINCE 2017

Rank	Player, Team	Forced Fumbles
1.	T.J. Watt, Pittsburgh Steelers	17
2.	Aaron Donald, Los Angeles Rams	15
	Khalil Mack, Oakland Raiders-Chicago Bears	15
4.	Yannick Ngakoue, Jacksonville Jaguars-Minnesota Vikings-Baltimore Ravens	14
5.	Chandler Jones, Arizona Cardinals	13

Watt's 49.5 sacks over his first four seasons in the NFL is the most by a Steelers player in their first four seasons in the League.

STEELERS MOST SACKS IN FIRST FOUR SEASONS

Rank	Player, Years	Sacks
1.	T.J. Watt, 2017-20	49.5
2.	LaMarr Woodley, 2007–10	39.0
3.	Joey Porter, 1999-2001	30.5
4.	Chad Brown, 1993-96	30.0
5.	Keith Willis, 1982-85	25.5

Watt's 49.5 sacks over his first four seasons in the NFL rank sixth by a player in their first four seasons in the League.

NFL MOST SACKS IN FIRST FOUR SEASONS

Rank	Player, Years	Sacks
1.	Derrick Thomas, Kansas City Chiefs (1989–92)	58.0
2.	J.J. Watt, Houston Texans (2011–14)	57.0
3.	DeMarcus Ware, Dallas Cowboys (2005–08)	53.5
4.	Reggie White, Philadelphia Eagles (1985–88)	52.0
5.	Dwight Freeney, Indianapolis Colts (2002–05)	51.0
6.	T.J. Watt, Pittsburgh Steelers (2017-20)	49.5

Watt's 49.5 sacks rank 10th in franchise history.

STEELERS CAREER SACK LEADERS

Rank	Player, Years	Sacks
1.	James Harrison, 2002, 2004-12, 2014-17	80.5
2.	Jason Gildon, 1994-2003	77.0
3.	L.C. Greenwood, 1969-81	73.5
4.	Joe Greene, 1969-81	66.0
5.	Joey Porter, 1999-2006	60.0
6.	Keith Willis, 1982-91	59.0
7.	Cameron Heyward, 2011-20	58.0
	LaMarr Woodley, 2007-13	57.0
9.	Greg Lloyd, 1998-97	53.5
10.	T.J. Watt, 2017-20	49.5

2020 SEASON IN-REVIEW | 61



GAME NOTES

Watt's 49.5 sacks rank third among all defensive players and first among linebackers since the start of the 2017 season.

NFL SACK LEADERS SINCE 2017

Rank	Player, Team	Sacks
1.	Aaron Donald, Los Angeles Rams	57.5
2.	Chandler Jones, Arizona Cardinals	50.0
3.	T.J. Watt, Pittsburgh Steelers	49.5
4.	Cameron Jordan, New Orleans Saints	48.0
5.	Myles Garrett, Cleveland Browns	42.5

NFL LINEBACKER SACK LEADERS SINCE 2017

Rank	Player, Team	Sacks
1.	Chandler Jones, Arizona Cardinals	50.0
2.	T.J. Watt, Pittsburgh Steelers	49.5
3.	Khalil Mack, Oakland Raiders-Chicago Bears	40.5
4.	Za'Darius Smith, Baltimore Ravens-Green Bay Packers	38.0
5.	Justin Houston, Kansas City Chiefs-Indianapolis Colts	37.0

- Watt has recorded 49.5 sacks over his first 62 career regular-season games.
- Watt's 49.5 sacks rank ninth by any player over their first 62 career NFL games (since sacks became official in 1982).

MOST SACKS IN FIRST 62 GAMES SINCE 1982

Rank	Player, Team (Years)	Sacks	
1.	Reggie White, Philadelphia Eagles	74.5	
2.	Derrick Thomas, Kansas City Chiefs	55.0	
3.	J.J. Watt, Houston Texans	53.0	
4.	DeMarcus Ware, Dallas Cowboys	52.5	
5.	Von Miller, Denver Broncos	52.0	
6.	Justin Houston, Kansas City Chiefs	51.5	
7.	Dwight Freeney, Indianapolis Colts	50.5	
8.	Tim Harris, Green Bay Packers	50.0	
9.	T.J. Watt, Pittsburgh Steelers	49.5	
10.	Bruce Smith, Buffalo Bills	49.0	
NFL Ha	NFL Hall of Famer		

- Watt's 49.5 career sacks are the most by a linebacker over his first 62 career regularseason games since Kansas City's Justin Houston (51.5, 2011–14).
- Watt's 49.5 career sacks rank fourth by a linebacker over his first 62 career regularseason games (since sack became official in 1982).
- Watt registered his 30th career sack in his 41st career game, which was the fastest to 30 career sacks in franchise history and 13th-fastest in NFL history.

FEWEST GAMES PLAYED TO 30 CAREER SACKS

Rank	Player, Team (Years)	GP	
1.	Aldon Smith, San Francisco 49ers (2011–12)	27	
2.	Reggie White, Philadelphia Eagles (1985–88)	28	
3.	Derrick Thomas, Kansas City Chiefs (1989–91)	31	
	Shawne Merriman, San Diego Chargers (2005–07)	31	
	Von Miller, Denver Broncos (2011–14)	31	
t13.	T.J. Watt, Pittsburgh Steelers (2017-19)	41	
NFL Ha	NFL Hall of Famer		

Watt collected 34.5 sacks over his first three seasons in the NFL, which is the most by a Steelers player in their first three seasons in the League.

MOST SACKS BY STEELER IN FIRST THREE NFL SEASONS

Rank	Player, Years	Sacks
1.	T.J. Watt, 2017-19	34.5
2.	LaMarr Woodley, 2007-09	29.0
3.	Keith Willis, 1982-84	20.0
4.	Joey Porter, 1999-2001	21.5
5.	Kendrell Bell, 2001-03	18.0

In 2017 and 2018, Watt recorded 20.0 quarterback sacks over his first two seasons in the NFL. He became the ninth linebacker with at least 20.0 sacks in a player's first two campaigns since the statistic became official in 1982.

FITZPATRICK DOES IT AGAIN

- S Minkah Fitzpatrick led the Steelers with 74 tackles, 11 passes defended, four interceptions, one tackle for loss, one forced fumble and one fumble recovery in 2020.
- Fitzpatrick was one of two players in the NFL in 2020 with at least four interceptions, one forced fumble and one fumble recovery.

NFL PLAYERS WITH 4+ INTERCEPTIONS, 1 FORCED FUMBLE, 1 FUMBLE **RECOVERY IN 2020**

Player, Team	Int.	FF	FR
Minkah Fitzpatrick, Pittsburgh Steelers	4	1	1
Marcus Peters, Baltimore Ravens	4	4	2

- Fitzpatrick had five tackles, two interceptions and two passes defended in the 27-3 rout of Jacksonville in Week 11 of 2020.
- Fitzpatrick has two career multi-interception games (2018-20).
- Fitzpatrick's five takeaways (four interceptions, one fumble recovery) in 2020 ranked tied for fourth in the NFI





NFL TAKEAWAY (INT AND FR) LEADERS IN 2020

Rank	Player, Team	Int.	FR	Tot.
1.	J.C. Jackson, New England Patriots	9	2	11
2.	Xavien Howard, Miami Dolphins	10	0	10
3.	Tyrann Mathieu, Kansas City Chiefs	6	0	6
	Marcus Peters, Baltimore Ravens	4	2	6
	Justin Simmons, Denver Broncos	5	1	6
6.	Minkah Fitzpatrick, Pittsburgh Steelers	4	1	5
	Mike Hilton, Pittsburgh Steelers	3	2	5
	Quandre Diggs, Seattle Seahawks	5	0	5
	Troy Hill, L.A. Rams	3	2	5
	Eric Wilson, Minnesota Vikings	3	2	5
	Harrison Smith, Minnesota Vikings	5	0	5
	Tre'Davious White, Buffalo Bills	3	2	5
	Darnell Savage, Green Bay Packers	4	1	5

Fitzpatrick's four interceptions in 2020 ranked tied for seventh in the NFL.

NFL INTERCEPTION LEADERS IN 2020

Rank	Player, Team	INTs
1.	Xavien Howard, Miami Dolphins	10
2.	J.C. Jackson, New England Patriots	9
3.	Tyrann Mathieu, Kansas City Chiefs	6
4.	Quandre Diggs, Seattle Seahawks	5
	Harrison Smith, Minnesota Vikings	5
	Justin Simmons, Denver Broncos	5
7.	Minkah Fitzpatrick, Pittsburgh Steelers	4
	Eight other players	4

- Fitzpatrick intercepted a pass from Jaquars QB Jake Luton at the Steelers' two-yard line and returned it 37 yards to the 39-yard line. Pittsburgh scored a touchdown just six plays later. He recorded his second interception of the day in the fourth quarter when he picked off Luton at the Steelers' 41-yard line.
- Fitzpatrick's has six combined interceptions (four), forced fumbles (one) and fumble recoveries (one) in 2020 and three have come inside the Steelers' red zone.
- Fitzpatrick has nine interceptions, three fumble recoveries and two forced fumbles after being acquired by the Steelers via trade from the Miami Dolphins in Week 3 of 2019.
- Fitzpatrick intercepted a pass from Browns QB Baker Mayfield at the Browns' 33-yard line and returned it for a touchdown that gave the Steelers a 10-0 first-quarter lead in Week 6 of 2020. He registered his fourth career defensive TD and third with the Steelers (two interception returns and one fumble return).
- Fitzpatrick had an interception and fumble recovery in the 24-19 victory at Dallas in
- Fitzpatrick's four defensive TDs are tied with Marcus Peters for the most in the NFL since he entered the League in 2018.

NFL DEFENSIVE TOUCHDOWN LEADERS SINCE 2018

Rank	Player, Team(s)	TDs
1.	Minkah Fitzpatrick, Pittsburgh Steelers	4
	Eddie Jackson, Chicago Bears	4
	Marcus Peters, Baltimore Ravens	4
4.	Jadeveon Clowney, Houston Texans-Seattle Seahawks-Tennessee Titans	3
	Kyle Van Noy, New England Patriots-Miami Dolphins	3
	Deion Jones, Atlanta Falcons	3

Fitzpatrick's nine interceptions rank tied for fourth in the NFL since 2019.

NFL INTERCEPTION LEADERS SINCE 2019

Rank	Player, Team	INTs
1.	J.C. Jackson, New England Patriots	14
2.	Xavien Howard, Miami Dolphins	11
3.	Tyrann Mathieu, Kansas City Chiefs	10
4.	Minkah Fitzpatrick, Miami Dolphins-Pittsburgh Steelers	9
	Tre'Davious White, Buffalo Bills	9
	Justin Simmons, Denver Broncos	9
	Quandre Diggs, Seattle Seahawks	9

Fitzpatrick's 13 total takeaways (interceptions and fumble recoveries) ranks second in the NFL since 2019.

NFL TAKEAWAY (INT AND FR) LEADERS SINCE 2019

Rank	Player, Team	Int.	FR	Tot.
1.	J.C. Jackson, New England Patriots	14	2	16
2.	Minkah Fitzpatrick, Pittsburgh Steelers	9	4	13
3.	Marcus Peters, Baltimore Ravens	9	3	12
4.	Tre'Davious White, Buffalo Bills	9	2	11
	Xavien Howard, Miami Dolphins	11	0	11

Fitzpatrick's 16 combined interceptions (nine), forced fumbles (three) and fumble recoveries (four) rank tied for third in the NFL since 2019.

NFL COMBINED (INT, FF, FR) LEADERS SINCE 2019

Rank	Player, Team	Int.	FF	FR	Tot.
1.	T.J. Watt, Pittsburgh Steelers	3	10	4	17
	Marlon Humphrey, Baltimore Ravens	4	10	3	17
3.	Minkah Fitzpatrick, Pittsburgh Steelers	9	3	4	16
	Marcus Peters, L.A. Rams-Baltimore Ravens	9	4	3	16
	J.C. Jackson, New England Patriots	14	0	2	16



LET MY CAMERON GO

DT Cameron Heyward's 58.0 career quarterback takedowns rank second by a Steelers' defensive lineman since 1982, and seventh by any Steelers defender.

STEELERS DEFENSIVE LINEMAN CAREER SACK LEADERS

Rank	Player, Years	Sacks
1.	Keith Willis, 1982-91	59.0
2.	Cameron Heyward, 2011-20	58.0
3.	Aaron Smith, 1999–2011	44.0
4.	Brett Keisel, 2002-14	30.0
5.	Keith Gary, 1983–88	25.0

STEELERS CAREER SACK LEADERS

Rank	Player, Years	Sacks
1.	James Harrison, 2002, 2004-12, 2014-17	80.5
2.	Jason Gildon, 1994-2003	77.0
3.	L.C. Greenwood, 1969-81	73.5
4.	Joe Greene, 1969-81	66.0
5.	Joey Porter, 1999-2006	60.0
6.	Keith Willis, 1982-91	59.0
7.	Cameron Heyward, 2011-20	58.0
8.	LaMarr Woodley, 2007–13	57.0
9.	Greg Lloyd, 1998-97	53.5
10.	T.J. Watt, 2017-20	49.5

Heyward's 137 tackles rank second in the NFL among defensive lineman since 2019.

NFL TACKLE LEADERS BY DEFENSIVE LINEMAN SINCE 2019

Rank	Player, Team	Tackles
1.	Sam Hubbard, Cincinnati Bengals	138
2.	Cameron Heyward, Pittsburgh Steelers	137
3.	Jonathan Allen, Washington Redskins	131
4.	Sheldon Richardson, Cleveland Browns	126
5.	Grady Jarrett, Atlanta Falcons	121

Heyward's 41 quarterback hits rank tied for seventh among defensive lineman in the NFL since 2019.

NFL QB HITS LEADERS BY DEFENSIVE LINEMAN SINCE 2019

Rank	Player, Team	QB Hits
1.	Joey Bosa, Los Angeles Chargers	58
2.	Carl Lawson, Cincinnati Bengals	54
3.	Aaron Donald, Los Angeles Rams	50
4.	Chris Jones, Kansas City Chiefs	48
5.	Markus Golden, New York Giants	47
6.	Leonard Williams, New York Giants	46
7.	Cameron Heyward, Pittsburgh Steelers	41
	Cameron Jordan, New Orleans Saints	41
9.	DeForest Buckner, Indianapolis Colts	40

Heyward's 13.0 sacks rank fourth among defensive tackles in the NFL since 2019.

NFL SACK LEADERS BY DEFENSIVE TACKLES SINCE 2019

Rank	Player, Team	Sacks
1.	Aaron Donald, Los Angeles Rams	26.0
2.	DeForest Buckner, San Francisco 49ers-Indianapolis Colts	17.0
3.	Chris Jones, Kansas City Chiefs	16.5
4.	Cameron Heyward, Pittsburgh	13.0
5.	Jordan Phillips, Arizona Cardinals-Buffalo Bills	11.5
	Grady Jarrett, Atlanta Falcons	11.5

Heyward's 18 tackles for loss rank fourth among defensive tackles in the NFL since 2019.

NFL TACKLES FOR LOSS LEADERS BY DEFENSIVE TACKLES SINCE 2019

Rank	Player, Team	TFLs
1.	Aaron Donald, Los Angeles Rams	34
2.	Grady Jarrett, Atlanta Falcons	20
3.	DeForest Buckner, San Francisco 49ers-Indianapolis Colts	19
4.	Cameron Heyward, Pittsburgh Steelers	18
5.	Ndamukong Suh, Tampa Bay Buccaneers	16

- Heyward recorded his eighth career game with at least 2.0 sacks against Cincinnati on Sept. 30, 2019.
- The Steelers are now 8-0 when Heyward collects at least 2.0 sacks in a game.
- Heyward (2017, '18 and '19) is the only defensive linemen in franchise history with 8.0 or more sacks in at least three seasons.

STEELERS DEFENSIVE LINEMAN SINGLE-SEASON SACK LEADERS

Rank	Player, Year	Sacks
1.	Keith Willis, 1983	14.0
2.	Cameron Heyward, 2017	12.0
	Keith Willis, 1986	12.0
4.	Cameron Heyward, 2019	9.0
5.	Ray Seals, 1995	8.5
6.	Cameron Heyward, 2018	8.0
	Aaron Smith, 2004	8.0
	Kimo von Oelhoffen, 2003	8.0
	Aaron Smith, 2001	8.0
10.	Cameron Heyward, 2014	7.5
	Keith Gary, 1983	7.5

His 58.0 career sacks rank third among active defensive tackles in the League.

ACTIVE NFL SACK LEADERS BY DEFENSIVE TACKLES

Rank	Player, Years	Sacks
1.	Aaron Donald, St. Louis/L.A. Rams (2014–20)	85.5
2.	Ndamukong Suh, Detroit Lions-Miami Dolphins-St.Louis/L.A. Rams-Tampa Bay Buccaneers (2010-20)	63.5
3.	Cameron Heyward, Pittsburgh Steelers (2011-20)	58.0
4.	Fletcher Cox, Philadelphia Eagles (2012–20)	54.5

www.steelers.com

2020 SEASON IN-REVIEW | 64





- Heyward registered the first interception of his career in Week 1 of 2020 against the Giants (year 10 years, game 135 and start 100). The interception halted a New York drive that opened at its own 9-yard line and marched 87 yards on 19 plays, taking New York down to the Steelers' 4-yard line.
- The Giants 19-play drive was tied for the longest since 1999 that resulted in a turnover. The Saints had a 19-play drive end in a lost fumble in 2018, and the Broncos had a 19play drive end with a fumble in 2002.

HILTON MAGIC

- CB **Mike Hilton** recorded 50 tackles, 41 solo stops, eight tackles for loss, seven passes defended, five guarterback hits, 3.0 sacks, three interceptions, two fumble recoveries and one forced fumble in 2020 (despite missing four games, Week 7–10, due to injury).
- Hilton was the only player in the NFL with at least eight tackles for loss, 3.0 sacks, three interceptions, two fumble recoveries and one forced fumble in 2020.

NFL PLAYERS WITH 3.0 SACKS, 8 TFL, 3+ INTERCEPTIONS, 2 FUMBLE **RECOVERIES, 1 FORCED FUMBLE IN 2020**

Player, Team	SCK	TFL	INT	FF	FR
Mike Hilton, Pittsburgh Steelers	3.0	8	3	1	2

Hilton was the sixth defensive back in the NFL with at least eight tackles for loss, 3.0 sacks, three interceptions, two fumble recoveries and one forced fumble in a season since

NFL DEFENSIVE BACKS WITH 3.0 SACKS, 8 TFL, 3+ INTERCEPTIONS, 2 **FUMBLE RECOVERIES, 1 FORCED FUMBLE SINCE 1999**

Player, Team	SCK	TFL	INT	FF	FR
Mike Hilton, Pittsburgh Steelers (2020)	3.0	8	3	1	2
Harrison Smith, Minnesota Vikings (2018)	3.0	9	3	1	2
Eric Berry, Kansas City Chiefs (2013)	3.5	11	3	1	2
Adrian Wilson, Arizona Cardinals (2006)	5.0	12	4	4	2
Ronde Barber, Tampa Bay Buccaneers (2004)	3.0	8	3	2	2
Donnie Edwards, Kansas City Chiefs (1999)	3.0	8	5	1	2

- Hilton, Carnell Lake (1993, 1997), Rod Woodson (1992, 1994) and Deshea Townsend (2004) are the only defensive backs in franchise history with 3.0 or more sacks and three or more interceptions in a single season since 1982.
- Hilton finished with four tackles (two solo), two passes defensed, one interception and one fumble recovery in Week 16's victory over Indianapolis (28-24).
- Hilton was named AFC Defensive Player of the Week for Week 16 of 2020.
- Hilton recovered a Phillip Rivers' fumble at the Colts' 17-yard line and returned 14 yards (Steelers would score a touchdown).
- Hilton has recovered two fumbles in 2020 and five in his career (2017–20).
- Hilton also intercepted Colts QB Phillip Rivers' in the fourth quarter.
- Hilton finished with five tackles, one TFL, one interception, one passed defensed and one forced fumble in the Week 14 loss at Buffalo.
- Hilton recorded two TFLs in Week 13 against Washington, along with six tackles and a
- Hilton registered eight tackles, one TFL, 1.0 sack and one quarterback hit in the 38-29 victory over Philadelphia in Week 5 of 2020.
- Hilton collected seven tackles, one TFL and one pass defended in the 28-21 victory over Houston in Week 3 of 2020. He added his first interception of the season and fifth of his
- Hilton might have put together his best career game in Week 2's 26-21 victory over Denver in 2020. He collected eight tackles, two quarterback hits, two tackles for loss, 1.0 sack, one pass defended and one forced fumble.

- Hilton once again found his way into an opponent's backfield in the Steelers Week 1 victory over the Giants in 2020. He registered five tackles, two quarterback hits, 1.0 sack, one tackle for loss and one pass defensed.
- Hilton ranks tied for third and tied for fourth, respectively, in sacks (3.0) and tackles for loss (eight) among defensive backs despite missing four games due to injury.

MOST SACKS BY DEFENSIVE BACKS IN 2020

Rank	Player, Team	Sacks
1.	Jamal Adams, Seattle Seahawks	9.5
2.	Donovan Wilson, Dallas Cowboys	3.5
3.	Mike Hilton, Pittsburgh Steelers	3.0
	Antoine Winfield Jr., Tampa Bay Buccaneers	3.0
5.	Marlon Humphrey, Baltimore Ravens	2.5
	DeShon Elliott, Baltimore Ravens	2.5
	Jabrill Peppers, New York Giants	2.5
	Malcolm Jenkins, New Orleans Saints	2.5

MOST TACKLES FOR LOSS BY DEFENSIVE BACKS IN 2020

Rank	Player, Team	TFLs
1.	Jamal Adams, New York Jets-Seattle Seahawks	11
2.	Jordan Whitehead, Tampa Bay Buccaneers	9
	Keanu Neal, Atlanta Falcons	9
4.	Mike Hilton, Pittsburgh Steelers	8
	Jabrill Peppers, New York Giants	8

Hilton has recorded 9.5 sacks over his four-year NFL career. The 9.5 sacks rank tied for second of any defensive back since Hilton entered the League in 2017.

MOST SACKS BY DEFENSIVE BACKS SINCE 2017

Rank	Player, Team	Sacks
1.	Jamal Adams, New York Jets-Seattle Seahawks	21.5
2.	Mike Hilton, Pittsburgh Steelers	9.5
	Logan Ryan, Tennessee Titans-New York Giants	9.5
4.	Desmond King, San Diego/L.A. Chargers-Tennessee Titans	8.5
5.	Vonn Bell, New Orleans Saints-Cincinnati Bengals	7.0
	Jordan Poyer, Buffalo Bills	7.0
	Malcolm Jenkins, Philadelphia Eagles-New Orleans Saints	7.0

Hilton's 30 TFLs ranks second in the NFL among DBs since 2017 (when he entered the League).

MOST TACKLES FOR LOSS BY DEFENSIVE BACKS SINCE 2017

Rank	Player, Team	TFLs
1.	Jamal Adams, Seattle Seahawks	39
2.	Mike Hilton, Pittsburgh Steelers	30
3.	Budda Baker, Arizona Cardinals	25
4.	Malcolm Jenkins, New Orleans Saints	24
5.	Harrison Smith, Minnesota Vikings	22



WILLIAMS ON THE 'D'

- LB **Vince Williams** is no stranger to the Steelers lineup. He has started 69 games over his 121-game, eight-year career with the Steelers. Williams has registered 442 tackles, 48 tackles for loss and 20.5 sacks.
- Williams was remarkable over the first 13 games of 2020 (he missed two games, Week 14 and 15, while on the COVID-19 List).
- Williams registered 69 tackles, including 14 for loss, which ranked tied for fifth in the NFL, 3.0 sacks, four quarterback hits and two fumble recoveries in 2020.
- Williams registered two or more TFLs in each of the first three games of the season, and
- Williams led the Steelers with 10 tackles, two for loss, 1.0 sack and one guarterback hit in the 27-24 victory at Tennessee in Week 7.

HADEN BREAKING IT UP

- CB **Joe Haden** recorded 52 tackles, 12 passes defended, two interceptions and two tackles for loss in 2020.
- Haden intercepted a pass from Robert Griffin III and returned it 14 yards for a touchdown in a 19-14 victory over the Baltimore Ravens in Week 12 of 2020.
- Haden has now registered two career interception returns for touchdowns and one with the Steelers.
- Haden has 10 interceptions since joining the Steelers in 2017.
- Haden recorded four tackles and three passes defended in the 36-10 victory over Cincinnati in Week 10 of 2020.
- Haden's 29 passes defended rank tied for second in the NFL since 2019.

PASSES DEFENDED LEADERS SINCE 2019

Rank	Player, Team	PDs
1.	Carlton Davis, Tampa Bay Buccaneers	37
2.	James Bradberry, New York Giants	30
	Jaire Alexander, Green Bay Packers	30
4.	Joe Haden, Pittsburgh Steelers	29
	Denzel Ward, Cleveland Browns	29

Since entering the NFL in 2010, Haden has recorded 149 career passes defended, which leads the League since 2010 and ranks third overall among active NFL players.

NFL PASSES DEFENSED LEADERS SINCE 2010

Rank	Player, Team(s)	PDs
1.	Joe Haden, Cleveland Browns-Pittsburgh Steelers	149
2.	Jonathan Joseph, Cincinnati Bengals-Houston Texans-Tennessee Titans-Arizona Cardinals	132
3.	Tramon Williams, Green Bay Packers–Cleveland Browns–Arizona Cardinals–Baltimore Ravens	120
4.	Janoris Jenkins, St. Louis Rams-New York Giants-New Orleans Saints	118
5.	Richard Sherman, Seattle Seahawks-San Francisco 49ers	115

ACTIVE NFL PASSES DEFENSED CAREER LEADERS

Rank	Player, Team(s)	PDs
1.	Jonathan Joseph, Cincinnati Bengals-Houston Texans-Tennessee Titans-Arizona Cardinals	200
2.	Tramon Williams, Green Bay Packers-Cleveland Browns-Arizona Cardinals-Baltimore Ravens	153
3.	Joe Haden, Cleveland Browns-Pittsburgh Steelers	149
4.	Janoris Jenkins, New Orleans Saints-New York Giants	118
5.	Richard Sherman, Seattle Seahawks-San Francisco 49ers	115

Since entering the NFL in 2010, Haden has recorded 29 career interceptions, which ranks third among active NFL players.

ACTIVE NFL INTERCEPTION LEADERS SINCE 2010

Rank	Player, Team(s)	INT
1.	Richard Sherman, Seattle Seahawks-San Francisco 49ers	36
2.	Marcus Peters, Kansas City Chiefs-L.A. Rams-Baltimore Ravens	31
3.	Joe Haden, Cleveland Browns-Pittsburgh Steelers	29
4.	Devin McCourty, New England Patriots	28
	Patrick Peterson, Arizona Cardinals	28
	Harrison Smith, Minnesota Vikings	28

Haden's 29 career interceptions ranks fifth among active NFL players.

ACTIVE NFL INTERCEPTION LEADERS

Rank	Player, Team(s)	INT
1.	Richard Sherman, Seattle Seahawks-San Francisco 49ers	36
2.	Tramon Williams, Green Bay Packers-Cleveland Browns-Arizona Cardinals-Baltimore Ravens	34
3.	Jonathan Joseph, Cincinnati Bengals-Houston Texans-Tennessee Titans	32
4.	Marcus Peters, Kansas City Chiefs-L.A. Rams-Baltimore Ravens	31
5.	Joe Haden, Cleveland Browns-Pittsburgh Steelers	29

- Haden has registered at least two passes defended in a single game 37 times in his career.
- Haden has registered at least three passes defended in a single game 15 times in his
- Haden has recorded at least four passes defended in a single game four times in his
- Haden has twice recorded at least five passes defended in a single game in his career.

BOZ FROM 50-PLUS

- K **Chris Boswell** converted four field goals from 50 yards or further in 2017 the most by a Steelers kicker in a single-season.
- Boswell has made 9-of-12 field goal attempts in his NFL career from 50 yards or further, including a 59-yard try in Week 9 of 2020 at AT&T Stadium against Dallas.
- Boswell's 59-yard field goal in Week 9 at Dallas was the longest field goal in franchise history. The previous mark was 55 yards by both Kris Brown (10/14/01 at Kansas City) and Gary Anderson (11/25/84 vs. San Diego).
- Boswell's nine field goals made from 50-plus yards are the most in Steelers history (Gary Anderson and Jeff Reed shared the previous franchise record with eight).





WIZARD OF BOZ

- Since joining the Steelers in 2015, K Chris Boswell 146-of-166 field goal attempts (88.0%), including 50-of-62 (80.6%) between 40-49 yards.
- Boswell made a franchise record 25 consecutive field goals, which was the longest active streak in the NFL when it ended in Week 11 of 2020 at Jacksonville.

MOST CONSECUTIVE FIELD GOALS IN STEELERS HISTORY

Rank	Kicker, Years	Consecutive FGs
1.	Chris Boswell, 2019-20	25
2.	Shaun Suisham, 2013-14	24
3.	Jeff Reed, 2004-05	22
4.	Gary Anderson, 1994	19
	Jeff Reed, 2007-08	19
6.	Gary Anderson, 1985	18
7.	Norm Johnson, 1997	17
	Chris Boswell, 2016-17	17
9.	Shaun Suisham, 2012-13	16
	Chris Boswell, 2017	16

Boswell ranks third in field goal percentage (88.0%) among all NFL kickers with at least 160 field goal attempts since 2015.

FIELD GOAL PERCENTAGE LEADERS SINCE 2015 (MIN. 160 ATTEMPTS)

Rank	Kicker, Teams	M-A	FG%
1.	Justin Tucker, Baltimore Ravens	194-213	91.1
2.	Robbie Gould, Chicago Bears-N.Y. Giants-S.F. 49ers	157-178	88.2
3.	Chris Boswell, Pittsburgh Steelers	146-166	88.0
4.	Jason Myers, Jacksonville Jaguars-N.Y. Jets-Seattle Seahawks	144-167	86.2
5.	Stephen Gostkowski, Tennessee Titans-New England Patriots	149-174	85.6

- Boswell has connected on 48-of-51 field goal attempts (94.1%), including 16-of-18 (88.9%) between 40-49 yards since 2019.
- Boswell ranks first in field goal percentage (94.1%) among all NFL kickers with at least 50 field goal attempts since 2019.

FIELD GOAL PERCENTAGE LEADERS SINCE 2019 (MIN. 50 ATTEMPTS)

Rank	Kicker, Years	FGM-FGA	FG%
1.	Chris Boswell, Pittsburgh Steelers	48-51	94.1
2.	Justin Tucker, Baltimore Ravens	54-58	93.1
3.	Younghoe Koo, Atlanta Falcons	60-65	92.3
4.	Harrison Butker, Kansas City Chiefs	59-65	90.8
5.	Jason Myers, Seattle Seahawks	47-52	90.4

Boswell's 88.0 field goal percent ranks first in Steelers history among kickers with at least 100 field goal attempts.

STEELERS ALL-TIME FIELD GOAL PERCENTAGE LEADERS (MIN. 100 ATTEMPTS)

Rank	Kicker, Years	FGM-FGA	FG%
1.	Chris Boswell, 2015-current	146-166	88.0
2.	Shaun Suisham, 2010-14	124-141	87.9
3.	Norm Johnson, 1995–98	105-127	82.7
4.	Jeff Reed, 2002-10	204-249	81.9
5.	Gary Anderson, 1982–94	309-395	78.2

Boswell became the sixth player in team history with at least 100 field goals made in Week 2 of 2019.

STEELERS ALL-TIME FIELD GOALS MADE LEADERS

Rank	Kicker, Years	FGM
1.	Gary Anderson, 1982–94	309
2.	Jeff Reed, 2002-10	204
3.	Chris Boswell, 2015-current	146
	Roy Gerela, 1971-78	146
5.	Shaun Suisham, 2010-14	124

- Boswell has registered 23 career games with three or more field goals made.
- Boswell has made all 31 of his field-goal attempts in his regular-season career against
- Boswell has connected on four or more field goals in a single game 10 times in his career.

POSTSEASON BOZ IS A PERFECT BOZ

- Since joining the Steelers in 2015, K Chris Boswell has made 16 postseason field goals, which ranks tied for first in franchise history (Jeff Reed, 16).
- With a 49-yard field goal vs. Cleveland in the Wild Card round, Boswell extended his NFL playoff record for consecutive field goals made to begin a postseason career to 16.
- Boswell has scored 61 career postseason points, which ranks sixth in franchise history (moved past Hines Ward, 60).

POSTSEASON FIELD GOAL PERCENTAGE LEADERS (MIN. 15 ATTEMPTS)

Rank	Kicker, Teams	M-A	FG%
1.	Chris Boswell, Pittsburgh Steelers	16-16	1.000
	Robbie Gould, Chicago Bears-N.Y. Giants-S.F. 49ers	15-15	1.000
3.	Stephen Hauschka, Baltimore Ravens-Seattle Seahawks-Buffalo Bills	24-25	96.0
4.	Matt Bryant, N.Y. Giants-Tampa Bay Buccaneers-Atlanta Falcons	14-15	93.3
5.	John Kasay, Carolina Panthers-New Orleans Saints	23-25	92.0





RAY-RAY A GO-GO ON SPECIAL TEAMS

- WR **Ray-Ray McCloud** signed with the Steelers as a free agent on Aug. 21.
- McCloud played six games for the Carolina in 2019 where he returned eight kickoffs for 174 yards and 10 punts for 82 yards.
- As a rookie in 2018, McCloud played in 10 games with Buffalo and caught five passes for 36 yards.
- McCloud was originally drafted by the Bills in the sixth round of the 2018 NFL Draft out of Clemson, where he played for three seasons (2015–17) and was named second team All-American as a punt returner in '17.
- McCloud not only ranked fourth in the NFL in punt return average (10.3) but also ranked eighth in the League in kickoff return average (23.1).

NFL PUNT RETURN LEADERS IN 2020

Rank	Player, Team	NoYards	Avg.
1.	Gunner Olszewski, New England Patriots	20-346	17.3
2.	Hunter Renfro, Las Vegas Raiders	23-265	11.5
3.	Jakeem Grant, Miami Dolphins	29-330	11.4
4.	Ray-Ray McCloud, Pittsburgh Steelers	29-298	10.3
5.	Alex Erickson, Cincinnati Bengals	23-232	10.1
6.	Nyheim Hines, Indianapolis Colts	30-300	10.0
7.	Andre Roberts, Buffalo Bills	29-286	9.9
8.	Kalif Raymond, Tennessee Titans	23-208	9.0
9.	James Proche, Baltimore Ravens	23-198	8.6
10.	Nsimba Webster, Los Angeles Rams	25-185	7.4

NFL KICK RETURN LEADERS IN 2020

Rank	Player, Team	NoYards	Avg.
1.	Andre Roberts, Buffalo Bills	32-961	30.0
2.	Cordarrelle Patterson, Chicago Bears	35-1017	29.1
3.	Isaiah Rodgers, Indianapolis Colts	24-692	28.8
4.	Jamal Agnew, Detroit Lions	28-783	28.0
5.	Devin Duvernay, Baltimore Ravens	21-578	27.5
6.	Brandon Wilson, Cincinnati Bengals	24-629	26.2
7.	Tony Pollard, Dallas Cowboys	32-766	23.9
8.	Ray-Ray McCloud, Pittsburgh Steelers	28-646	23.1
9.	Dion Lewis, New York Giants	24-538	22.4
10.	Danny Johnson, Washington Football Team	26-573	22.0

www.steelers.com





Pittsburgh 26 **New York Giants 16**

SEPTEMBER 14, 2020 ///METLIFE STADIUM (0)



EAST RUTHERFORD, N.J. – There was one overriding reason QB **Ben Roethlisberger** worked so hard to return from a major elbow injury.

His team.

Roethlisberger, who missed the final 14 games last season after elbow surgery, threw for three scores and the Steelers beat the New York Giants 26-16 at an empty and eerie MetLife Stadium. He also got all the help he could ask for from his defense and backup RB Bennie Snell.

A key part of it, along with several defensive plays and Snell's 113 yards on 19 carries -- his first 100-yard performance in his second NFL season.

The defense, while not quite on the level of the famed Steel Curtain, was stingy and physical. It held Saquon Barkley to 6 yards on 15 carries, swarming in the backfield nearly all night.

Three Steelers stars got them their first touchdown. All-Pro LB **T.J. Watt** made a clever interception at the New York 36. Roethlisberger beat a blitz with a perfect throw to WR JuJu Smith-Schuster for a 10-yard second-quarter score K Chris Roswell's extra point bit the upright leaving them behind 10-9

10-yard second-quarter score. A Chris Dosweii s extra point filt the upright, leaving them benind 10-9.					
INDIVIDUAL STATISTICS					
RUSHING	Steelers – B.Snell 19-113; J.Conner 6-9; B.Roethlisberger 3-9, C.Claypool 1-8, J.Samuels 1-2. Giants – D.Jones 4-22, S.Barkley 15-6, D.Lewis 1-1.				
PASSING	Steelers – B.Roethlisberger 21-32-0, 229, 3 TD. Giants – D.Jones 26-41-2, 279, 2 TD.				
RECEIVING	Steelers – J.Smith-Schuster 6-69, 2 TD, D.Johnson 6-57, C.Claypool 2-39, J.Washington 2-34, 1 TD, J.Conner 2-8, E.Ebron 1-18, V.McDonald 1-3, J.Samuels 1-1 Giants – D. Slayton 6-102, 2 TD, S. Barkley 6-60, S. Shepard 6-47, C. Board				

2-17, K.Smith 2-17, E.Engram 2-9, W.Gallman 1-14, L.Toilolo 1-13.

They got the lead with 7 seconds remaining in the half as Roethlisberger connected with WR James **Washington**, who dived into the end zone for a 13-yard score. Boswell made the PAT this time, and added a 36-yard field goal early in the final quarter. That came following the night's biggest play.

Even though the Pittsburgh defense broke down as the Giants marched 87 yards on 19 plays in the third quarter, it still came up with a huge stop. LB **Bud Dupree** pressured quarterback Daniel Jones as he rolled left from the 4 and deflected his pass. DT **Cam Heyward** practically made a fair catch in the end zone for the interception.

Roethlisberger then took Pittsburgh 62 yards for the field goal and a 19-10 lead. He hit Smith-Schuster again for a 10-yard touchdown and a 26-10 lead before New York got a late TD.

Roethlisberger finished 21 of 32 for 229 yards has now thrown for 366 touchdowns, a franchise record, tying Eli Manning for the eighth most in NFL history.

GAME SUMMAR	Y					
	1	2	3	4	F	
STEELERS (1-0)	3	13	0	10	26	
Giants (0-1)	3	7	0	6	16	

TEAM Q TIME	PLAY	DRIVE	SCORE
Giants 1 10:34	G.Gano 21 yd. Field Goal	4-1, 0:50	0-3
Steelers 1 0:49	C.Boswell 41 yd. Field Goal	13-59, 6:11	3-3
Giants 2 13:45	D.Slayton 41 yd. pass from D.Jones (G.Gano kick)	6-75, 2:04	3-10
Steelers 2 9:01	J.Smith-Schuster 10 yd. pass from B.Roethlisberger (kick failed)	6-36, 3:34	9-10
Steelers 2 0:07	J.Washington 13 yd. pass from B.Roethlisberger (C.Boswell kick)	8-78, 1:25	16-10
Steelers 4 14:19	C.Boswell 36 yd. Field Goal	9-62, 3:58	19-10
Steelers 4 5:23	J.Smith-Schuster 8 yd. pass from B.Roethlisberger (C.Boswell kick	k)11-75, 7:00	26-10
Giants 4 1:52	D.Slayton 7 yd. pass from D.Jones (pass failed)	13-75, 3:31	26-16

TEAM STATISTICS					STEELERS S	TARTE	RS		GIANTS STARTERS					
	Steelers	Giants	0ffen	se		Defen	se		Offen	se		Defen	se	
1st Downs	19	20	WR	18	D.Johnson	DT	97	C. Heyward	WR	87	S.Shepard	SLB	59	L.Carter
3rd Downs	8-15	8-15 (53.3%)	LT	78	A.Villanueva	NT	94	T.Alualu	TE	88	E.Engram	CB	30	D.Holmes
	(53.3%)		LG	71	M.Feiler	DE	91	S.Tuitt	RT	75	C.Fleming	MLB	54	B.Martinez
4th Downs	1-1 (100%)	1-1 (100%)	C	53	M.Pouncey	LOLB	90	T. Watt	RG	70	K.Zeitler	NT	94	D.Tomlinson
Total Net Yards	349	291	RG	61	S.Wisniewski	LILB	55	D.Bush	C	65	N.Gates	WILL	52	D.Downs
Plays-Avg.	64-5.5	64-4.5	RT	72	Z.Banner	RILB	98	V.Williams	LG	71	W.Hernandez	DT	99	L.Williams
Rushing Yards	141	29	TE	89	V. McDonald	ROLB	48	B.Dupree	LT	78	A.Thomas	OLB	53	0.Ximines
Rush AttAvg.	30-4.7	20-1.5	RB	30	J. Conner	LCB	23	J.Haden	RB	26	S.Barkley	LCB	24	J.Bradberry
Net Passing	208	262	WR	13	J. Washington	FS	39	M.Fitzpatrick	WR	82	K.Smith	FS	21	J.Peppers
AttCompInt.	32-21-0	41-26-2	QB	7	B.Roethlisberger	SS	34	T. Edmunds	TE	85	L.Toilolo	FS	20	J.Love
Sacks By	2-21	3-17	WR	19	J.Smith-Schuster	RCB	22	S.Nelson	QB	8	D.Jones	RCB	25	C.Ballentine
Punts-Avg.	4-45.8	5-38.6												
Penalties	3-21	4-25												
Fumbles-Lost	3-1	0-0												
Time of Poss.	31:44	28:16												

www.steelers.com





Denver 21 Pittsburgh 26



PITTSBURGH – They started strong but in the end they were hanging on.

All the twists and turns made the Steelers' 26-21 victory over Denver this afternoon at Heinz Field less than aesthetically pleasing, but the final result sure beat the alternative.

"We were far from perfect," head coach **Mike Tomlin** assessed. "We gotta get better. We're thankful to win in spite of it.

The biggest play was made by SS **Terrell Edmunds**.

Edmunds' sack of Broncos backup quarterback Jeff Driskel on fourth-and-2 from the Steelers' 15-yard line with 1:51 left in the fourth quarter ended what turned out to be Denver's final possession.

The Broncos had driven from their 18 to the Steelers 15 but couldn't finish what could have been a game-stealing march.

RB **James Conner's** subsequent 59-yard burst allowed the Steelers to run out the clock.

A fumble by RB **Benny Snell** immediately after the Steelers' punt-return team had registered a safety opened the door for the Broncos to get back in the game.

Denver eventually turned that into a 16-yard touchdown pass from Driskell to running back Melvin Gordon that brought the Broncos to within 26-21.

QB **Ben Roethlisberger** finished 29-for-41 passing for 311 yards and two touchdowns, but he was also intercepted once (the Broncos turned that turnover into a field goal and a 17-6 third-quarter deficit) and directed an offense that converted just two of 12 third downs.

"I didn't play well and that's on me," he said.

In the early stages it was the Steelers' defense generating the turnovers and the Steelers' offense taking advantage.

The tone was set on Denver's second possession, when Steelers outside LB **Bud Dupree** sacked guarterback Drew Lock and forced a fumble that was recovered by CB **Mike Hilton** and returned 8 yards to the Steelers' 41.

Denver lost Lock (shoulder) for the remainder of the afternoon on the play, the first of five sacks registered by the Steelers in the first half.

The Steelers' offense responded with a nine-play, 59-yard drive in 3:19 for a 7-0 lead.

CB Joe Haden's interception of a Driskel pass that deflected off the hands of wide receiver Courtland Sutton and 24-yard return set the Steelers up at the Denver 11 with 1:58 left in the second guarter. But this time Conner lost 1 yard on third-and-1 from the Broncos' 2 and the Steelers settled for K Chris **Boswell's** 21-yard field goal and a 17-3 lead.

In between, the Steelers sprinkled in some spectacular via an 84-yard connection from Roethlisberger to rookie second-round WR Chase Claypool. Roethlisberger let it fly on first-and-10 from the Steelers' 16 and Claypool hauled the ball in over rookie third-round cornerback Michael Ojemudia, managed to navigate the sideline after coming down with it and sprinted the final 47 yards into the end zone. Boswell's extra point gave the Steelers a 14-3 lead with 6:23 left in the half.

A 36-yard punt by P **Dustin Colquitt** and 9-yard return by Diontae Spencer started a Broncos' possession at the Steelers' 36 at the start of the second. Kicker Brandon McManus' 49-yard field goal drew Denver to within 7-3 five plays later.

And a stop by the Denver defense on fourth-and-2 from the Broncos' 35 (Roethlisberger threw incomplete for TE **Eric Ebron**) turned into a six-play, 65-yard drive that ended with a 20-yard touchdown pass to tight end Noah Fant and a two-point conversion to Fant that sliced the Steelers' lead to 17-14 with 1:07 left in the third.

The Steelers countered with a 28-yard touchdown pass from Roethlisberger to WR **Diontae Johnson**, and with a safety when Broncos punter Sam Martin fumbled a snap and the ball was eventually knocked out of the back of the end zone.

Roethlisberger broke a tie with Eli Manning and assumed sole possession of eighth place on the NFL's all-time touchdown passes list at 368.

His 311 passing yards moved him ahead of Manning and into seventh place all-time with 57,085.

INDIVIDUAL STATISTICS									
RUSHING	Steelers – J. Conner 16-106, 1 TD; B. Snell 3-5; B.Roethlisberger 3-(-2) Broncos – M. Gordon 19-70; R.Freeman 3-20, K. Hamler 1-9; J. Driskel 2-5; S. Martin 1-0.								
PASSING	Steelers – B.Roethlisberger 21-32-0, 229, 3 TD Broncos – D. Lock 1-5, 20; J. Driskel 18-34, 256 2 TD, 1 INT								
RECEIVING	Steelers – D.Johnson 8-92, 1 TDs; J. Smith-Schuster 7-48; C Claypool 3-88, 1 TD; E. Ebron 3-43; J. Washington 3-22; J. Conner 2-15; J. Samuels 1-4; V. McDonald 1-3; B. Snell 1-(-4). Broncos – J. Jeudy 4-62; N. Fant 4-57, 1 TD; C. Sutton 3-66; K. Hamler 3-48; T. Patrick 2-24; M. Gordon 2-14, 1 TD; D. Hamilton 1-5.								

GAME SUMMA	RY					
	1	2	3	4	F	
Broncos (0-2)	0	3	11	7	21	
Steelers (2-0)	7	10	0	9	26	

TEAM	Q	TIME	PLAY	DRIVE	SCORE
Steelers	1	4:23	J.Conner 2 yd. run (C.Boswell kick)	9-59, 3:19	0-7
Broncos	2	12:07	B.McManus 49 yd. Field Goal	5-5, 2:53	3-7
Steelers	2	6:23	C.Claypool 84 yd. pass from B.Roethlisberger (C.Boswell kick)	1-84, 0:11	3-14
Steelers	2	0:39	C.Boswell 21 yd. Field Goal	4-8, 1:19	3-17
Broncos	3	8:00	B.McManus 28 yd. Field Goal	10-31, 3:50	6-17
Broncos	3	1:07	N.Fant 20 yd. pass from J.Driskel (J.Driskel-N.Fant pass)	6-65, 2:47	14-17
Steelers	4	11:26	D.Johnson 28 yd. pass from B.Roethlisberger (C.Boswell kick)	9-75, 4:41	14-24
Steelers	4	10:01	S.Martin tackled in end zone by D.Watt for a Safety		14-26
Broncos	4	7:43	M.Gordon 16 yd. pass from J.Driskel (B.McManus kick)	6-54, 1:58	21-26

TEAM STAT	ISTICS		STEELERS STARTERS							BRONCOS STARTERS					
	Steelers	Broncos	Offen:	se	·	Defen	se		Offen:		Defen	se			
1st Downs	19	23	WR	18	D.Johnson	DT	97	C. Heyward	WR	14	C. Sutton	DE	96	S. Harris	
3rd Downs	2-12 (17%)	5-15 (33%)	LT	78	A.Villanueva	DB	28	M. Hilton	TE	87	N. Fant	NT	98	M. Purcell	
4th Downs	0-2 (0%)	1-2 (50%)	LG	71	M.Feiler	DE	91	S.Tuitt	LT	72	G. Bolles	DE	99	J. Casey	
Total Net Yards	410	319	(53	M.Pouncey	LOLB	90	T. Watt	LG	66	D. Risner	SLB	97	J. Attaochu	
Plays-Avg.	64-6.4	72-4.4	RG	61	S.Wisniewski	LILB	55	D.Bush	C	79	L. Cushenberry	WLB	55	B. Chubb	
Rushing Yards	109	104	RT	76	C. Okorafor	RILB	98	V.Williams	RG	61	G. Glasgow	ILB	45	A. Johnson	
Rush AttAvg.	22-5	26-4	TE	85	E. Ebron	ROLB	48	B.Dupree	RT	68	E. Wilkinson	ILB	47	J. Jewell	
Net Passing	301	215	RB	30	J. Conner	LCB	23	J.Haden	RB	25	M. Gordon	RCB	29	B. Callahan	
AttCompInt.	41-29-1	39-19-1	TE	89	V. McDonald	FS	39	M.Fitzpatrick	WR	10	J. Jeudy	SS	22	K. Jackson	
Sacks By	1-10	7-61	QB	7	B.Roethlisberger	SS	34	T. Edmunds	WR	81	T. Patrick	FS	31	J. Simmons	
Punts-Avg.	5-34.8	4-36.0	WR	19	J.Smith-Schuster	RCB	22	S.Nelson	QB	3	D. Lock	LCB	23	M. Ojemudia	
Penalties	10-89	4-30													
Fumbles-Lost	2-1	2-1													
Time of Poss.	29:29	30:31													







Houston 21 Pittsburgh 28

SEPTEMBER 27. 2020 ///HEINZ FIELD (0)



PITTSBURGH – QB **Ben Roethlisberger's** record-setting afternoon turned into a first-half shootout with Houston.

Roethlisberger appeared in his 221st regular-season game, which broke a tie with Hall-of-Fame center Mike Webster and elevated Roethlisberger into sole possession of first place on the Steelers' all-time list.

The Steelers made it an occasion to celebrate with a 28-21 victory over the Texans.

The Steelers improved to 3-0.

What had been a back-and-forth exhibit of offense in the first two quarters turned into a slug-fest in the second half.

Trailing 21-20 in the fourth quarter, Roethlisberger directed a 12-play, 79-yard drive in 7:03 that ended on a 12-yard burst for a touchdown by RB **James Conner** and a pass for a two-point conversion from Roethlisberger to WR **JuJu Smith-Schuster** and a 28-21 Steelers' lead with 6:24 left in regulation.

The Texans failed to manage a first down on their next possession and punted, and the Steelers exhausted the final 4:47 left on the clock.

Houston had put up 21 points and gained 209 total net yards in the first half.

The Steelers' defense pitched a second-half shutout while limiting the Texans to 51 total net yards and two first downs, and coming up with the game's only turnover, an interception by nickel CB Mike **Hilton** that set the table for what became the game-winning drive.

"They had a really good plan," Steelers head coach **Mike Tomlin** said of the Texans. "It took us a while to get adjusted to it. It took us a while to find our rhythm."

INDIVIDUAL STATISTICS									
RUSHING	Steelers – J.Conner 18-109, 1TD; A.McFarland 6-42; B.Snell 7-11; D.Johnson 1-9; J.Samuels 1-1; B.Roethlisberger 5-(-3). Texans – D.Johnson 13-23; D.Watson 1-1; C.Prosise 1-1.								
PASSING	Steelers – B.Roethlisberger 23–36, 237, 2TD Texans – D.Watson 19-27, 264, 2TD								
RECEIVING	Steelers – E.Ebron 5-52, 1 TD; J.Washington 5-36; J.Smith-Schuster 4-43, 1 TD; J.Conner 4-40; V.McDonald 3-35; C.Claypool 1-24; A.McFarland 1-7. Texans – R.Cobb 4-95, 1 TD; W.Fuller 4-54, 1 TD; K.Stills 3-35; B.Cooks 3-23; J.Akins 2-28; D.Johnson 2-23; C.Gillaspia 1-6.								

The Steelers had closed to within 21-20 on a 26-yard field goal from K Chris Boswell with 9:54 left in the third quarter. Their 12-play, 62-yard drive in 5:06 required a pair of fourth-down conversions, one a 2-yard effort by Conner to the Houston 48-yard line and one on a 29-yard pass interference penalty on a deep ball to WR Chase Claypool that set the Steelers up at the Texans' 10.

The drive that closed out the game included a 7-yard pass from Roethlisberger to WR **James Wash**ington on fourth-and-1 from the Houston 35 with 3:11 left in the fourth

The Steelers responded to an early 14-3 deficit with consecutive touchdown drives for a 17-14 advantage. Roethlisberger found TE **Eric Ebron** with a back shoulder-fade on third-and-goal from the Houston 10 with 5:05 left in the second quarter. Boswell's extra point brought the Steelers to within 14-10.

The Steelers got the ball back 2:38 before the break and turned the possession into a seven-play, 63-yard march for a touchdown in 1:24. Smith-Schuster ran through the Houston secondary uncovered and walked into the end zone on a drive-capping, 26-yard catch-and-run touchdown. Boswell's PAT made in 17-14 Steelers with 1:14 remaining in the second.

It took the Texans just 50 seconds to re-take the lead.

A five-play, 75-yard drive ended with a 14-yard fade from guarterback Deshaun Watson to wide receiver Will Fuller over CB **Steven Nelson** in the back of the end zone. Ka'imi Fairbairn's extra point gave Houston a 21-17 lead with 24 seconds left before halftime.

GAME SUMMA	RY				
	1	2	3	4	F
Texans (0-3)	7	14	0	0	21
Steelers (3-0)	3	14	3	8	28

TEAM	Q	TIME	PLAY	DRIVE	SCORE
Steelers	1	8:55	C.Boswell 33 yd. Field Goal	11-63, 5:11	0-3
Texans	1	6:01	R.Cobb 28 yd. pass from D.Watson (K.Fairbairn kick)	7-74, 2:54	7-3
Texans	2	11:32	D.Johnson 2 yd. run (K.Fairbairn kick)	9-54, 3:58	14-3
Steelers	2	5:05	E.Ebron 10 yd. pass from B.Roethlisberger (C.Boswell kick)	12-75, 6:27	14-10
Steelers	2	1:14	J.Smith-Schuster 26 yd. pass from B.Roethlisberger (C.Boswell kick)	7-63, 1:24	14-17
Texans	2	0:24	W.Fuller 14 yd. pass from D.Watson (K.Fairbairn kick)	5-75, 0:50	21-17
Steelers	3	9:54	C.Boswell 26 yd. Field Goal	12-62, 5:06	21-20
Steelers	4	6:24	J.Conner 12 yd. run (B.Roethlisberger-J.Smith-Schuster pass)	12-79, 7:03	21-28

TEAM STATISTICS					STEELERS S	TARTE	RS			TEXANS STARTERS						
	Steelers	Texans	Offen	se	_	Defen	se		Offen	se		Defe	nse			
1st Downs	25	13	WR	18	D.Johnson	DT	97	C. Heyward	WR	18	R. Cobb	DE	99	J.J. Watt		
3rd Downs	8-18 (44%)	5-12 (42%)	LT	78	A.Villanueva	DB	28	M. Hilton	TE	87	D. Fells	DT	92	B. Dunn		
4th Downs	2-2 (100%)	0-0 (0%)	LG	71	M.Feiler	DE	91	S.Tuitt	LT	78	L. Tunsil	DT	96	P. Hall		
Total Net Yards	367	260	C	53	M.Pouncey	LOLB	90	T. Watt	LG	74	M. Scharping	LB	59	W. Mercilus		
Plays-Avg.	76-5.1	47-260	RG	61	S.Wisniewski	LILB	55	D.Bush	C	66	N. Martin	LB	41	Z. Cunningham		
Rushing Yards	169	29	RT	76	C. Okorafor	RILB	98	V.Williams	RG	73	Z. Fulton	LB	55	B. McKinney		
Rush AttAvg.	38/4.4	15-1.9	TE	85	E. Ebron	ROLB	48	B.Dupree	RT	71	T. Howard	DB	33	A. Moore		
Net Passing	218	231	RB	30	J. Conner	LCB	23	J.Haden	RB	31	D. Johnson	CB	21	B. Roby		
AttCompInt.	36-23-0	27-19-1	TE	89	V. McDonald	FS	39	M.Fitzpatrick	WR	15	W. Fuller	S	23	E. Murray		
Sacks By	2-19	5-33	QB	7	B.Roethlisberger	SS	34	T. Edmunds	WR	13	B. Cooks	S	20	Ju. Reid		
Punts-Avg.	4-40.0	6-44.3	WR	19	J.Smith-Schuster	RCB	22	S.Nelson	QB	4	D. Watson	CB	26	V. Hargreaves		
Penalties	2-14	4-49														
Fumbles-Lost	0-0	0-0														
Time of Poss.	36:51	23:09														





Philadelphia 29 Pittsburgh 38

OCTOBER 11, 2020 ///HEINZ FIELD (4,708)



PITTSBURGH – Rookie WR Chase Claypool, a native of Abbotsford, British Columbia, rushed for one touchdown and caught passes for three more scores and the Steelers broke open what had been a tight game at halftime and then hung on and outlasted the Eagles, 38-29, on Sunday afternoon at Heinz Field. Claypool tied a Steelers record for most touchdowns scored in a game with the four, and most points scored in a game with 24 (tying records set by Roy Jefferson, 1968, and Ray Mathews, 1954)

The Steelers improved to 4–0 for the first time since 1979 and for the fourth time in franchise history (1978, 1973).

The Eagles fell to 1-3-1.

Philadelphia trailed 31-29 and had a chance to grab a late lead but a 57-yard field goal attempt by kicker Jake Elliott missed wide right with 3:18 left in regulation.

The Steelers countered with a 35-yard touchdown pass from QB **Ben Roethlisberger** to Claypool with 2:59 left in the fourth quarter. Claypool's fourth touchdown of the day and K Chris Boswell's extra point turned the two-point lead into a nine-point advantage at 38-29.

Claypool finished with seven catches for 110 yards and three touchdowns, and three carries for 6 yards and a score. Claypool became the fourth rookie since the 1970 AFL-NFL merger with two receiving touchdowns and one rushing touchdown in the same game.

An announced crowd of 4,708 attended the first game fans were permitted to attend amid the pandemic. The Steelers lost G David DeCastro (abdomen) for the game after their initial touchdown drive. DeCastro was replaced by rookie G Kevin Dotson.

WR **Diontae Johnson** went down and stayed down (back) after a 5-yard punt return at the end of Philadelphia's second possession and did not return.

C Maurkice Pouncey (foot) left for the locker room at the two-minute warning. Pouncey was replaced at center on the Steelers' game-ending possession by C J.C. Hassenauer.

TD; C. Wentz 4-11; B. Scott 1-3. PASSING Steelers - B.Roethlisberger 27-34-0, 239, 3 TD	INDIVIDUAL STATISTICS									
Eagles — C. Wentz 20-35-2, 258, 2TD Steelers — C. Claypool 7-110 3 TD; E. Ebron 5-43; J. Smith-Schuster 4-28; J. Washington 3-25; J. Conner 3-19; R. McCloud 3-12; V. McDonald 1-4; D. Johnson 1-(-2). Eagles — T. Fulgham 10-152, TD; G. Ward 4-26, TD; M. Sanders 2-19; J.	RUSHING	3-6; C.Claypool 3-6, TD; B. Roethllisberger 2- (-2). Eagles – M. Sanders 11-80, 2								
Washington 3-25; J. Conner 3-19; R. McCloud 3-12; V. McDonald 1-4; D. Johnson 1-(-2). Eagles – T. Fulgham 10-152, TD; G. Ward 4-26, TD; M. Sanders 2-19; J.	PASSING	3								
Hightower 2-18; J. Arcega-Whitside 1-37; R. Rodgers 1-18; Z. Ertz 1-6.	RECEIVING	Washington 3-25; J. Conner 3-19; R. McCloud 3-12; V. McDonald 1-4; D. Johnson								

Eagles (1-	3-1)	7	7	8	7	29			
STEELERS	(4-0)	7	10	14	7	38			
TEAM Q	TIME	PLAY						DRIVE	SCORE
		C.Claypool 2 y	d. run (C.	Boswell ki	ick)			(14-62, 7:07)	0-7
Eagles 1	0:07	M.Sanders 74	yd. run (.	J.Elliott kid	:k)			(3-75, 0:57)	7-7
Steelers 2	11:49	C.Claypool 32	yd. pass t	from B.Roe	ethlisberg	er (C.Boswell	kick)	(7-75, 3:18)	7-14
Eagles 2	6:17	M.Sanders 1 y	d. run (J.	Elliott kick)			(10-76, 5:32)	14-14
Ct 1 2	1.77	C D	l. Etalala	C I				(0 52 420)	1 4 17

Steelers 1 1:04	C.Claypool 2 yd. run (C.Boswell kick)	(14-62, 7:07)	0-7
Eagles 1 0:07	M.Sanders 74 yd. run (J.Elliott kick)	(3-75, 0:57)	7-7
Steelers 2 11:49	C.Claypool 32 yd. pass from B.Roethlisberger (C.Boswell kick)	(7-75, 3:18)	7-14
Eagles 2 6:17	M.Sanders 1 yd. run (J.Elliott kick)	(10-76, 5:32)	14-14
Steelers 2 1:57	C.Boswell 41 yd. Field Goal	(8-52, 4:20)	14-17
Steelers 3 13:01	C.Claypool 5 yd. pass from B.Roethlisberger (C.Boswell kick)	(6-75, 1:59)	14-24
Steelers 3 10:32	J.Conner 1 yd. run (C.Boswell kick)	(4-23, 2:12)	14-31
Eagles 3 5:58	G.Ward 8 yd. pass from C.Wentz (C.Wentz-J.Hightower pass)	(7-75, 4:34)	22-31
Eagles 4 11:27	T.Fulgham 4 yd. pass from C.Wentz (J.Elliott kick)	(10-80, 5:27)	29-31
Steelers 4 2:59	C.Clavpool 35 vd. pass from B. Roethlisberger (C. Boswell kick)	(4-53, 0:19)	29-38

TEAM STAT		STEELERS STARTERS						EAGLES STARTERS						
	Steelers	Eagles	Offense		Defense				Offen	Offense		Defense		
1st Downs	25	20	WR	18	D.Johnson	DT	97	C.Heyward	WR	13	T.Fulgham	DT	93	J.Hargrave
3rd Downs	11-15	10-14	LT	78	A.Villanueva	NT	94	T. Alualu	LT	68	J.Mailata	DE	96	D.Barnett
4th Downs	367	336	LG	71	M.Feiler	DE	91	S.Tuitt	RG	69	M.Pryor	DT	91	F.Cox
Total Net Yards	67	57	C	53	M.Pouncey	LOLB	90	T.Watt	C	62	J.Kelce	DE	55	B.Graham
Plays-Avg.	5.5	5.9	RG	66	D.DeCastro	LILB	55	D.Bush	LG	67	N.Herbig	OLB	47	N.Gerry
Rushing Yards	136	94	RT	76	C.Okorafor	RILB	98	V. Williams	RT	65	L.Johnson	S	22	M.Epps
Rush AttAvg.	231	42	TE	85	E.Ebron	ROLB	48	B.Dupree	TE	86	Z.Ertz	OLB	50	D.Riley
Net Passing	8 (86)	9 (84)	WR	14	R.McCloud	LCB	23	J.Haden	WR	84	G.Ward	CB	31	N.Robey
AttCompInt.	1	2	QB	7	B.Roethlisberger	FS	39	M. Fitzpatrick	WR	82	J.Hightower	S	23	R.McLeod
Sacks By	2 (41.5)	2 (50.0)	WR	19	J.Smith-Schuster	CB	28	M.Hilton	RB	26	M.Sanders	CB	24	D.Slay
Punts-Avg.	5	4	WR	11	C.Claypool	RCB	22	S. Nelson	QB	11	C.Wentz	S	21	J.Mills
Penalties	1-1	0-1												
Fumbles-Lost	2	1												
Time of Poss.	34:43	25:17												





Cleveland 7 Pittsburgh 38

OCTOBER 11. 2020 ///HEINZ FIELD (5.260)



PITTSBURGH-The Browns came to Heinz Field determined to challenge for first place in the AFC North Division but the Steelers had all the answers on Sunday afternoon at Heinz Field. The defense sacked guarterback Baker Mayfield and took the ball away. The offense ran the ball and sprinkled in big plays. It all added up to a 38-7 Steelers' victory.

"That was varsity ball today," Steelers head coach Mike Tomlin announced. "They stepped up and stepped up big and met a challenge."

Mayfield, battling a rib injury at the outset he had officially been listed as "questionable/chest" watched the fourth quarter from the bench as the Steelers improved to 5–0 for the second time in franchise history and for the first time since 1978. The Browns saw their four-game winning streak snapped and fell to 4–2. Cleveland has lost 17 consecutive games at Heinz Field and is 1–19 all-time at the facility.

"It was a good win, but I'm going to leave it at that," Steelers defensive tackle and defensive captain Cam Heyward said.

A sequence late in the third quarter told the story as well as any.

Bryant 1-11; D. Njoku 1-7.

Down 24-7, the Browns went for a first down on fourth-and-1 from the Cleveland 29-yard line and 5:59 left in the third. Running back Kareem Hunt was engulfed for a 1-yard loss and the Steelers took over at the Browns' 28

From there the Steelers ran the ball eight consecutive times on the way to re-establishing a 24-point lead at 31–7. The march included a 2-yard sneak by QB **Ben Roethlisberger** on fourth-and-1 from the Browns' 5 and a 3-yard touchdown run by WR **Chase Claypool** on a sweep. The Steelers dominated

the first half while	building a 24-7 lead.
INDIVIDUAL	STATISTICS
RUSHING	Steelers – J. Conner 20-101, TD; B. Snell 6-17, TD; C. Claypool 2-7; B. Roethllisberger 3-5; A. McFarland 3-2; Rudolph 3-(-3). Browns – K. Hunt 13-40; D. Hilliard 4-29; B. Mayfield 1-5; D. Johnson 4-1.
PASSING	Steelers – B.Roethlisberger 14-22-0, 162, TD Browns – B. Mayfield 10-18-2, 119, TD; C. Keenum 5-10-0, 46.
RECEIVING	Steelers – C. Claypool 4-74; J. Washington 4-68, TD; E. Ebron 2-9; J. Smith-Schuster 2-6; A. McFarland 1-6; B. Snell 1-4; J. Conner 1-1. Browns – A. Hooper 5-52; J. Landry 3-40; O. Beckham 2-25; K. Hunt 2-17; R. Higgins 1-13, TD; H.

The first big play was an interception and 33-yard return for a touchdown by FS Minkah Fitzpatrick on third-and-3 from the Cleveland 28 with 9:05 left in the first quarter. K Chris Boswell's extra point gave the Steelers a 10-0 advantage.

"We needed to set the tone on defense," Fitzpatrick said. "A pick-six on the first (defensive) drive of the game is definitely a way to do it."

Added Tomlin: "I think it sent a message to them, third down wasn't going to be easy sledding today." The Eagles had converted 10 of 14 third-down attempts in the Steelers' 38-29 victory over Philadelphia on Oct. 11.

Cleveland went 1-for-12 on third down and 0-for-3 on fourth down. Mayfield was sacked four times and intercepted twice.

And the Browns' No. 1 rushing offense was held to 75 yards on 22 carries, less than half of the 188.4 yards per game on the ground Cleveland had been amassing on average.

The Steelers rushed for 129 yards, including 101 on 20 carries by RB **James Conner**, and scored three touchdowns on the ground.

"At the end of the day it comes down to respect," Conner said. "We just want our respect."

GAME SUMMARY										
	1	2	3	4	F					
Browns (4-2)	0	7	0	0	7					
STEELERS (5-0)	10	14	7	7	38					

TEAM Q	TIME	PLAY	DRIVE	SCORE
Steelers 1	10:35	C.Boswell 35 yd. Field Goal	(11-58, 4:25)	0-3
Steelers 1	8:58	M.Fitzpatrick 33 yd. interception return (C.Boswell kick)		0-10
Steelers 2	10:28	J.Conner 3 yd. run (C.Boswell kick)	(7-88, 3:37)	0-17
Steelers 2	5:43	J.Washington 28 yd. pass from B.Roethlisberger (C.Boswell kick	(4-50, 1:58)	0-24
Browns 2	1:01	R.Higgins 13 yd. pass from B.Mayfield (C.Parkey kick)	(9-75, 4:42)	7-24
Steelers 3	0:52	C.Claypool 3 yd. run (C.Boswell kick)	(8-28, 5:03)	7-31
Steelers 4	8:08	B.Snell 1 vd. run (C.Boswell kick)	(9-55, 5:35)	7-38

TEAM STAT	TISTICS				BROWNS	STARTER	S				STEELERS S	TARTE	RS	
	Browns	Steelers	Offen	se	_	Defen	se		0ffen	se		Defen	se	
First Downs	12	18	WR	80	J.Landry	DE	95	M.Garrett	LT	78	A.Villanueva	DT	97	C.Heyward
3rd Down	1-12	5-14	LT	71	J.Wills	DT	98	S.Richardson	LG	71	M.Feiler	NT		T. Alualu
Total Net Yards	220	277	LG	75	J.Bitonio	DT	65	L.Ogunjobi	C	53	M.Pouncey	DE	91	S.Tuitt
Off Plays	54	62	C	64	J.Tretter	DE	54	0.Vernon	RG	69	K.Dotson	LOLB	90	T. Watt
Avg Gain	4.1	4.5	RT	78	J.Conklin	WILL	51	M.Wilson	RT	76	C.Okorafor	LILB	55	D.Bush
Rushing Net	75	129	TE	81	A.Hooper	MIKE	93	B.Goodson	TE	85	E.Ebron	RILB	98	V.Williams
Passing Net	145	148	WR	13	0.Beckham	SAM	44	S.Takitaki	RB	30	J.Conner	ROLB	48	B.Dupree
Penalties (Yds)	7 (55)	6 (45)	FB	31	A.Janovich	CB	21	D.Ward	TE	89	V.McDonald	LCB	23	J.Haden
Turnovers	2	0	QB	6	B.Mayfield	CB	39	T.Mitchell	QB	7	B.Roethlisberger	FS	39	M.Fitzpatrick
Punts (Avg)	6 (40.3)	5 (41.8)	RB	27	K.Hunt	FS	23	A.Sendejo	WR	19	J.Smith-Schuster	SS	34	Te.Edmunds
TDs	1	5	RG	74	C.Hubbard	SS	29	S.Redwine	WR	13	J.Washington	RCB	22	S.Nelson
FGs	0-0	1-1												
TO Remain	3	1												
Time of Poss.	25:54	34:06												





Pittsburgh 27 **Tennessee 24**

OCTOBER 25, 2020 ///NISSAN STADIUM (10.35)



NASHVILLE -A blowout became a nail-biter that wasn't decided until the final hold-your-breath seconds. Titans K Stephen Gostkowski missed wide right on a 45-yard field goal attempt with 14 seconds left in the fourth quarter and the Steelers held on to beat Tennessee, 27-24, on Sunday afternoon in Nashville.

The Steelers improved to 6-0.

Tennessee fell to 5-1.

"All we can say is we're 6-0," DT **Cam Heyward** offered. "It's a good win but there's a lot we have to improve on going forward."

Tennessee had trailed by 20 at 27-7 early in the third quarter but pulled to within three at 27-24 with

RB Derrick Henry blasted home on first-and-goal from the Steelers' 1-yard line after a defensive holding penalty on FS **Minkah Fitzpatrick** on fourth-and-goal from the 1 had given Tennessee a fresh set of downs. Gostkowski's extra point brought the Titans to within a field goal of tying the game."

"No one's really satisfied after today," LB **T.J. Watt** said. "We gotta do a much better job in the second half." The Steelers held Henry to 75 yards on 20 carries a week after he had rushed for 212 yards against Houston. Steelers RB James Conner out-gained Henry on the ground (20 carries, 82 yards) and the Steelers enjoyed a 36:37-23:23 advantage in time of possession and out-gained the Titans, 362-292. A big reason for the offense's success was a 13-for-18 performance converting third downs (72 percent). The Titans converted five of 13 third-down tries (38 percent).

Three interceptions thrown by Steelers QB **Ben Roethlisberger**, two off of deflections, were the only turnovers of the game.

"It wasn't always pretty," Roethlisberger said. "There were times it was but three interceptions is unacceptable. "At the end of the day, we got a win against a really good football team at their place."

The Steelers improved what had been a 17-point halftime advantage on their first possession of the third, which ended on a 30-yard field goal by K **Chris Boswell** that upped their lead to 27-7.

The Titans answered back with a two-play, 75-yard touchdown march comprised almost entirely by a 73-yard touchdown pass from QB Ryan Tannehill to WR A.J. Brown. The catch was made at the Tennessee 35, after which Brown eluded Fitzpatrick and was gone. Gostowski's extra point drew Tennessee to within 27-14.

The Titans crept back within to within 10 at 27-17 on a 51-yard Gostkowski field goal with 2:55 left in the third.
Tennessee took over at the Steelers' 30 after a pass by Roethlisberger was tipped by DT Jeffery Simmons and
intercepted by LB Jayon Brown. But the defense stiffened and forced the Gostkowski attempt after a sack of
Tannehill for a 3-yard loss and a couple of incompletions

The Steelers dominated on third downs in achieving a commanding lead in total net yards, time of possession and on the scoreboard through 30 minutes.

They opened by winning the coin toss, taking the ball and driving it 75 yards for a touchdown in 16 plays that consumed the game's first 9:18. The monster march ended on an 11-yard pass from Roethlisberger to WR **Diontae Johnson** and included conversions on third-and-3, third-and-11 and two third-and-1s. Boswell's extra point gave the Steelers a 7-0 lead with 5:42 left in the first guarter.

The Steelers' second possession resulted in a second touchdown and a 14-0 advantage.

This time the Steelers drive 61 yards in 13 plays and ate up 7:05. RB **Benny Snell** followed just-activated DL **Henry Mondeaux**, who had lined up at fullback, around left end for a 1-yard score on second-and-goal. The Steelers moved the chains on third-and-14, third-and-1 and third-and-12 on the way to the end zone. Boswell's extra point made it 14-0 Steelers with 12:16 left in the second quarter.

Tennessee countered with a 12-play, 75-yard touchdown drive in 6:50 that cut the Steelers' lead to 14-7. Tannehill finished it on third-and-goal with a 4-yard pass to WR Corey Davis with 5:26 left in the second.

The Steelers finally failed to convert on third down on their eighth opportunity (Roethlisberger threw incomplete for WR **JuJu Smith-Schuster**) and settled for a 38-yard field goal by Boswell that ended their third possession and upped their lead to 17-7 with 2:50 left prior to halftime.

The Steelers struck again after WR **Ray-Ray McCloud**'s 57-yard punt return set up a first-and-10 at the Tennessee 17. Roethlisberger hit Johnson for another touchdown, this one a catch-and-run, 9-yard connection, on third-and-2. The Steelers' eighth third-down conversion in nine attempts and Boswell's third extra point upped the Steelers' lead to 24-7 with 52 seconds remaining before the break.

The Steelers out-gained the Titans, 228-83, and had a 19:56-10:04 advantage in time of possession in the first two quarters.

INDIVIDUAL	STATISTICS
RUSHING	Steelers – J. Conner 20-82; A. McFarland 1-6; J. Samuels 1-5; B. Snell 2-2, TD; B. Roethlisberger 1-(-1). Titans –D. Henry 20-75, TD; R. Tannehill 2-5; J. McNichols 1-2.
PASSING	Steelers – B.Roethlisberger 32-49-3, 268, 2TD Titans – R. Tannehill 18-30-0, 220, 2 TD; B. Kern 0-1, 0
RECEIVING	Steelers – J. Smith–Schuster 9–85; D. Johnson 9–80, 2 TD; E. Ebron 6–50; J. Conner 3–29; V. McDonald 2–14; R. McCloud 2–12; C. Claypool 1–(–2); A. McFarland 1–0; J. Washington 1–0. Titans – A. Brown 6–153, TD; C. Davis 6–35, TD; A. Firkset 2–7, D. Henry 2–(–3); A. Humphries 1–19; J. Smith 1–9; G. Swaim 0–0

GAME SUMMAI	RY				
	1	2	3	4	F
STEELERS (6-0)	7	17	3	0	27
Titans (5-1)	0	7	10	7	0

TEAM Q TIME	PLAY	DRIVE	SCORE
Steelers 1 5:42	D. Johnson 11 yd. pass from B. Roethlisberger (C. Boswell kick)	(16-75, 9:18)	7-0
Steelers 2 12:16	B. Snell 1 yd run (C. Boswell kick)	(13-61, 7:05)	14-0
Titans 2 5:26	C. Davis 4 yd. pass from R. Tannehill (S.Gostkowski kick)	(12-75, 6:50)	14-7
Steelers 2 2:50	C. Boswell 38 yd. Field Goal	(7-55, 2:36)	17-7
Steelers 2 0:52	D. Johnson 9 yd. pass from B. Roethlisberger (C.Boswell kick)	(3-17, 0:43)	24-7
Steelers 3 10:26	C. Boswell 30 yd. Field Goal	(7-54, 2:53)	27-7
<u>Titans 3 9:36</u>	A. Brown 73 yd. pass from R. Tannehill (S. Gostkowski kick)	(2-75, 0:50)	27-14
Titans 3 2:55	S. Gostkowski 51 yd. Field Goal	(43,0:49)	27-17
Titans 4 10:13	D. Henry 1 yd. run (S. Gostkowski kick)	(12-70, 5:25)	27-24

TEAM STATISTICS				STEELERS STARTERS							TITANS STARTERS				
	Steelers	Titans	Offen	se		Defen	se		0ffen	se		Defen	se		
First Downs	23	15	LT	78	A.Villanueva	DT	97	C.Heyward	LT	70	T. Sambrailo	NT	90	D. Jones	
3rd Down	13-18	5-13	LG	71	M.Feiler	NT	94	T. Alualu	LG	76	R. Saffold	DT	98	J. Simmons	
Total Net Yards	362	292	C	53	M.Pouncey	DE	91	S.Tuitt	C	60	B. Jones	OLB	99	J. Clowney	
Off Plays	74	56	RG	66	D. DeCastro	LOLB	90	T. Watt	RG	64	N. Davis	ILB	54	R.Evans	
Avg Gain	4.9	5.2	RT	76	C.Okorafor	LILB	41	R. Spillane	RT	71	D. Kelly	ILB	55	J. Brown	
Rushing Net	94	82	TE	85	E.Ebron	RILB	98	V.Williams	WR	85	M. Pruitt	OLB	58	H. Landry	
Passing Net	268	220	RB	30	J.Conner	ROLB	48	B.Dupree	WR	11	A. Brown	CB	23	T. Smith	
Penalties (Yds)	8 (69)	7 (73)	WR	11	Chase Claypool	LCB	23	J.Haden	TE	89	V.McDonald	CB	26	K. Fulton	
Turnovers	3	0	QB	7	B.Roethlisberger	FS	39	M.Fitzpatrick	QB	17	R. Tannehill	SS	24	K. Vaccaro	
Punts (Avg)	2 (50.0)	4 (60.5)	WR	19	J.Smith-Schuster	SS	34	Te.Edmunds	RB	22	D. Henry	FS	31	K. Byard	
TDs	3	3	WR	18	D. Johnson	RCB	22	S.Nelson	WR	84	C. Davis	СВ	21	M. Butler	
FGs	2-2	1-2													
TO Remain	2	1													
Time of Poss.	36:37	23:23													





Pittsburgh 28 **Baltimore 24**

NOVEMBER 1, 2020 /// M&T BANK STADIUM (4,345)



BALTIMORE - The Steelers started slowly but finished strong in Baltimore and improved to 7-0 with a 28-24 victory over the Ravens.

Baltimore fell to 5-2.

The game featured five lead changes, including three in the second half.

"This rivalry is what it is, man," Steelers head coach Mike Tomlin observed.

Nose tackle **Isaiah Buggs**, who was playing due to a knee injury sustained by **Tyson Alualu** early in the game, came off a block and started to take Ravens quarterback Lamar Jackson to the ground short of the line to gain on fourth-and-3 from the Steelers' 8-yard line just inside the two-minute warning. Free safety **Minkah Fitzpatrick** helped finish Jackson off on the play, which resulted in a fumble and a recovery by inside linebacker Robert Spillane.

The Steelers were unable to generate a first down and punted the ball back to the Ravens with 52 seconds left in regulation.

The Ravens took over at their 37-vard line and drove to the Steelers' 23 with eight seconds left in the fourth quarter but Fitzpatrick successfully defended Jackson's last-gasp pass into the end zone for wide receiver Willie Snead IV, with help from cornerback Justin Layne.

"This wasn't our best defensive performance," defensive end Stephon Tuitt acknowledged. "But those two drives we had to stop them on was what's most important."

Added Spillane: "We knew what it was going to take to win the game."

The Steelers rallied from a 24-21, fourth-quarter deficit with an eight-play, 80-yard drive in 4:27 that ended on an 8-yard touchdown pass from guarterback Ben Roethlisberger to wide receiver **Chase Claypool**. Kicker **Chris Boswell**'s extra point gave the Steelers a 28-24 lead with 7:29 left in regulation.

The Ravens had re-taken the lead on their previous possession, an eight-play, 53-yard drive in 3:58 for a touchdown and a 24-21 advantage. Jackson finished the march with a 3-yard touchdown pass to wide receiver Marquise Brown. Kicker Justin Tucker converted with 11:56 left in the fourth.

The Steelers struck for two touchdowns on consecutive possessions in the third guarter that turned a 17–7 deficit into a 21-17 lead.

The first took advantage of a short field thanks to an interception by outside linebacker **Alex Highsmith** that set the Steelers up at the Ravens' 21 with 14:04 left in the third. Roethlisberger found tight end Eric

Ebron wide open on a shallow cross on second-and-7 from the Ravens' 18 and Ebron cruised untouched
into the end zone. Boswell's extra point trimmed the Baltimore lead to 17-14 with 13:21 left in the third.

After the defense produced a three-and-out, the Steelers drove 77 yards in 10 plays for a touchdown and their second lead of the game.

Running back **James Conner** finished the possession with a 1-yard touchdown run. Roethlisberger had found wide receiver **JuJu Smith-Schuster** for 14 yards on second-and-13 from the Rayens' 15 just prior to the TD. Boswell's extra point put the Steelers ahead, 21-17, with 5:38 left in the third.

The Steelers gained 157 of their 221 total net yards in the second half.

Baltimore rushed for 265 yards and had 457 total net yards but came up 23 short.

"They punched us in the mouth," Ebron said. "We had to make adjustments.

"We fought our (backside) off."

The Steelers didn't produce any points on offense and only held the ball for 9:51 in a first half that ended with a 51-yard field goal by Tucker that increased Baltimore's lead to 17-7. Baltimore took over at its 8 with 3:44 left in the second quarter and was able to convert three third downs on a 15-play, 59-yard drive that exhausted the remainder of the first half.

The Ravens had taken a 14-7 lead on a 1-yard touchdown run by running back Gus Edwards and Tucker's extra point with 7:24 left in the second quarter. Edwards' rumble into the end zone capped a nine-play, 80-vard drive in 5:18.

Baltimore tied the game at 7-7 on 6-yard touchdown pass from Jackson to wide receiver Miles Boykin and a Tucker extra point with 8:48 left in the first quarter. The Ravens moved 75 yards in nine plays and ate up 5:22 on their second possession of the game.

Baltimore's first possession on the afternoon ended on an interception and 33-yard return for a touchdown by Spillane. Boswell's extra point gave the Steelers a 7-0 lead just 54 seconds into the game.

The Ravens went 5-for-8 on third downs and gained 254 total net yards, including 179 on the ground, while possessing the ball for 20:09 in the first two quarters.

The Steelers allowed an average of 68.8 yards against on the ground over their first six games.

The Steelers went 0-for-3 on third downs and had 64 total net yards in the first 30 minutes.

INDIVIDUAL	STATISTICS
RUSHING	Steelers – J. Conner 15-47, TD; A. McFarland 1-1 Ravens – J. Dobbins 15-113; G. Edwards 16-87, TD; L. Jackson 16-65
PASSING	Steelers – B. Roethlisberger 21–32, 182, 2TD Ravens – L. Jackson 13–28–2, 208, 2TD
RECEIVING	Steelers – J. Smith–Schuster 7–67; C. Claypool 5–42, TD; E.Ebron 4–48, TD; J. Conner 3–13; D. Johnson 1–6; R. McCloud 1–6. Ravens – W. Snead 5–106; M. Andrews 3–32; M. Boykin 2–20, TD; D. Duvernay 1–39; J. Dobbins 1–8; M. Brown 1–3, TD.

GAME SUMMARY										
	1	2	3	4	F					
STEELERS (7-0)	7	0	14	7	28					
Ravens (5-2)	7	10	0	7	24					

TEAM Q	TIME	PLAY	DRIVE	SCORE
Steelers 1	14:06	R. Spillane 33 yd. interception return (C. Boswell kick)		7-0
Ravens 1	8:44	M. Boykin 6 yd. pass from L. Jackson (J. Tucker kick)	(9-75, 5:22)	7-7
Ravens 2	7:24	G. Edwards 1 yd. run (J. Tucker kick)	(9-80, 5:18)	7-14
Ravens 2	0:00	J. Tucker 51 yd. Field Goal	(15-59, 3:44)	7-17
Steelers 3	13:21	E. Ebron 18 yd. pass from B. Roethlisberger (C. Boswell kick)	(2-21; 0:43)	14-17
Steelers 3	5:38	J. Conner 1 yd. run (C. Boswell kick)	(10-77, 6:10)	21-17
Ravens 4	11:56	M. Brown 3 yd. pass from L. Jackson (J. Tucker kick)	(8-53, 3:58)	21-24
Steelers 4	7:29	C. Claypool 8 yd. pass from B. Roethlisberger (C. Boswell kick)	(8-80, 4:27)	28-24

TEAM STATISTICS					STEELERS S	TARTE	RS			RAVENS STARTERS					
	Steelers	Ravens	0ffen	se		Defen	se		Offen	se		Defen	se		
First Downs	19	25	LT	78	A.Villanueva	DT	97	C.Heyward	WR	80	M. Boykin	DT	93	C. Campbell	
3rd Down	3-9	8-15	LG	71	M.Feiler	NT	94	T. Alualu	WR	15	M. Brown	NT	98	B. Williams	
Total Net Yards	221	457	C	53	M.Pouncey	DE	91	S.Tuitt	LT	79	R. Stanley	ILB	49	C. Board	
Off Plays	50	79	RG	66	D. DeCastro	LOLB	90	T. Watt	LG	77	B. Bozeman	OLB	90	P. McPhee	
Avg Gain	4.4	5.8	RT	76	C.Okorafor	LILB	41	R. Spillane	C	68	M. Skura	MLB	48	P. Queen	
Rushing Net	48	265	TE	85	E.Ebron	RILB	98	V.Williams	RG	74	T. Phillips	WLB	58	L. Fort	
Passing Net	173	192	RB	30	J.Conner	ROLB	48	B.Dupree	RT	78	O. Brown	SAM	99	M. Judon	
Penalties (Yds)	3 (30)	9 (110)	TE	89	V. McDonald	LCB	23	J.Haden	TE	86	N. Boyle	LCB	44	M. Humphrey	
Turnovers	1	4	QB	7	B.Roethlisberger	FS	39	M.Fitzpatrick	FB	42	P. Ricard	SS	36	C. Clark	
Punts (Avg)	6 (42.2)	3 (39.7)	WR	19	J.Smith-Schuster	SS	34	Te.Edmunds	QB	8	L. Jackson	FS	32	D. Elliott	
TDs	4	3	WR	18	D. Johnson	RCB	22	S.Nelson	RB	35	G. Edwards	RCB	24	M. Peters	
FGs	0-0	1-1													
TO Remain	0	0													
Time of Poss.	24:38	35:22													







Pittsburgh 24 Dallas 19

NOVEMBER 8, 2020 /// AT&T STADIUM (31,700)



ARLINGTON -A week after trailing by 10 points at halftime in Baltimore, the Steelers faced a 10-point, fourth-quarter deficit in Dallas.

As they had done against the Ravens, the Steelers rallied to beat the Cowboys.

"I joke I feel like I'm too old for this stuff," QB **Ben Roethlisberger** said. "But we keep winning, having fun with the guys, that's all that matters."

Roethlisberger's 8-yard touchdown pass to TE **Eric Ebron** with 2:14 left in regulation achieved the Steelers' first lead and they hung on for a 24-19 victory.

Dallas' next possession ended when defensive tackle Cam Heyward and LB T.J. Watt sacked quarterback Garrett Gilbert on fourth-and-8 from the Dallas 41-yard line with 1:37 left in regulation.

The Cowboys regained the ball at their 19 with 38 seconds left after the Steelers turned it over on downs. Dallas reached the Pittsburgh 23 but Gilbert's pass into the end zone was knocked down by S **Minkah Fitzpatrick** on a third-and-4 snap with four seconds left.

"Every time we face adversity we fight," Ebron said. "At the end of the day I wouldn't bet against us." The Steelers improved to 8-0 for the first time in franchise history.

"We're humbled and honored to be that group," head coach **Mike Tomlin** said. "I'm really proud of our football team. We've got a group that sticks together, a group that's mentally tough." Dallas fell to 2-7.

Tomlin tied Marty Schottenheimer's NFL record for consecutive seasons coaching with a .500 record or better at 14.

Roethlisberger was temporarily lost to a left knee injury but only missed one offensive series.

He finished with 29 completions on 42 attempts for 306 yards, three touchdowns and a passer rating of 113.8. The six-play drive for the game-winning touchdown covered 79 yards in 1:57.

K Chris Boswell's second field goal of the day, this one from 43 yards out, drew the Steelers to within one point at 19-18 with 7:11 left in the fourth. The 11-play, 75-yard scoring drive in 4:34 began at the Steelers' 1 after an interception in the end zone by Fitzpatrick (strong safety Terrell Edmunds was penalized for an illegal block on the return).

INDIVIDUAL	STATISTICS
RUSHING	Steelers – J. Conner 19–22; B. Roethlisberger 1–8; A. McFarland 3–7; D. Johnson 1–4; C. Claypool 1–4; B. Snell 3–1 Cowboys – T. Pollard 9–57; E. Elliott 18–51; G. Gilbert 3–28; A. Cooper 1–8
PASSING	Steelers – B. Roethlisberger 29-42, 306, 3TD; M. Rudolph 2-3, 3 Cowboys – G. Gilbert 21-38-1, 243, TD
RECEIVING	Steelers –C. Claypool 8-69; J. Smith-Schuster 6-93, TD; D. Johnson 6-77; E. Ebron 3-22, TD; R.McCloud 2-16; A. McFarland 2-15; J. Conner 2-(-2); J.Washington 1-17, TD; V. McDonald 1-2 Cowboys – A. Cooper 5-67; C. Lamb 4-71, TD; D. Schultz 4-48; M. Gallup 3-6; E. Elliott 2-18; C. Wilson 1-6; T. Pollard 1-1; B. Bell 1-(-4)

The Steelers pulled to within 19-15 on a 31-yard touchdown pass from Roethlisberger to WR JuJu **Smith-Schuster** on the first play of the fourth (Boswell's extra point attempt was blocked).

The six-play, 75-yard scoring drive in 2:22 included completions to Smith-Schuster for 20, 20 and 9 yards prior to the touchdown pass (Ebron was penalized 10 yards for holding and the Cowboys 5 yards for offside on the march).

Dallas improved a four-point halftime cushion to 10 by turning consecutive third-quarter possessions into field goals by kicker Greg Zuerlein.

The first, from 45 yards out, increased the Cowboys' lead to 16-9 with 10:17 left in the third.

The second, a 39-yard effort with 2:13 left in the third, gave Dallas a 19-9 advantage.

The Steelers turned their final two possessions of the first half into nine points and headed to the locker room at halftime trailing, 13-9.

Boswell's franchise-record 59-yard field goal closed the second quarter.

The Steelers had regained possession at the Dallas 39-vard line 52 seconds before the half on a forced fumble by CB Cam Sutton and a recovery by Fitzpatrick.

The Steelers first got on the board on a 17-yard touchdown pass from

Roethlisberger to WR **James Washington** 1:10 prior to intermission. Boswell missed the extra point attempt wide left and the Cowboys led, 13-6.

Roethlisberger limped to the locker room after the touchdown pass favoring his left knee.

Backup QB Mason Rudolph directed the subsequent four-play field goal drive and completed two of three passes for 3 yards.

The Cowboys grabbed a 3-0 lead on a 38-yard field goal by Zuerlein that ended a 12-play, 65-yard drive in 6:47 on Dallas' first possession.

The Cowboys upped their lead to 10-0 on a 20-yard touchdown pass from Gilbert to wide receiver CeeDee Lamb and a Zuerlein extra point with 7:45 left in the second. The scoring strike wrapped up an eight-play, 65-vard drive in 3:41.

Dallas turned a throwback on a punt return that went for 73 yards after an illegal block penalty had been enforced into a 44-yard field goal by Zuerlein and a 13-0 lead with 3:46 left in the second.

GAME SUMMARY										
	1	2	3	4	F					
STEELERS (8-0)	0	9	0	15	24					
Cowboys (2-7)	3	10	6	0	19					

TEAM Q TIME	PLAY	DRIVE	SCORE
Cowboys 1 3:55	G. Zuerlin 38 yd. Field Goal	12-65, 6:47	0-3
Cowboys 2 7:45	C. Lamb 20 yd. pass from G. Gilbert (G. Zuerlin kick)	8-65, 3:41	0-10
Cowboys 2 3:46	G. Zuerlin 44 yd. Field Goal	4-5, 2:15	0-13
Steelers 2 1:10	J. Washington 17 yd. pass from B. Roethlisberger (kick failed wl)	9-75, 2:36	6-13
Steelers 2 0:00	C. Boswell 59 yd. Field Goal	42, 0:52	9-13
Cowboys 3 10:17	G. Zuerlin 45 yd. Field Goal	11-50, 4:43	9-16
Cowboys 3 2:13	G. Zuerlin 39 yd. Field Goal	12-53, 6:26	9-19
Steelers 4 14:51	J. Smith-Schuster 31 yd. pass from B. Roethlisberger (kick blkd)	6-75, 2:22	15-19
Steelers 4 7:11	C. Boswell 43 yd. Field Goal	(11-75, 4:34)	18-19
Steelers 4 2:14	E. Ebron 8 yd. pass from B. Roethlisberger (pass failed)	(6-79, 1:57)	24-19

TEAM STATISTICS				STEELERS STARTERS							COWBOYS STARTERS						
	Steelers	Cowboys	Offen	se		Defen	se		Offen	se		Defen	se				
First Downs	20	18	LT	78	A.Villanueva	DT	97	C.Heyward	WR	19	A. Cooper	DE	90	D. Lawrence			
Brd Down	5-13	8-17	LG	71	M.Feiler	NT	96	I. Buggs	LT	75	C. Erving	DT	96	N. Gallimore			
otal Net Yards	355	364	(53	M.Pouncey	DE	91	S.Tuitt	LG	52	C. Williams	DT	99	A. Woods			
Off Plays	63	71	RG	66	D. DeCastro	LOLB	90	T. Watt	C	73	J. Looney	DE	58	A.Smith			
wg Gain	5.6	5.1	RT	76	C.Okorafor	LILB	41	R. Spillane	RG	70	Z. Martin	MLB	55	L. Vander Esch			
Rushing Net	46	144	WR	13	J. Washington	RILB	98	V. Williams	RT	78	T. Steele	WLB	54	J. Smith			
assing Net	309	243	RB	30	J.Conner	ROLB	48	B.Dupree	TE	86	D. Schultz	CB	26	J. Smith			
Penalties (Yds)	3 (16)	7 (70)	TE	89	V. McDonald	LCB	23	J.Haden	WR	88	C. Lamb	CB	30	A. Brown			
urnovers	0	2	QB	7	B.Roethlisberger	FS	39	M.Fitzpatrick	WR	13	M. Gallup	CG	27	T. Diggs			
unts (Avg)	4 (50.8)	2(39.5)	WR	19	J.Smith-Schuster	CB	20	C. Sutton	QB	3	G. Gilbert	S	37	D. Wilson			
-Ds	3	1	WR	18	D. Johnson	RCB	22	S.Nelson	RB	21	E. Elliott	S	25	X. Woods			
-Gs	2-3	0-2															
O Remain	2	0															
Time of Poss.	26:36	33:24															







Cincinnati 10 Pittsburgh 36

NOVEMBER 15, 2020 /// HEINZ FIELD (5,909)



PITTSBURGH - Steelers quarterback Ben Roethlisberger threw for four touchdowns, two to wide receiver **Chase Claypool**, and the defense held Cincinnati without a conversion on third down on all 13 Bengals' attempts in a 36-10 victory on Sunday afternoon at Heinz Field.

"I like what we did on third down," Steelers head coach **Mike Tomlin** said. "We were very good on the possession downs."

The Steelers improved to 9-0 for the first time in franchise history.

The Bengals fell to 2-6-1.

Announced attendance was 5,909.

"We're just taking it one game at a time," outside linebacker **T.J. Watt** said. "We'll take a win any way we can get it.

"The train keeps rolling."

Roethlisberger's fourth touchdown pass and Claypool's second touchdown reception, a 5-yard connection, finished off a five-play drive that began at the Cincinnati 15-yard line following a 42-yard punt return by wide receiver **Ray-Ray McCloud**. Kicker **Chris Boswell**'s extra point gave the Steelers a 36-7 lead with 10:31 left in the fourth quarter.

Roethlisberger finished 27-for-46 passing for a season-high 333 yards and four touchdowns and wasn't

His preparation in the week leading up to the game was virtual until he was activated from the Steelers' Reserve/COVID-19 list and able to participate in what Roethlisberger described as an "up-tempo walkthrough" on Saturday.

"I attribute it to the guys around me," he said. "It was way more than me. It was a total team victory. Added wide receiver JuJu Smith-Schuster: "Ben does what Ben does, I'm nit surprised."

Mason Rudolph took over at quarterback for a possession that began with 5:02 left in regulation, just after a 37-yard field goal by Bengals kicker Randy Bullock accounted for the final margin.

The Steelers took a 22-point lead late in the third quarter on a 12-play, 67-yard drive in 4:12 that culminated on an 11-yard pass from Roethlisberger to Claypool. Roethlisberger converted three third downs, including two third-and-10s, with completions on the march (11 yards to Claypool, 14 yards to tight end **Eric Ebron** and 12 yards to Smith Schuster). Boswell's extra point gave the Steelers a 29-7 advantage.

Boswell's third field goal in three tries in the first half gave the Steelers a 22-7 lead with 1:48 left in the
second quarter. They carried that 15-point advantage into halftime

The Steelers opened the scoring thanks in part to a turnover generated on special teams.

Outside linebacker **Ola Adeniyi** forced a fumble on a punt return and running back **Benny Snell** recovered at the Cincinnati 32-vard line. The Steelers were unable to register a first down but Boswell converted from 41 yards away from a 3-0 lead with 11:23 left in the first guarter.

A 15-yard punt return by McCloud gave the Steelers possession at the Bengals' 46 midway through the first. They drove to the Cincinnati 12 but ultimately settled for a 30-yard Boswell field goal and a 6-0 lead with 4:50 left in the opening quarter.

The offense required just three plays to score the game's first touchdown on the Steelers' next possession. Roethlisberger hit wide receiver **Diontae Johnson** for 46 yards, wide receiver **James Washington** for 16 and then Johnson again for a 12-yard touchdown on successive snaps. A two-point conversion pass from Roethlisberger to Claypool fell incomplete, keeping the Steelers' lead at 12-0 with 1:51 left in the first.

The Bengals responded with an eight-play, 90-yard touchdown drive in 3:21. A pass from quarterback Joe Burrow to wide receiver Tee Higgins on fourth-and-goal from the Steelers' 2 got Cincinnati into the end zone and onto the scoreboard. Bullock's extra point trimmed the Steelers' lead to 12-7 with 10:37 left in the second. Cincinnati went 2-for-3 on fourth down, including a fake punt that gained 39 yards to the Steelers' 27 and set up Bullock's field goal.

The Steelers' second touchdown, an 8-yard pass from Roethlisberger to Smith-Schuster, capped a seven-play, 78-yard drive in 3:14. Boswell's extra point upped the Steelers' advantage to 19-7 with 7:23 remaining prior

Johnson finished the first half with six catches for 116 yards and a touchdown and didn't catch a pass in the second half.

The two teams combined for just 45 rushing yards in the opening 30 minutes (29 for the Bengals and 16 for the Steelers). The Bengals out-rushed the Steelers, 139–44, overall.

The Steelers sacked Burrow four times and have registered at least one sack in 66th consecutive regular-season games, three off the NFL record of 69 set by Tampa Bay from 1999-2003.

INDIVIDUAL	STATISTICS
RUSHING	Bengals – S. Perine 7-48; S.Williams 1-39; G.Bernard 8-30; T.Williams 5-22. Steelers – J.Conner 13-36; B.Snell 3-12; B.Roethlisberger 1-0; R.McCloud 1-(-1); C.Claypool 2-(-3).
PASSING	Bengals – J.Burrow 21-40-0, 213, 1 TD. Steelers – B. Roethlisberger 27-46-0, 333, 4 TD.
RECEIVING	Bengals – T.Higgins 7–115,TD; T.Boyd 6–41; A.Tate 2–24; G.Bernard 4–17; D.Sample 1–9; S.Perine 1–7. Steelers – D.Johnson 6–116,TD; J.Smith-Schuster 9–77,TD; C.Claypool 4–56,2 TD; E.Ebron 2–38; J.Washington 2–30; J.Conner 2–12; R.McCloud 2–4.

GAME SUMMA	RY					
	1	2	3	4	F	
Bengals (2-6-1)	0	7	0	3	10	
STEELERS (9-0)	12	10	7	7	36	

TEAM Q	TIME	PLAY	DRIVE S	CORE
Steelers 1	11:23	C. Boswell 41 yd. Field Goal	(4-9, 2:01)	0-3
Steelers 1	4:50	C. Boswell 30 yd. Field Goal	(6-34, 2:25)	0-6
Steelers 1	1:51	D. Johnson 12 yd. pass from B. Roethlisberger (pass failed)	(3-74, 1:01)	0-12
Bengals 2	10:37	T. Higgins 2 yd. pass from J. Burrow (R.Bullock kick)	(8-90,3:21)	7-12
Steelers 2	7:23	J. Smith-Schuster 8 yd. pass from B. Roethlisberger (C. Boswell	kick) (7-78, 3:14)	7-19
Steelers 2	1:48	C. Boswell 45 yd. Field Goal	(8-57, 2:20)	7-22
Steelers 3	4:22	C. Claypool 11 yd. pass from B. Roethlisberger (C. Boswell kick)	(12-67, 4:12)	7-29
Steelers 4	10:31	C. Claypool 5 yd. pass from B. Roethlisberger (C. Boswell kick)	(5-15, 2:41)	7-36
Bengals 4	5:05	R. Bullock 37 yd. Field Goal	(10-56, 5:26)	10-36

TEAM STATISTICS					BENGALS	STARTE	RS			STEELERS STARTERS					
	Bengals	Steelers	0ffen	se		Defen	se		Offen	se		Defen	se		
First Downs	16	22	TE	89	D. Sample	DT	71	X. Williams	LT	78	A.Villanueva	DT	97	C.Heyward	
3rd Down	0-13	6-16	LT	77.	H. Adeniji	NT	76	M. Daniels	LG	71	M.Feiler	CB	20	C. Sutton	
Total Net Yards	324	377	LG	60	M. Jordan	DT	99	C.Covington	C	53	M.Pouncey	DE	91	S.Tuitt	
Off Plays	65	66	C	66	T. Hopkins	DE	94	S.Hubbard	RG	66	D. DeCastro	LOLB	90	T. Watt	
Avg Gain	5.0	5.7	RG	62	A. Redmond	LB	56	J. Bynes	RT	76	C.Okorafor	LILB	41	R. Spillane	
Rushing Net	139	44	RT	67	Q. Spain	LB	55	L. Wilson	WR	13	J. Washington	RILB	98	V. Williams	
Passing Net	185	333	WR	83	T.Boyd	NCB	21	M. Alexander	RB	30	J.Conner	ROLB	48	B.Dupree	
Penalties (Yds)	6(65)	6(45)	WR	18	A. Green	CB	27	T.Brown	TE	85	E. Ebron	LCB	23	J.Haden	
Turnovers	2	0	WR	85	T. Higgins	CB	22	W. Jackson III	QB	7	B.Roethlisberger	FS	39	M.Fitzpatrick	
Punts (Avg)	9(44.6)	7(49.3)	QB	9	J. Burrow	S	24	V. Bell	WR	19	J.Smith-Schuster	SS	34	Te. Edmunds	
TDs	1	4	НВ	25	G. Bernard	S	30	J. Bates III	WR	18	D. Johnson	RCB	22	S.Nelson	
FGs	1-1	3-3													
TO Remain	2	1													
Time of Poss.	29:32	30:28													





Pittsburgh 27 Jacksonville 3

NOVEMBER 22, 2020 /// TIAA BANK FIELD 17,244)



PITTSBURGH -The Steelers fell behind early but responded with 27 unanswered points and stayed undefeated with a 27-3 victory over the Jaguars this afternoon at TIAA Bank Stadium in Jacksonville.

The Steelers improved to 10-0. The Jaguars lost their ninth straight and fell to 1-9.

The focus turned immediately in the aftermath to Thursday night's hosting of Baltimore (6-4 after an overtime loss to the Titans and third in the AFC North Division behind the Steelers and 7-3 Cleveland).

A potential regular season record of 16-0 remains off the Steelers' radar.

"Just focus on one week at a time, and that's what this team has done," quarterback **Ben Roethlisberger** said. "We're not chasing perfection, we're chasing a Lombardi (Trophy)."

Roethlisberger's 20-yard touchdown pass to tight end **Eric Ebron** with 6:40 left in the fourth quarter provided the exclamation point in Jacksonville. Kicker **Chris Boswell'**s extra point accounted for the final margin.

"We did the job," head coach Mike Tomlin said. "We checked the boxes. "It wasn't perfect, but nothing's perfect about us except our record."

Wide receiver **Diontae Johnson** had his second consecutive 100-yard game receiving, with 12 catches for 111 yards.

Boswell's 47-yard field goal with 10:21 left in regulation had been the only scoring in the second half prior to the Roethlisberger-to-Ebron touchdown.

The Steelers have scored at least 24 points in every game this season.

"We gotta put more points on the board," Roethlisberger insisted. "Offensively, we got the win but we know we need to be better."

Roethlisberger went 32-for-46 passing, for 267 yards, with two touchdowns and an interception, before being relieved late by Mason Rudolph.

The Steelers gained 110 yards on their first 24 rushing attempts after failing to crack the 50-yard plateau on the ground in three consecutive games. Their final possession consisted of Rudolph kneeling three times and losing 4 yards while running out the clock.

Running back **James Conner** had 89 yards on 13 carries (a 6.8 average).

"We weren't down on ourselves," he said of the running game. "We knew we had an opportunity to keep growing."

Running back **Benny Snell**'s 1-yard touchdown run with 44 seconds left prior to halftime gave the Steelers a two-score lead. The Steelers drove 61 yards on seven plays in 2:13 after nose tackle **Tyson Alualu**'s pass deflection and free safety **Minkah Fitzpatrick**'s interception and 37-yard return to the Steelers' 39-yard line. Boswell's extra point put the Steelers ahead, 17-3.

The Steelers achieved their first lead of the afternoon on a 31-yard touchdown pass from Roethlisberger to wide receiver **Chase Claypool**. The possession covered 71 yards over six plays in 2:49. The touchdown was Claypool's eighth receiving and 10th overall in 10 games. Boswell's extra point made it a 10-3 game.

Boswell had tied the game at 3-3 with a 44-yard field goal with 10:45 left in the second, a kick that capped a nine-play, 50-yard drive in 4:15.

The Jaguars took a 3-0 lead on the game's first possession. Jacksonville's nine-play, 52-yard drive in 4:03 was culminated by kicker Chase McLaughlin's 41-yard field goal.

Boswell missed a 45-yard try with 8:47 left in the first quarter, which snapped streaks of 14 straight field goals this season and 25 in a row overall dating back to last season.

An interception in the Jacksonville end zone on the last play of the first half denied the Steelers a chance to add to their advantage.

The Steelers outscored the Jaguars, 17-0, out-gained them, 185-69, and possessed the ball for 9:46 in the second quarter. Strong safety **Terrell Edmunds** also had an interception, his first of the season, in the quarter. Edmunds and Fitzpatrick each accounted for their second interception on the day, the third and fourth collected by the Steelers' defense, in the fourth quarter.

Defensive end **Stephon Tuitt'**s sack of quarterback Jake Luton in the third quarter extended the Steelers' streak to 67 games with at least one sack, two shy of the NFL-record of 69 (Tampa Bay, 1999-2003). The defense finished with two sacks.

INDIVIDUAL	STATISTICS
RUSHING	Steelers – J. Conner 13-89; B. Snell 7-15, TD; A. McFarland 3-3; R. McCloud1-3; M. Rudolph 3-(-4) Jaguars –J. Robinson 17-73
PASSING	Steelers – B. Roethlisberger 32-46-1, 276, 2TD Jaguars – J. Luton 16-37-4, 151
RECEIVING	Steelers – D. Johnson 12-111; C. Claypool 4-59, TD; E. Ebron 4-36, TD; R. McCloud 4-20; J. Smith-Schuster 4-19; J. Conner 3-10; J. Washington 1-12 Jaguars – D. Chark 4-41; D. Ozigbo 3-5; T. Eifert 2-32; K. Cole Sr. 2-26; J. Robinson 2-21; C.Conley 1-13; B. Ellefson 1-10; E. Saubert 1-3; D. Ogunbowale 0-0

GAME SUMMARY											
	1	2	3	4	F						
STEELERS (10-0)	0	17	0	10	27						
Jaguars (1-9)	3	0	0	0	3						

TEAM Q	TIME	PLAY	DRIVE	SCORE
Jaguars 1	10:57	C.McLaughlin 41 yd. Field Goal	(9-52, 4:03)	0-3
Steelers 2	10:45	C.Boswell 44 yd. Field Goal	(9-50, 4:15)	3-3
Steelers 2	7:00	C. Claypool 31 yd. pass from B. Roethlisberger (C. Boswell kick)	(6-71, 2:49)	10-3
Steelers 2	0:44	B. Snell 1 yd. run (C. Boswell kick)	(7-61, 2:13)	17-3
Steelers 4	10:21	C. Boswell 47 yd. Field Goal	(9-45, 3:50)	20-3
Steelers 4	6:40	E. Ebron 20 yd. pass from B. Roethlisberger (C. Boswell kick)	(4-50, 1:52)	27-3

TEAM STAT	FEAM STATISTICS				STEELERS S	TARTE	RS		JAGUARS STARTERS						
	Steelers	Jaguars	Offen	se	Defense				Offen	se	Defense				
First Downs	23	14	LT	78	A.Villanueva	DT	97	C.Heyward	WR	17	D. Chark Jr.	DE	41	J. Allen	
3rd Down	7-17	4-13	LG	71	M.Feiler	NT	94	T. Alualu	LT	74	C. Robinson	NT	52	D. Hamilton	
Total Net Yards	373	206	C	53	M.Pouncey	DE	91	S.Tuitt	LG	68	A. Norwell	DT	58	D. Costin	
Off Plays	73	53	RG	66	D. DeCastro	LOLB	90	T. Watt	C	65	B. Linder	DE	96	A. Gotsis	
Avg Gain	5.1	3.7	RT	76	C.Okorafor	LILB	41	R. Spillane	RG	60	A.Cann	WLB	44	M. Jack	
Rushing Net	106	73	WR	18	D. Johnson	RILB	98	V. Williams	RT	75	J. Taylor	MLB	47	J. Schobert	
Passing Net	267	133	RB	30	J.Conner	ROLB	48	B.Dupree	QB	6	J. Luton	SLB	55	K. Correa	
Penalties (Yds)	4(48)	1(53)	TE	85	E. Ebron	LCB	23	J.Haden	RB	30	J. Robinson	FS	26	J. Wilson	
Turnovers	1	4	QB	7	B.Roethlisberger	FS	39	M.Fitzpatrick	WR	84	K. Cole Sr.	SS	20	D. Thomas	
Punts (Avg)	5(43.2)	6(54.0)	WR	19	J.Smith-Schuster	SS	34	Te. Edmunds	TE	85	E.Saubert	CB	37	T. Herndon	
TDs	3	0	TE	81	Z. Gentry	RCB	22	S.Nelson	TE	86	B. Ellefson	CB	27	C. Claybrooks	
FGs	2-3	1-1													
TO Remain	3	3													
Time of Poss.	36:29	23:31													





Baltimore 14 Pittsburgh 19

DECEMBER 2, 2020 ///HEINZ FIELD



PITTSBURGH – The Steelers overcame rust and the Ravens in the two teams' thrice-postponed rematch and improved to 11-0 with a 19-14 victory on Wednesday afternoon at Heinz Field.

Head coach Mike Tomlin was happy about the result but little else associated with the Steelers' performance. "I'm really disappointed," Tomlin fumed. "It was really junior varsity in all three phases.

"It was just bad by all parties involved, coaches first, players second. We didn't play well or coach well." The game had originally been scheduled for Thanksgiving night.

Quarterback **Ben Roethlisberger** acknowledged "a very challenging last few days," but wouldn't attribute the way the Steelers played to the multiple postponements.

"I don't want to make excuses," he said. "We just weren't good enough at all today."

Added wide receiver JuJu Smith-Schuster: "I wouldn't say it hindered us. It was kind of frustrating the game kept being pushed back"

Tomlin cited too many dropped passes among what he found disappointing.

"I need to be more accurate with my passes," Roethlisberger said. "I'll take the heat for the drops and things that weren't accurate."

Baltimore crept within five points on a two-play, 84-yard drive in 32 seconds late in the fourth quarter. Quarterback Trace McSorley, who had replaced injured starter Robert Griffin III, hit wide receiver Marquise Brown for a 70-yard catch-and-run touchdown on first-and-10 from the Baltimore 30-yard line and kicker Justin Tucker's extra point brought the Ravens to within 19-14 with 2:58 left in regulation.

The Steelers received the subsequent kickoff and were able to run out the clock from there. Baltimore fell to 6-5.

The Ravens activated 10 players from their practice squad as COVID-19 replacements prior to kickoff.

"We played like JV," said Smith-Schuster, who caught eight passes for 37 yards and a touchdown. "We played down to their level.

"They came out with a JV squad. We were playing JV. We didn't come out and execute and play the way we wanted to play.

"It was a close game, which it shouldn't have been."

The Steelers out-gained the Ravens, 334-219, and held a 33:39-26:21 edge in time of possession but scored just one touchdown in four red zone possessions.

Roethlisberger completed 36 of 51 passes for 266 yards, with one touchdown and one interception.

The interception occurred on a throw into the end zone on fourth-and-goal from the Baltimore 1 that ende	d
the Steelers' second possession	

The McSorley-to-Brown touchdown late in the fourth quarter was the Ravens' initial first down converted through the air.

Roethlisberger's 1-yard touchdown pass to Smith-Schuster with 13:20 left in the fourth was the first score of the second half. Kicker **Chris Boswell's** extra point upped the Steelers' five-point halftime lead to 12 at 19–7.

The Steelers' offense failed to score a touchdown in the first half.

Cornerback Joe Haden opened the scoring when he intercepted Griffin on third-and-4 from the Baltimore 12 and returned the ball 14 yards for a touchdown. Boswell's missed extra point, his fourth on 34 attempts, kept the Steelers' lead at 6-0, with 6:57 left in the first quarter.

The Ravens countered after gaining possession at the Steelers' 16 following a muffed punt return by wide receiver Ray-Ray McCloud and a recovery by Ravens defensive back/linebacker Anthony Levine Sr. Baltimore turned the turnover into a four-play, 16-yard drive in 2:24 that ended on a 1-yard carry by running back Gus Edwards. Tucker's extra point put the Ravens ahead, 7-6, with 2:07 left in the first.

The Steelers regained the lead at 9-7 on a 25-yard field goal by Boswell with 11:50 left in the second quarter. The Steelers' 12-play, 73-yard drive in 5:17 achieved a first-and-goal at the Ravens' 5 but eventually stalled.

Boswell's second field goal of the day, this one from 27 yards out, upped the advantage to 12-7 with 4:27 left prior to halftime. This time a 13-play, 65-yard drive in 5:14 established a first-and-goal at the Baltimore 8 before fizzling.

The Steelers took a lead into the locker room at halftime thanks in part to free safety **Minkah Fitzpatrick'**s pass defensed on a throw into the end zone from Griffin to tight end Luke Willson on third-and-goal from the Steelers' 1 with three seconds remaining before the break.

Griffin was sacked twice in the first half and three times overall.

The Steelers increased their streak of consecutive games with at least one sack to 68, one shy of Tampa Bay's NFI -record 69 (1999-2003).

The Steelers announced prior to kickoff that center **Maurkice Pouncey** had been placed on the Reserve/ COVID-19 list

First-year pro **J.C. Hassenauer** started at center, his first career start.

Running back Benny Snell started in place of James Conner (Reserve/COVID-19 list) and finished with 60 yards on 16 carries and 33 yards on three receptions.

INDIVIDUAL STATISTICS											
RUSHING Steelers – B.Snell 16-60; A.McFarland 3-9; B.Roethlisberger 1-(-1). Ravel R.Griffin 7-68, J.Hill 9-35, T.McSorley 3-16, G.Edwards 9-10.											
PASSING	Steelers – B.Roethlisberger 36-51-1, 266, 1TD. Ravens – R.Griffin 7-12-1, 333, McSorley 2-6-0, 1TD.										
RECEIVING	Steelers – E.Ebron 7-54, C.Claypool 6-52, D.Johnson 8-46, J.Smith-Schuster 8-37, 1 TD, B.Snell 3-33, J.Washington 2-19, A.McFarland 1-17, R.McCloud 1-8. Ravens – M.Brown 4-85, 1 TD, D.Duvernay 3-20, J.Hill 2-5.										

GAME SUMMA	ARY				
	1	2	3	4	F
Ravens (6-5)	7	0	0	7	14
STEELERS (11-0)	6	6	0	7	19

TEAM Q TIME	PLAY	DRIVE S	CORE
Steelers 1 6:57	J. Haden 14 yd. interception return (kick failed, wr)		0-6
Ravens 1 2:07	G. Edwards 1 yd. run (J. Tucker kick)	4-16, 2:24	7-6
Steelers 2 11:50	C. Boswell 25 yd. Field Goal	12-73, 5:17	7-9
Steelers 2 4:27	C. Boswell 27 yd. Field Goal	13-65, 5:14	7-12
Steelers 4 13:20	J. Smith-Schuster 1 yd. pass from B. Roethlisberger (C. Bosw	vell kick) 12-61, 4:52	7-19
Ravens 4 2:58	M. Brown 70 yd. pass from T. McSorley (J. Tucker kick)	2-84, 0:32	14-19

TEAM STAT	ISTICS			RAVENS STARTERS							STEELERS STARTERS						
	Ravens	Steelers	Offen	Offense Defense						Offense							
1st Downs	10	22	WR	80	M. Boykin	OLB	45	J. Ferguson	WR	18	D. Johnson	DT	97	C. Heyward			
3rd Downs	3-13 (23%)	6-14 (43%)	WR	15	M. Brown	NT	71	J. Ellis	LT	78	A. Villanueva	NT	94	T. Alualu			
4th Downs	1-1 (100%)	0-2(0%)	LT	78	O. Brown	DE	95	D.Wolfe	LG	71	M. Feiler	CB	28	M. Hilton			
Total Net Yards	219	334	LG	77	B. Bozeman	RUSH	91	Y. Ngakoue	C	60	J. Hassenauer	LOLB	90	T. Watt			
Plays-Avg.	49-4.5	71-4.7	C	63	T. Colon-Castillo	MLB	48	P. Queen	RG	66	D. DeCastro	LILB	41	R. Spillane			
Rushing Yards	129	68	RG	72	B. Powers	WLB	58	L. Fort	RT	76	C. Okorafor	RILB	98	V. Williams			
Rush AttAvg.	28-4.6	20-3.4	RT	70	D. Fluker	CB	22	J. Smith	TE	89	V. McDonald	ROLB	48	B. Dupree			
Net Passing	90	266	TE	85	E. Tomlinson	LCB	24	M. Peters	QB	7	B. Roethlisberger	LCB	23	J. Haden			
AttCompInt.	18-9-1	51-36-1	QB	3	R. Griffin	SS	36	C. Clark	WR	19	J. Smith-Schuster	FS	39	M. Fitzpatrick			
Sacks By	0-0	3-20	WR	13	D. Duvernay	FS	32	D. Elliott	RB	24	B. Snell	SS	34	Te. Edmunds			
Punts-Avg.	7-45.9	4-44.3	RB	35	G. Edwards	RCB	44	M. Humphrey	WR	14	R. McCloud	RCB	22	S.Nelson			
Penalties	7-86	5-40															
Fumbles-Lost	1-1	3-1															
Time of Poss.	26:21	33:39															









Washington 23 Pittsburgh 17



PITTSBURGH —The Steelers' dreams of an undefeated regular season are history and they'll have to wait at least until this Sunday to clinch a return trip to the postseason following Washington's 23-17 victory this evening at Heinz Field.

Washington kicker Dustin Hopkins' 45-yard field goal with 2:04 left in regulation provided Washington's first lead. The visitors got into position to break a 17-17 tie on a 29-yard completion from quarterback Alex Smith to wide receiver Cam Sims on third-and-4 from the Washington 44-yard line.

Steelers quarterback **Ben Roethlisberger** was intercepted by former Steelers linebacker Jon Bostic on a pass that was tipped by defensive end Montez Sweat on first-and-10 from the Steelers' 25 with 2:04 left in the fourth quarter. Hopkins added another 45-yard field goal with 17 seconds left in the fourth quarter.

The Steelers' last-gasp possession started from their 25 and ended with a completion to tight end Eric Ebron that ran out the clock.

"We're not frustrated," cornerback **Mike Hilton** said. "We just know we gotta play better."

Added quarterback Ben Roethlisberger: "We just need to make plays. I need to deliver us into plays that are best suited for situations. It starts with me. I need to be better."

The 5 p.m. kickoff was the second game in a stretch that includes three in 12 days for the Steelers, who next play this Sunday night in Buffalo.

The Steelers fell to 11-1.

Washington improved to 5-7.

"We just gotta make routine lays routinely," head coach Mike Tomlin said. "We're not making them routinely enough right now."

The Steelers finished with slight edges in total net yards (326-318) and third down conversions (6-for-15, 40 percent to Washington's 4-for-17, 24 percent).

Washington had a slight edge in time of possession (30:26-29:34) after having the ball for just 12:49 in the

Washington moved 53 yards in eight plays midway through the fourth and tied the game at 17-17 on a 15-yard touchdown pass from Smith to tight end Logan Thomas and Hopkins' extra point.

Fill-in kicker **Matthew Wright'**s 37-vard field goal on the first play of the fourth put the Steelers ahead by seven at 17-10. Wright was activated from the practice squad prior to kickoff to replace Chris Boswell (hip).

Washington closed to within 14-10 after receiving the kickoff to open the second half. The visitors used 14

plays to drive 82 yards in 6:44 on a march that was capped by a 1-yard touchdown burst by running back Peyton Barber. Hopkins' extra point drew Washington within four. Washington was able to extend the drive on a 31-yard flanker screen from Smith to Sims on third-and-14 from the Washington 14-yard line. Smith also hooked up with Thomas for a 30-yard gain to the Steelers' 1.

The Steelers broke the ice early in the second quarter following an opening 15 minutes that saw the two teams combine for six first downs and punt a combined six times.

Roethlisberger capped a 14-play, 72-yard drive in 6:16 with a 3-yard touchdown pass to wide receiver **Diontae** Johnson. Wright converted the extra point and the Steelers led, 7-0. Running back Benny Snell converted a thirdand-1 with a 2-yard gain at the outset of the drive, and Roethlisberger hit Johnson for 17 yards on third-and-12, Ebron for 15 on third-and-6 and wide receiver **Chase Claypool** for 8 on third-and-7 on the way to the end zone.

The Steelers struck again late in the second on a 50-yard catch-and-run touchdown connection from Roethlisberger to wide receiver **James Washington.** The one-play drive concluded a sequence that saw Snell stopped on fourth-and-goal from the Washington 1 and the Steelers' defense force a three-and-out from the Washington offense. Wide receiver **Ray-Ray McCloud**'s 17-yard punt return established possession for the Steelers at midfield. Wright's second successful extra point made it 14-0 with 3:54 left in the first half.

Washington got on the scoreboard on a 49-yard field goal from Hopkins with one second left before the break. Washington used six plays and drove 28 yards in 49 seconds to close to within 14-3.

Inside linebacker **Robert Spillane'**s sack of Smith in the first quarter extended the Steelers streak of registering at least one sack to an NFL record-tying 69 consecutive games. Tampa Bay established the mark from 1999-2003. Smith was sacked three times overall, including outside linebacker T.J. Watt's NFL-leading 12th of the season. Watt forced a fumble in the fourth quarter that was recovered by Washington.

The Steelers out-gained Washington 211-114 in the opening 30 minutes, held a 17:11-12:49 edge in time of possession and converted four of nine third downs (44.4 percent) to zero for Washington in eight attempts.

Washington lost rookie running back Antonio Gibson to a toe injury in the first quarter after he'd carried twice and gained 14 yards on the ground.

The Steelers lost Spillane (knee) and cornerback Joe Haden (evaluated for a concussion) in the second half.

INDIVIDUAL	STATISTICS
RUSHING	Steelers – A. McFarland 4-15, B. Snell 8-5, J. Sameuls 1-1, B. Roethlisberger 1-0. Washington Football Team – P. Barber 14-23 TD, A. Gibson 2-14, J. McKissic 5-8
PASSING	Steelers – B.Roethlisberger 33–53–1, 2TD Washington Football Team – A. Smith 31–46, TD
RECEIVING	Steelers – D. Johnson 8-71, TD; E. Ebron 7-68; J. Smith-Schuster 7-28; J. Samuels 3-11; J. Washington 2-80, TD; C.Claypool 2-38; B. Snell 2-5; R. McCloud 2-4 Washington Football Team – J. McKissic 10-70; L. Thomas 9-98, TD; C. Sims 5-92; S. Sims 4-17; T. McLaurin 2-14; I. Wright 1-5.

GAME SUMMAR	łY				
	1	2	3	4	F
Washington (5-7)	0	3	7	13	23
STEELERS (11-1)	0	14	0	3	17

TEAM	Q	TIME	PLAY	DRIVE	SCORE
PIT	2	10:33	D. Johnson 3 yd. pass from B. Roethlisberger (M. Wright kick)	14-72,6:16	0-7
PIT	2	3:54	J. Washington 50 yd. pass from B. Roethlisberger (M. Wright kick)	1-50, 0:09	0-14
WAS	2	0:01	D. Hopkins 49 yd. Field Goal	6-28, 0:49	3-14
WAS	3	8:16	P.Barber 1 yd. run (D. Hopkins kick)	14-82, 6:44	10-14
PIT	4	14:57	M. Wright 37 yd.Field Goal	11-63, 4:23	10-17
WAS	4	9:09	L. Thomas 15 yd. pass from A. Smith (D. Hopkins kick)	8-53, 3:14	17-17
WAS	4	2:04	D. Hopkins 45 yd. Field Goal	9-45, 2:49	20-17
WAS	4	0:17	D. Hopkins 45 yd Field Goal	42, 1:42	23-17

TEAM STAT	EAM STATISTICS			WASHINGTON STARTERS							STEELERS STARTERS				
	Washington	Pittsburgh	Offen	se	_	Defen	se		Offen	se		Defen	se		
1st Downs	18	17	WR	89	C. Sims	DE	99	C. Young	TE	85	E. Ebron	DT	97	C. Heyward	
3rd Downs	4-17(24%)	6-15(40%)	TE	82	L. Thomas	DT	94	D. Payne	LT	78	A. Villanueva	DB	20	C. Sutton	
4th Downs	0-1(0%)	0-2(0%)	LT	78	C. Lucas	DT	93	J. Allen	LG	71	M. Feiler	DE	91	S. Tuitt	
Total Net Yards	318	326	LG	71	W.Schweitzer	DE	90	M. Sweat	(60	J. Hassenauer	LOLB	90	T. Watt	
Plays-Avg.	70-4.5	67-4.9	C	73	C. Roullier	OLB	55	C. Holcomb	RG	66	D. DeCastro	LILB	41	R. Spillane	
Rushing Yards	45	21	RG	75	B. Scherff	MLB	53	J. Bostic	RT	76	C. Okorafor	RILB	98	V. Williams	
Rush AttAvg.	21-2.1	14-1.5	RT	67	M. Moses	OLB	54	K.Pierre-Louis	TE	89	V. McDonald	ROLB	56	A. Highmsith	
Net Passing	273	305	WR	83	I. Wright	CB	29	K. Fuller	QB	7	B. Roethlisberger	LCB	23	J. Haden	
AttCompInt.	46-31-0	53-33-1	QB	11	A. Smith	CB	23	R. Darby	WR	13	J. Washington	FS	39	M. Fitzpatrick	
Sacks By	0-0	3-23	RB	24	A. Gibson	SS	31	K. Curl	WR	11	C. Claypool	SS	34	Te. Edmunds	
Punts-Avg.	7-46.0	6-44.3	WR	17	T. McLaurin	FS	22	D. Everett	RB	24	Benny Snell	RCB	28	M. Hilton	
Penalties	9-62	6-45													
Fumbles-Lost	1-0	2-0													
Time of Poss.	30:26	29:34													







Pittsburgh 15 **Buffalo 26**

DECEMBER 13, 2020 /// BILLS STADIUM (0)



BUFFALO – The Steelers took the field in Buffalo knowing they had qualified for the playoffs but left the turf at Bills Stadium with a two-game losing streak.

Kansas City's 33-27 victory over Miami on Sunday afternoon assured the Steelers of their first trip to the postseason since 2017, but there wasn't much to celebrate after a 26-15 loss to the Bills on Sunday night. The Steelers fell to 11-2.

The Bills improved to 10-3.

Buffalo exhausted the final 7:11 of regulation after the second interception of the night thrown by Steelers quarterback **Ben Roethlisberger** gave the Bills possession at their 29-yard line.

"We're facing some adversity but we're not hitting the panic button," Roethlisberger said. "We all need to look in the mirror and understand we all need to play better.

"It starts with me."

Kicker Tyler Bass' 23-yard field goal with 8:07 left in the fourth quarter re-established breathing room for the Bills at 26-15 with 8:07 left in regulation.

Buffalo had 334 total net yards to the Steelers' 224, 21 first downs to the Steelers' 14 and possessed the ball for 35:15 to the Steelers' 24:45.

The Bills converted seven of 14 third downs (50 percent).

The Steelers went 1-for-10 on third downs (10 percent).

"Just not enough play-making for us," Steelers head coach Mike Tomlin said. "We gotta possess the ball better. We gotta score more points.

"It got tough as attrition set in. We had (left guard) **Matt Feiler** go down with a pec (pectoral injury). We had (**Kevin**) **Dotson** (who had replaced Feiler) go down with a pec. Such is life in the NFL. We gotta find a way to collect ourself and make sufficient plays. We didn't, so we accept responsibility for that and get ready for our next opportunity."

The Steelers are at Cincinnati a week from tonight.

1-2

Buffalo gained 232 of its total net yards and scored both of its offensive touchdowns in the second half. "We played like crap, simple as that," defensive tackle **Cam Heyward** said. "We can talk about our defense in the first quarter but after that it all went to hell."

The Steelers battled back from a 16-point deficit and made it a one-score game early in the fourth. Roethlisberger capped a 10-play, 81-yard drive in 4:38 with a 3-yard touchdown pass to wide receiver

JuJu Smith-Schuster. Roethlisberger followed with a two-point conversion pass to tight end Eric **Ebron** that brought the Steelers to within 23-15 with 12:18 left in the fourth.

Quarterback Josh Allen's 13-yard touchdown pass to wide receiver Gabriel Davis and Bass' extra point gave the Bills a 23-7 lead with 7:02 left in the third quarter. Buffalo moved 57 yards in four plays in 2:05 for its second touchdown in as many second-half possessions.

Buffalo took the second-half kickoff and drove 68 yards in eight plays in 4:37 for a touchdown that increased a two-point halftime advantage to nine. The march culminated on a 19-yard pass from Allen to wide receiver Stefon Diggs. Bass' extra point gave the Bills a 16-7 lead with 10:23 left in the third quarter.

Cornerback Taron Johnson's interception and 51-yard return for a touchdown put the Bills ahead, 9-7, with 52 seconds left in the first half. Johnson stepped in front of a pass from Roethlisberger that was intended for Smith-Schuster on second-and-5 from the Steelers' 47-yard line. Bass missed the extra point wide right.

"We made a few plays in the first half," Tomlin said. "They made a few plays.

"Their plays were more significant than ours. The pick-six was the significant play."

Bass had brought Buffalo to within 7-3 with a 34-yard field goal with 1:42 left in the second quarter. The Bills drove 58 yards in nine plays in 3:14.

The Steelers opened the scoring on a 19-yard touchdown pass from Roethlisberger to wide receiver **James Washington** with 8:21 left before the half. What became a three-play, 30-yard scoring drive in 1:15 began after a completion from Allen to tight end Dawson Knox, a fumble by Knox and a recovery by cornerback **Cam Sutton**. Running back **James Conner** fumbled on the first snap from the Buffalo 30, but Smith-Schuster recovered. Kicker **Chris Boswell** converted the extra point.

Nose tackle **Tyson Alualu** was credited with a sack when he forced an Allen fumble on first-and-10 from the Buffalo 24 midway through the second. Bills center Mitch Morse recovered, but the play allowed

INDIVIDUAL STATISTICS										
RUSHING	Steelers – J. Conner 10-18; J. Samuels 4-15; B. Snell 3-14 Bills –Z. Moss 13-43; D. Singletary 7-32; J. Allen 6-28; S. Diggs 1-1									
PASSING	Steelers – B. Roethlisberger 21–37–187, 2 TD, 2 INT Bills – J. Allen 24–43–238, 2 TD, INT									
RECEIVING	Steelers – J. Smith-Schuster 6-55, TD; D. Johnson 4-40; J. Washington 3-29, 1 TD; J. Samuels 3-18; C. Claypool 3-15; E. Ebron 2-30 Bills – S. Diggs 10-130, TD; C. Beasley 5-41; D. Knox 4-34; G. Davis 3-19, TD; I. McKenzie 1-12; D. Singletary									

GAME SUMMAI	RY				
	1	2	3	4	F
STEELERS (11-2)	0	7	0	8	15
Bills (10-3)	0	9	14	3	26

TEAM	Q	TIME	PLAY	DRIVE	SCORE
PIT	2	8:21	J. Washington 19 yd. pass from B. Roethlisberger (C. Boswell	kick) (3-30, 1:15)	7-0
BUF	2	1:42	T. Bass 34 yd. Field Goal	(9-58, 3:14)	7-3
BUF	2	0:52	T. Johnson 51 yd. interception return (kick failed, wr)		7-9
BUF	3	10:23	S. Diggs 19 yd. pass from J. Allen (T. Bass kick)	(8-68,4:37)	7-16
BUF	3	7:02	G. Davis 13 yd. pass from J. Allen (T. Bass kick)	(4-57, 2:05)	7-23
PIT	4	12:18	J. Smith-Schuster 3 yd. pass from B. Roethlisberger (Roethlish	oerger-Ebron pass	5)
				(10-81, 4:38)	15-23
BUF	4	8:07	T. Bass 23 yd. Field Goal	(11-61, 4:11)	15-26

TEAM STA	1 15 1 165			STEELERS STARTERS							BILLS STARTERS					
	Steelers	Bills	Offen	se		Defen	se		Offen:	se		Defen	se			
First Downs	14	21	WR	18	D. Johnson	DE	91	S. Tuitt	WR	26	D. Singletary	LDE	55	J.Hughes		
3rd Down	1-10	7-14	WR	19	J. Smith-Schuster	DT	97	C. Heyward	WR	19	I. McKenzie	DT	94	V. Butler		
Total Net Yards	224	334	TE	89	V. McDonald	LOLB	90	T.Watt	WR	11	C. Beasley	RDT	91	E. Oliver		
Off Plays	55	71	LT	78	A. Villanueva	LILB	27	M. Allen	LT	73	D. Dawkins	RDE	97	M.Addison		
Avg Gain	4.1	4.7	LG	71	M. Feiler	RILB	51	A. Williamson	LG	65	I. Boettger	MLB	49	Tr. Edmunds		
Rushing Net	47	104	(53	M. Pouncey	ROLB	56	A. Highsmith	C	60	M. Morse	WLB	54	A. Klein		
Passing Net	177	230	RG	66	D. DeCastro	LCB	20	C. Sutton	RG	76	J. Feliciano	LCB	27	T. White		
Penalties (Yds)	3-55	7-48	RT	76	C. Okorafor	RCB	28	M. Hilton	RT	75	D. Williams	RCB	24	T. Johnson		
Turnovers	2	2	WR	11	C. Claypool	RCB	22	S. Nelson	WR	14	S. Diggs	RCB	39	L. Wallace		
Punts (Avg)	8-39.8	5-45.6	QB	7	B. Roethlisberger	FS	39	M. Fitzpatrick	WR	13	G. Davis	SS	21	J. Poyer		
TDs	2	3	RB	30	J. Conner	SS	34	Te. Edmunds	QB	17	J. Allen	FS	23	M. Hyde		
FGs	0-0	2-2														
TO Remain	1	2														
Time of Poss.	24:45	35:15														







Pittsburgh 17 Cincinnati 27

DECEMBER 21, 2020 /// PAUL BROWN STADIUM (10,249)



CINCINNATI-The Steelers' losing streak has reached three consecutive games and the AFC North Division championship remains up for grabs after Monday night's 27-17 loss in Cincinnati.

The Steelers fell to 11-3.

The Bengals improved to 3–10–1.

"We just didn't get the job done," defensive tackle **Cam Heyward** lamented. "It just (ticks) me off that we didn't finish."

The Steelers would have clinched the division championship with a victory.

They have failed to score at least 20 points in four consecutive games.

"Just not good enough," head coach Mike Tomlin said. "The performance speaks for itself.

"We're not a good football group right now."

Quarterback **Ben Roethlisberger** became the seventh player in NFL history to reach 60,000 career passing yards and the sixth to achieve 5,000 career completions.

His 20-for-38 night for 170 yards, with one touchdown and one interception, left him with 60,007 passing yards and 5,016 completions.

"The disconnect was probably me just not making it happen," Roethlisberger said. "I just wasn't good enough "Right now it doesn't feel like there are many positives. I'm not consistent enough."

The Steelers trailed 17-0 and 24-10 but got back to within a touchdown at 24-17 on running back **Benny Snell's** 1-yard plunge and kicker **Chris Boswell's** extra point with 5:32 left in the fourth quarter. The 12-play, 75-yard drive in 5:49 was extended by a pass interference penalty against cornerback William Jackson III on fourth-and-4 from the Cincinnati 13-yard line. Snell scored on the next play.

The defense forced a punt on Cincinnati's subsequent possession after free safety **Minkah Fitzpatrick** tackled quarterback Ryan Finley for a 1-yard loss on a keeper on third-and-3 from the Cincinnati 42-yard line. The offense took over at the Steelers' 24 with 2:17 left in regulation but turned the ball back over to the

Bengals kicker Austin Seibert booted a 33-yard field goal with 12 seconds left that established the final margin. The Bengals re-established a two-score lead at 24-10 on a 23-yard keeper by Finley and Seibert's extra point with 11:21 left in the fourth quarter. Cincinnati's scoring drive covered 80 yards in nine plays in 5:54, including 65 yards on eight rushing attempts.

Bengals following four consecutive incompletions.

INDIVIDUAL	STATISTICS
RUSHING	PIT — B. Snell 18–84, TD; A. McFarland 1–5; J. Samuels 1–4; B. Roethlisberger 2–(–1); C. Claypool 1–(–6). CIN —G. Bernard 25–83, TD; R. Finley 10–47, TD; S. Perine 4–14; T. Williams 2–8.
PASSING	PIT – B. Roethlisberger 20-38-178, TD, INT CIN – R. Finley 7-13-89, TD
RECEIVING	PIT –D. Johnson 8-59, TD; C.Claypool 3-54; B. Snell 3-23; J. Smith-Schuster 3-15; J. Samuels 1-12; A. McFarland 1-9; R. McCloud 1-(-2). CIN - T. Higgins 3-31; A. Green 2-40; G. Bernard 1-14, TD; D. Sample 1-4.

GAME SUMMAR	Y					
	1	2	3	4	F	
STEELERS (11-3)	0	0	10	7	17	
Bengals (3-10-1)	3	14	0	10	27	

TEAM	Q	TIME	PLAY	DRIVE	SCORE
CIN	1	5:12	A. Seibert 34 yd. Field Goal	6-4,4:04	0-3
CIN	2	12:05	G. Bernard 4 yd. run (A. Seibert kick)	7-38, 3:44	0-10
CIN	2	4:20	G. Bernard 14 yd. pass from R. Finley (A. Seibert kick)	3-26, 1:34	0-17
PIT	3	12:07	D. Johnson 23 yd. pass from B. Roethlisberger (C. Boswell kick)	4-67, 1:27	7-17
PIT	3	5:27	C.Boswell 25 yd. Field Goal	10-67, 5:00	10-17
CIN	4	11:21	R.Finley 23 yd. run (A. Seibert kick)	9-80, 5:54	10-24
PIT	4	5:32	B. Snell 1 yd.run (C.Boswell kick)	12-75,5:49	17-24
CIN	4	0:12	A. Seibert 33 yd. Field Goal	4-9,1:40	17-27

TEAM STATISTICS				STEELERS STARTERS							BENGALS STARTERS						
	Steelers	Bengals	Offen	se		Defen	se		Offen:	se		Defen	se				
First Downs	12	13	WR	18	D. Johnson	DT	97	C. Heyward	WR	18	A. Green	LDE	94	S. Hubbard			
3rd Down	4-16	4-14	LT	78	A. Villanueva	NT	94	T. Alualu	LT	74	F. Johnson	NT	76	M. Daniels			
Total Net Yards	244	230	LG	60	J. Hassenauer	DE	91	S. Tuitt	LG	72	X. Su'a-Filo	DT	99	C. Covington			
Off Plays	62	56	C	53	M. Pouncey	LOLB	90	T.Watt	C	66	T. Hopkins	RDE	58	C. Lawson			
Avg Gain	3.9	4.1	RG	66	D.DeCastro	RILB	27	M. Allen	RG	67	Q. Spain	LB	56	J. Bynes			
Rushing Net	86	152	RT	76	C.Okorafor	LILB	51	A. Williamson	RT	68	B. Hart	LB	57	G. Pratt			
Passing Net	158	78	TE	89	V.McDonald	ROLB	56	A. Highsmith	TE	89	D. Sample	NCB	21	M.Alexander			
Penalties (Yds)	4-30	2-16	RB	24	B. Snell	LCB	23	J. Haden	TE	82	C.Carter	CB	23	D. Phillips			
Turnovers	3	0	QB	7	B. Roethlisberger	FS	39	M. Fitzpatrick	WR	85	T. Higgins	CB	22	W. Jackson III			
Punts (Avg)	6-52.2	7-45.6	WR	13	J. Washington	SS	34	Te. Edmunds	QB	5	R. Finley	S	24	V. Bell			
TDs	2	3	WR	19	J. Smith-Schuster	RCB	22	S. Nelson	НВ	25	G. Bernard	S	30	J. Bates III			
=Gs	1-1	2-3															
TO Remain	0	0															
Time of Poss.	27:57	32:03															







Indianapolis 24 Pittsburgh 28

DECEMBER 27, 2020 /// HEINZ FIELD (0)



PITTSBURGH-Shortly after they couldn't gain a yard with the Indianapolis goal line within reach, the Steelers suddenly couldn't be stopped

Their rally from a 24-7, third-quarter deficit for 21 unanswered points produced a 28-24 victory that snapped a three-game losing streak and clinched the AFC North Division championship on Sunday afternoon at Heinz Field.

"I'm proud of the guys to finally get it done," guarterback **Ben Roethlisberger** said. "This wasn't our end goal."

The T-shirts handed out afterward read "Division Champions Won Not Done."

"We're excited about the hats and T-shirts," head coach Mike Tomlin said. "We've been waiting to put them on for a few weeks now."

The Steelers improved to 12–3 and scored 20 or more points for the first time in five games. The Colts fell to 10–5. The Steelers picked up 20 first downs and 260 total net yards while scoring 21 second-half points.

The Colts managed eight first downs, 148 total net yards and three points after halftime.

Defensive end **Stephon Tuitt** summed up the locker room celebration as follows:

"It was exciting. It was overcoming. It was brotherhood."

The Steelers took their first lead midway through the fourth quarter with their third touchdown during a span of 10:38 in the second half.

Roethlisberger found wide receiver **JuJu Smith-Schuster** for a 25-yard touchdown, Roethlisberger's third touchdown pass of the game, with 7:38 left in regulation and kicker Matthew Wright's extra point put the Steelers ahead, 28-24. The touchdown pass capped a 10-play, 84-yard drive in 4:28.

Colts guarterback Philip Rivers was intercepted by cornerback **Mike Hilton** three plays later and the Steelers produced two first downs before punting the ball back to the Colts with 2:18 left in the fourth.

Indianapolis drove to the Steelers' 33-yard line on what would be its final possession, Rivers' fourth-and-8 pass for wide receiver Zach Pascal fell incomplete with 1:14 to play.

"We needed this game," Tuitt said. "We knuckled down. We made the plays we needed to make."

Outside linebacker **T.J. Watt** had two of the Steelers' five sacks (Tuitt, defensive tackle **Cam Heyward** and inside linebacker **Avery Williamson** had the other three).

The Colts had allowed 16 sacks in their first 14 games but were without starting offensive tackles Anthony Castonzo and Braden Smith.

"At the end of the da	I felt like we got after them	nretty good "Watt said
Att the cha of the au	y i icit like we got ulter tilelli	pictly good, watt said.

A 5-yard touchdown pass from Roethlisberger to tight end **Eric Ebron** and Wright's extra point drew the Steelers to within 24-21 with 14:52 left in the fourth. The five-play, 74-yard drive in 1:51 followed a second consecutive three-and-out series induced by the Steelers' defense.

The Steelers closed to within 10 at 24–14 on a 39-vard touchdown pass from Roethlisberger to wide receiver **Diontae Johnson**, who made a diving catch in the end zone, and Wright's extra point, with 3:16 left in the third quarter. The one-play drive followed a three-and-out on an Indianapolis possession that began at the Colts' 2-yard line after the Steelers turned the ball over on downs.

The Colts increased their 14-point halftime advantage to 24-7 on a 28-yard field goal by kicker Rodrigo Blankenship with 9:23 left in the third. A 10-play, 65-yard drive that opened the second half was stopped short of the end zone on a sack by Tuitt on third-and-3 from the Steelers' 7.

Indianapolis built a two-touchdown lead on a 42-yard scoring strike from Rivers to Pascal with 4:02 left in the second quarter. The possession began at the Steelers' 43 after a 22-vard punt return by running back Nyheim Hines and a 10-yard penalty for an illegal block on Steelers cornerback **Justin Layne**. Blankenship's extra point gave the visitors a 21-7 cushion.

The Steelers got on the scoreboard on a plunge by running back **James Conner** on third-and-goal from the Colts' 1 with 13:47 left in the second quarter. Wright's extra point tied the game at 7-7.

The touchdown was set up by a sack and forced fumble by Watt and cornerback Mike Hilton's fumble recovery and 14-yard return to the Indianapolis 3.

The Colts responded with a 12-play, 85-yard drive in 7:12 that re-established an Indianapolis lead at 14-7. Rivers was 4-for-5 passing for 64 yards and the Colts ran seven times for 21 yards on the march, which ended on a 1-yard burst by running back Jonathan Taylor. Blankenship converted for a seven-point Colts' advantage. Indianapolis opened the scoring with a nine-play, 70-yard drive for a touchdown in 4:45 on the Colts' first possession. Rivers extended the drive when he hit wide receiver Michael Pitman Jr. for 26 yards on thirdand-8 from the Colts' 32 and Taylor converted Indianapolis' second third down of the game when he darted into the end zone on third-and-goal from the 6. Blankenship's extra point gave Indianapolis a 7-0 lead with 9:48 left in the first quarter.

INDIVIDUAL STATISTICS								
RUSHING	Steelers – J. Conner 5-20, TD; D. Johnson 1-2; B.Snell 6-0; B. Roethlisberger 2-(2). Colts –J. Taylor 18-74, 2 TD; N.Hines 8-44; A. Dulin 1-8; J. Brissett 1-1.							
PASSING	Steelers – B. Roethlisberger 34-49-342, 3 TD. Colts –P. Rivers 22-35-270, 1 TD, 1 INT.							
RECEIVING	Steelers – J. Smith-Schuster 9-96, TD; D.Johnson 8-75, TD; E. Ebron 5-47, TD; J. Conner 5-45; C.Claypool 4-54; J. Washington 2-20; V. McDonald 1-5. Colts - N. Hines 5-20; J. Doyle 4-50; Z. Pascal 3-64, TD; T. Hilton 3-60; M. Pittman 3-38; T. Burton 3-18; M. Alie-Cox 1-20.							

GAME SUMMAI	RY					
	1	2	3	4	F	
Colts (10-5)	7	14	3	0	24	
STEELERS (12-3)	0	7	7	14	28	

TEAM	Q	TIME	PLAY	DRIVE	SCORE
IND	1	9:48	J. Taylor 6 yd. run (R. Blakenship kick)	9-70, 4:45	7-0
PIT	2	13:47	J. Conner 1 yd. run (M. Wright kick)	3-3, 0:50	7-7
IND	2	6:35	J. Taylor 1 yd. run (R. Blankenship kick)	12-85, 7:12	14-7
IND	2	4:02	Z. Pascal 42 yd. pass from P. Rivers (R. Blankenship kick)	2-43, 0:48	21-7
IND	3	9:23	R. Blankenship 28 yd. Field Goal	10-65, 5:37	24-7
PIT	3	3:16	D. Johnson 39 yd. pass from B. Roethlisberger (M. Wright kick)	1-39,0:07	24-14
PIT	4	14:52	E. Ebron 5yd. pass from Ben Roethlisberger (M. Wright kick)	5-74, 1:51	24-21
PIT	4	7:38	J. Smith-Schuster 25 yd. pass from B. Roethlisberger (M. Wright kic	:k) 10-84, 4:28	24-28

TEAM STAT	FEAM STATISTICS			COLTS STARTERS					STEELERS STARTERS					
	Colts	Steelers	Offen	se		Defen	se		0ffen	se		Defen	se	
First Downs	21	26	WR	13	T. Hilton	DE	50	J. Houston	WR	18	D. Johnson	DT	97	C. Heyward
3rd Down	5-13	4-11	LG	56	Q. Nelson	DT	99	D. Buckner	LT	78	A. Villanueva	NT	94	T. Alualu
Total Net Yards	365	353	C	78	R. Kelly	NT	90	G. Stewart	LG	69	K. Dotson	DE	91	S. Tuitt
Off Plays	68	64	RG	64	M. Glowinski	DE	96	D. Autry	C	53	M. Pouncey	LOLB	90	T. Watt
Avg Gain	5.4	5.5	TE	84	J. Doyle	WLB	53	D. Leonard	RG	66	D. DeCastro	LILB	51	A. Williamson
Rushing Net	127	20	WR	14	Z. Pascal	MLB	54	A. Walker	RT	76	C. Okorafor	RILB	98	V. Williams
Passing Net	238	333	WR	11	M. Pittman	CB	23	K. Moore	TE	89	V. McDonald	ROLB	56	A. Highsmith
Penalties (Yds)	9-83	6-49	RB	28	J. Taylor	CB	26	R. Ya-Sin	RB	38	J. Samuels	LCB	23	J. Haden
Turnovers	2	0	QB	17	P. Rivers	FS	32	J. Blackmon	QB	7	B. Roethlisberger	SS	20	C. Sutton
Punts (Avg)	5-42.4	6-48.0	RT	69	W. Holden	SS	37	K. Willis	WR	11	C. Claypool	RCB	22	S. Nelson
TDs	3	4	LT	75	C. Green	CB	27	X. Rhodes	WR	19	J. Smith-Schuster	FS	39	M. Fitzpatrick
FGs	1-1	0-0												
TO Remain	0	3												
Time of Poss.	32:28	27:32												







Pittsburgh 22 **Cleveland 24**

2021 ///FIRSTENERGY STADIUM (11,989)



PITTSBURGH-It was the type of game during which Mason Rudolph and Josh Dobbs shared the quarterbacking chores in place of **Ben Roethlisberger** on the same series repeatedly.

When Roethlisberger, DT **Cam Heyward**, C **Maurkice Pouncey** and LB **T.J. Watt** are among those who don't even make the trip, what transpires is destined to be anything but typical.

The Browns' 24-22 victory over the Steelers on Sunday afternoon at FirstEnergy Stadium in Cleveland fit that description.

The Steelers took over at their 35-yard line trailing 24-16 with 3:37 left in regulation after stopping the Browns on downs. Rudolph then directed a seven-play, 65-yard drive in 2:14 that ended on a 2-yard touchdown pass to WR JuJu Smith-Schuster. But the two-point conversion attempt that would have tied the game ended on an incomplete pass to WR Chase Claypool.

The Browns recovered the subsequent onside kick and ran out the clock.

The Steelers concluded the regular season at 12-4. The Browns finished at 11-5.

Both teams advanced to the NFL playoffs, the Steelers as the AFC North Division champions and the AFC's No. 3 seed. The result of the game, combined with the outcomes of the Baltimore Ravens-Cincinnati Bengals and Buffalo Bills-Miami Dolphins contests, sets up a rematch between the Steelers and Browns at Heinz Field in the NFL's Wild Card Round next weekend. Date and time of the game have yet to be released.

Rudolph completed 22 of 39 passes for 315 yards with two touchdowns and an interception. Dobbs completed four of five passes for 2 yards and also ran twice for 20 yards. Claypool had five catches for 101 yards and a touchdown. The Steelers gained 394 total net yards to the Browns' 358.

Cleveland converted 50 percent of its third downs (6-for-12) to the Steelers' 47 percent (8-for-17) and had an edge in time of possession (32:10-27:50)

The Steelers sliced the Browns' 15-point lead to eight early in the fourth quarter. Rudolph found Claypool for a 28-yard touchdown on fourth-and-10 from the Browns' 28, a strike that concluded a 13-play, 75-yard march in 4:50. K **Matthew Wright's** extra point made it 24-16 Cleveland with 10:07 left in the fourth.

Cleveland turned an interception into a touchdown and a 15-point lead three seconds into the

final quarter. INDIVIDUAL	STATISTICS
RUSHING	CLE — N.Chubb 14–108; K.Hunt 10–37; B.Mayfield 6–44. PIT — J. Conner 9–37; J. Dobbs 2–20; A. McFarland 5–17; B. Snell Jr.; 3–10; M. Rudolph 1–1.
PASSING	CLE – B.Mayfield 17-27-0, 196, 1TD. PIT – M. Rudolph 22-39-1, 315, 2TD.
RECEIVING	CLE – J.Landry 5-51; A. Hooper 4-37, 1TD; R. Higgins 2-55; K. Hodge 2-25; D. Njoku 2-13; D. Peoples-Jones 1-11; K. Hunt 1-4. PIT – JuJu Smith-Schuster 6-65, 1TD; C. Claypool 5-101, 1TD; V. McDonald 5-33;

J. Conner 5-25; Di. Johnson 3-96; R. McCloud 2-(-3).

Cornerback M.J. Stewart Jr. intercepted Rudolph on third-and-9 from the Steelers' 42 and returned the ball 30 yards to the Steelers' 20. The Browns found the end zone four plays later on wide receiver Jarvis Landry's 3-yard sweep. Kicker Cody Parkey's extra point made it 24-9 Cleveland with 14:57 left in the fourth.

The Browns increased a one-point, second-half lead to eight at 17-9 on a 2-yard touchdown pass from quarterback Baker Mayfield to tight end Austin Hooper and Parkey's extra point with 3:48 left in the third quarter. Mayfield scampered 28 yards to the Steelers' 16 during the eight-play, 76-yard drive in 4:41.

Wright's third field goal of the day and second from 46 yards out brought the Steelers to within 10-9 with 8:29 left in the third.

A 42-yard connection from Rudolph to Claypool on third-and-8 from the Steelers' 22-yard line extended the possession.

The Browns opened the scoring with a six-play, 85-yard drive for a touchdown on their first possession. Running back Nick Chubb went the final 47 yards on first-and-10 from the Steelers' 47-yard line. Parkey's extra point gave Cleveland a 7-0 lead with 9:29 left in the first guarter.

Parkey upped the Cleveland lead to 10-0 with a 23-yard field goal with 9:45 left in the second guarter. The Browns had achieved a first-and-goal from the Steelers' 4 but a pair of incompletions around a 1-yard loss by Chubb kept Cleveland out of the end zone.

The Steelers' first points came on a 29-yard field goal by Wright that cut the Browns' lead to 10-3 with 4:10 remaining prior to halftime. The splash play on their 11-play, 66-yard drive in 5:35 was a 41-yard completion from Rudolph to WR **Diontae Johnson** on third-and-11 from the Steelers' 34.

Another Wright field goal, this one from 46 yards out, drew the Steelers to within 10-6 with 1:06 remaining prior to the break. Another third-and-long conversion was critical on the eight-play, 48-yard drive in 1:18, a 26-yard completion from Rudolph to Smith-Schuster on third-and-9 from the Steelers' 42.

The Browns out-gained the Steelers in the first half, 195-183, but the Steelers converted five of 10 third downs (50 percent) and held the Brows to a 1-for-5 effort on third downs (20 percent) in the first two quarters.

GAME SUMMAI	GAME SUMMARY								
	1	2	3	4	F				
STEELERS (12-4)	0	6	3	13	22				
Browns (11-5)	7	3	7	7	24				

TEAM	Q	TIME	PLAY	DRIVE	SCORE
CLE	1	9:29	N.Chubb 47 yd. run (C.Parkey kick)	(6-85, 2:41)	0-7
CLE	2	9:45	C.Parkey 23 yd. Field Goal	(10-70, 4:20)	0-10
PIT	2	4:10	M.Wright 29 yd. Field Goal	(11-66, 5:35)	3-10
PIT	2	1:07	M.Wright 46 yd. Field Goal	(8-48, 1:18)	6-10
PIT	3	8:29	M.Wright 46 yd. Field Goal	(7-52, 2:51)	9-10
CLE	3	3:48	A.Hooper 2 yd. pass from B.Mayfield (C.Parkey kick)	(8-76, 4:41)	9-17
CLE	4	14:57	J.Landry 3 yd. run (C.Parkey kick)	(4-20, 1:34)	9-24
PIT	4	10:07	C.Claypool 28 yd. pass from M.Rudolph (M.Wright kick)	(13-75, 4:50)	16-24
PIT	4	1:23	J.Smith-Schuster 2 yd. pass from M.Rudolph (pass failed)	(7-65, 2:14)	22-24

TEAM STAT	TEAM STATISTICS				BROWNS STARTERS					STEELERS STARTERS				
	Browns	Steelers	Offens	se		Defen	se		0ffen	se		Defen	se	
First Downs	18	21	WR	80	J.Landry	DE	92	C.Thomas	WR	13	J.Washington	DT	95	C. Wormley
3rd Down	8-17	6-12	LT	67	J.McCray	DT	65	L.Ogunjobi	LT	78	A.Villanueva	NT	94	T. Alualu
Total Net Yards	394	358	LG	75	J.Bitonio	DT	98	S.Richardson	LG	69	K. Dotson	DE	91	S. Tuitt
Off Plays	65	62	C	64	J.Tretter	DE	54	O.Vernon	C	60	J. Hassenauer	LOLB	92	O. Adeniyi
Avg Gain	6.1	5.8	RG	77	W.Teller	WILL	51	M.Wilson	RG	66	D.DeCastro	LILB	51	A. Williamson
Rushing Net	85	192	RT	74	C.Hubbard	MIKE	53	J.Schobert	RT	76	C. Okorafor	RLIB	98	V.Williams
Passing Net	309	166	TE	88	D.Harris	DB	38	T.Carrie	TE	89	V.McDonald	ROLB	56	A. Highsmith
Penalties (Yds)	2 (15)	4 (19)	WR	13	0.Beckham	CB	26	G.Williams	RB	30	J. Conner	LCB	21	S. Davis
Turnovers	1	0	QB	6	B.Mayfield	S	29	S.Redwine	WR	11	C. Claypool	SS	20	C. Sutton
Punts (Avg)	3 (43.3)	3 (46.3)	RB	24	N.Chubb	S	31	J.Burris	QB	2	M. Rudolph	FS	39	M.Fitzpatrick
TDs	2	3	TE	89	S.Carlson	CB	21	D.Ward	TE	87	K. Rader	RCB	22	S.Nelson
FGs	3-3	1-1												
TO Remain	1	3												
Time of Poss.	27:50	32:10												





	1980	O (AFC CE	NTRAL)			198	3 (AFC CE	NTRALI			1981	6 (AFC CE	NTRALI	
Wk	CIN	CLE*	HOU#	PIT	Wk	CIN	CLE	HOU	PIT*	Wk	CIN	CLE*	HOU	PIT
1	0-1	0-1	0-1	1-0	1	0-1	0-1	0-1	0-1	1	0-1	0-1	1-0	0-1
2	0-2	0-2	1-1	2-0	2	0-2	1-1	0-2	1-1	2	1–1	1-1	1-1	0-2
3	1-2	1-2	2-1	2-1	3	0-3	2-1	0-3	2-1	3	2-1	1-2	1-2	0-3
4	1-3	2-2	3-1	3-1	4	1-3	3-1	0-4	2-2	4	2-2	2-2	1-3	1-3
5	1-4	2-3	3-2	4-1	5	1-4	3-2	0-5	3-2	5	3-2	3-2	1-4	1-4
6	2-4	3-3	3-3	4-2	6	1-5	4-2	0-6	4-2	6	4-2	4-2	1-5	1-5
7	3-4	4-3	4-3	4-3	7	1-6	4-3	0-7	5-2	7	5-2	4-3	1-6	1-6
8	3-5	5-3	5-3	4-4	8	2-6	4-4	0-8	6-2	8	5-3	5-3	1-7	2-6
					9						6-3			
9	3-6	6-3	6-3	5-4	-	3-6	5-4	0-9	7-2	9		6-3	1-8	3-6
10	3-7	7-3	7-3	6-4	10	4-6	5-5	0-10	8-2	10	6-4	7-3	2-4	3-7
11	3-8	7-4	8-4	7-4	11	4-7	6-5	1-10	9-2	11	7-4	7-4	2-9	4-7
12	3-9	8-4	8-4	7-5	12	5-7	7-5	1-11	9-3	12	8-4	8-4	3-9	4-8
13	4-9	9-4	8-5	8-5	13	5-8	8-5	1-12	9-4	13	8-5	9-4	3-10	4-9
14	5-9	10-4	9-5	8-6	14	6-8	8-6	1-13	9-5	14	9-5	10-4	3-11	5-9
15	6-9	10-5	10-5	9-6	15	7-8	8-7	2-13	10-5	15	9-5	11-4	4-11	6-9
16	6-10	11-5	11-5	9-7	16	7-9	9-7	2-14	10-6	16	10-6	12-4	5-11	6-10
10	0-10	11-3	11-3	9-1	10	7-3	7-1	Z-14	10-0	10	10-0	12-4	J-11	0-10
	100	LARC CE	MTD A L 1			100	4 (AFC CE	וואחדווי			100	7 (APC CP	NTD AT 1	
	198											7 (AFC CE		217
Wk	CIN*	CLE	HOU	PIT	Wk	CIN	CLE	HOU#	PIT*	Wk	CIN	CLE*	HOU#	PIT
1	1-0	0-1	1-0	0-1	1	0-1	0-1	0-1	0-1	1	1-0	0-1	1-0	1-0
2	2-0	0-2	2-0	0-2	2	0-2	0-2	0-2	1-1	2	1-1	1-1	1-1	1-1
3	2-1	1-2	2-1	1-2	3	0-3	0-3	0-3	2-1	3 Gam	e Canceled	(NFL Player S	Strike)	
4	3-1	2-2	2-2	2-2	4	0-4	1-3	0-4	2-2	4	1-2	2-1	2-1	2-1
5	3-2	2-3	3-2	3-2	5	0-5	1-4	0-5	3-2	5	2-2	2-2	3-1	2-2
6	4-2	2-4	4-2	4-2	6	1-5	1-5	0-6	3-3	6	2-3	3-2	3-2	3-2
7	5-2	3-4	4-3	4-3	7	1-6	1-6	0-7	4-3	7	2-4	4-2	4-2	4-2
8	5-3	4-4	4-4	5-3	8	2-6	1-7	0-8	4-4	8	2-5	4-3	5-2	4-3
9	6-3	4-5	4-5	5-4	9	3-6	1-8	0-9	5-4	9	2-6	5-3	5-3	5-3
10	7-3	4-6	5-5	5-5	10	3-7	2-8	0-10	6-4	10	3-6	6-3	6-3	5-4
11	8-3	5-6	5-6	6-5	11	4-7	2-9	1-10	6-5	11	3-7	7-3	6-4	6-4
12	9-3	5-7	5-7	7-5	12	4-8	3-9	2-10	6-6	12	3-8	7-4	6-5	6-5
13	10-3	5-8	5-8	8-5	13	5-8	4-9	2-11	7-6	13	4-8	7-5	7-5	7-5
14	10-4	5-6	6-8	8-6	14	6-8	4-10	3-11	7-7	14	4-9	8-5	7-6	8-5
15	11-4	5-10	6-9	8-7	15	7-8			8-7	15	4-10	9-5	8-6	8-6
							4-11	3-12						
16	12-4	5-11	7-9	8-8	16	8-8	5-11	3-13	9-7	16	4-11	10-5	9-6	8-7
	100					100	_				100			
		2 (AFC CE					5 (AFC CE					B (AFC CE		
Wk	CIN+	CLE+	HOU	PIT+	Wk	CIN	CLE*	HOU	PIT	Wk	CIN*	CLE#	HOU#	PIT
1	1-0	1-0	0-1	1-0	1	0-1	0-1	1-0	1-0	1	1-0	1-0	1-0	1-0
2	1-1	1-1	1-1	2-0	2	0-2	1-1	1-1	1-1	2	2-0	1-1	2-0	1-1
3 Gam	es Canceleo	d (NFL Player	Strike)		3	0-3	1-2	1-2	2-1	3	3-0	2-1	2-1	1-2
		d (NFL Player			4	1-3	2-2	1-3	2-2	4	4-0	2-2	3-1	1-3
		d (NFL Player			5	1-4	3-2	1-4	2-3	5	5-0	3-2	3-2	1-4
		d (NFL Player			6	2-4	4-2	1-5	2-4	6	6-0	3-3	4-2	1-5
		d (NFL Player			7	2-5	4-3	2-5	3-4	7	6-1	4-3	5-2	1-6
		d (NFL Player			8	3-5	4-4	3-5	3-5	8	7-1	5-3	5-3	2-6
9 Gam	ies Cancelec	d (NFL Player	Strike)		9	4-5	4-5	4-5	4-5	9	7-2	6-3	6-3	2-7
10	2-1	2-1	1-2	3-0	10	5-5	4-6	4-6	5-5	10	8-2	6-4	7-3	2-8
11	3-1	2-2	1-3	3-1	11	5-6	5-6	4-7	6-5	11	8-3	6-5	7-4	2-9
12	4-1	2-3	1-4	4-1	12	5-7	6-6	5-7	6-6	12	9-3	7-5	8-4	2-10
13	5-1	2-4	1-5	4-2	13	6-7	7-6	5-8	6-7	13	10-3	8-5	9-4	3-10
14	5-1 5-2	3-4	1-6	4-2	14	7-7	7-0 7-7	5-0 5-9	6-8	14	11-3	9-5	9-4 9-5	4-10
15	6-2	4-4	1-7	5-3	15	7-8	8-7	5-10	7-8	15	11-4	9-6	10-5	4-11
16	7-2	4-5	1-8	6-3	16	7-9	8-8	5-11	7-9	16	12-4	10-6	10-6	5-11



	198	9 (AFC CE	NTRAL			199	2 (AFC CE	NTRAL			1	995 (AF	C CENT	RALJ	
Wk	CIN	CLE*	HOU#	PIT#	Wk	CIN	CLE	HOU#	PIT*	W		CLE	HOU#	JAX	PIT#
1	0-1	1-0	0-1	0-1	1	1-0	0-1	0-1	1-0	1	1-0	0-1	1-0	0-1	1-0
2	1-1	2-0	1-1	0-2	2	2-0	0-2	1-1	2-0	2	2-0	1-1	1-1	0-2	2-0
3	2-1	2-1	1-1	0-2	3	2-1	1-2	2-1	3-0	3	2-1	1-2	1-2	0-3	2-1
4	3-1	3-1	2-2	2-2	4	2-2	1-3	3-1	3-1	4	2-2	2-2	2-2	0-4	2-2
5	4-1	3-2	2-3	2-3	5	2-3	2-3	4-1	3-2	5	2-3	2-3	2-3	1-4	3-2
6	4-2	3-3	3-3	3-3	6	2-4	3-3	4-2	4-2	6	2-4	2-4	2-4	2-4	3-3
7	4-3	4-3	4-3	3-4	7	2-5	4-3	5-2	5-2	7	3-4	2-5	2-5	2-5	3-4
8	5-3	5-3	4-4	4-4	8	3-5	4-4	5-3	6-2	8	3-5	3-5	3-5	3-5	4-4
9	5-4	6-3	5-4	4-5	9	4-5	5-4	5-4	6-3	9	3-6	4-5	4-5	3-6	5-4
10	5-5	7-3	6-4	4-6	10	4-6	5-5	6-4	7-3	10	4-6	4-6	4-6	3-7	6-4
11	6-5	7-3-1	7-4	5-6	11	4-7	5-6	6-5	8-3	11	4-7	4-7	4-7	3-8	7-4 8-4
12 13	6-6 7-6	7-4-1 7-5-1	7-5 8-5	6-6 6-7	12 13	4-8 4-9	6-6 7-6	7-5 8-5	9-3 10-3	12 13	5-7 5-8	5-7 5-8	5-7 5-8	3-9 3-10	0-4 9-4
13 14	7-0 7-7	7-5-1 7-6-1	9-5	7-7	14	4-9 4-10	7-0 7-7	8-6	10-3	14	5-8 6-8	5-0 5-9	5-9	3-10	9-4 10-4
15	8-7	8-6-1	9-6	8-7	15	5-10	7-7	9-6	10-4	15	6-9	6-9	6-9	3-11	11-4
16	8-8	9-6-1	9-7	9-7	16	5-11	7-9	10-6	11-5	16		7-9	7-9	4-12	11-5
10	0 0	<i>7</i> 0 1	<i>J</i> 1	<i>,</i> ,	10	ا ۱ د	1)	10 0	11 3	10	1)	1)	1)	1 14	11 3
	199	O (AFC CE	NTRAL			199	3 (AFC CE	NTRAL			1	996 (AF	C CENT	RALJ	
Wk	CIN*	CLE	HOU#	PIT	Wk	CIN	CLE	HOU*	PIT#	W	k CIN	BAL	HOU	JAX#	PIT*
1	1-0	1-0	0-1	0-1	1	0-1	1-0	0-1	0-1	1	0-1	1-0	0-1	1-0	0-1
2	2-0	1-1	0-2	1-1	2	0-2	2-0	1-1	0-2	2	0-2	1-1	1-1	1-1	1-1
3	3-0	1-2	1-2	1-2	3	0-3	3-0	1-2	1-2	3	1-2	1-2	2-1	1-2	2-1
4	3-1	1-3	2-2	1-3	4	0-4	3-1	1-3	2-2	4	1-3	2-2	2-2	1-3	3-1
5	4-1	2-3	2-3	2-3	5	0-5	3-2	1-4	3-2	5	1-4	2-3	3-2	2-3	4-1
6	4-2	2-4	3-3	3-3	6	0-6	4-2	2-4	4-2	6	1-5	2-4	4-2	2-4	5-1
7	5-2	2-5	4-3	3-4	7	0-7	5-2	3-4	4-3	7	1-6	2-5	5-2	3-4	5-2
8	5-3	2-6	4-4	4-4	8	0-8	5-3	4-4	5-3	8	2-6	3-5	5-3	3-5	6-2
9 10	5-4 6-4	2-7 2-8	4-5 5-5	5-4 5-5	9 10	0-9 0-10	5-4 5-5	5-4 6-4	6-3 6-4	9 10	3-6	3-6 3-7	5-4 6-4	3-6 4-6	7-2 7-3
11	6-5	2-0 2-9	5-5 6-5	5-5 6-5	10	0-10 1-10	5-5 5-6	0-4 7-4	6-4 6-5	10	4-6 4-7	3-8	6-5	4-0 4-7	7-5 8-3
12	0-3 7-5	2-9 2-10	6-6	6-6	12	1-10	5-0 6-6	8-4	0-3 7-5	12	5-7	3-0 3-9	6-6	4-7 5-7	9-3
13	7-6	2-10	7-6	7-6	13	1-11	6-7	9-4	8-5	13	5-8	4-9	7-6	5-7 6-7	9-4
14	7-7	3-11	8-6	8-6	14	2-12	6-8	10-4	8-6	14	6-8	4-10	7-7	7-7	10-4
15	8-7	3-12	8-7	9-6	15	3-12	7-8	11-4	8-7	15	7-8	4-11	7-8	8-7	10-5
16	9-7	3-13	9-7	9-7	16	3-13	7-9	12-4	9-7	16	8-8	4-12	8-8	9-7	10-6
		I (AFC CEI					4 (AFC CE						C CENT		
Wk	CIN	CLE	HOU*	PIT	Wk	CIN	CLE#	HOU	PIT*	W		BAL	JAX#	TEN	PIT*
1	0-1	0-1	1-0	1-0	1	0-1	1-0	0-1	0-1	1	1-0	0-1	1-0	1-0	0-1
2	0-2	1-1	2-0	1-1 2-1	2	0-2	1-1 2-1	0-2	1-1	2	1-1	1-1	2-0	1-1	1-1
3 4	0-3 0-4	2-1 2-2	3-0 3-1	2-1 2-2	3 4	0-3 0-4	2-1 3-1	0-3 1-3	2-1 2-2	3 4	1-2 1-3	2-1 3-1	3-0 3-1	1-2 1-3	1-2 2-2
5	0-4	2-2 2-3	3-1 4-1	2-2 3-2	5	0-4 0-5	3-1 4-1	1-3 1-4	2-2 3-2	5	1-3	3-1 3-2	3-1 4-1	1-3 1-4	2-2 3-2
6	0-5 0-6	2-3 2-4	4-1 5-1	3-2 3-3	6	0-5 0-6	4- 1 5-1	1-4	3-2 4-2	6	1-4	3-2 3-3	4- 1 5-1	1- 4 2-4	3-2 4-2
7	0-0	3-4	6-1	3-4	7	0-0	5-1 6-1	1-5	5-2	7	1-6	3-4	5-2	3-4	5-2
8	0-7	4-4	7-1	3-5	8	0-8	6-2	1-7	5-3	8	1-7	4-4	5-3	4-4	6-2
9	1-8	4-5	7-2	3-6	9	1-8	7-2	1-8	6-3	9	2-7	4-5	6-3	4-5	6-3
10	1-9	4-6	8-2	4-6	10	2-8	8-2	1-9	7-3	10	3-7	4-6	7-3	5-5	7-3
11	1-10	4-7	9-2	4-7	11	2-9	8-3	1-10	8-3	11	3-8	4-6-1		5-6	8-3
12	1-11	5-7	9-3	5-7	12	2-10	9-3	1-11	9-3	12	4-8	4-7-1		6-6	8-4
13	2-11	6-7	9-4	5-8	13	2-11	9-4	1-12	10-3	13	4-9	4-8-1		7-6	9-4
14	2-12	6-8	10-4	5-9	14	2-12	10-4	1-13	11-3	14	5-9	5-8-1		7-7	10-4
15	2-13	6-9	11-4	6-9	15	2-13	10-5	1-14	12-3	15	6-9	6-8-1	10-5	7-8	11-4
16	3-13	6-10	11-5	7-9	16	3-13	11-5	2-14	12-4	16	7-9	6-9-1	11-5	8-8	11-5



	19	98 (AF	C CENT	'RAL)		
Wk	CIN	BAL	JAX*	TEN	PIT	
1	0-1	0-1	1-0	1-0	1-0	
2	1-1	1-1	2-0	1-1	2-0	
3	1-2	1-2	3-0	1-2	2-1	
4	1-3	2-2	4-0	1-3	3-1	
5	2-3	2-3	5-0	2-3	3-2	
6	2-4	2-4	5-1	3-3	4-2	
7	2-5	2-5	5-2	3-4	5-2	
8	2-6	2-6	6-2	4-4	5-3	
9	2-7	3-6	7-2	5-4	6-3	
10	2-8	3-7	8-2	6-4	6-4	
11	2-9	4-7	8-3	6-5	7-4	
12	2-10	5-7	9-3	6-6	7-5	
13	2-11	5-8	10-3	7-6	7-6	
14	2-12	5-9	10-4	8-6	7-7	
15	3-12	5-10	10-5	8-7	7-8	
16	3-13	6-10	11-5	8-8	7-9	

2001 (AFC CENTRAL)									
Wk	CIN	CLE	BAL#	JAX	TEN	PIT*			
1	1-0	0-1	1-0	1-0	0-1	0-1			
2	2-0	1-1	1-1	2-0	0-2	Bye			
3	2-1	2-1	2-1	2-1	Bye	1-1			
4	2-2	3-1	3-1	2-2	0-3	2-1			
5	3-2	3-2	3-2	Bye	1-3	3-1			
6	3-3	4-2	3-3	2-3	2-3	4-1			
7	4-3	Bye	4-3	2-4	2-4	5-1			
8	Bye	4-3	5-3	2-5	3-4	5-2			
9	4-4	4-4	6-3	3-5	3-5	6-2			
10	4-5	5-4	6-4	3-6	4-5	7-2			
11	4-6	6-4	7-4	3-7	4-6	8-2			
12	4-7	6-5	8-4	3-8	5-6	9-2			
13	4-8	6-6	Bye	4-8	5-7	10-2			
14	4-9	6-7	8-5	5-8	6-7	11-2			
15	4-10	6-8	9-5	6-8	7-7	12-2			
16	5-10	7-8	9-6	6-9	7-8	12-3			
17	6-10	7-9	10-6	6-10	7-9	13-3			

	20	04 (AFC N	(ORTH)	
Wk	BAL	CIN	CLE	PIT*
1	0-1	0-1	1-0	1-0
2	1-1	1-1	1-1	1-1
3	2-1	1-2	1-2	2-1
4	2-2	1-3	2-2	3-1
5	3-2	Bye	2-3	4-1
6	Bye	1-4	3-3	5-1
7	4-2	2-4	3-4	Bye
8	4-3	2-5	Bye	6-1
9	5-3	3-5	3-5	7-1
10	6-3	4-5	3-6	8-1
11	7-3	4-6	3-7	9-1
12	7-4	5-6	3-8	10-1
13	7-5	6-6	3-9	11-1
14	8-5	6-7	3-10	12-1
15	8-6	6-8	3-11	13-1
16	8-7	7-8	3-12	14-1
17	9-7	8-8	4-12	15-1

1999 (AFC CENTRAL)									
Wk	CIN	CLE	BAL	JAX*	TEN#	PIT			
1	0-1	0-1	0-1	1-0	1-0	1-0			
2	0-2	0-2	0-2	2-0	2-0	2-0			
3	0-3	0-3	1-2	2-1	3-0	2-1			
4	1-3	0-4	2-2	3-1	3-1	2-2			
5	1-4	0-5	2-3	4-1	4-1	2-3			
6	1-5	0-6	Bye	5-1	Bye	3-3			
7	1-6	0-7	2-4	Bye	5-1	4-3			
8	1-7	1-7	2-5	6-1	6-1	Bye			
9	1-8	1-8	3-5	7-1	6-2	5-3			
10	1-9	2-8	3-6	8-1	7-2	5-4			
11	1-10	2-9	4-6	9-1	8-2	5-5			
12	2-10	2-10	4-7	10-1	9-2	5-6			
13	3-10	2-11	5-7	11-1	9-3	5-7			
14	4-10	2-12	6-7	12-1	10-3	5-8			
15	Bye	2-13	7-7	13-1	11-3	5-9			
16	4-11	2-14	8-7	13-2	12-3	6-9			
17	4-12	Bye	8-8	14-2	13-3	6-10			

	50	O2 (AFC N	(ORTH)	
Wk	BAL	CIN	CLE#	PIT*
1	0-1	0-1	0-1	0-1
2	0-2	0-2	1-1	0-2
3	Bye	0-3	2-1	Bye
4	1-2	0-4	2-2	1-2
5	2-2	0-5	2-3	1-3
6	2-3	0-6	2-4	2-3
7	3-3	Bye	3-4	3-3
8	3-4	0-7	4-4	4-3
9	3-5	1-7	4-5	5-3
10	4-5	1-8	Bye	5-3-1
11	4-6	1-9	5-5	5-4-1
12	5-6	1-10	6-5	6-4-1
13	6-6	1-11	6-6	7-4-1
14	6-7	1-12	7-6	7-5-1
15	7-7	1-13	7-7	8-5-1
16	7-8	2-13	8-7	9-5-1
17	7_0	2_1/	0_7	10_5_1

	50	05 (AFC N	ORTHI	
Wk	BAL	CIN*	CLE	PIT#
1	0-1	1-0	0-1	1-0
2	0-2	2-0	1-1	2-0
3	Bye	3-0	1-2	2-1
4	1-2	4-0	Bye	Bye
5	1-3	4-1	2-2	3-1
6	2-3	5-1	2-3	3-2
7	2-4	5-2	2-4	4-2
8	2-5	6-2	2-5	5-2
9	2-6	7-2	3-5	6-2
10	2-7	Bye	3-6	7-2
11	3-7	7-3	4-6	7-3
12	3-8	8-3	4-7	7-4
13	4-8	9-3	4-8	7-5
14	4-9	10-3	4-9	8-5
15	5-9	11-3	5-9	9-5
16	6-9	11-4	5-10	10-5
17	6-10	11-5	6-10	11-5

2000 (AFC CENTRAL)									
Wk	CIN	CLE	BAL#	JAX	TEN#	PIT			
1	Bye	0-1	1-0	1-0	0-1	0-1			
2	0-1	1-1	2-0	1-1	1-1	Bye			
3	0-2	2-1	2-1	2-1	Bye	0-2			
4	0-3	2-2	3-1	2-2	2-1	0-3			
5	0-4	2-3	4-1	2-3	3-1	1-3			
6	0-5	2-4	5-1	2-4	4-1	2-3			
7	0-6	2-5	5-2	2-5	5-1	3-3			
8	1-6	2-6	5-3	2-6	6-1	4-3			
9	2-6	2-7	5-4	3-6	7-1	5-3			
10	2-7	2-8	6-4	Bye	8-1	5-4			
11	2-8	3-8	7-4	3-7	8-2	5-5			
12	2-9	3-9	8-4	4-7	9-2	5-6			
13	2-10	3-10	9-4	5-7	9-3	6-6			
14	3-10	3-11	Bye	6-7	10-3	7-6			
15	3-11	3-12	10-4	7-7	11-3	7-7			
16	4-11	3-13	11-4	7-8	12-3	8-7			
17	4-12	Bye	12-4	7-9	13-3	9-7			

2003 (AFC NORTH)									
Wk	BAL*	CIN	CLE	PIT					
1	0-1	0-1	0-1	1-0					
2	1-1	0-2	0-2	1-1					
3	2-1	0-3	1-2	2-1					
4	2-2	1-3	1-3	2-2					
5	Bye	1-4	2-3	2-3					
6	3-2	Bye	3-3	2-4					
7	3-3	2-4	3-4	Bye					
8	4-3	3-4	3-5	2-5					
9	5-3	3-5	Bye	2-6					
10	5-4	4-5	3-6	3-6					
11	5-5	5-5	4-6	3-7					
12	6-5	6-5	4-7	4-7					
13	7-5	7-5	4-8	4-8					
14	8-5	7-6	4-9	5-8					
15	8-6	8-6	4-10	5-9					
16	9-6	8-7	4-11	6-9					
17	10-6	8-8	5-11	6-10					

	501	OG (AFC N	(ORTH)	
Wk	BAL*	CIN	CLE	PIT
1	1-0	1-0	0-1	1-0
2	2-0	2-0	0-2	1-1
3	3-0	3-0	0-3	1-2
4	4-0	3-1	1-3	Bye
5	4-1	Bye	1-4	1-3
6	4-2	3-2	Bye	2-3
7	Bye	4-2	1-5	2-4
8	5-2	4-3	2-5	2-5
9	6-2	4-4	2-6	2-6
10	7-2	4-5	3-6	3-6
11	8-2	5-5	3-7	4-6
12	9-2	6-5	3-8	4-7
13	9-3	7-5	4-8	5-7
14	10-3	8-5	4-9	6-7
15	11-3	8-6	4-10	7-7
16	12-3	8-7	4-11	7-8
17	13-3	8-8	4-12	8-8



DIVISION PLAYOFF RACE (WEEK BY WEEK)

	50	07 (AFC 1	(NORTH)			50	10 (AFC N	(ORTH)			50	13 (AFC N	ORTHI	
Wk	BAL	CIN	CLE	PIT*	W	k BAL#	CIN	CLE	PIT*	Wk	BAL	CIN*	CLE	PIT
1	0-1	1-0	0-1	1-0	1	1-0	0-1	0-1	1-0	1	0-1	0-1	0-1	0-1
2	1-1	1-1	1-1	2-0	2	1-1	1-1	0-2	2-0	2	1-1	1-1	0-2	0-2
3	2-1	1-2	1-2	3-0	3	2-1	2-1	0-3	3-0	3	2-1	2-1	1-2	0-3
4	2-2	1-3	2-2	3-1	4	3-1	2-2	1-3	3-1	4	2-2	2-2	2-2	0-4
5	3-2	Bye	2-3	4-1	5	4-1	2-3	1-4	Bye	5	3-2	3-2	3-2	Bye
6	4-2	1-4	3-3	Bye	6	4-2	Bye	1-5	4-1	6	3-3	4-2	3-3	1-4
7	4-3	2-4	Bye	4-2	7	5-2	2-4	2-5	5-1	7	3-4	5-2	3-4	2-4
8	Bye	2-5	4-3	5-2	8	Bye	2-5	Bye	5-2	8	Bye	6-2	3-5	2-5
9	4-4	2-6	5-3	6-2	9	6-2	2-6	3-5	6-2	9	3-5	6-3	4-5	2-6
10	4-5	3-6	5-4	7-2	10	6-3	2-7	3-6	6-3	10	4-5	6-4	Bye	3-6
11	4-6	3-7	6-4	7-3	11	7-3	2-8	3-7	7-3	11	4-6	7-4	4-6	4-6
12	4-7	4-7	7-4	8-3	12	8-3	2-9	4-7	8-3	12	5-6	Bye	4-7	5-6
13	4-8	4-8	7-5	9-3	13	8-4	2-10	5-7	9-3	13	6-6	8-4	4-8	5-7
14	4-9	5-8	8-5	9-4	14	9-4	2-11	5-8	10-3	14	4-6	9-4	4-9	5-8
15	4-10	5-9	9-5	9-5	15	10-4	3-11	5-9	10-4	15	8-6	9-5	4-10	6-8
16	4-11	6-9	9-6	10-5	16	11-4	4-11	5-10	11-4	16	8-7	10-5	4-11	7-8
17	5-11	7-9	10-6	10-6	17	12-4	4-12	5-11	12-4	17	8-8	11-5	4-12	8-8

2008 (AFC NORTH)								
Wk	BAL#	CIN	CLE	PIT*				
1	1-0	0-1	0-1	1-0				
2	Bye	0-2	0-2	2-0				
3	2-0	0-3	0-3	2-1				
4	2-1	0-4	1-3	3-1				
5	2-2	0-5	Bye	4-1				
6	2-3	0-6	2-3	Bye				
7	3-3	0-7	2-4	5-1				
8	4-3	0-8	3-4	5-2				
9	5-3	1-8	3-5	6-2				
10	6-3	Bye	3-6	6-3				
11	6-4	1-8-1	4-6	7-3				
12	7-4	1-9-1	4-7	8-3				
13	8-4	1-10-1	4-8	9-3				
14	9-4	1-11-1	4-9	10-3				
15	9-5	2-11-1	4-10	11-3				
16	10-5	3-11-1	4-11	11-4				
17	11-5	4-11-1	4-12	12-4				

	50	11 (AFC N	ORTHI	
Wk	BAL*	CIN	CLE	PIT#
1	1-0	1-0	0-1	0-1
2	1-1	1-1	1-1	1-1
3	2-1	1-2	2-1	2-1
4	3-1	2-2	2-2	2-2
5	Bye	3-2	Bye	3-2
6	4-1	4-2	2-3	4-2
7	4-2	Bye	3-3	5-2
8	5-2	5-2	3-4	6-2
9	6-2	6-2	3-5	6-3
10	6-3	6-3	3-6	7-3
11	7-3	6-4	4-6	Bye
12	8-3	7-4	4-7	8-3
13	9-3	7-5	4-8	9-3
14	10-3	7-6	4-9	10-3
15	10-4	8-6	4-10	10-4
16	11-4	9-6	4-11	11-4
17	12-4	9_7	4-12	12-4

17	0-0	11-5	4-12	0-0
	201	4 (AFC NO	DRTHD	
Wk	BAL#	CIN#	CLE	PIT*
1	0-1	1-0	0-1	1-0
2	1-1	2-0	1-1	1-1
3	2-1	3-0	1-2	2-1
4	3-1	Bye	Bye	2-2
5	3-2	3-1	2-2	3-2
6	4-2	3-1-1	3-2	3-3
7	5-2	3-2-1	3-3	4-3
8	5-3	4-2-1	4-3	5-3
9	5-4	5-2-1	5-3	6-3
10	6-4	5-3-1	6-3	6-4
11	Bye	6-3-1	6-4	7-4
12	7-4	7-3-1	7-4	Bye
13	7-5	8-3-1	7-5	7-5
14	8-5	8-4-1	7-6	8-5
15	9-5	9-4-1	7-7	9-5
16	9-6	10-4-1	7-8	10-5
17	10-6	10-5-1	7-9	11-5

	200	9 (AFC N	ORTHI	
Wk	BAL#	CIN*	CLE	PIT
1	1-0	0-1	0-1	1-0
2	2-0	1-1	0-2	1-1
3	3-0	2-1	0-3	1-2
4	3-1	3-1	0-4	2-2
5	3-2	4-1	1-4	3-2
6	3-3	4-2	1-5	4-2
7	Bye	5-2	1-6	5-2
8	4-3	Bye	1-7	Bye
9	4-4	6-2	Bye	6-2
10	5-4	7-2	1-8	6-3
11	5-5	7-3	1-9	6-4
12	6-5	8-3	1-10	6-5
13	6-6	9-3	1-11	6-6
14	7-6	9-4	2-11	6-7
15	8-6	9-5	3-11	7-7
16	8-7	10-5	4-11	8-7
17	9-7	10-6	5-11	9-7

20	I2 (AFC N	ORTHI		
BAL*	CIN#	CLE	PIT	
1-0	0-1	0-1	0-1	
1-1	1-1	0-2	1-1	
2-1	2-1	0-3	1-2	
3-1	3-1	0-4	Bye	
4-1	3-2	0-5	2-2	
5-1	3-3	1-5	2-3	
5-2	3-4	1-6	3-3	
Bye	Bye	2-6	4-3	
6-2	3-5	2-7	5-3	
7-2	4-5	Bye	6-3	
8-2	5-5	2-8	6-4	
9-2	6-5	3-8	6-5	
9-3	7-5	4-8	7-5	
9-4	7-6	5-8	7-6	
9-5	8-6	5-9	7-7	
10-5	9-6	5-10	7-8	
10-6	10-6	5-11	8-8	
	BAL* 1-0 1-1 2-1 3-1 4-1 5-1 5-2 Bye 6-2 7-2 8-2 9-2 9-3 9-4 9-5 10-5	BAL* CIN# 1-0 0-1 1-1 1-1 2-1 2-1 3-1 3-1 4-1 3-2 5-1 3-3 5-2 3-4 Bye Bye 6-2 3-5 7-2 4-5 8-2 5-5 9-2 6-5 9-3 7-5 9-4 7-6 9-5 8-6 10-5 9-6	BAL* CIN# CLE 1-0 0-1 0-1 1-1 1-1 0-2 2-1 2-1 0-3 3-1 3-1 0-4 4-1 3-2 0-5 5-1 3-3 1-5 5-2 3-4 1-6 Bye Bye 2-6 6-2 3-5 2-7 7-2 4-5 Bye 8-2 5-5 2-8 9-2 6-5 3-8 9-3 7-5 4-8 9-4 7-6 5-8 9-5 8-6 5-9 10-5 9-6 5-10	BAL* CIN# CLE PIT 1-0 0-1 0-1 0-1 1-1 1-1 0-2 1-1 2-1 2-1 0-3 1-2 3-1 3-1 0-4 Bye 4-1 3-2 0-5 2-2 5-1 3-3 1-5 2-3 5-2 3-4 1-6 3-3 Bye Bye 2-6 4-3 6-2 3-5 2-7 5-3 7-2 4-5 Bye 6-3 8-2 5-5 2-8 6-4 9-2 6-5 3-8 6-5 9-3 7-5 4-8 7-5 9-4 7-6 5-8 7-6 9-5 8-6 5-9 7-7 10-5 9-6 5-10 7-8

	20	IE CARO N	ODTIL	
		15 (AFC N		
Wk	BAL	CIN*	CLE	PIT#
1	0-1	1-0	0-1	0-1
2	0-2	2-0	1-1	1-1
3	0-3	3-0	1-2	2-1
4	1-3	4-0	1-3	2-2
5	1-4	5-0	2-3	3-2
6	1-5	6-0	2-4	4-2
7	1-6	Bye	2-5	4-3
8	2-6	7-0	2-6	4-4
9	Bye	8-0	2-7	5-4
10	2-7	8-1	2-8	6-4
11	3-7	8-2	Bye	Bye
12	4-7	9-2	2-9	6-5
13	4-8	10-2	2-10	7-5
14	4-9	10-3	3-10	8-5
15	4-10	11-3	3-11	9-5
16	5-10	11-4	3-12	9-6
17	5-11	12-4	3-13	10-6



DIVISION PLAYOFF RACE (WEEK BY WEEK)

2016 (AFC NORTH)								
Wk	BAL	CIN	CLE	PIT*				
1	1-0	1-0	0-1	1-0				
2	2-0	1-1	0-2	2-0				
3	3-0	1-2	0-3	2-1				
4	3-1	2-2	0-4	3-1				
5	3-2	2-3	0-5	4-1				
6	3-3	2-4	0-6	4-2				
7	3-4	3-4	0-7	4-3				
8	Bye	3-4-1	0-8	Bye				
9	4-4	Bye	0-9	4-4				
10	5-4	3-5-1	0-10	4-5				
11	5-5	3-6-1	0-11	5-5				
12	6-5	3-7-1	0-12	6-5				
13	7-5	4-7-1	Bye	7-5				
14	7-6	5-7-1	0-13	8-5				
15	8-6	5-8-1	0-14	9-5				
16	8-7	5-9-1	1-14	10-5				
17	8-8	6-9-1	1-15	11-5				

	20	19 (AFC N	ORTH)	
Wk	BAL*	CIN	CLE	PIT
1	1-0	0-1	0-1	0-1
2	2-0	0-2	0-2	0-2
3	2-1	0-3	1-2	0-3
4	2-2	0-4	2-2	1-3
5	3-2	0-5	2-3	1-4
6	4-2	0-6	2-4	2-4
7	5-2	0-7	Bye	Bye
8	Bye	0-8	2-5	3-4
9	6-2	Bye	2-6	4-4
10	7-2	0-9	3-6	5-4
11	8-2	0-10	4-6	5-5
12	9-2	0-11	5-6	6-5
13	10-2	1-11	5-7	7-5
14	11-2	1-12	6-7	8-5
15	12-2	1-13	6-8	8-6
16	13-2	1-14	6-9	8-7
17	14-2	2-14	6-10	8-8

	20	17 (AFC N	ORTHI	
Wk	BAL	CIN	CLE	PIT*
1	1-0	0-1	0-1	1-0
2	2-0	0-2	0-2	2-0
3	2-1	0-3	0-3	2-1
4	2-2	1-3	0-4	3-1
5	3-2	2-3	0-5	3-2
6	3-3	Bye	0-6	4-2
7	3-4	2-4	0-7	5-2
8	4-4	3-4	0-8	6-2
9	4-5	3-5	0-9	Bye
10	Bye	3-6	0-10	7-2
11	5-5	4-6	0-11	8-2
12	6-5	5-6	0-12	9-2
13	7-5	5-7	Bye	10-2
14	7-6	5-8	0-13	11-2
15	8-6	5-9	0-14	11-3
16	9-6	6-9	0-15	12-3
17	9-7	7-9	0-16	13-3

	50	20 (AFC NO	DRTHD	
Wk	BAL	CIN	CLE	PIT*
1	1-0	0-1	0-1	1-0
2	2-0	0-2	1-1	2-0
3	2-1	0-2-1	2-1	3-0
4	3-1	1-2-1	3-1	Bye
5	4-1	1-3-1	4-1	4-0
6	5-1	1-4-1	4-2	5-0
7	Bye	1-5-1	5-2	6-0
8	5-2	2-5-1	5-3	7-0
9	6-2	Bye	Bye	8-0
10	6-3	2-6-1	6-3	9-0
11	6-4	2-7-1	7-3	10-0
12	6-5	2-8-1	8-3	11-0
13	7-5	2-9-1	9-3	11-1
14	8-5	2-10-1	9-4	11-2
15	9-5	3-10-1	10-4	11-3
16	10-5	4-10-1	10-5	12-3
17	11-5	4-11-1	11-5	12-4

	50	18 (AFC N	ORTHI	
Wk	BAL*	CIN	CLE	PIT
1	1-0	1-0	0-0-1	0-0-1
2	1-1	2-0	0-1-1	0-1-1
3	2-1	2-1	1-1-1	1-1-1
4	3-1	3-1	1-2-1	1-2-1
5	3-2	4-1	2-2-1	2-2-1
6	3-3	4-2	2-3-1	3-2-1
7	4-3	4-3	2-4-1	Bye
8	4-4	5-3	2-5-1	4-2-1
9	4-5	Bye	2-6-1	5-2-1
10	Bye	5-4	3-6-1	6-2-1
11	5-5	5-5	Bye	7-2-1
12	6-5	5-6	4-6-1	7-3-1
13	7-5	5-7	4-7-1	7-4-1
14	7-6	5-8	5-7-1	7-5-1
15	8-6	6-8	6-7-1	8-5-1
16	9-6	6-9	7-7-1	8-6-1
17	10-6	6-10	7-8-1	9-6-1



STEELERS NFL RANKINGS (1970-2020)

	OFFENSE			DEFENSE			TURNOVERS
Year	Total	Rushing	Passing	Total	Rushing	Passing	Ratio (Ranking)
1970	20	12	18	14	12	17	-10
1971	17	13	14t	18	5	26	+7
1972	13	2	22	8	6	10	+22
1973	11	8	15	4	5	5	+15
1974	8	2	21	1	6	1	+7
1975	7	2	14	4	8	4	+2
1976	9	1	22	1	1	6	+15
1977	4	7	5	7	5	12	-5
1978	8t	14	12	3	2	12	+11
1979	1	2	2	2	4	10	-10
1980	6	15	6	12	7	22	-2
1981	11	5	13	22	8	26	-5
1982	8	8	17	17	1	23	0
1983	22	4	27	3	7	5	+2
1984	8	6t	15	5	4	15	+2 (11)
1985	13	13	13	6	12	2	-1
1986	20	7	24	18	15	18	-3 (16)
1987	25	5	28	13	4	23	+11 (4t)
1988	15	6	21	28	14	27	-6 (22t)
1989	28	18	28	19	19t	16	+11 (3t)
1990	22	13	25	1	11	10	+10 (5)
1990	20	17	18	22	11	26	0 (11t)
1991	9	4	21	13	17t	8	+11 (2)
1992	7		13			15	+11 (3t)
1993		6	23	2	7	3	
1994	13	12		3		6	+14 (1)
	6		27		2	5	0 (14t)
1996	15	1		2	3		+7 (7t)
1997	6	7	23	6	1	18	+1 (14)
1998	25	,	29	12	13	18	-3 (18)
1999	22	10	26	11	26	4	+3 (12t)
2000	18	4	29	7	12	9	+14 (6)
2001	3	1	21	1	1	4	+7 (9t)
2002	4	9	7	3	1	20	0 (15t)
2003	22	31	14	9	12	11	-3 (21)
2004	16	2	28	1	1	4	+11 (5t)
2005	15	5	24	4	3	16	+7 (9t)
2006	7	10	9	9	3	20	-8 (27t)
2007	17	3	22	1	3	3	+3 (12)
2008	22	23	17	1	2	1	+4 (11t)
2009	7	19	9	5	3	16	-3 (20)
2010	14	11	14	2	1	12	+17 (2)
2011	12	14	10	1	8	1	-13 (28t)
2012	21	26	14	1	2	1	-10 (24t)
2013	20	27t	12	13	21	9	-4 (20t)
2014	2	16	2	18	6	27	0 (16t)
2015	3	16	3	21	5	30	+2 (16)
2016	7	14	5t	12	13	16	+5 (9t)
2017	3	20	3	5	10	5	+2 (14)
2018	4	31	2	6	6	10	-11 (28)
2019	30	29	31	5	14	3	+8 (7)
2020	24t	32	15	3	11	3	+9 (3t)



ASTRO	DOME	KINGDO)ME	SILVE	RDOME	METR	ODOME	SUPER	DOME	LUCAS	OIL
										STADI	JM*
Year	Result	Year	Result	Year	Result	Year	Result	Year	Result	Year	Result
1970	W (7-3)	1981	L (24-21)	1983	L (45-3)	1986	L (31-7)	1981	W (20-6)	1984	L (17-16)
1971	L (29-3)	1982	L (16-0)	1989	W (22-3)	1993	W (45-17)	1984	L (27-24)	1991	W (21-3)
1972	W (9-3)	1983	W (27-21)	1998	L (19-16, OT)	2005	W (18-3)	1990	W (9-6)	2005	L (26-7)
1973	W (36-7)	1986	L (30-0)		Record: 1-2		Record: 2-1	2002	L (32-29)	^2005	W (21-18)
1974	W (13-7)	1993	L (16-6)					2010	L (20-10)	2011	W (23-20)
1975	W (32-9)		Record: 1-4					2018	L (31-28)	2016	W (28-7)
1976	W (21-0)								Record: 2-4	2017	W (20-17)
1977	L (27-10)										Record: 5-2
1978	W (13-3)										
1979	L (20-17)										
1980	L (6-0)										
1981	L (21-20)										
1982	W (24-10)										
1983	W (40-28)										
1984	L (23-20, OT)										1
1985	W (30-7)										1
1986	W (22-16, OT)										1
1987	L (24-16)										
1988	W (37-24)										
1989	L (27-0)										
^1989	W (26-23, OT)										
1990	L (34-14)										
1991	L (31-6)										
1992	W (29-24)										
1993	L (23-3)										
1994	W (12-9, OT)										
1995	W (34-17)										
1996	L (23-13)										
1770	Record: 16-12										
	necoru. 10-12										
GEORG	IA DOME		RD JONES	FORD	FIELD	NRG S	TADIUM***			AT&T	STADIUM
		DOME*						STADII	_		
Year	Result	Year	Result	Year	Result	Year	Result	Year	Result	Year	Result
1996	W (20-17)	2007	W (41-24)	+2005	W (21-10)	2005	W (27-7)	2007	L (21-14)	#2010	L (31-25)
2006	L (41-38, OT)	2015	W (12-6)	2009	W (28-20)	2011	L (17-10)	2011	W (32-20)	2012	L (27-24, OT)
2014	W (27-20)		Record: 2-0	2017	W (20-15)	2017	W (34-6)	2019	W (23-17)	2020	W (24-19)
	Record: 2-1				Record: 3-0		Record: 2-1		Record: 2-1		Record: 1-2

^{*}The Colts formerly played at the RCA Dome (1984-2008), which was originally named the Hoosier Dome (switched names in 1994).





^{**}The Edward Jones Dome was formerly the TWA Dome and the Dome at America's Center (switched names in 2002).

^{**}NRG Stadium was formerly Reliant Stadium (switched names in 2014).

[^]Playoff Game

⁺Super Bowl XL

[#] Super Bowl XLV



RUSHING COMBINATIONS (1969-2020)

Year	Player	Att.	Yds.	Avg.	TD	Long
2020	James Conner	169	721	4.3	6	59
	Benny Snell	111	368	3.3	4	30
	Total	280	1,089	3.9	10	59
2019	James Conner	116	464	4.0	4	25
	Benny Snell Jr.	108	426	3.9	2	23
	Total	224	890	4.0	6	25
2018	James Conner	215	973	4.5	12	30
	Jaylen Samuels	56	256	4.6	0	25
	Total	271	1,229	4.5	12	30
2017	Le'Veon Bell	321	1,291	4.0	9	27
	James Conner	32	144	4.5	0	23
	Total	353	1,435	4.1	9	27
2016	Le'Veon Bell	261	1,268	4.9	7	44
	DeAngelo Williams	98	343	3.5	4	17
	Total	359	1,611	4.5	11	44
2015	DeAngelo Williams	200	907	4.5	11	55
	Le'Veon Bell	113	556	4.9	3	42
	Total	313	1,463	4.7	14	55
2014	Le'Veon Bell	290	1,361	4.7	8	81
	LeGarrette Blount	65	266	4.1	2	50
	Total	355	1,627	4.6	10	81
2013	Le'Veon Bell	244	860	3.5	8	43
	Jonathan Dwyer	49	197	4.0	0	30
	Total	293	1,057	3.6	8	43
2012	Jonathan Dwyer	156	623	4.0	2	34
	Isaac Redman	110	410	3.7	2	28
	Total	266	1,033	3.9	4	34
2011	Rashard Mendenhall	228	928	4.1	9	68
	Isaac Redman	110	479	4.4	3	27
	Total	338	1,407	4.2	12	68
2010	Rashard Mendenhall	324	1,273	3.9	13	50t
	Isaac Redman	52	247	4.8	0	23
	Total	376	1,520	4.0	13	50t
2009	Rashard Mendenhall	242	1,108	4.6	7	60
	Willie Parker	98	389	4.0	0	34
	Total	340	1,497	4.4	7	60
2008	Willie Parker	210	791	3.8	5	34t
	Mewelde Moore	140	588	4.2	5	32t
	Total	350	1,379	3.9	10	34t
2007	Willie Parker	321	1,316	4.1	2	32
	Najeh Davenport	107	499	4.7	5	45
	Total	428	1,815	4.2	7	45
2006	Willie Parker	337	1,494	4.4	13	76
	Najeh Davenport	60	221	3.7	1	48
	Total	397	1,715	4.3	14	76
2005	Willie Parker	255	1,202	4.7	4	80t
	Jerome Bettis	110	368	3.3	9	39
	Total	365	1,570	4.3	13	80t
2004	Jerome Bettis	250	941	3.8	13	29
	Duce Staley	192	830	4.3	1	38
	Total	442	1,771	4.0	14	38
2003	Jerome Bettis	246	811	3.3	7	21
	Amos Zereoue	132	433	3.3	2	22
	Total	378	1,244	3.3	9	22
2002	Amos Zereoue	193	762	3.9	4	42
	Jerome Bettis	187	666	3.6	9	41t
	Total	380	1,428	3.8	13	42
2001	Jerome Bettis	225	1,072	4.8	4	48
	Kordell Stewart	96	537	5.6	5	48t
i	Total	321	1,609	5.0	9	48t

Year	Player	Att.	Yds.	Avg.	TD	Long
2000	Jerome Bettis	355	1,341	3.8	8	30
	Kordell Stewart	78	436	5.6	7	45t
	Total	433	1,777	4.1	15	45t
1999	Jerome Bettis	299	1,091	3.6	7	35
	Richard Huntley	93	567	6.1	5	52
	Total	392	1,658	4.2	12	52
1998	Jerome Bettis	316	1,185	3.8	3	42
	Kordell Stewart	81	406	5.0	2	56
	Total	397	1,591	4.1	5	56
1997	Jerome Bettis	375	1,665	4.4	7	34
1,,,,	Kordell Stewart	88	476	5.4	11	74t
	Total	463	2,141	4.6	18	74t
1996	Jerome Bettis	320	1,431	4.5	11	50t
1,,,,	Erric Pegram	97	509	5.2	1	27
	Total	417	1,940	4.6	12	50t
1995	Erric Pegram	213	813	3.8	5	38
1773	Bam Morris	148	559	3.8	9	30t
	Total	361	1,372	3.8	14	38
1994	Barry Foster	216	851	3.9	5	29t
1777	Bam Morris	198	836	4.2	7	20
	Total	414	1,687	4.1	12	29t
1993	Leroy Thompson	205	763	3.7	3	36
1773	Barry Foster	177	711	4.0	8	38
	Total	382	1,474	3.8	11	38
1992	Barry Foster	390	1,690	4.3	11	69
1772	Leroy Thompson	35	157	4.5	1	25
	Total	425	1,847	4.3	12	69
1991	Merril Hoge	165	610	3.7	2	24
וללו	Barry Foster	96	488	5.1	1	56t
	Total	261	1,098	4.2	3	56t
1990	Merril Hoge	203	772	3.8	7	41t
1990	Tim Worley	109	418	3.8	0	38
	Total	312	1,190	3.8	7	41t
1989	Tim Worley	195	770	3.9	5	38
1707	Merril Hoge	186	621	3.3	8	31
	Total	381	1,391	3.7	13	38
1988	Merril Hoge	170	705	4.1	3	20
1700	Warren Williams	87	409	4.7	0	33
	Total	257	_	4.3	3	33
1987	Earnest Jackson	180	1,114 696	3.9	1	39
190/					3	
	Frank Pollard	128	536	4.2		33
1986	Total Earnest Jackson	308	1,232 910	4.0	4 5	39
1700	Walter Abercrombie	216 214	877	4.2	6	38t
	Total	430	_		11	38t
1005	Frank Pollard		1,787 991	4.2 4.3		
1985		233			7	56
	Walter Abercrombie	227	851	3.8	_	32t
1984	Total Frank Pollard	460 213	1,842	4.0	10	56
1984						
	Walter Abercrombie	145	610	4.2	1	31
1003	Total	358	1,461	4.1	7	52
1983	Franco Harris	279	1,007	3.6	5	19
	Frank Pollard	135	608	4.5	4	32
1002	Total	414	1,615	3.9	9	32
1982	Franco Harris	140	604	4.3	2	21
	Frank Pollard	62	238	3.8	2	18
1004	Total	202	842	4.2	4	21
1981	Franco Harris	242	987	4.1	8	50
	Frank Pollard	123	570	4.6	2	29
	Total	365	1,557	4.3	10	50



RUSHING COMBINATIONS (1969-2020)

Year	Player	Att.	Yds.	Avg.	TD	Long
1980	Franco Harris	208	789	3.8	4	26
	Rocky Bleier	78	340	4.4	1	19
	Total	286	1,129	3.9	5	26
1979	Franco Harris	267	1,186	4.4	11	71t
	Sidney Thornton	118	585	5.0	6	75
	Total	385	1,771	4.6	17	75
1978	Franco Harris	310	1,082	3.5	8	37
	Rocky Bleier	165	633	3.8	5	24
	Total	475	1,715	3.6	13	37
1977	Franco Harris	300	1,162	3.9	11	61t
	Rocky Bleier	135	465	3.4	4	16
	Total	435	1,627	3.7	15	61t
1976	Franco Harris	289	1,128	3.9	14	30
	Rocky Bleier	220	1,036	4.7	5	28
	Total	509	2,164	4.3	19	30
1975	Franco Harris	262	1,006	3.8	10	36
	Rocky Bleier	140	528	3.8	2	17
	Total	402	1,534	3.8	12	36
1974	Franco Harris	208	1,006	4.8	5	54
	Rocky Bleier	88	373	4.2	2	18
	Total	296	1,379	4.6	7	54
1973	Franco Harris	188	698	3.7	3	35
	Preston Pearson	132	554	4.2	2	47
	Total	320	1,252	3.9	5	47
1972	Franco Harris	188	1,055	5.6	10	75t
	Frenchy Fuqua	150	665	4.4	4	47
	Total	338	1,720	5.1	14	75t
1971	Frenchy Fuqua	155	625	4.0	4	30
	Preston Pearson	131	605	4.6	2	27
	Total	286	1,230	4.3	6	30
1970	Frenchy Fuqua	138	691	5.0	7	85
	Preston Pearson	173	503	2.9	2	30
	Total	311	1,194	3.8	9	85
1969	Dick Hoak	151	531	3.5	2	13
	Earl Gros	116	343	3.0	4	16
	Total	267	874	3.3	6	16



RECEIVING COMBINATIONS (1969-2020)

Year	Player	Att.	Yds.	Avg.	TD	Long
2020	Diontae Johnson	88	923		7	46
2020	Chase Claypool	62	873	10.5	9	84t
		150			16	
2010	Total		1,796	12.0		84t
2019	Diontae Johnson	59	680	11.5	5	45t
	Jaylen Samuels	47	305	6.5	1	27
	Total	106	985	9.3	6	45t
2018	JuJu Smith-Schuster	111	1,426	12.8	7	97t
	Antonio Brown	104	1,297	12.5	15	78t
	Total	215	2,723	12.7	22	97t
2017	Antonio Brown	101	1,533	15.2	9	57
	Le'Veon Bell	85	655	7.7	2	42
	Total	186	2,188	11.8	11	57
2016	Antonio Brown	106	1,284	12.1	12	51
	Le'Veon Bell	75	616	8.2	2	32
	Total	181	1,900	10.5	14	51
2015	Antonio Brown	136	1,834	13.5	10	59
	Heath Miller	60	535	8.9	2	27
	Total	196	2,369	12.1	12	59
2014	Antonio Brown	129	1,698	13.2	13	63t
	Le'Veon Bell	83	854	10.3	3	38
	Total	212	2,552	12.0	16	63t
2013	Antonio Brown	110	1,499	13.6	8	56
	Emmanuel Sanders	67	740	11.0	6	55t
	Total	177	2,239	12.6	14	55t
2012	Heath Miller	71	816	11.5	8	43
	Antonio Brown	66	787	11.9	5	60t
	Total	137	1,603	11.7	13	60t
2011	Mike Wallace	72	1,193	16.6	8	95t
2011	Antonio Brown	69	1,108	16.1	2	79t
	Total	141	2,301	16.3	10	95t
2010	Mike Wallace	60	1,257	21.0	10	56t
2010	Hines Ward	59	755	12.8	5	43
	Total	119	_	16.9	15	56t
2000			2,012	_		
2009	Hines Ward	95	1,167	12.3	6 5	54
	Santonio Holmes	79	1,248	15.8		57
••••	Total	174	2,415	13.9	11	57
2008	Hines Ward	81	1,043	12.9	7	49
	Santonio Holmes	55	821	14.9	5	48
	Total	136	1,864	13.7	12	49
2007	Hines Ward	71	732	10.3	7	25
	Santonio Holmes	52	942	18.1	8	83
	Total	123	1,674	13.6	15	83
2006	Hines Ward	74	975	13.2	6	70t
	Santonio Holmes	49	824	16.8	2	67t
	Total	123	1,799	14.6	8	70t
2005	Hines Ward	69	975	14.1	11	85t
	Antwaan Randle El	35	558	15.9	1	63t
	Total	104	1,533	14.7	12	85t
2004	Hines Ward	80	1,004	12.6	4	58
	Antwaan Randle El	43	601	14.0	3	39
	Total	123	1,605	13.0	7	58
2003	Hines Ward	95	1,163	12.2	10	50
	Plaxico Burress	60	860	14.3	4	47
	Total	155	2,023	13.1	14	50
2002	Hines Ward	112	1,329	11.9	12	72t
	Plaxico Burress	78	1,325	17.0	7	62t
	Total	190	2,654	13.9	19	72t
2001	Hines Ward	94	1,003	10.7	4	34
200 I	Plaxico Burress	66	1,003	15.3	6	43
						43
	Total	160	2,011	15.3	10	40

Year	Player	Att.	Yds.	Avg.	TD	Long
2000	Hines Ward	48	672	14.0	4	77t
	Bobby Shaw	40	672	16.8	4	45t
	Total	88	1,344	15.3	8	77t
1999	Troy Edwards	61	714	11.7	5	41
	Hines Ward	61	638	10.5	7	42
	Total	122	1,352	11.1	12	42
1998	Courtney Hawkins	66	751	11.4	1	53
.,,,	Charles Johnson	65	815	12.5	7	55t
	Total	131	1,566	11.9	8	55t
1997	Yancey Thigpen	79	1,398	17.7	7	69t
1771	Charles Johnson	46	568	12.3	2	49
	Total	125	1,966	15.7	9	69t
1006						
1996	Andre Hastings	72	739	10.3	6	38
	Charles Johnson	60	1,009	16.8	3	70t
	Total	132	1,747	13.2	9	70t
1995	Yancey Thigpen	85	1,307	15.4	5	43
	Andre Hastings	48	502	10.5	1	36
	Total	133	1,809	13.6	6	43
1994	John L. Williams	51	378	7.4	2	23
	Eric Green	46	618	13.4	4	46
	Total	97	996	10.3	6	46
1993	Eric Green	63	942	15.0	5	71t
	Dwight Stone	41	587	14.3	2	44
	Total	104	1,529	14.7	7	71t
1992	Jeff Graham	49	711	14.5	1	51
1772	Barry Foster	36	344	9.6	0	42
	Total	85	1,055	12.4	1	51
1001	Louis Lipps	55	671	12.2	2	35
1991			379			
	Merril Hoge	49		7.7	2	25
1000	Total	104	1,050	10.1	3	35
1990	Louis Lipps	50	682	13.6	3	37
	Merril Hoge	40	342	8.6	3	27
	Total	90	1,024	11.4	6	37
1989	Louis Lipps	50	944	18.9	5	79t
	Rodney Carter	38	267	7.0	3	22t
	Total	88	1,211	13.7	8	79t
1988	Louis Lipps	50	973	19.5	5	89t
	Merril Hoge	50	487	9.7	3	40
	Total	100	1,460	14.6	8	89t
1987	John Stallworth	41	521	12.7	2	45
	Walter Abercrombie	24	209	8.7	0	24
	Total	65	730	11.2	2	45
1986	Walter Abercrombie	47	395	8.4	2	27
.,,,,	Louis Lipps	38	590	15.5	2	48
	Total	85	985	11.6	4	48
1985	John Stallworth	75	937	12.5	5	41
1703		59	1,134	_	12	51
	Louis Lipps Total	_	<u> </u>	19.2		_
1004		134	2,071	15.5	17	51
1984	John Stallworth	80	1,395	17.4	11	51
	Louis Lipps	45	860	19.1	9	80t
	Total	125	2,255	18.0	20	80t
1983	Calvin Sweeney	39	577	14.8	5	42
	Bennie Cunningham	35	442	12.6	3	25
	Total	74	1,019	13.8	8	42
1982	Franco Harris	31	249	8.0	0	20
	John Stallworth	27	441	16.3	7	74t
		F0	690	11.9	7	74t
	Total	58	090	11.5		/41
1981	Total John Stallworth	63	1,098	17.4	5	55
1981				_	_	

y @Steelers
 y @Steelers
 Q @Steelers
 Q @Steelers



RECEIVING COMBINATIONS (1969-2020)

Year	Player	Att.	Yds.	Avg.	TD	Long
1980	Lynn Swann	44	710	16.1	7	68t
	Jim Smith	37	711	19.2	9	45t
	Total	81	1,421	17.5	16	68t
1979	John Stallworth	70	1,183	16.9	8	65t
	Lynn Swann	41	808	19.7	5	65
	Total	111	1,991	17.9	13	65t
1978	Lynn Swann	61	880	14.4	11	62
	John Stallworth	41	798	19.5	9	70
	Total	102	1,678	16.5	20	70
1977	Lynn Swann	50	789	15.8	7	47
	John Stallworth	44	784	17.8	7	49t
	Total	94	1,573	16.7	14	49t
1976	Lynn Swann	28	516	18.4	3	47
	Rocky Bleier	24	294	12.3	0	32
	Total	52	810	15.6	3	47
1975	Lynn Swann	49	781	15.9	11	43t
	Franco Harris	28	214	7.6	1	44t
	Total	77	995	12.9	12	44t
1974	Frank Lewis	30	365	12.2	4	31t
	Franco Harris	23	200	8.7	1	31t
	Total	53	565	10.7	5	31t
1973	Ron Shanklin	30	711	23.7	10	67
	Frank Lewis	23	409	17.8	3	53t
	Total	53	1,120	21.1	13	67
1972	Ron Shanklin	38	669	17.6	3	57t
	Frank Lewis	27	391	14.5	5	52
	Total	65	1,060	16.3	8	57t
1971	Ron Shanklin	49	652	13.3	6	42
	Frenchy Fuqua	49	427	8.7	1	40
	Total	98	1,079	11.0	7	42
1970	Ron Shanklin	30	691	23.0	4	81
	Dave Smith	30	458	15.3	2	87
	Total	60	1,149	19.2	6	87
1969	Roy Jefferson	67	1,079	16.1	9	63
	J.R. Wilson	20	373	18.7	0	52
	Total	87	1,452	16.7	9	63



REGULAR-SEASON STARTING QB RECORD (1969-2020)

Year	Player	Record
1969	Terry Hanratty	0-5
1970	Terry Hanratty	2-4
	Terry Bradshaw	3-5
1971	Terry Hanratty	1-0
	Terry Bradshaw	5-8
1972	Terry Bradshaw	11-3
1973	Terry Hanratty	2-2
	Terry Bradshaw	8-1
	Joe Gilliam	0-1
1974	Terry Hanratty	1-0
	Terry Bradshaw	5-2
	Joe Gilliam	4-1-1
1975	Terry Bradshaw	12-2
1976	Terry Bradshaw	4-4
	Mike Kruczek	6-0
1977	Terry Bradshaw	9-5
1978	Terry Bradshaw	14-2
1979	Terry Bradshaw	12-4
1980	Terry Bradshaw	9-6
	Cliff Stoudt	0-1
1981	Terry Bradshaw	8-6
	Mark Malone	0-2
1982	Terry Bradshaw	6-3
1983	Terry Bradshaw	1-0
	Cliff Stoudt	9-6
1984	David Woodley	3-4
	Mark Malone	6-3
1985	David Woodley	4-2
	Mark Malone	3-5
	Scott Campbell	0-2
1986	Mark Malone	6-8
	Bubby Brister	0-2
1987	Mark Malone	6-6
	Steve Bono	2-1
1988	Bubby Brister	4-9
	Todd Blackledge	1-2
1989	Bubby Brister	8-6
	Todd Blackledge	1-1
1990	Bubby Brister	9–7
1991	Bubby Brister	5-3
	Neil O'Donnell	2-6
1992	Neil O'Donnell	9–3
	Bubby Brister	2-2
1993	Neil O'Donnell	9-6
	Mike Tomczak	0–1
1994	Neil O'Donnell	10-4
	Mike Tomczak	2-0
1995	Neil O'Donnell	9-3

1773	INCII O DOIIIICII	7 3	
Name (Years)		Record	
Ben Roethlisberger (20	004-20)	156-74-1	
Terry Bradshaw (1970-	-83)	107-51	
Kordell Stewart (1995-	-02)	45-29	
Neil O'Donnell (1990-	95)	39-22	
Bubby Brister (1986-9	2)	28-29	
Mark Malone (1981-8	7)	21-24	
Tommy Maddox (2002	2-05)	16-16-1	
Mike Tomczak (1993-9	99)	15-12	
Cliff Stoudt (1977-83)		10-7	
David Woodley (1984-	85)	7-6	
Mike Kruczek (1976-7	9)	6-0	
Charlie Batch (2002-1	2)	6-3	
Terry Hanratty (1969-7	75)	6-11	

Year	Player	Record
	Mike Tomczak	2-2
1996	Mike Tomczak	10-5
	Jim Miller	0-1
1997	Kordell Stewart	11-5
1998	Kordell Stewart	7-9
1999	Kordell Stewart	5-6
	Mike Tomczak	1-4
2000	Kordell Stewart	7-4
	Kent Graham	2-3
2001	Kordell Stewart	13-3
2002	Tommy Maddox	8-3-1
	Kordell Stewart	2-2
2003	Tommy Maddox	6-10
2004	Ben Roethlisberger	13-0
	Tommy Maddox	2-1
2005	Ben Roethlisberger	9-3
	Charlie Batch	2-0
	Tommy Maddox	0-2
2006	Ben Roethlisberger	7-8
	Charlie Batch	1-0
2007	Ben Roethlisberger	10-5
	Charlie Batch	0-1
2008	Ben Roethlisberger	12-4
2009	Ben Roethlisberger	9-6
	Dennis Dixon	0-1
2010	Ben Roethlisberger	9-3
	Dennis Dixon	2-0
	Charlie Batch	1-1
2011	Ben Roethlisberger	11-4
	Charlie Batch	1-0
2012	Ben Roethlisberger	7-6
	Charlie Batch	1-1
	Byron Leftwich	0-1
2013	Ben Roethlisberger	8–8
2014	Ben Roethlisberger	11-5
2015	Ben Roethlisberger	7-4
	Mike Vick	2-1
	Landry Jones	1-1
2016	Ben Roethlisberger	10-4
	Landry Jones	1-1
2017	Ben Roethlisberger	12-3
	Landry Jones	1-0
2018	Ben Roethlisberger	9-6-1
2019	Ben Roethlisberger	0-2
	Mason Rudolph	5-3
	Devlin Hodges	3-3
2020	Ben Roethlisberger	12-3
	Mason Rudolph	0-1

Name (Years)	Record
Mason Rudolph (2018-19)	5-4
Joe Gilliam (1972-75)	4-2-1
Devlin Hodges (2019)	3-3
Mike Vick (2015)	2-1
Dennis Dixon (2008–11)	2-1
Steve Bono (1987-88)	2-1
Landry Jones (2013–17)	3-2
Kent Graham (2000)	2-3
Todd Blackledge (1988-89)	2-3
Byron Leftwich (2008, 2010-12)	0-1
Jim Miller (1995-96)	0-1
Scott Campbell (1984-86)	0-2













	CAREER TOTAL Y.	ARDS FROM	M SCRIMM	AGE
Rank	Player	Total Yards	Rush	Receiving
1.	Franco Harris (1972-83)	14,234	11,950	2,284
2.	Hines Ward (1998-11)	12,511	428	12,083
3.	Jerome Bettis (1996-05)	11,377	10,571	806
4.	Antonio Brown (2010-18)	11,326	119	11,207
5.	John Stallworth (1974-87)	8,834	111	8,723
6.	Le'Veon Bell (2013-17)	7,996	5,336	2,660
7.	Heath Miller (2005-15)	6,577	8	6,569
8.	Louis Lipps (1984-91)	6,406	388	6,018
9.	Willie Parker (2004-09)	6,075	5,378	697
10.	Lynn Swann (1974-82)	5,534	72	5,462
11.	Dick Hoak (1961-70)	5,417	3,965	1,452
12.	John Henry Johnson (1960-65)	5,195	4,381	814
13.	Merril Hoge (1987-93)	5,169	3,115	2,054
14.	Rocky Bleier (1968, 1971-80)	5,159	3,865	1,294
15.	Elbie Nickel (1947-57)	5,131	0	5,131
16.	Ray Mathews (1951-59)	4,976	1,057	3,919
17.	Frank Pollard (1980-88)	4,861	3,989	872
18.	Barry Foster (1990-94)	4,747	3,943	804
19.	Buddy Dial (1959-63)	4,737	14	4,723
20.	Walter Abercrombie (1982-87)	4,696	3,343	1,353

	ACTIVE TOTAL YA	RDS FROM	SCRIMMA	GE
Rank	Player	Total Yards	Rush	Receiving
1.	JuJu Smith-Schuster (2017-20)	3,739	13	3,726
2.	James Conner (2017–20)	3,265	2,302	963
3.	Diontae Johnson (2019-20)	1,659	56	1,603
4.	Ben Roethlisberger (2004-20)	1,356	1,368	-12
5.	James Washington (2018-20	1,344	0	1,344
6.	Vance McDonald (2017-20)	1,172	2	1,170
7.	Jaylen Samuels (2018–20)	1,009	459	550
8.	Chase Claypool (2020)	889	16	873
9.	Benny Snell Jr. (2019-20)	878	794	84
10.	Eric Ebron (2020)	558	0	558
11.	Anthony McFarland Jr. (2020)	167	113	54
12.	Ray-Ray McCloud (2020)	142	65	77
13.	Trey Edmunds (2019-20)	140	92	48
14.	Deon Cain (2019)	72	0	72
15.	Devlin Hodges (2019)	68	68	0
16.	Mason Rudolph (2018-20)	36	36	0
17.	Joshua Dobbs (2018)	31	31	0
18.	Zach Gentry (2019–20)	4	0	4
19.	Alejandro Villanueva (2014-20)	2	0	2

	CAREER F	RUSHIN	G YARDS	3	
Rank	Player	Att.	Yds.	Avg.	TDs
1.	Franco Harris (1972-83)	2,881	11,950	4.1	91
2.	Jerome Bettis (1996-05)	2,683	10,571	3.9	78
3.	Willie Parker (2004-09)	1,253	5,378	4.3	24
4.	Le'Veon Bell (2013-17)	1,229	5,336	4.3	35
5.	John Henry Johnson (1960-65)	1,006	4,381	4.4	26
6.	Frank Pollard (1980-88)	953	3,989	4.2	20
7.	Dick Hoak (1961–70)	1,132	3,965	3.5	25
8.	Barry Foster (1990-94)	915	3,943	4.3	26
9.	Rocky Bleier (1968, 1971-80)	928	3,865	4.2	23
10.	Rashard Mendenhall (2008-12)	864	3,549	4.1	29
11.	Walter Abercrombie (1982-87)	842	3,343	4.0	22
12.	Fran Rogel (1950-57)	900	3,271	3.6	17
13.	Merril Hoge (1987-93)	819	3,115	3.8	21
14.	John Fuqua (1970-76)	699	2,942	4.2	21
15.	Tom Tracy (1958-63)	737	2,717	3.7	15
16.	Kordell Stewart (1995-02)	496	2,561	5.2	35
17.	James Conner (2017-20)	532	2,302	4.3	22
18.	Terry Bradshaw (1970-83)	444	2,257	5.1	32
19.	Preston Pearson (1970-74)	573	2,243	3.9	8
20.	Lynn Chandnois (1950-56)	593	1,934	3.3	16

	ACTIVE R	USHING	YARDS		
Rank	Player	Att.	Yds.	Avg.	TDs
1.	James Conner (2017-20)	532	2,302	4.3	22
2.	Ben Roethlisberger (2004-20)	495	1,367	2.8	19
3.	Benny Snell Jr. (2020)	219	794	3.6	6
4.	Jaylen Samuels (2018–20)	131	459	3.5	1
5.	Anthony McFarland (2020)	33	113	3.4	0
5.	Trey Edmunds (2020)	22	92	4.2	0
7.	Devlin Hodges (2019)	21	68	3.2	0
8.	Ray-Ray McCloud (2020)	4	65	16.3	0
9.	Diontae Johnson (2020)	7	56	8.0	0
10.	Mason Rudolph (2018–19)	28	36	1.3	0
11.	Joshua Dobbs (2018, '00)	6	31	5.2	0
12.	Chase Claypool (2020)	10	16	1.6	2
13.	JuJu Smith-Schuster (2017-20)	1	13	13.0	0
14.	Vance McDonald (2017-20)	1	2	2.0	0



Devlin Hodges (2019)

160

100

Sandor	ALL-TIME INDIVIDUAL	LEADERS
		CARE

				REER PASSING				
Rank	Player	Att.	Comp.	Yards	Pct.	TDs	Int.	Rtg.
1.	Ben Roethlisberger (2004-20)	7,838	5,050	60,349	64.4	396	201	94.0
2.	Terry Bradshaw (1970–83)	3,901	2,025	27,989	51.9	212	210	70.9
3.	Kordell Stewart (1995-02)	2,107	1,190	13,328	56.5	70	72	72.3
4.	Neil O'Donnell (1990-95)	1,871	1,069	12,867	57.1	68	39	81.8
).	Bubby Brister (1986-92)	1,477	776	10,104	52.5	51	57	69.8
ó.	Bobby Layne (1958-62)	1,156	569	9,030	49.2	66	81	65.5
' .	Jim Finks (1949-55)	1,382	661	8,622	47.8	55	88	54.7
8.	Mark Malone (1980-87)	1,374	690	8,582	50.2	54	68	62.4
).	Tommy Maddox (2001-05)	1,036	603	7,139	58.2	42	40	76.7
0.	Mike Tomczak (1993–99)	973	546	6,649	56.1	37	43	71.6
1.	Ed Brown (1962-65)	736	339	5,821	46.1	38	50	62.3
2.	Bill Nelsen (1963-67)	591	274	4,440	46.4	27	30	66.1
3.	Dick Shiner (1968-69)	513	245	3,278	47.8	25	27	62.8
4.	Cliff Stoudt (1977-83)	479	244	3,217	50.9	14	28	57.9
5.	David Woodley (1984-85)	339	179	2,630	52.8	14	21	66.4
6.	Kent Nix (1967-69)	451	217	2,597	48.1	14	33	46.0
7.	Terry Hanratty (1969-75)	417	159	2,478	38.1	24	34	43.8
8.	Earl Morrall (1957-58)	335	155	2,175	46.3	12	19	56.0
9.	Joe Gilliam (1972-75)	331	147	2,103	44.4	9	17	53.2
20.	Charlie Batch (2002–12)	278	165	2,069	59.4	12	12	79.0
			ACT	TIVE PASSING	YARDS			
Rank	Player	Att.	Comp.	Yards	Pct.	TDs	Int.	Rtg.
	Ben Roethlisberger (2004-20)	7,838	5,050	60,349	64.4	396	201	94.0
)	Mason Rudolph (2018-20)	287	179	1,774	62.4	13	9	81.8
	_ , , , , , , , , , , , , , , , , , , ,					_		

1,063

62.5

8

71.4



	CAREER RECEIVING YARDS					
Rank	Player	No.	Yds.	Avg.	TDs	
1.	Hines Ward (1998–11)	1,000	12,083	12.1	85	
2.	Antonio Brown (2010-18)	837	11,207	13.4	74	
3.	John Stallworth (1974–87)	537	8,723	16.2	63	
4.	Heath Miller (2005–15)	592	6,569	11.1	45	
5.	Louis Lipps (1984-91)	358	6,018	16.8	39	
6.	Lynn Swann (1974–82)	336	5,462	16.3	51	
7.	Elbie Nickel (1947-57)	329	5,131	15.6	37	
8.	Buddy Dial (1959-63)	219	4,723	21.6	42	
9.	Plaxico Burress (2000-04, 2012-13)	264	4,206	15.9	23	
10.	Mike Wallace (2009–12)	235	4,042	17.2	32	
11.	Ray Matthews (1951–59)	230	3,919	17.0	34	
12.	Santonio Holmes (2006-09)	235	3,835	16.3	20	
13.	Roy Jefferson (1965-69)	199	3,671	18.4	29	
14.	Yancy Thigpen (1992-97)	222	3,651	16.4	21	
15.	JuJu Smith-Schuster (2017-20)	308	3,726	12.1	26	
16.	Charles Johnson (1994–98)	247	3,400	13.8	15	
17.	Bennie Cunningham (1976-85)	202	2,879	14.3	20	
18.	Le'Veon Bell (2013-17)	312	2,660	8.5	7	
19.	Franco Harris (1972-83)	306	2,284	7.5	9	
20.	Merril Hoge (1987-93)	241	2,054	8.5	13	

	ACTIVE RECEIVING YARDS					
Rank	Player	No.	Yds.	Avg.	TDs	
1.	JuJu Smith-Schuster (2017-20)	308	3,726	12.1	26	
2.	Diontae Johnson (2019–20)	147	1,603	10.9	12	
3.	James Washington (2018–20)	90	1,344	14.9	9	
4.	Vance McDonald (2017-20)	117	1,170	10.0	8	
5.	James Conner (2017-20)	124	963	7.8	4	
6.	Chase Claypool (2020)	62	873	14.1	9	
7.	Eric Ebron (2020)	56	558	10.0	5	
8.	Jaylen Samuels (2018–20)	82	550	6.7	4	
9.	Benny Snell Jr. (2019–20)	13	84	6.5	0	
10.	Ray-Ray McCloud (2020)	20	77	3.9	0	
11.	Deon Cain (2019)	5	72	14.4	0	
12.	Anthony McFarland Jr. (2020)	6	54	9.0	0	
13.	Trey Edmunds (2019)	6	48	8.0	0	
14.	Zach Gentry (2019)	1	4	4.0	0	
15.	Alejandro Villanueva (2014–20)	1	2	2.0	1	

	CAREER SCORING								
Rank	Player	TDs	PATs	FGs	Pts				
1.	Gary Anderson (1982-94)	0	416	309	1,343				
2.	Jeff Reed (2002-10)	0	307	204	919				
3.	Roy Gerela (1971-78)	0	293	146	731				
4.	Chris Boswell (2015-20)	0	204	146	642				
5.	Franco Harris (1972-83)	100	0	0	600				
6.	Shaun Suisham (2010–15)	0	173	124	545				
7.	Hines Ward (1998-11)	86	**5	0	526				
8.	Antonio Brown (2010-18)	79	**4	0	482				
	Jerome Bettis (1996-05)	80	**1	0	482				
10.	Norm Johnson (1995-98)	0	137	105	452				
11.	John Stallworth (1974–87)	64	0	0	384				
12.	Kris Brown (1999-01)	0	96	80	336				
13.	Lynn Swann (1974-82)	53	0	0	318				
14.	Mike Clark (1964-67)	0	116	57	287				
15.	Lou Michaels (1961-63)	0	91	62	277				
16.	Heath Miller (2005–15)	45	**3	0	276				
	Louis Lipps (1984-91)	46	0	0	276				
18.	Ray Mathews (1951-59)	43	1	0	@261				
19.	Le'Veon Bell (2013-17)	42	**1	0	254				
20.	Buddy Dial (1959-63)	42	0	0	252				

	ACTIV	e scor	ING		
Rank	Player	TDs	PATs	FGs	Pts
1.	Chris Boswell (2015-20)	0	204	146	642
2.	JuJu Smith-Schuster (2017-20)	27	**2	0	166
3.	James Conner (2017–20)	26	**2	0	160
4.	Ben Roethlisberger (2004-20)	19	0	0	114
5.	Diontae Johnson (2019–20)	13	0	0	78
6.	Chase Claypool (2020)	11	0	0	66
7.	James Washington (2018–20)	9	0	0	54
8.	Vance McDonald (2017–20)	8	0	0	48
9.	Benny Snell Jr. (2019-20)	6	0	0	36
10.	Eric Ebron (2020)	5	**2	0	32
11.	Jaylen Samuels (2018–20)	5	0	0	30
12.	Matthew Wright (2020)	0	7	4	19
13.	Minkah Fitzpatrick (2019–20)	3	0	0	18
14.	Vince Williams (2013–20)	1	0	0	6
	Devin Bush (2019-20)	1	0	0	6
	Bud Dupree (2015-20)	1	0	0	6
	Alejandro Villanueva (2015-20)	1	0	0	6
	Robert Spillane (2019-20)	1	0	0	6
	Joe Haden (2017–20)	1	0	0	6
19.	Derek Watt (2020)	0	0	0	@2

^{**2-}pt. Conversion @ Includes one safety



	CAREER INTERCEPTIONS									
Rank	Player	Int.	Yds.	Avg.	TDs					
1.	Mel Blount (1970-83)	57	736	12.9	2					
2.	Jack Butler (1951–59)	52	827	15.9	4					
3.	Donnie Shell (1974-87)	51	490	9.6	2					
4.	Rod Woodson (1987-96)	38	779	20.5	5					
5.	Dwayne Woodruff (1979-90)	37	689	18.6	3					
6.	Mike Wagner (1971-80)	36	491	13.6	0					
7.	Troy Polamalu (2003-14)	32	398	12.4	3					
	Darren Perry (1992-98)	32	574	17.9	1					
	Jack Ham (1971-82)	32	218	6.8	1					
10.	Jack Lambert (1974-84)	28	243	8.7	0					

	ACTIVE IN	TERCEP'	TIONS		
Rank	Player	Int.	Yds.	Avg.	TDs
1.	Joe Haden (2017–20)	10	59	5.9	1
	Minkah Fitzpatrick (2019–20)	9	207	23.0	2
3.	Mike Hilton (2017-20)	7	51	7.3	0
4.	Sean Davis (2016-20)	5	103	20.6	0
5.	T.J. Watt (2017-20)	4	24	8.0	0
6.	Steven Nelson (2019-20)	3	36	12.0	0
	Cameron Sutton (2017–20)	3	26	8.7	0
	Terrell Edmunds (2018-20)	3	46	15.3	0
9.	Vince Williams (2013–20)	2	30	15.0	1
	Devin Bush (2019-20)	2	6	3.0	0
11.	Trey Edmunds (2019-20)	1	2	2.0	0
	Bud Dupree (2015-20)	1	10	10.0	1
	Stephon Tuitt (2014–20)	1	3	3.0	0
	Cameron Heyward (2011-20)	1	0	0.0	0
	Robert Spillane (2020)	1	33	33.0	1
	Alex Highsmith (2020)	1	2	2.0	0

	CAREER SACKS	
Rank	Player	Sacks
1.	James Harrison (2002, 2004–12, 2014–17)	80.5
2.	Jason Gildon (1994-03)	77.0
3.	Joey Porter (1999-06)	60.0
4.	Keith Willis (1982-91)	59.0
5.	Cameron Heyward (2011-20)	58.0
6.	LaMarr Woodley (2007–13)	57.0
7.	Greg Lloyd (1988-97)	53.5
8.	T. J. Watt (2017-20)	49.5
9.	Aaron Smith (1999-11)	44.0
10.	Bud Dupree (2015-20)	39.5
11.	Lawrence Timmons (2007–16)	35.5
	Kevin Greene (1993-95)	35.5
13.	Stephon Tuitt (2014-20)	33.5
14.	Clark Haggans (2000-07)	32.5
15.	Chad Brown (1993-96, 2006)	31.0
	Mike Merriweather (1982–87)	31.0
17.	Brett Keisel (2002-14)	30.0
	James Farrior (2002–11)	30.0
19.	Jason Worilds (2010–14)	25.5
20.	Keith Gary (1983–88)	25.0

	ACTIVE SACKS	
Rank	Player	Sacks
1.	Cameron Heyward (2011-20)	58.0
2.	T.J. Watt (2017-20	49.5
3.	Bud Dupree (2015-20)	39.5
4.	Stephon Tuitt (2014-20)	33.5
5.	Vince Williams (2013–20)	20.5
6.	Mike Hilton (2017–20)	9.5
7.	Tyson Alualu (2017–20)	7.0
8.	Sean Davis (2016-20)	2.5
9.	Devin Bush (2019–20)	2.0
	Robert Spillane (2020)	2.0
	Cameron Sutton (2017–20)	2.0
	Alex Highsmith (2020)	2.0
13.	Terrell Edmunds (2018-20)	1.0
	Joe Haden (2017-20)	1.0
	Avery Williamson (2020)	1.0
	Chris Wormley (2020)	1.0
	Jayrone Elliott (2020)	1.0



	CAREER FUMBLE RECOVERIES								
Rank	Player	Fum. Rec.	TDs						
1.	Ernie Stautner (1950-63)	23	0						
2.	Jack Ham (1971-82)	21	1						
3.	Donnie Shell (1974-87)	19	2						
4.	John Reger (1955-63)	17	1						
5.	Jack Lambert (1974-84)	16	0						
6.	Carnell Lake (1989-98)	15	2						
	Greg Lloyd (1988-97)	15	0						
	Joe Greene (1969-81)	15	0						
9.	Robin Cole (1977-87)	14	0						
	L.C. Greenwood (1969-81)	14	0						

	ACTIVE FUMB	LE RECOVERIE	S
Rank	Player	Fum. Rec.	TDs
1.	Vince Williams (2013-20)	6	0
2.	Cameron Heyward (2011–20)	5	0
	Mike Hilton (2017-20)	5	0
3.	T.J. Watt (2017-20)	4	0
	Devin Bush (2019-20)	4	1
6.	Bud Dupree (2015-20)	3	0
	Minkah Fitzpatrick (2019–20)	3	1
8.	Steven Nelson (2019–20)	2	0
9.	Jordan Dangerfield (2014–20)	1	0
	Sean Davis (2016-20)	1	0
	Terrell Edmunds (2018–20)	1	0
	Joe Haden (2017-20)	1	0
	Stephon Tuitt (2014-20)	1	0
	Steven Nelson (2019–20)	1	0
	Robert Spillane (2019-20)	1	0
	Cam Sutton (2017–20)	1	0



2020 Final Rosters

- **♦ Final Rosters**
- **♦** Roster Moves
- ♦ How the 2020 Steelers Were Built
- → Final Depth Chart





ALPHABETICAL ROSTER

No.	Name	Pos.	Ht.	Wt.	DOB	Age	Exp.	College	Birthplace	How Acg
)2	Adeniyi, Olasunkanmi	LB	6-1	248	09/12/97	23	3	Toledo	Houston, TX	UDFA '18
7	Allen, Marcus	LB	6-2	215	08/07/96	24	1	Penn State	Silver Spring, MD	D5a '18
4	Alualu, Tyson	DE	6-3	304	05/12/87	33	11	California	Honolulu, HI	UFA '17
	Berry, Jordan	Р	6-5	195	03/18/91	29	6	Eastern Kentucky	Melbourne, Victoria, Australia	FA '15
	Boswell, Chris	K	6-2	185	03/16/91	29	6	Rice	Fort Worth, TX	FA '15
15	Brooks Jr., Antoine	S	5-11	210	10/28/97	23	R	Maryland	Lanham, MD	D6 '20
96	Buggs, Isaiah	DE	6-3	295	08/24/96	24	2	Alabama	Ruston, LA	D6b '19
57	Canaday, Kameron	LS	6-4	245	08/20/92	28	4	Portland State	Eugene, OR	FA '17
30	Conner, James	RB	6-1	233	05/05/95	25	4	Pittsburgh	Erie, PA	D3b '17
11	Claypool, Chase	WR	6-4	238	07/08/98	22	R	Notre Dame	Abbotsford, British Columbia, Canada	D2 '20
37	Dangerfield, Jordan	S	5-11	199	12/25/90	30	4	Towson	Elmont, NY	FA '15
73	Davis, Carlos	DT	6-2	320	08/22/96	24	R	Nebraska	Blue Springs, MO	D7 '20
1	Davis, Sean	S	6-1	202	10/23/93	27	5	Maryland	Washington, DC	D2 '16
i6	DeCastro, David	G	6-5	316	01/11/90	31	9	Stanford	Bellevue, WA	D1 '12
;	Dobbs, Joshua	QB	6-3	216	01/26/95	25	3	Tennessee	Alpharetta, GA	D4 '17
j9	Dotson, Kevin	OL.	6-4	321	09/18/96	24	R	Louisiana	Plaquemine, LA	D4b '20
5	Ebron, Eric	TE	6-4	253	04/10/93	27	7	North Carolina	Newark, NJ	UFA' 20
14	Edmunds, Terrell	S	6-1	217	01/20/97	24	3	Virgina Tech	Danville, VA	D1 '18
5	Elliott, Jayrone	LB	6-3	240	11/11/91	29	5	Toledo	Cleveland, OH	FA '20
'1	Feiler, Matt	G	6-6	330	07/07/92	28	4	Bloomsburg (PA)	Strasburg, PA	FA '16
19	Fitzpatrick, Minkah	S	6-1	207	11/17/96	24	3	Alabama	Old Bridge, NJ	TR '19 (MIA
i9 i0	Hassenauer, J.C.	<u> </u>	6-2	295	09/01/94	26	1	Alabama	Woodbury, MN	FA '19
	·	TE	6-6	305	10/16/93	27		LSU	Baldwin, LA	
5	Hawkins, Jerald						5			FA '20
7	Heyward, Cameron	DT	6-5	295	05/06/89	31	10	Ohio State	Pittsburgh, PA	D1 '11
6	Highsmith, Alex	LB	6-4	242	08/07/97	23	R	Charlotte	Wilmington, NC	D3 '20
8	Hilton, Mike	СВ	5-9	184	03/09/94	26	4	Mississippi	Fayetteville, GA	FA '16
4	Isidora, Danny	0L	6-3	306	06/05/94	26	4	Miami	Weston, FL	FA '20
8	Johnson, Diontae	WR	5-10	183	07/05/96	24	2	Toledo	Ruskin, FL	D3a '19
1	Layne, Justin	CB	6-2	192	01/12/98	23	2	Michigan State	Cleveland, OH	D3b '19
19	Marsh, Cassius	LB	6-4	254	07/07/92	28	7	UCLA	Westlake Village, CA	FA' 20
4	McCloud, Ray-Ray	WR	5-9	190	08/15/96	24	2	Clemson	Tampa, FL	FA '20
19	McDonald, Vance	TE	6-4	267	06/13/90	30	8	Rice	Winnie, TX	TR'17 (SF)
16	McFarland Jr., Anthony	RB	5-8	193	03/04/98	22	R	Maryland	Hyatsville, MD	D4a '20
99	Mondeaux, Henry	DE	6-4	280	09/19/95	25	1	Oregon	Portland, OR	FA '19
22	Nelson, Steven	СВ	5-11	194	01/22/93	28	6	Oregon State	Warner Robins, GA	UFA '19
76	Okorafor, Chukwuma	0L	6-6	320	08/08/97	23	3	Western Michigan	Southfield, MI	D3b '18
12	Pierre, James	СВ	6-2	185	9/16/96	24	R	Florida Atlantic	Deerfield Beach, FL	UDFA' 20
53	Pouncey, Maurkice	C	6-4	304	07/24/89	31	11	Florida	Lakeland, FL	D1 '10
7	Roethlisberger, Ben	QB	6-5	240	03/02/82	38	17	Miami (OH)	Findlay, OH	D1 '04
)	Rudolph, Mason	QB	6-5	235	07/17/95	25	2	Oklahoma State	Rock Hill, SC	D3a '18
38	Samuels, Jaylen	RB	6-0	225	07/29/96	24	3	North Carolina State	Charlotte, NC	D5b '18
19	Smith-Schuster, JuJu	WR	6-1	215	11/22/96	24	4	USC	Long Beach, CA	D2 '17
24	Snell Jr., Benny	RB	5-10	224	02/27/98	22	2	Kentucky	Columbus, OH	D4 '19
11	Spillane, Robert	LB	6-1	229	12/14/95	25	2	Western Michigan	Oak Park, IL	FA '19
20	Sutton, Cameron	СВ	5-11	188	02/27/95	25	4	Tennessee	Jonesboro, GA	D3a '17
)1	Tuitt, Stephon	DE	6-6	303	05/23/93	27	7	Notre Dame	Miami, FL	D2 '14
78	Villanueva, Alejandro	OT	6-9	320	09/22/88	32	6	Army	Meridian, MS	FA '14
3	Washington, James	WR	5-11	213	04/02/96	24	3	Oklahoma State	Stamford, TX	D2 '18
4	Watt, Derek	FB	6-2	234	11/07/92	28	5	Wisconsin	Pewaukee, WI	UFA' 20
0	Watt, T.J.	LB	6-4	252	10/11/94	26	4	Wisconsin	Pewaukee, WI	D1 '17
8	Williams, Vince	LB	6-1	233		31				D6b '13
					12/27/89		8	Florida State	Davenport, FL	
1	Williamson, Avery	LB	6-1	246	03/09/92	28	6	Kentucky	Cleveland, OH	TR'20 (NYJ)
5	Wormley, Chris	DL	6-5	300	08/25/93	27	4	Michigan	Toledo	TR '20 (BAL
	E/INJURED LIST			25:	07/2-1-1	2.5			0 1 1 0 5	0.41.4.7
5	Bush, Devin	LB	5-11	234	07/18/98	22	2	Michigan	Pembroke Pines, FL	D1' 19
2	Banner, Zach	OT	6-8	335	12/25/93	27	4	USC	Tacoma, WA	FA '19
18	Dupree, Bud	LB	6-4	269	02/12/93	27	6	Kentucky	Macon, GA	D1 '15
33	Edmunds, Trey	RB	6-2	223	12/30/94	26	3	Maryland	Danville, VA	UDFA '18
31	Gentry, Zach	TE	6-8	265	09/10/96	24	2	Michigan	Albuquerque, NM	D5 '19
54	Gilbert III, Ulysees	LB	6-0	230	08/09/97	23	2	Akron	Ocala, FL	D6c '19

Number of Players on Active Roster: 53





NUMERICAL ROSTER

No.	Name	Pos.	Ht.	Wt.	DOB	Age	Exp.	College	Birthplace	How Acg
)	Mason Rudolph	QB	6-5	235	07/17/95	25	2	Oklahoma State	Rock Hill, SC	D3a '18
	Jordan Berry	Р	6-5	195	03/18/91	29	6	Eastern Kentucky	Melbourne, Victoria, Australia	FA '15
	Josh Dobbs	QB	6-3	216	01/26/95	25	3	Tennessee	Alpharetta, GA	D4 '17
	Ben Roethlisberger	QB	6-5	240	03/02/82	38	17	Miami (OH)	Findlay, OH	D1 '04
	Chris Boswell	K	6-2	185	03/16/91	29	6	Rice	Fort Worth, TX	FA '15
1	Chase Claypool	WR	6-4	238	07/08/98	22	R	Notre Dame	Abbotsford, British Columbia, Canada	D2 '20
}	James Washington	WR	5-11	213	04/02/96	24	3	Oklahoma State	Stamford, TX	D2 '18
4	Ray-Ray McCloud	WR	5-9	190	08/15/96	24	2	Clemson	Tampa, FL	FA '20
3	Diontae Johnson	WR	5-10	183	07/05/96	24	2	Toledo	Ruskin, FL	D3a '19
)	JuJu Smith-Schuster	WR	6-1	215	11/22/96	24	4	USC	Long Beach, CA	D2 '17
)	Cameron Sutton	СВ	5-11	188	02/27/95	25	4	Tennessee	Jonesboro, GA	D3a '17
1	Sean Davis	S	6-1	202	10/23/93	27	5	Maryland	Washington, DC	D2 '16
2	Steven Nelson	СВ	5-11	194	01/22/93	28	6	Oregon State	Warner Robins, GA	UFA '19
1	Benny Snell Jr.	RB	5-10	224	02/27/98	22	2	Kentucky	Columbus, OH	D4 '19
5	Antoine Brooks Jr.	S	5-11	210	10/28/97	23	R	Maryland	Lanham, MD	D6 '20
)	Anthony McFarland Jr.	RB	5-8	193	03/04/98	22	R	Maryland	Hyatsville, MD	D4a '20
,	Marcus Allen	LB	6-2	215	08/07/96	24	1	Penn State	Silver Spring, MD	D5a '18
}	Mike Hilton	CB	5-9	184	03/09/94	26	4	Mississippi	Fayetteville, GA	FA '16
)	James Conner	RB	6-1	233	05/05/95	25	4	Pittsburgh	Erie, PA	D3b '17
1	Justin Layne	CB	6-2	192	03/03/93	23	2	Michigan State	Cleveland, OH	D3b '19
	Terrell Edmunds	S	6-1	217	01/12/98	24	3	Virgina Tech	Danville, VA	D1 '18
ļ '										
	Jordan Dangerfield	S	5-11	199	12/25/90	30	4	Towson	Elmont, NY	FA '15
}	Jaylen Samuels	RB	6-0	225	07/29/96	24	3	North Carolina State	Charlotte, NC	D5b '18
)	Minkah Fitzpatrick	S	6-1	207	11/17/96	24	3	Alabama	Old Bridge, NJ	TR '19 (MIA)
	Robert Spillane	LB	6-1	229	12/14/95	25	2	Western Michigan	Oak Park, IL	FA '19
:	James Pierre	CB	6-2	185	9/16/96	24	R	Florida Atlantic	Deerfield Beach, FL	UDFA' 20
	Derek Watt	FB	6-2	234	11/07/92	28	5	Wisconsin	Pewaukee, WI	UFA' 20
	Jayrone Elliott	LB	6-3	240	11/11/91	29	5	Toledo	Cleveland, OH	FA '20
)	Cassius Marsh	LB	6-4	254	07/07/92	28	7	UCLA	Westlake Village, CA	FA' 20
	Avery Williamson	LB	6-1	246	03/09/92	28	6	Kentucky	Cleveland, OH	TR '20 (NYJ)
3	Maurkice Pouncey	C	6-4	304	07/24/89	31	11	Florida	Lakeland, FL	D1 '10
)	Alex Highsmith	LB	6-4	242	08/07/97	23	R	Charlotte	Wilmington, NC	D3 '20
7	Kameron Canaday	LS	6-4	245	08/20/92	28	4	Portland State	Eugene, OR	FA '17
)	J.C. Hassenauer	C	6-2	295	09/01/94	26	1	Alabama	Woodbury, MN	FA '19
4	Danny Isidora	OL	6-3	306	06/05/94	26	4	Miami	Weston, FL	FA '20
-	Jerald Hawkins	OL	6-6	305	10/16/93	27	5	LSU	Baldwin, LA	FA '20
 ó	David DeCastro	G	6-5	316	01/11/90	31	9	Stanford	Bellevue, WA	D1 '12
)	Kevin Dotson	OL.	6-4	321	09/18/96	24	R	Louisiana	Plaquemine, LA	D4b '20
<u> </u>	Matt Feiler	G	6-6	330	07/07/92	28	4	Bloomsburg (PA)	Strasburg, PA	FA '16
	Carlos Davis	DT	6-2	320	08/22/96	24	R	Nebraska	Blue Springs, MO	D7 '20
, ,	Chukwuma Okorafor	OL.	6-6	320	08/08/97	23	3	Western Michigan	Southfield, MI	D3b '18
}	Alejandro Villanueva	OT	6-9	320	09/22/88	32	6	Army	Meridian, MS	FA '14
5	Eric Ebron	TE	6-4	253	04/10/93	27	7	North Carolina	Newark, NJ	UFA' 20
	Vance McDonald	TE	6-4	267	06/13/90	30		Rice	Winnie, TX	TR'17 (SF)
)							8			
	T.J. Watt	LB	6-4	252	10/11/94	26	4	Wisconsin	Pewaukee, WI	D1 '17
	Stephon Tuitt	DE	6-6	303	05/23/93	27	7	Notre Dame	Miami, FL	D2 '14
)	Olasunkanmi Adeniyi	LB	6-1	248	09/12/97	23	3	Toledo	Houston, TX	UDFA '18
	Tyson Alualu	DE	6-3	304	05/12/87	33	11	California	Honolulu, HI	UFA '17
	Chris Wormley	DL	6-5	300	08/25/93	27	4	Michigan	Toledo	TR '20 (BAL
)	Isaiah Buggs	DE	6-3	295	08/24/96	24	2	Alabama	Ruston, LA	D6b '19
	Cameron Heyward	DT	6-5	295	05/06/89	31	10	Ohio State	Pittsburgh, PA	D1 '11
	Vince Williams	LB	6-1	233	12/27/89	31	8	Florida State	Davenport, FL	D6b '13
)	Henry Mondeaux	DE	6-4	280	09/19/95	25	1	Oregon	Portland, OR	FA '18
ESERVE	/INJURED									
}	Trey Edmunds	RB	6-2	223	12/30/94	25	3	Maryland	Danville, VA	UDFA '18
3	Bud Dupree	LB	6-4	269	02/12/93	27	6	Kentucky	Macon, GA	D1 '15
<u> </u>	Ulysees Gilbert III	LB	6-0	230	08/09/97	23	2	Akron	Ocala, FL	D6c '19
	Devin Bush	LB	5-11	234	07/18/98	22	2	Michigan	Pembroke Pines, FL	D1' 19
	DEVIII DUSII		2	'						
)	Zach Banner	OT	6-8	335	12/25/93	26	4	USC	Tacoma, WA	FA '19

Number of Players on Active Roster: 53





PRACTICE SQUAD ROSTER // RESERVE/COVID-19

No.	Name	Pos.	Ht.	Wt.	DOB	Age	Exp.	College	Birthplace	How Acg
6	Devlin Hodges	QB	6-1	210	04/12/96	24	2	Samford	Kimberly, AL	UDFA '19
8	Corliss Waitman	Р	6-2	210	07/21/95	25	R	South Alabama	Milton, FL	UDFA' 20
15	Cody White	WR	6-3	215	11/28/98	22	R	Michigan State	Novi, MI	FA '20
16	Matthew Wright	K	6-0	179	03/22/96	24	1	UCF	Lancaster, PA	FA '20
29	Wendell Smallwood	RB	5-10	208	01/20/94	26	4	West Virginia	Wilmington, DE	FA '20
35	John Battle	S	6-0	201	02/21/95	25	1	LSU	Hallandale, FL	FA' 20
46	Christian Kuntz	LS	6-2	228	04/13/94	26	1	Duquesne	Pittsburgh, PA	FA '20
62	Brandon Walton	Ţ	6-5	300	03/18/98	22	R	Florida Atlantic	Clearwater, FL	FA '20
67	Calvin Taylor	DE	6-9	310	12/24/96	24	R	Kentucky	Augusta, GA	UDFA' 20
77	John Leglue	Ţ	6-7	310	04/17/96	24	1	Tulane	Alexandria, LA	FA '20
83	Anthony Johnson	WR	6-2	220	01/29/95	25	1	Buffalo	Rock Hill, SC	FA' 20
88	Charles Jones	TE	6-4	225	08/05/96	24	1	Tulane	New Orleans, LA	FA '20
93	Demarcus Christmas	DT	6-3	302	07/04/95	25	1	Florida State	Sarasota, FL	FA '20
88	Charles Jones	TE	6-4	225	08/05/96	24	1	Tulane	New Orleans, LA	FA '20
RESERVE	/COVID-19 LIST									
23	Joe Haden	СВ	5-11	195	04/14/89	31	11	Florida	Fort Washington, MD	FA '17

PRONUNCIATION GUIDE

Olasunkanmi Adeniyi - OH-la-suhn-KAHN-mee ah-DAY-nee

Tyson Alualu - AH-loo AH-loo

Eric Ebron - EE-bron

Minkah Fitzpatrick - MINK-uh J.C. Hassenauer - Hass-en-our Danny Isidora - iz-uh-DORA **Diontae Johnson -** dee-ON-tay Henry Mondeaux - mawn-D00

Chukwuma Okorafor - Chuck-W00-muh oh-K0R-uh-for

Stephon Tuitt - Steff-on Too-it

www.steelers.com



POSITIONAL ROSTER - OFFENSE

QUARTE	RBACKS (3)									
2	Mason Rudolph	QB	6-5	235	07/17/95	25	2	Oklahoma State	Rock Hill, SC	D3a '18
5	Josh Dobbs	QB	6-3	216	01/26/95	25	3	Tennessee	Alpharetta, GA	D4 '17
7	Ben Roethlisberger	QB	6-5	240	03/02/82	38	17	Miami (OH)	Findlay, OH	D1 '04
RUNNIN	IG BACKS/FULLBACKS (5)	,							•	
24	Benny Snell Jr.	RB	5-10	224	02/27/98	22	2	Kentucky	Columbus, OH	D4 '19
26	Anthony McFarland Jr.	RB	5-8	193	03/04/98	22	R	Maryland	Hyatsville, MD	D4a '20
30	James Conner	RB	6-1	233	05/05/95	25	4	Pittsburgh	Erie, PA	D3b '17
38	Jaylen Samuels	RB	6-0	225	07/29/96	24	3	North Carolina State	Charlotte, NC	D5b '18
44	Derek Watt	FB	6-2	234	11/07/92	27	5	Wisconsin	Pewaukee, WI	UFA' 20
WIDE R	ECEIVERS (5)									
11	Chase Claypool	WR	6-4	238	07/08/98	22	R	Notre Dame	Abbotsford, British Columb	ia, CanadaD2 '20
13	James Washington	WR	5-11	213	04/02/96	24	3	Oklahoma State	Stamford, TX	D2 '18
14	Ray-Ray McCloud	WR	5-9	190	08/15/96	24	2	Clemson	Tampa, FL	FA '20
18	Diontae Johnson	WR	5-10	183	07/05/96	23	2	Toledo	Ruskin, FL	D3a '19
19	JuJu Smith-Schuster	WR	6-1	215	11/22/96	23	4	USC	Long Beach, CA	D2 '17
TIGHT E	NDS (3)									
85	Eric Ebron	TE	6-4	253	04/10/93	27	7	North Carolina	Newark, NJ	UFA' 20
87	Kevin Rader	TE	6-4	250	04/26/95	25	1	Youngstown State	Pittsburgh, PA	FA '19
89	Vance McDonald	TE	6-4	267	06/13/90	30	8	Rice	Winnie, TX	TR'17 (SF)
OFFENS	IVE LINEMEN (9)									
53	Maurkice Pouncey	C	6-4	304	07/24/89	31	11	Florida	Lakeland, FL	D1 '10
60	J.C. Hassenauer	C	6-2	295	09/01/94	26	1	Alabama	Woodbury, MN	FA '19
64	Danny Isidora	OL	6-3	306	06/05/94	26	4	Miami	Weston, FL	FA '20
65	Jerald Hawkins	TE	6-6	305	10/16/93	27	5	LSU	Baldwin, LA	FA '20
66	David DeCastro	G	6-5	316	01/11/90	30	9	Stanford	Bellevue, WA	D1 '12
69	Kevin Dotson	OL	6-4	321	09/18/96	24	R	Louisiana	Plaquemine, LA	D4b '20
71	Matt Feiler	G	6-6	330	07/07/92	28	4	Bloomsburg (PA)	Strasburg, PA	FA '16
76	Chukwuma Okorafor	OL	6-6	320	08/08/97	21	3	Western Michigan	Southfield, MI	D3b '18
78	Alejandro Villanueva	OT	6-9	320	09/22/88	32	6	Army	Meridian, MS	FA '14
LONG S	NAPPER (1)									
57	Kameron Canaday	LS	6-4	245	08/20/92	28	4	Portland State	Eugene, OR	FA '17
KICKER	(1)									
9	Chris Boswell	K	6-2	185	03/16/91	29	6	Rice	Fort Worth, TX	FA '15
RESERV	E/INJURED LIST									
33	Trey Edmunds	RB	6-2	223	12/30/94	25	3	Maryland	Danville, VA	UDFA '18
72	Zach Banner	OT	6-8	335	12/25/93	26	4	USC	Tacoma, WA	FA '19
81	Zach Gentry	TE	6-8	265	09/10/96	24	2	Michigan	Albuquerque, NM	D5 '19
Experie	nce Includes 2020 Season								·	·

www.steelers.com



POSITIONAL ROSTER - DEFENSE

DEFENS	SIVE LINEMEN (7)									
73	Carlos Davis	DT	6-2	320	08/22/96	24	R	Nebraska	Blue Springs, MO	D7 '20
91	Stephon Tuitt	DE	6-6	303	05/23/93	27	7	Notre Dame	Miami, FL	D2 '14
94	Tyson Alualu	DE	6-3	304	05/12/87	33	11	California	Honolulu, HI	UFA '17
95	Chris Wormley	DL	6-5	300	08/25/93	27	4	Michigan	Toledo	TR '20 (BAL)
96	Isaiah Buggs	DE	6-3	295	08/24/96	24	2		Ruston, LA	D6b '19
97	Cameron Heyward	DT	6-5	295	05/06/89	31	10	Ohio State	Pittsburgh, PA	D1 '11
99	Henry Mondeaux	DE	6-4	280	09/19/95	25	1	Oregon	Portland, OR	FA '18
LINEBA	CKERS (9)									
27	Marcus Allen	LB	6-2	215	08/07/96	24	1	Penn State	Silver Spring, MD	D5a '18
41	Robert Spillane	LB	6-1	229	12/14/95	25	2		Oak Park, IL	FA '19
45	Jayrone Elliott	LB	6-3	240	11/11/91	29	5	Toledo	Cleveland, OH	FA '20
49	Cassius Marsh	LB	6-4	254	07/07/92	28	7		Westlake Village, CA	FA' 20
51	Avery Williamson	LB	6-1	246	03/09/92	28	6	Kentucky	Cleveland, OH	TR'20 (NYJ)
56	Alex Highsmith	LB	6-4	242	08/07/97	23	R	Charlotte	Wilmington, NC	D3 '20
90	T.J. Watt	LB	6-4	252	10/11/94	26	4	Wisconsin	Pewaukee, WI	D1 '17
92	Olasunkanmi Adeniyi	LB	6-1	248	09/12/97	23	3	Toledo	Houston, TX	UDFA '18
98	Vince Williams	LB	6-1	233	12/27/89	31	8	Florida State	Davenport, FL	D6b '13
DEFENS	SIVE BACKS (10)									
20	Cameron Sutton	CB	5-11	188	02/27/95	25	4		Jonesboro, GA	D3a '17
21	Sean Davis	S	6-1	202	10/23/93	27	5	Maryland	Washington, DC	D2 '16
22	Steven Nelson	CB	5-11	194	01/22/93	28	6	Oregon State	Warner Robins, GA	FA '19
25	Antoine Brooks Jr.	S	5-11	210	10/28/97	23	R	Maryland	Lanham, MD	D6 '20
28	Mike Hilton	CB	5-9	184	03/09/94	26	4		Fayetteville, GA	FA '16
31	Justin Layne	СВ	6-2	192	01/12/98	23	2	Michigan State	Cleveland, OH	D3b '19
34	Terrell Edmunds	S	6-1	217	01/20/97	24	3	Virgina Tech	Danville, VA	D1' 18
37	Jordan Dangerfield	S	5-11	199	12/25/90	30	4	Towson	Elmont, NY	FA '15
39	Minkah Fitzpatrick	S	6-1	207	11/17/96	24	3	Alabama	Old Bridge, N.J.	TR '19 (MIA)
42	James Pierre	CB	6-2	185	9/16/96	24	R	Florida Atlantic	Deerfield Beach, FL	UDFA' 20
PUNTE	R (1)									
4	Jordan Berry	Р	6-5	195	03/18/91	29	6	Eastern Kentucky	Melbourne, Victoria, Australia	FA '15
RESERV	E/INJURED LIST									
48	Bud Dupree	LB	6-4	269	02/12/93	27	6		Macon, GA	D1 '15
54	Ulysees Gilbert III	LB	6-0	230	08/09/97	23	2	Akron	Ocala, FL	D6c '19
55	Devin Bush	LB	5-11	234	07/18/98	22	2	Michigan	Pembroke Pines, FL	D1' 19

Experience Includes 2020 Season



ROSTER BY EXPERIENCE

17th Yea 11th Yea										
11th Yea	_ `							(210)		2.12.
rtn rea	Ben Roethlisberger	QB	6-5	240	03/02/82	38	17	Miami (OH)	Findlay, OH	D1 '04
	Maurkice Pouncey	(6-4	304	07/24/89	31	11	Florida	Lakeland, FL	D1 '10
53 94	Tyson Alualu	DE	6-3	304	05/12/87	33	11	California	Honolulu, HI	UFA '17
'⁴ I0th Yea		DL	0-3	304	03/12/0/	33		Calliottila	Hollolulu, Hi	UFA 1/
1 0 (11 12 a 97	Cameron Heyward	DT	6-5	295	05/06/89	31	10	Ohio State	Pittsburgh, PA	D1 '11
? 9th Year		DI .	0 5	273	03/00/07	J1	10	Offio State	r ittsburgii, i //	יו וו
56	David DeCastro	G	6-5	316	01/11/90	30	9	Stanford	Bellevue, WA	D1 '12
8th Year		<u> </u>	0 3	310	01/11/20	30		Staniora	Delievae, WA	DIIZ
39	Vance McDonald	TE	6-4	267	06/13/90	30	8	Rice	Winnie, TX	TR'17 (SF)
98	Vince Williams	LB	6-1	233	12/27/89	31	8	Florida State	Davenport, FL	D6b '13
7th Year				233	12/2//02			Tiorida State	Barenport, 12	
49	Cassius Marsh	LB	6-4	254	07/07/92	28	7	UCLA	Westlake Village, CA	FA' 20
35	Eric Ebron	TE	6-4	253	04/10/93	27	7	North Carolina	Newark, NJ	UFA' 20
91	Stephon Tuitt	DE	6-6	303	05/23/93	27	7	Notre Dame	Miami, FL	D2 '14
óth Year									•	
1	Jordan Berry	Р	6-5	195	03/18/91	29	6	Eastern Kentucky	Melbourne, Victoria, Australia	FA '15
)	Chris Boswell	K	6-2	185	03/16/91	29	6	Rice	Fort Worth, TX	FA '15
12	Steven Nelson	СВ	5-11	194	01/22/93	27	6	Oregon State	Warner Robins, GA	UFA '19
51	Avery Williamson	LB	6-1	246	03/09/92	28	6	Kentucky	Cleveland, OH	TR'20 (NYJ)
78	Alejandro Villanueva	OT	6-9	320	09/22/88	32	6	Army	Meridian, MS	FA '14
5th Year								·		
21	Sean Davis	S	6-1	202	10/23/93	27	5	Maryland	Washington, DC	D2 '16
14	Derek Watt	FB	6-2	234	11/07/92	28	5	Wisconsin	Pewaukee, WI	UFA' 20
15	Jayrone Elliott	LB	6-3	240	11/11/91	29	5	Toledo	Cleveland, OH	FA '20
55	Jerald Hawkins	0L	6-6	305	10/16/93	27	5	LSU	Baldwin, LA	FA '20
4th Year										
19	JuJu Smith-Schuster	WR	6-1	215	11/22/96	24	4	USC	Long Beach, CA	D2 '17
20	Cameron Sutton	CB	5-11	188	02/27/95	25	4	Tennessee	Jonesboro, GA	D3a '17
28	Mike Hilton	СВ	5-9	184	03/09/94	26	4	Mississippi	Fayetteville, GA	FA '16
30	James Conner	RB	6-1	233	05/05/95	25	4	Pittsburgh	Erie, PA	D3b '17
37	Jordan Dangerfield	S	5-11	199	12/25/90	30	4	Towson	Elmont, NY	FA '15
57	Kameron Canaday	LS	6-4	245	08/20/92	28	4	Portland State	Eugene, OR	FA '17
54	Danny Isidora	0L	6-3	306	06/05/94	26	4	Miami	Weston, FL	FA '20
71	Matt Feiler	G	6-6	330	07/07/92	28	4	Bloomsburg (PA)	Strasburg, PA	FA '16
90	T.J. Watt	LB	6-4	252	10/11/94	26	4	Wisconsin	Pewaukee, WI	D1 '17
95	Chris Wormley	DL	6-5	300	08/25/93	27	4	Michigan	Toledo	TR '20 (BAL)
Brd Year										
)	Josh Dobbs	QB	6-3	216	01/26/95	25	3	Tennessee	Alpharetta, GA	D4 '17
3	James Washington	WR	5-11	213	04/02/96	24	3	Oklahoma State	Stamford, TX	D2 '18
27	Marcus Allen	LB	6-2	215	08/07/96	24	2	Penn State	Silver Spring, MD	D5a '18
34	Terrell Edmunds	S	6-1	217	01/20/97	24	3	Virgina Tech	Danville, VA	D1 '18
38	Jaylen Samuels	RB	6-0	225	07/29/96	24	3	North Carolina State	Charlotte, NC	D5b '18
39	Minkah Fitzpatrick	S	6-1	207	11/17/96	24	3	Alabama Western Michigan	Old Bridge, N.J.	TR '19 (MIA)
76	Chukwuma Okorafor	OL.	6-6	320	08/08/97	21	3	Western Michigan	Southfield, MI	D3b '18
<u>)2</u> 2nd Year	Olasunkanmi Adeniyi	LB	6-1	248	09/12/97	23	3	Toledo	Houston, TX	UDFA '18
יבמי ווווי	Mason Rudolph	ΛD	6 F	225	07/17/05	25	· ·	Oklahama Stata	Rock Hill, SC	D22 110
		QB	6-5 5-9	235 190	07/17/95 08/15/96	25 24	2	Oklahoma State	Tampa, FL	D3a '18 FA '20
)	Day Day McCloud	/\/D		190	UO/ 13/90		2	Clemson Toledo	Ruskin, FL	
<u>2</u> 14	Ray-Ray McCloud	WR				25)			חמ' ב
<u>)</u> 14 18	Diontae Johnson	WR	5-10	183	07/05/96	23	2			D3a '19
2 4 8 24	Diontae Johnson Benny Snell Jr.	WR RB	5-10 5-10	183 224	07/05/96 02/27/98	22	2	Kentucky	Columbus, OH	D4 '19
2 14 18 24 31	Diontae Johnson Benny Snell Jr. Justin Layne	WR RB CB	5-10 5-10 6-2	183 224 192	07/05/96 02/27/98 01/12/98	22 23	2	Kentucky Michigan State	Columbus, OH Cleveland, OH	D4 '19 D3b '19
2 14 18 24 31	Diontae Johnson Benny Snell Jr. Justin Layne Robert Spillane	WR RB CB LB	5-10 5-10 6-2 6-1	183 224 192 229	07/05/96 02/27/98 01/12/98 12/14/95	22 23 25	2 2 2	Kentucky Michigan State Western Michigan	Columbus, OH Cleveland, OH Oak Park, IL	D4 '19 D3b '19 FA '19
2 14 18 24 81 11 96	Diontae Johnson Benny Snell Jr. Justin Layne Robert Spillane Isaiah Buggs	WR RB CB	5-10 5-10 6-2	183 224 192	07/05/96 02/27/98 01/12/98	22 23	2	Kentucky Michigan State	Columbus, OH Cleveland, OH	D4 '19 D3b '19
2 14 18 24 31 41 96 1st Year	Diontae Johnson Benny Snell Jr. Justin Layne Robert Spillane Isaiah Buggs (2)	WR RB CB LB DE	5-10 5-10 6-2 6-1 6-3	183 224 192 229 295	07/05/96 02/27/98 01/12/98 12/14/95 08/24/96	22 23 25 24	2 2 2 2	Kentucky Michigan State Western Michigan Alabama	Columbus, OH Cleveland, OH Oak Park, IL Ruston, LA	D4 '19 D3b '19 FA '19 D6b '19
2 14 8 24 31 41 96 Ist Year	Diontae Johnson Benny Snell Jr. Justin Layne Robert Spillane Isaiah Buggs (2) J.C. Hassenauer	WR RB CB LB DE	5-10 5-10 6-2 6-1 6-3	183 224 192 229 295	07/05/96 02/27/98 01/12/98 12/14/95 08/24/96	22 23 25 24 26	2 2 2 2 1	Kentucky Michigan State Western Michigan Alabama	Columbus, OH Cleveland, OH Oak Park, IL Ruston, LA Woodbury, MN	D4 '19 D3b '19 FA '19 D6b '19
2 14 18 18 18 11 11 11 10 16 1st Year	Diontae Johnson Benny Snell Jr. Justin Layne Robert Spillane Isaiah Buggs (2) J.C. Hassenauer Henry Mondeaux	WR RB CB LB DE	5-10 5-10 6-2 6-1 6-3	183 224 192 229 295	07/05/96 02/27/98 01/12/98 12/14/95 08/24/96	22 23 25 24	2 2 2 2	Kentucky Michigan State Western Michigan Alabama	Columbus, OH Cleveland, OH Oak Park, IL Ruston, LA	D4 '19 D3b '19 FA '19 D6b '19
2 14 18 24 31 41 96 1st Year 50 99	Diontae Johnson Benny Snell Jr. Justin Layne Robert Spillane Isaiah Buggs (2) J.C. Hassenauer Henry Mondeaux (7)	WR RB CB LB DE	5-10 5-10 6-2 6-1 6-3 6-2 6-4	183 224 192 229 295 295 280	07/05/96 02/27/98 01/12/98 12/14/95 08/24/96 09/01/94 09/19/95	22 23 25 24 26 25	2 2 2 2 1 1	Kentucky Michigan State Western Michigan Alabama Alabama Oregon	Columbus, OH Cleveland, OH Oak Park, IL Ruston, LA Woodbury, MN Portland, OR	D4 '19 D3b '19 FA '19 D6b '19 FA '19 FA '19 FA '18
2 14 18 24 31 41 96 1st Year 50 99 Rookies	Diontae Johnson Benny Snell Jr. Justin Layne Robert Spillane Isaiah Buggs (2) J.C. Hassenauer Henry Mondeaux (7) Chase Claypool	WR RB CB LB DE C DE	5-10 5-10 6-2 6-1 6-3 6-2 6-4	183 224 192 229 295 295 280	07/05/96 02/27/98 01/12/98 12/14/95 08/24/96 09/01/94 09/19/95	22 23 25 24 26 25 22	2 2 2 2 1 1	Kentucky Michigan State Western Michigan Alabama Alabama Oregon Notre Dame	Columbus, OH Cleveland, OH Oak Park, IL Ruston, LA Woodbury, MN Portland, OR Abbotsford, British Columbia, Canada	D4 '19 D3b '19 FA '19 D6b '19 FA '19 FA '19 FA '19 FA '20
2 114 118 224 331 441 996 1st Year 60 999 Rookies 111	Diontae Johnson Benny Snell Jr. Justin Layne Robert Spillane Isaiah Buggs (2) J.C. Hassenauer Henry Mondeaux (7) Chase Claypool Antoine Brooks Jr.	WR RB CB LB DE C DE WR S	5-10 5-10 6-2 6-1 6-3 6-2 6-4 6-4 5-11	183 224 192 229 295 295 280 238 210	07/05/96 02/27/98 01/12/98 12/14/95 08/24/96 09/01/94 09/19/95 07/08/98 10/28/97	22 23 25 24 26 25 22 22 23	2 2 2 2 1 1 R R	Kentucky Michigan State Western Michigan Alabama Alabama Oregon Notre Dame Maryland	Columbus, OH Cleveland, OH Oak Park, IL Ruston, LA Woodbury, MN Portland, OR Abbotsford, British Columbia, Canada Lanham, MD	D4 '19 D3b '19 FA '19 D6b '19 FA '19 FA '19 FA '19 FA '20 D6 '20
2 114 118 224 1331 441 996 11st Year 60 99 Rookies 111 225	Diontae Johnson Benny Snell Jr. Justin Layne Robert Spillane Isaiah Buggs (2) J.C. Hassenauer Henry Mondeaux (7) Chase Claypool Antoine Brooks Jr. Anthony McFarland Jr.	WR RB CB LB DE C DE WR S RB	5-10 5-10 6-2 6-1 6-3 6-2 6-4 6-4 5-11 5-8	183 224 192 229 295 295 280 238 210 193	07/05/96 02/27/98 01/12/98 12/14/95 08/24/96 09/01/94 09/19/95 07/08/98 10/28/97 03/04/98	22 23 25 24 26 25 22 22 23 22	2 2 2 2 1 1 R R	Kentucky Michigan State Western Michigan Alabama Alabama Oregon Notre Dame Maryland Maryland	Columbus, OH Cleveland, OH Oak Park, IL Ruston, LA Woodbury, MN Portland, OR Abbotsford, British Columbia, Canada Lanham, MD Hyatsville, MD	D4 '19 D3b '19 FA '19 D6b '19 FA '19 FA '19 FA '19 FA '20 D6 '20 D4a '20
2 114 118 224 331 441 996 1st Year 60 99 Rookies 111 225 226	Diontae Johnson Benny Snell Jr. Justin Layne Robert Spillane Isaiah Buggs (2) J.C. Hassenauer Henry Mondeaux (7) Chase Claypool Antoine Brooks Jr. Anthony McFarland Jr. James Pierre	WR RB CB LB DE C DE WR S RB CB	5-10 5-10 6-2 6-1 6-3 6-2 6-4 5-11 5-8 6-2	183 224 192 229 295 295 280 238 210 193 185	07/05/96 02/27/98 01/12/98 12/14/95 08/24/96 09/01/94 09/19/95 07/08/98 10/28/97 03/04/98 9/16/96	22 23 25 24 26 25 22 23 22 24	2 2 2 2 1 1 1 R R R	Kentucky Michigan State Western Michigan Alabama Alabama Oregon Notre Dame Maryland Maryland Florida Atlantic	Columbus, OH Cleveland, OH Oak Park, IL Ruston, LA Woodbury, MN Portland, OR Abbotsford, British Columbia, Canada Lanham, MD Hyatsville, MD Deerfield Beach, FL	D4 '19 D3b '19 FA '19 D6b '19 FA '19 FA '18 D2 '20 D6 '20 D4a '20 UDFA' 20
2 114 118 224 131 141 196 11st Year 160 999 Rookies 111 225	Diontae Johnson Benny Snell Jr. Justin Layne Robert Spillane Isaiah Buggs (2) J.C. Hassenauer Henry Mondeaux (7) Chase Claypool Antoine Brooks Jr. Anthony McFarland Jr.	WR RB CB LB DE C DE WR S RB	5-10 5-10 6-2 6-1 6-3 6-2 6-4 6-4 5-11 5-8	183 224 192 229 295 295 280 238 210 193	07/05/96 02/27/98 01/12/98 12/14/95 08/24/96 09/01/94 09/19/95 07/08/98 10/28/97 03/04/98	22 23 25 24 26 25 22 22 23 22	2 2 2 2 1 1 R R	Kentucky Michigan State Western Michigan Alabama Alabama Oregon Notre Dame Maryland Maryland	Columbus, OH Cleveland, OH Oak Park, IL Ruston, LA Woodbury, MN Portland, OR Abbotsford, British Columbia, Canada Lanham, MD Hyatsville, MD	D4 '19 D3b '19 FA '19 D6b '19 FA '19 FA '19 FA '19 FA '20 D6 '20 D4a '20

www.steelers.com



HOW THE STEELERS WERE BUILT

Year	Draftees (29)	Free Agents (23)	Trades/Waivers (4)
2020	Chase Claypool (2nd) Anthony McFarland Jr. (4th) Alex Highsmith (3rd) Kevin Dotson (4th) Carlos Davis (7th)	Jordan Berry (FA) Eric Ebron (UFA) Derek Watt (UFA) Ray-Ray McCloud (FA) James Pierre (UDFA) Josh Dobbs (D4 '17, FA '20) Sean Davis (D2 '16, FA '20) Jerald Hawkins (FA) Cassius Marsh (FA) Danny Isidora (FA)	Chris Wormley (T-BAL) Avery Williamson (T-NYJ
2019	Devin Bush (1st-IR) Diontae Johnson (3rd) Justin Layne (3rd) Benny Snell Jr. (4th) Zach Gentry (5th-IR) Ulysees Gilbert III (6th-IR) Isaiah Buggs (6th)	Steve Nelson (UFA) Zach Banner (FA-IR) Robert Spillane (FA-IR) J.C. Hassenauer (FA)	Minkah Fitzpatrick (T-MIA)
2018	Terrell Edmunds (1st) James Washington (2nd) Chukwuma Okorafor (3rd) Mason Rudolph (3rd) Jaylen Samuels (5th)	Olasunkanmi Adeniyi (UDFA) Trey Edmunds (UDFA-IR) Henry Mondeaux (FA)	
2017	T.J. Watt (1st) JuJu Smith-Schuster (2nd) James Conner (3rd) Cameron Sutton (3rd)	Joe Haden (FA) Kameron Canaday (FA) Tyson Alualu (UFA-JAX)	Vance McDonald (T-SF)
2016		Mike Hilton (FA) Matt Feiler (FA-IR)	
2015	Bud Dupree (1st-IR)	Chris Boswell (FA) Jordan Dangerfield (FA)	
2014	Stephon Tuitt (2nd)	Alejandro Villanueva (FA)	
2013	Vince Williams (6th)		
2012	David DeCastro (1st)		
2011	Cameron Heyward (1st)		
2010	Maurkice Pouncey (1st)		
2004	Ben Roethlisberger (1st)		



				OFFENSE		
Pos.	No.	Name	No.	Name	No.	Name
WR	18	DIONTAE JOHNSON (5-10, 183, 2)	13	James Washington (5-11, 213, 3)		
LT	78	ALEJANDRO VILLANUEVA (6-9, 320, 6)	76	Chukwuma Okorafor (6-6, 320, 3)		
LG	71	MATT FEILER (6-6, 330, 3)	<u>64</u>	Danny Isidora (6-3, 306, 4)		
C	53	MAURKICE POUNCEY (6-4, 304, 11)	60	J.C. Hassenauer (6-2, 295, 1)		
RG	66	DAVID DECASTRO (6-5, 316, 9)	<u>69</u>	Kevin Dotson (6-4, 304, 11)		
RT	76	CHUKWUMA OKORAFOR (6-6, 320, 3)	65	Jerald Hawkins (6-6, 305, 5)		
TE	85	ERIC EBRON (6-4, 253, 7) -OR-	89	VANCE MCDONALD (6-4, 267, 8)		
RB	30	JAMES CONNER (6-1, 233, 4)	24	Benny Snell Jr. (5-10, 224, 2)	<u>26</u>	Anthony McFarland Jr. (5-8, 193, R)
					38	Jaylen Samuels (6-0, 225, 3)
FB	44	DEREK WATT (6-2, 234, 5)				
QB	7	BEN ROETHLISBERGER (6-5, 240, 17)	2	Mason Rudolph (6-5, 235, 2)	5	Josh Dobbs (6-3, 216, 3)
WR	19	JUJU SMITH-SCHUSTER (6-1, 215, 4)	<u>11</u>	Chase Claypool (6-4, 238, R)	14	Ray-Ray McCloud (5-9, 190, 2)
				DEFENSE		
Pos.	No.	Name	No.	Name	No.	Name
DT	97	CAMERON HEYWARD (6-5, 295, 10)	<u>73</u>	<u>Carlos Davis (6-2, 320, R)</u>		
NT	94	TYSON ALUALU (6-3, 304, 11)	96	Isaiah Buggs (6-3, 295, 2)		
DE	91	STEPHON TUITT (6-6, 303, 7)	95	Chris Wormley (6-5, 300, 4)	99	Henry Mondeaux (6-4, 280, 1)
LOLB	90	T.J. WATT (6-4, 252, 4)	92	Olasunkanmi Adeniyi (6-1, 248, 3)		
LILB	41	ROBERT SPILLANE (6-1, 229, 2)	51	Avery Williamson (6-1, 246, 6)		
RILB	98	VINCE WILLIAMS (6-1, 233, 8)	27	Marcus Allen (6-2, 215, 1)		
ROLB	<u>56</u>	ALEX HIGHSMITH (6-4, 242, R)	49	Cassius Marsh (6-4, 254, 7)	45	Jayrone Elliott (6-3, 240, 5)
LCB	23	JOE HADEN (5-11, 195, 11)*	<u>42</u>	<u>James Pierre (6-2, 185, R)</u>		
FS	39	MINKAH FITZPATRICK (6-1, 207, 3)	21	Sean Davis (6-1, 202, 5)	25	Antoine Brooks (5-11, 210, R)
SS	34	TERRELL EDMUNDS (6-1, 217, 3)	21	Sean Davis (6-1, 202, 5)	37	Jordan Dangerfield (5-11, 199, 4)
RCB	22	STEVEN NELSON (5-11, 194, 6)	31	Justin Layne (6-2, 192, 2)		
NICK**	28	MIKE HILTON (5-9, 184, 4)	20	Cameron Sutton (5-11, 188, 4)		
				SPECIAL TEAMS		
Pos.	No.	Name	No.	Name	No.	Name
P	4	JORDAN BERRY (6-5, 210, 6)				
K	9	CHRIS BOSWELL (6-2, 185, 5)				
LS	57	KAMERON CANADAY (6-4, 245, 3)				
Н	4	JORDAN BERRY (6-5, 210, 6)				
KR	14	RAY-RAY MCCLOUD (5-9, 190, 2)	<u>26</u>	Anthony McFarland Jr. (5–8, 193, R)	42	<u>James Pierre (6-2, 185, R)</u>
PR	14	RAY-RAY MCCLOUD (5-9, 190, 2)	18	Diontae Johnson (5-10, 183, 2)	<u>42</u>	<u>James Pierre (6-2, 185, R)</u>





- 01/9 Activated G Matt Feiler and LB Robert Spillane to the 53-man roster; elevated TE **Kevin Rader** to the Active/Inactive roster from the practice squad and waived LB **Tegray Scales.**
- Activated TE Eric Ebron and LB Cassius Marsh from the Reserve/COVID-19 List. 1/7
- Signed DB Trevor Williams to the Practice Squad; terminated LB/LS Christian Kuntz from the Practice Squad.
- Placed CB Joe Haden, TE Eric Ebron & LB Cassius Marsh on the Reserve/COVID-19 List; OT **Anthony Coyle** & WR **Deon Cain** to the Active/Inactive roster from the practice squad; elevated TE **Kevin Rader** & K **Matthew Wright** to the Active/Inactive roster from the practice squad as a COVID-19 replacements.
- 12/29 Signed LB/LS Christian Kuntz and OT John Leglue to the practice squad; placed OT **Jarron Jones** on the Practice Squad/Injured List.
- **12/26** Signed LB **Tegray Scales** to the 53-man roster; elevated K **Matthew Wright** to the Active/Inactive roster from the practice squad & waived OL **Derwin Gray.**
- **12/25** Placed LB **Ulysees Gilbert III** on the Reserve/Injured List.
- **12/23** Activated LB **Vince Williams** from the Reserve/COVID-19 List.
- **12/23** Signed TE **Kevin Rader** to the practice squad; released LS **Christian Kuntz.**
- **12/21** Activated G **Danny Isidora** to the 53-man roster; elevated LB **Tegray Scales** to the Active/Inactive roster from the practice squad and released TE Kevin Rader.
- **12/15** Signed OL **Danny Isidora** from the Kansas City Chiefs practice squad.
- **12/14** Activated DE **Cassius Marsh** to the 53-man roster; placed G **Matt Feiler** on the Reserve/Injured List.
- **12/12** Activated LB **Ulysees Gilbert III** to the 53-man roster; elevated LB **Tegray Scales** to the Active/Inactive roster from the practice squad; placed LB **Robert Spillane** on the Reserve/Injured List.
- **12/11** Activated C **Maurkice Pouncey** from the Reserve/COVID-19 List.
- 12/10 Placed LB Vince Williams on the Reserve/COVID-19 List.
- **12/9** Activated RB **James Conner** from the Reserve/COVID-19 List; signed DE **Cassius** Marsh from the Indianapolis Colts practice squad
- Activated OL **Jerald Hawkins** from the Reserve/COVID-19 List, elevated K **Matthew** Wright to the Active/Inactive roster from the practice squad & elevated OL Anthony **Coyle** to the Active/Inactive roster from the practice squad as a COVID-19 replacement.
- **12/5** Activated DE **Stephon Tuitt** from the Reserve/COVID-19 List.
- 12/3 Placed LB Bud Dupree on the Reserve/Injured List; signed S Antoine Brooks Jr. to the Active/Inactive roster.
- 12/2 Placed C Maurkice Pouncey on the Reserve/COVID-19 List; elevated RB Wendell **Smallwood** and OL **Anthony Coyle** to the Active/Inactive roster from the practice squad as COVID-19 replacements.
- 11/30 Activated G Kevin Dotson and DT Isaiah Buggs from the Reserve/COVID-19 List, signed K Matthew Wright to the practice squad and elevated S Antoine Brooks Jr. to the Active/Inactive roster from the practice squad as a COVID-19 replacement.
- **11/28** Placed RB **James Conner** on the Reserve/COVID-19 List.
- 11/27 Placed DT Isaiah Buggs, OL Jerald Hawkins and DE Stephon Tuitt on the Reserve/ COVID-19 List.
- **11/26** Placed RB **Trey Edmunds** on the Reserve/Injured List.
- 11/24 Signed TE **Kevin Rader** to the active roster from the practice squad; signed LB/LS **Christian Kuntz** to the practice squad; placed TE **Zach Gentry** on the Reserve/Injured List and activated TE Vance McDonald from the Reserve/COVID-19 List.
- **11/21** Activated DL **Chris Wormley** to the 53-man roster.
- **11/17** Added TE **Charles Jones** to the Practice Squad; released LB Ray Wilborn from the Practice Squad
- 11/14 Placed OL Kevin Dotson on the Reserve/COVID-19 List; activated S Antoine Brooks **Jr.** from the practice squad to the 53-man roster
- 11/14 Activated QB Ben Roethlisberger, OL Jerald Hawkins, RB Jaylen Samuels and LB Vince Williams from the Reserve/COVID-19 List.
- 11/11 Signed LB **Tegray Scales** to the practice squad.
- 11/10 Signed RB Trey Edmunds to the 53-man roster.
- 11/10 Placed QB Ben Roethlisberger, OL Jerald Hawkins, RB Jaylen Samuels and LB Vince Williams on the Reserve/COVID-19 List.
- **11/9** Placed TE **Vance McDonald** on the reserve/COVID-19 list.
- 11/7 Added LB Avery Williamson and LB Jayrone Elliott to the 53-man roster; waived OL Stefen Wisniewski and RB Trey Edmunds; elevated S Antoine Brooks Jr. to the Active/ Inactive roster for Week 9; signed DT **Demarcus Christmas** to the practice squad

- **11/4** Activated OL Stefen Wisniewski to the 53-man roster; placed LB Ulysees Gilbert III on the Reserve/Injured List
- **11/2** Agreed to acquire LB **Avery Williamson** and a 2022 seventh-round pick via trade from the New York Jets in exchange for a 2022 fifth-round pick pending a physical
- **10/31** Placed DL **Chris Wormley** on the Reserve/Injured list; promoted RB **Trey Edmunds** from the practice squad to the 53-man roster.
- **10/26** Released WR Amara Darboh from the Practice Squad; Signed WR **Anthony Johnson** to the Practice Squad.
- 10/24 Signed P Jordan Berry
- **10/23** Released P Dustin Colquitt; placed LB **Devin Bush** on the Reserve/Injured List; promoted DE **Henry Mondeaux** to the 53-man roster; signed LB Ray Wilborn to the practice
- 9/25 Signed DE **Calvin Taylor** to the practice squad; released DB Trajan Bandy from the practice squad.
- 9/24 Signed WR **Cody White** to the practice squad; DT Dan McCullers signed from the practice squad to the Chicago Bears active roster.
- 9/19 Signed T **Brandon Walton** to the practice squad.
- Placed OL Stefen Wisniewski on the Reserve/Injured list; promoted OT **Derwin Gray** from the practice squad to the 53-man roster
- 9/18 Signed S **John Battle** to the practice squad; S Curtis Riley signed from the practice squad to the Arizona Cardinals active roster
- 9/16 Placed OT **Zach Banner** on the Reserve/Injured list/Signed OL **Jerald Hawkins**.
- 9/7 Signed QB **Delvin Hodges** to the practice squad
- 9/7 Signed P Dustin Colquitt; released P Jordan Berry
- 9/7 Signed RB Wendell Smallwood to the practice squad
- 9/6 Signed QB Josh Dobbs and S Sean Davis; released QB Devlin Hodges and S Curtis
- 9/6 Signed CB Trajan Bandy, S Antoine Brooks Jr., WR Deon Cain, OT Anthony Coyle, WR Amara Darboh, RB Trey Edmunds, LB Jayrone Elliott, OT Derwin Gray, OT Jarron Jones, DT Daniel McCullers, DE Henry Mondeaux, TE Kevin Rader, S Curtis Riley and P Corliss Waitman to the practice squad
- Signed DT **Cameron Heyward** to a new five-year contract through the 2024 season
- Released QB Paxton Lynch, RB Kerrith Whyte Jr., RB Trey Edmunds, RB Wendell Smallwood, WR Saeed Blacknall, WR DeAndre Thompkins, WR Deon Cain, WR Amara Darboh, WR Ryan Switzer, OL Christian DiLauro, OL John Keenoy, OL **Derwin Gray**, OL **Anthony Coyle**, OL **Jarron Jones**, TE Kyle Markway, TE **Kevin Rader**, DL Cavon Walker, DL Henry Mondeaux, DL Calvin Taylor, DL Daniel McCullers, LB Tuzar Skipper, LB Jayrone Elliott, DB Trajan Bandy, DB John Battle, DB Antoine Brooks Jr., P Corliss Waitman and LS Liam McCullough
- Signed WR Saeed Blacknall; released LB James Lockhart
- **8/28** Signed WR DeAndre Thompkins; released CB Alexander Myres
- 8/27 Signed LB Jayrone Elliott and LS Liam McCullough; released LB Leo Lewis, waived/ injured WR Anthony Johnson
- 8/22 Signed TE Kyle Markway; waived/injured TE Dax Raymond
- Signed WR Ray-Ray McCloud; released WR Saeed Blacknall
- Activate RB Jaylen Samuels from the reserve/COVID-19 List; released FB Spencer Nigh
- Activated CB **Justin Layne** from the reserve/COVID-19 List; released CB Breon Borders
- 8/7 Activated WR **James Washington** from the reserve/COVID-19 List; released LB John
- 8/3 Waived DB Arrion Springs after he was activated off the reserve/COVID-19 List
- 8/3 Signed free agent S Curtis Riley
- 8/2 Placed RB Jaylen Samuels and WR James Washington on the reserve/COVID-19 List
- Released QB J.T. Barrett, RB Ralph Webb, WR Quadree Henderson, OL Christian Montano, LB Christian Kuntz, LB Dewayne Hendrix, S Tyree Kinnel and DE Josiah Coatney
- 7/29 Placed CB **Justin Layne** on Reserve/COVID-19 List
- Signed RB **Wendell Smallwood** to a one-year contract
- 7/27 Placed DB Arrion Springs on Reserve/COVID-19 List
- Signed 2020 NFL Draft picks, WR Chase Claypool, LB Alex Highsmith, RB Anthony McFarland Jr., OL Kevin Dotson, S Antoine Brooks Jr. and DT Carlos Davis all to four-vear deals
- 7/21 Signed TE Dax Raymond
- Waived TE Christian Scotland-Williamson







2020 TRANSACTIONS

- 5/1 Signed DT James Lockhart
- Signed C Christian Montano 4/30
- Signed DT Josiah Coatney 4/30
- 4/30 Signed RB Spencer Nigh
- 4/28 Signed DE Calvin Taylor and P Corliss Waitman
- 4/28 Signed LB Leo Lewis and DB James Pierre
- 4/28 Signed DB Trajan Bandy and LB John Houston
- Exercised the fifth-year option on LB T.J. Watt 4/28
- 4/26 Released RB Darrin Hall, WR Jamal Custis and S Tray Matthews
- Agreed to terms with the following undrafted rookie free agents: FB Spencer Nigh (Auburn), OG Christian Montano (Tulane), DB Trajan Bandy (Miami, Fla.), DB James Pierre (Florida Atlantic), LB James Lockhart (Baylor), LB Leo Lewis (Mississippi State), LB John Houston (Southern California), DE Josiah Coatney (Mississippi), DE Calvin Taylor (Kentucky) and P **Corliss Waitman** (Mississippi State)
- Drafted RB **Anthony McFarland Jr.** (Maryland) in the 4th round of the 2020 NFL Draft (124th overall); Drafted OL **Kevin Dotson** (Louisiana-Lafayette) in the 4th round of the 2020 NFL Draft (135th overall); Drafted S **Antoine Brooks Jr.** (Maryland) in the 6th round of the 2020 NFL Draft (198th overall); Drafted DT Carlos Davis (Nebraska) in the 7th round of the 2020 NFL Draft (232nd overall)
- Drafted WR Chase Claypool (Notre Dame) in the 2nd round of the 2020 NFL Draft (49th overall); Drafted LB Alex Highsmith (Charlotte) in the 3rd round of the 2020 NFL Draft
- LB **Bud Dupree** signed the franchise tag tender 4/23
- **4/20** Signed free-agent T **Jarron Jones**
- Signed free-agent DB Breon Borders, T **Anthony Coyle**, C John Keenoy and DB Arrion
- 4/13 Signed free-agent WR Saeed Blacknall
- 4/13 Signed free-agent DT Cavon Walker
- Signed free-agent TE **Eric Ebron** to a two-year contract
- Signed free-agent DE Dewayne Hendrix, S Tyree Kinnel and LB/LS Christian Kuntz all to a 3/30 one-year contract
- Signed free-agent FB **Derek Watt** to a three-year contract 3/25
- 3/25 Signed free-agent OL **Stefen Wisniewski** to a two-year contract
- 3/20 Signed S Jordan Dangerfield to a new one-year contract
- Agreed to acquire DL **Chris Wormley** and a 2021 seventh-round pick via trade from the Baltimore Ravens in exchange for a 2021 fifth-round pick pending a physical
- 3/18 Signed OT **Zach Banner** to a new one-year contract
- 3/18 Tendered offers to restricted free agents OT Matt Feiler, CB Mike Hilton
- Signed LS **Kameron Canaday** to a two-year contract; terminated the contract of FB
- 3/17 Placed LB Ryan Shazier on the Reserve/Retired List
- G Ramon Foster announces his retirement from the NFL
- Placed franchise tag on LB **Bud Dupree**
- 3/16 Terminated the contracts of LB Mark Barron, LB Anthony Chickillo and WR Johnny Holton
- Signed S John Battle to a Reserve/Future contract 1/9
- Signed WR Anthony Johnson to a Reserve/Future contract 1/8
- 1/7 Signed RB Darrin Hall to a Reserve/Future contract



2020 Steelers

→ Updated Bios / Supplemental Bios





92 OLA ADENIYI

INDIVIDUAL GAME HIGHLIGHTS

- **11/15 vs Cincinnati**: Forced a Cincinnati fumble on Pittsburgh's opening punt of the game that was recovered by the Steelers at the Bengals 32-yard line, setting up a field goal for K Chris Boswell.
- **12/27 vs Indianapolis**: Inactive due to a back injury.
- **1/3 at Cleveland**: Made his first career start at outside linebacker.

ADENIYI'S GAME-BY-GAME STATISTICS

Date	Opponent	GP	GS	T	AT	T01	Sck	Yds	Int/Yds	PD	FF	FR
9/14	at N.Y. Giants	1	0	1	0	1	0.0	0.0	0/0	0	0	0
9/20	DENVER	1	0	0	0	0	0.0	0.0	0/0	0	0	0
9/27	HOUSTON	1	0	2	0	2	0.0	0.0	0/0	0	0	0
10/11	PHILADELPHIA	1	0	1	0	1	0.0	0.0	0/0	0	0	0
10/18	CLEVELAND	1	0	2	0	2	0.0	0.0	0/0	0	0	0
10/25	at Tennessee	1	0	0	1	1	0.0	0.0	0/0	0	0	0
11/1	at Baltimore	1	0	1	0	1	0.0	0.0	0/0	0	0	0
11/8	at Dallas	1	0	0	0	0	0.0	0.0	0/0	0	0	0
11/15	CINCINNATI	1	0	1	0	1	0.0	0.0	0/0	0	1	0
11/22	at Jacksonville	1	0	2	0	2	0.0	0.0	0/0	0	0	0
12/2	BALTIMORE	1	0	1	0	1	0.0	0.0	0/0	0	0	0
12/7	WASHINGTON	1	0	0	2	2	0.0	0.0	0/0	0	0	0
12/13	at Buffalo	1	0	0	1	1	0.0	0.0	0/0	0	0	0
12/21	at Cincinnati	1	0	0	0	0	0.0	0.0	0/0	0	0	0
12/27	INDIANAPOLIS					INA	CTIVE					
1/3	at Cleveland	1	1	0	1	1	0.0	0.0	0/0	0	0	0
SEASO	N TOTALS	15	1	11	5	16	0.0	0.0	0/0	0	1	0
NFL T	OTALS	32	1	16	9	25	0.0	0.0	0/0	0	3	0
POSTS	EASON											
1/10	CLEVELAND	1	0	1	0	1	0.0	0.0	0/0	0	0	0
SEASO	N TOTALS	1	0	1	0	1	0.0	0.0	0/0	0	0	0
NFL T	OTALS	1	0	1	0	1	0.0	0.0	0/0	0	0	0

Additional Statistics: Forced a Colts' fumble on special teams in the third quarter that was recovered by Pittsburgh WR Johnny Holton and gave the Steelers possession of the ball on the Indianapolis 17-yard line (11/3/19 vs IND) ... forced a Bengals' fumble on special teams that was recovered by Cincinnati (11/24/19 at CIN)... forced a Bengals' fumble on special teams that was recovered by the Steelers at the Cincinnati 32-yard line (11/15/20 vs CIN).

27 MARCUS ALLEN

INDIVIDUAL GAME HIGHLIGHTS

- **10/11 vs Philadelphia**: Inactive due to a foot injury.
- 12/13 at Buffalo: Made his first NFL start...recorded a career-high 8 tackles (5 solo), including 1 TFL.
- **12/21 at Cincinnati**: Recorded 6 tackles (2 solo) and added a QB hit.
- **12/27 vs Indianapolis**: Inactive due to a stinger.
- **1/3 at Cleveland**: Notched 7 tackles (6 solo, 1 for loss).

ALLEN'S GAME-BY-GAME STATISTICS

Date	Opponent	GP	GS	T	AT	T01	Sck	Yds	Int/Yds	PD	FF	FR
9/14	at N.Y. Giants	1	0	0	0	0	0.0	0.0	0/0	0	0	0
9/20	DENVER	1	0	0	0	0	0.0	0.0	0/0	0	0	0
9/27	HOUSTON	1	0	2	0	2	0.0	0.0	0/0	0	0	0
10/11	PHILADELPHIA						INACT	IVE				
10/18	CLEVELAND	1	0	0	0	0	0.0	0.0	0/0	0	0	0
10/25	at Tennessee	1	0	1	0	1	0.0	0.0	0/0	0	0	0
11/1	at Baltimore	1	0	1	0	1	0.0	0.0	0/0	0	0	0
11/8	at Dallas	1	0	0	1	1	0.0	0.0	0/0	0	0	0
11/15	CINCINNATI	1	0	1	1	2	0.0	0.0	0/0	0	0	0
11/22	at Jacksonville	1	0	0	0	0	0.0	0.0	0/0	0	0	0
12/2	BALTIMORE	1	0	1	1	2	0.0	0.0	0/0	0	0	0
12/7	WASHINGTON	1	0	0	0	0	0.0	0.0	0/0	0	0	0
12/13	at Buffalo	1	1	5	3	8	0.0	0.0	0/0	0	0	0
12/21	at Cincinnati	1	1	2	4	6	0.0	0.0	0/0	0	0	0
12/27	INDIANAPOLIS					INA	CTIVE					
1/3	at Cleveland	1	0	6	1	7	0.0	0.0	0/0	0	0	0
SEAS0	N TOTALS	14	2	19	11	30	0.0	0.0	0/0	0	0	0
NFL TO	OTALS	17	2	20	12	32	0.0	0.0	0/0	0	0	0
POSTS	EASON											
1/10	CLEVELAND	1	0	0	0	0	0.0	0.0	0/0	0	0	0
SEAS0	N TOTALS	1	0	0	0	0	0.0	0.0	0/0	0	0	0
NFL TO	OTALS	1	0	0	0	0	0.0	0.0	0/0	0	0	0





94 TYSON ALUALU

INDIVIDUAL GAME HIGHLIGHTS

- 9/14 at N.Y. Giants: Registered 4 tackles (3 solo), 2 TFLs and a QB hit.
- **9/20 vs Denver**: Led the defensive line in tackles (5, 3 solo)...took down QB Jeff Driskel for a 10-yard sack - one of seven sacks in the game by the Steelers' defense... added 2 QB hits, 1 pass defensed and 1 TFL.
- **11/1 at Baltimore**: Left the game with a knee injury and did not return.
- 11/8 at Dallas: Inactive due to a knee injury.
- **11/15 vs Cincinnati**: Returned to action and tallied 3 tackles (1 solo).
- **12/13 at Buffalo**: Recorded 4 tackles (2 solo) and strip-sacked QB Josh Allen in the second quarter...the ball was recovered by Buffalo for an 8-yard loss.
- **12/21 at Cincinnati**: Recorded 5 tackles (2 solo).

ALUALU'S GAME-BY-GAME STATISTICS

Date	Opponent	GP	GS	T	AT	TOT	Sck	Yds	Int/Yds	PD	FF	FR
9/14	at N.Y. Giants	1	1	3	1	4	0.0	0.0	0/0	0	0	0
9/20	DENVER	1	0	3	2	5	1.0	10.0	0/0	1	0	0
9/27	HOUSTON	1	0	1	0	1	0.0	0.0	0/0	1	0	0
10/11	PHILADELPHIA	1	1	0	2	2	0.0	0.0	0/0	0	0	0
10/18	CLEVELAND	1	1	1	1	2	0.0	0.0	0/0	1	0	0
10/25	at Tennessee	1	1	1	1	2	0.0	0.0	0/0	0	0	0
11/1	at Baltimore	1	1	0	0	0	0.0	0.0	0/0	0	0	0
11/8	at Dallas					INA(TIVE					
11/15	CINCINNATI	1	0	1	2	3	0.0	0.0	0/0	0	0	0
11/22	at Jacksonville	1	1	0	0	0	0.0	0.0	0/0	1	0	0
12/2	BALTIMORE	1	1	1	0	1	0.0	0.0	0/0	0	0	0
12/7	WASHINGTON	1	0	0	4	4	0.0	0.0	0/0	0	0	0
12/13	at Buffalo	1	0	2	2	4	1.0	8.0	0/0	0	1	0
12/21	at Cincinnati	1	1	2	3	5	0.0	0.0	0/0	0	0	0
12/27	INDIANAPOLIS	1	1	2	1	3	0.0	0.0	0/0	0	0	0
1/3	at Cleveland	1	1	0	2	2	0.0	0.0	0/0	1	0	0
SEASO	N TOTALS	15	10	17	21	38	2.0	18.0	0/0	5	1	0
NFL T	OTALS	172	109	252	146	398	24.5	154.0	0/0	14	4	3
POSTS	SEASON											
1/10	CLEVEL AND	1	1	7	1	3	٥٥	۸۸	0/0	Λ	Λ	Λ

1/10	CLEVELAND	1	1	2	1	3	0.0	0.0	0/0	0	0	0
SEASO	ON TOTALS	1	1	2	1	3	0.0	0.0	0/0	0	0	0
NFL T	OTALS	2	1	3	1	4	0.0	0.0	0/0	0	0	0

4 JORDAN BERRY

INDIVIDUAL GAME HIGHLIGHTS

- **11/15 vs Cincinnati**: Landed 4 punts inside the 20-yard line.
- **12/27 vs Indianapolis**: Landed 3 punts inside the 20-yard line.
- **1/10 Wildcard vs Cleveland**: His 59-yard punt was the longest punt of his postseason career.

BERRY'S GAME-BY-GAME STATISTICS

0pp

Date	Opponent	GP	No	Yds	Avg	Ret	Yds	Net	TB	120	Lg	Blk
9/14-1	0/24			NOT ON A	A ROST	ER						
10/25	CLEVELAND	1	2	100	50.0	1	5	47.5	0	2	51	0
11/1	at Baltimore	1	6	253	42.2	1	15	39.7	0	2	56	0
11/8	at Dallas	1	4	203	50.8	3	82	30.3	0	1	62	0
11/15	CINCINNATI	1	7	345	49.3	2	13	44.6	1	4	62	0
11/22	at Jacksonville	1	5	216	43.2	2	10	37.2	1	2	55	0
12/2	BALTIMORE	1	4	177	44.3	2	44	42.0	0	2	56	0
12/7	WASHINGTON	1	6	266	44.3	1	9	42.8	0	2	59	0
12/13	at Buffalo	1	8	318	39.8	2	15	37.9	0	2	46	0
12/21	at Cincinnati	1	6	313	52.2	2	17	46.0	1	1	61	0
12/27	INDIANAPOLIS	1	6	288	48.0	3	63	37.5	0	3	61	0
1/3	at Cleveland	1	3	130	43.3	2	4	42.0	0	2	56	0
SEASO	N TOTALS	11	57	2,609	45.8	21	242	40.5	3	23	62	0
NFL TO	OTALS	91	385	17,104	44.4	136	1,345	39.9	18	154	79	0
DACTO	FACON											

POSTSEASON

1/10	CLEVELAND	1	3	125	41.7	1	8	32.3	1	1	59 0
SEASO I	N TOTALS	1	3	125	41.7	1	8	32.3	1	1	59 0
NFL TO	TALS	7	25	1,003	40.1	5	93	33.2	4	7	59 0

9 CHRIS BOSWELL

- Has made 146 field goals (regular season) as a Steeler, which is the fourth-most in team history.
- Has recorded nine field goals of 50-yards or more in his NFL career.
- His nine field goals of 50-yards or more are the most in team history (Gary Anderson/
- Has recorded five game-winning field goals in his regular-season career (field goals within one minute of regulation or overtime).
- His 88.0 field goal percentage ranks first in Steelers history among kickers with at least 150 attempts.
- Ranks third in field goal percentage (88.0%) among all NFL kickers with at least 150 field goal attempts since entering the League in 2015.
- Has converted three or more field goals in a game 22 times.
- Owns the longest field goal in team history, connecting on a 59-yard attempt on 11/8/20 vs Dallas.
- Made 25 consecutive field goals, which is a franchise record.
- Has made 16 postseason field goals, which ties for the most in franchise history (Jeff
- Has scored 60 career postseason points, which ties for sixth-most in franchise history.



INDIVIDUAL GAME HIGHLIGHTS

- **9/14 at N.Y. Giants**: Made field goals from 41 and 36 yards.
- **10/11 vs Philadelphia**: Made a 41-yard field goal his only attempt of the day.
- **10/25 at Tennessee**: Converted field goals from 38 and 30 yards.
- **11/8 at Dallas**: Converted field goals from 59 and 43 yards...his 59-yard field goal is the longest converted field goal in franchise history...surpassed Gary Anderson and Jeff Reed for the most 50+ yard field goals in franchise history with his ninth make.
- **11/15 vs Cincinnati**: Converted field goals from 41, 35 and 45 yards as well as all of his extra point attempts.
- **11/22 at Jacksonville**: Converted field goals from 44 and 47 yards, but hooked a 45-yarder wide left, finishing the day 2-for-3 on field goal attempts...snapped his streak of made field goals ending with a franchise record 25-straight successful
- **12/7 vs Washington**: Inactive due to a hip injury.
- **12/27 vs Indianapolis**: Inactive due to a groin injury.
- **1/3 at Cleveland**: Inactive due to a groin injury.
- **1/10 Wildcard vs Cleveland**: Converted his only field goal attempt from 49-yards... made his 16th career postseason field goal tying with Jeff Reed for the most postseason field goals in franchise history...tied with Hines Ward (60) for the sixth most postseason points in franchise history...his 49-yard field goal was the longest of his postseason career.

BOSWELL'S GAME-BY-GAME STATISTICS (SCORING)

Opponent	G	FGM	FGA	Pct.	Lg	Blk	XP	XPA	Pct.	Blk	Pts
at N.Y. Giants	1	2	2	100.0	41	0	2	3	66.7	0	8
DENVER	1	1	1	100.0	21	0	3	3	100.0	0	6
HOUSTON	1	2	2	100.0	33	0	2	2	100.0	0	8
PHILADELPHIA	1	1	1	100.0	41	0	5	5	100.0	0	8
CLEVELAND	1	1	1	100.0	35	0	5	5	100.0	0	8
at Tennessee	1	2	2	100.0	38	0	3	3	100.0	0	9
at Baltimore	1	0	0		0	0	4	4	100.0	0	4
at Dallas	1	2	2	100.0	59	0	0	2	0.0	1	6
CINCINNATI	1	3	3	100.0	45	0	3	3	100.0	0	12
at Jacksonville	1	2	3	66.7	47	0	3	3	100.0	0	9
BALTIMORE	1	2	2	100.0	27	0	1	2	50.0	0	7
WASHINGTON				NACTIVI	Ē						
at Buffalo	1	0	0		0	0	1	1	100.0	0	1
at Cincinnati	1	1	1	100.0	25	0	2	2	100.0	0	5
INDIANAPOLIS				NACTIVI	Ē						
at Cleveland			I	NACTIVI	Ξ						
ON TOTALS	13	19	20	95.0	59	0	34	38	89.5	1	83
OTALS	87	146	166	88.0	59	3	204	216	94.4	2	634
SEASON											
CLEVELAND	1	1	1	100.0	49	0	2	2	100.0	0	5
ON TOTALS	1	1	1	100.0	49	0	2	2	100.0	0	5
OTALS	7	16	16	100.0	40	0	12	14	85.7	0	60
	at N.Y. Giants DENVER HOUSTON PHILADELPHIA CLEVELAND at Tennessee at Baltimore at Dallas CINCINNATI at Jacksonville BALTIMORE WASHINGTON at Buffalo at Cincinnati INDIANAPOLIS at Cleveland DN TOTALS SEASON CLEVELAND DN TOTALS	at N.Y. Giants 1 DENVER 1 HOUSTON 1 PHILADELPHIA 1 CLEVELAND 1 at Tennessee 1 at Baltimore 1 at Dallas 1 CINCINNATI 1 at Jacksonville 1 BALTIMORE 1 WASHINGTON 1 at Cincinnati 1 INDIANAPOLIS 1 at Cleveland 1 DN TOTALS 13 OTALS 87	at N.Y. Giants 1 2 DENVER 1 1 HOUSTON 1 2 PHILADELPHIA 1 1 CLEVELAND 1 1 at Tennessee 1 2 at Baltimore 1 0 at Dallas 1 2 CINCINNATI 1 3 at Jacksonville 1 2 BALTIMORE 1 2 WASHINGTON at Buffalo 1 0 at Cincinnati 1 1 INDIANAPOLIS at Cleveland DN TOTALS 13 19 OTALS 87 146	at N.Y. Giants 1 2 2 DENVER 1 1 1 1 HOUSTON 1 2 2 PHILADELPHIA 1 1 1 at Tennessee 1 2 2 at Baltimore 1 0 0 at Dallas 1 2 2 CINCINNATI 1 3 3 BALTIMORE 1 2 3 BALTIMORE 1 2 2 WASHINGTON 1 1 1 INDIANAPOLIS 1 1 1 at Cleveland 1 1 1 DN TOTALS 13 19 20 SEASON CLEVELAND 1 1 1 1 INDIATALS 1 1 1 DN TOTALS 1 1 1 DN TOTALS 1 1 1	at N.Y. Giants 1 2 2 100.0 DENVER 1 1 1 100.0 HOUSTON 1 2 2 100.0 PHILADELPHIA 1 1 1 100.0 at Tennessee 1 2 2 100.0 at Baltimore 1 0 at Dallas 1 2 2 100.0 CINCINNATI 1 3 3 100.0 GINCINNATI 1 3 66.7 BALTIMORE 1 2 2 100.0 WASHINGTON INACTIVI at Cincinnati 1 1 1 100.0 INDIANAPOLIS INACTIVI INACTIVI INACTIVI INACTIVI OTALS 87 146 166 88.0	at N.Y. Giants 1 2 2 100.0 41 DENVER 1 1 1 100.0 21 HOUSTON 1 2 2 100.0 33 PHILADELPHIA 1 1 1 100.0 41 CLEVELAND 1 1 1 100.0 35 at Tennessee 1 2 2 100.0 38 at Baltimore 1 0 0 0 at Dallas 1 2 2 100.0 59 CINCINNATI 1 3 3 100.0 45 at Jacksonville 1 2 3 66.7 47 BALTIMORE 1 2 2 100.0 27 WASHINGTON INACTIVE at Cleveland INACTIVE ON TOTALS 13 19 20 95.0 59 OTALS 87 146 166 88.0 59<	at N.Y. Giants 1 2 2 100.0 41 0 DENVER 1 1 1 100.0 21 0 HOUSTON 1 2 2 100.0 33 0 PHILADELPHIA 1 1 1 100.0 41 0 CLEVELAND 1 1 1 100.0 35 0 at Tennessee 1 2 2 100.0 38 0 at Baltimore 1 0 0 0 0 at Dallas 1 2 2 100.0 59 0 CINCINNATI 1 3 100.0 45 0 at Jacksonville 1 2 3 66.7 47 0 BALTIMORE 1 2 2 100.0 27 0 WASHINGTON INACTIVE INACTIVE INACTIVE at Cincinnati 1 1 1 100	at N.Y. Giants 1 2 2 100.0 41 0 2 DENVER 1 1 1 100.0 21 0 3 HOUSTON 1 2 2 100.0 33 0 2 PHILADELPHIA 1 1 1 100.0 41 0 5 CLEVELAND 1 1 1 100.0 35 0 5 at Tennessee 1 2 2 100.0 38 0 3 at Baltimore 1 0 0 0 0 4 at Dallas 1 2 2 100.0 59 0 0 CINCINNATI 1 3 3 100.0 45 0 3 BALTIMORE 1 2 2 100.0 27 0 1 WASHINGTON INACTIVE at Gircinnati 1 1 1 100.0	at N.Y. Giants 1 2 2 100.0 41 0 2 3 DENVER 1 1 1 100.0 21 0 3 3 HOUSTON 1 2 2 100.0 33 0 2 2 PHILADELPHIA 1 1 1 100.0 41 0 5 5 CLEVELAND 1 1 1 100.0 35 0 5 5 at Tennessee 1 2 2 100.0 38 0 3 3 at Baltimore 1 0 0 0 0 4 4 at Dallas 1 2 2 100.0 59 0 0 2 CINCINNATI 1 3 3 100.0 45 0 3 3 BALTIMORE 1 2 2 100.0 27 0 1 2	at N.Y. Giants 1 2 2 100.0 41 0 2 3 66.7 DENVER 1 1 1 100.0 21 0 3 3 100.0 HOUSTON 1 2 2 100.0 33 0 2 2 100.0 PHILADELPHIA 1 1 1 100.0 41 0 5 5 100.0 CLEVELAND 1 1 1 100.0 35 0 5 5 100.0 at Tennessee 1 2 2 100.0 38 0 3 3 100.0 at Baltimore 1 0 0 0 0 4 4 100.0 at Dallas 1 2 2 100.0 59 0 0 2 0.0 CINCINNATI 1 3 3 100.0 45 0 3 3 100.0 <tr< td=""><td>at N.Y. Giants 1 2 2 100.0 41 0 2 3 66.7 0 DENVER 1 1 1 100.0 21 0 3 3 100.0 0 HOUSTON 1 2 2 100.0 33 0 2 2 100.0 0 PHILADELPHIA 1 1 1 100.0 41 0 5 5 100.0 0 CLEVELAND 1 1 1 100.0 35 0 5 5 100.0 0 at Tennessee 1 2 2 100.0 38 0 3 3 100.0 0 at Baltimore 1 0 0 0 0 4 4 100.0 0 at Dallas 1 2 2 100.0 59 0 0 2 0.0 1 CINCINNATI 1 3</td></tr<>	at N.Y. Giants 1 2 2 100.0 41 0 2 3 66.7 0 DENVER 1 1 1 100.0 21 0 3 3 100.0 0 HOUSTON 1 2 2 100.0 33 0 2 2 100.0 0 PHILADELPHIA 1 1 1 100.0 41 0 5 5 100.0 0 CLEVELAND 1 1 1 100.0 35 0 5 5 100.0 0 at Tennessee 1 2 2 100.0 38 0 3 3 100.0 0 at Baltimore 1 0 0 0 0 4 4 100.0 0 at Dallas 1 2 2 100.0 59 0 0 2 0.0 1 CINCINNATI 1 3

BOSWELL'S GAME-BY-GAME STATISTICS (FIELD GOALS)

Date	Opponent	1-19 (Pct.)	20-29 (Pct.)	30-39 (Pct.)	40-49 (Pct.)	50+ (Pct.)
9/14	at N.Y. Giants	1-1 (100.0)	0-0 (0.0)	1-1 (100.0)	0-0 (0.0)	0-0 (0.0)
9/20	DENVER	0-0 (0.0)	1-1 (100.0)	0-0 (0.0)	0-0 (0.0)	0-0 (0.0)
9/27	HOUSTON	0-0 (0.0)	1-1 (100.0)	1-1 (100.0)	0-0 (0.0)	0-0 (0.0)
10/11	PHILADELPHIA	0-0 (0.0)	0-0 (0.0)	0-0 (0.0)	1-1 (100.0)	0-0 (0.0)
10/18	3 CLEVELAND	0-0 (0.0)	0-0 (0.0)	1-1 (100.0)	0-0 (0.0)	0-0 (0.0)
10/25	at Tennessee	0-0 (0.0)	0-0 (0.0)	2-2 (100.0)	0-0 (0.0)	0-0 (0.0)
11/1	at Baltimore	0-0 (0.0)	0-0 (0.0)	0-0 (0.0)	0-0 (0.0)	0-0 (0.0)
11/8	at Dallas	0-0 (0.0)	0-0 (0.0)	0-0 (0.0)	1-1 (100.0)	1-1 (100.0)
11/15	CINCINNATI	0-0 (0.0)	0-0 (0.0)	1-1 (100.0)	2-2 (100.0)	0-0 (0.0)
11/22	at Jacksonville	0-0 (0.0)	0-0 (0.0)	0-0 (0.0)	2-3 (66.7)	0-0 (0.0)
12/2	BALTIMORE	0-0 (0.0)	2-2 (100.0)	0-0 (0.0)	0-0 (0.0)	0-0 (0.0)
12/7	WASHINGTON		INACTIV	E		
12/13	3 at Buffalo	0-0 (0.0)	0-0 (0.0)	0-0 (0.0)	0-0 (0.0)	0-0 (0.0)
12/21	at Cincinnati	0-0 (0.0)	1-1 (100.0)	0-0 (0.0)	0-0 (0.0)	0-0 (0.0)
12/27	7 INDIANAPOLIS		INACTIV	E		
1/3	at Cleveland		INACTIV	E		
CEAC	ON TOTALS	1-1 (100 0)	5-5 (100.0)	6-6 (100 0)	6-7 (85.7)	1-1 (0.0)

SEASON TOTALS 1-1 (100.0) 5-5 (100.0) 6-6 (100.0) 6-7 (85.7) 1-1 (0.0) **NFL TOTALS** 2-2 (100.0)42-42 (100.0)45-50 (90.0)50-62 (80.6)9-12 (75.0)

POSTSEASON

NFL TOTALS	0-0 (0.0)	3-3 (100.0)	7-7 (100.0)	6-6 (100.0)	0-0 (0.0)
SEASON TOTALS	0-0 (0.0)	0-0 (0.0)	0-0 (0.0)	1-1 (100.0)	0-0 (0.0)
1/10 CLEVELAND	0-0 (0.0)	0-0 (0.0)	0-0 (0.0)	1-1 (100.0)	0-0 (0.0)

25 ANTOINE BROOKS JR.

INDIVIDUAL GAME HIGHLIGHTS

11/8 at Dallas: Made his NFL debut.

BROOKS' GAME-BY-GAME STATISTICS

Date	Opponent	GP	GS	T	AT	TO	T Sck	Yds	Int/Yds	PD	FF	FR
11/8	at Dallas	1	0	0	0	0	0.0	0.0	0/0	0	0	0
11/15	CINCINNATI	1	0	1	1	2	0.0	0.0	0/0	0	0	0
12/2	BALTIMORE				INA	CTIVE						
12/7	WASHINGTON	1	0	0	0	0	0.0	0.0	0/0	0	0	0
12/13	at Buffalo				DID	NOT	PLAY					
12/21	at Cincinnati				INA	CTIVE						
12/27	INDIANAPOLIS				DID	NOT	PLAY					
1/3	at Cleveland	1	0	0	0	0	0.0	0.0	0/0	0	0	0
SEAS0	N TOTALS	4	0	1	1	2	0.0	0.0	0/0	0	0	0

POSTSEASON

. 05.	0515213011														
1/10	CLEVELAND				INA	ACTIVE									
SEAS	ON TOTALS	0	0	0	0	0	0.0	0.0	0/0	0	0	0			
NFI T	0	0	0	0	0	0.0	0.0	0/0	0	0	0				



96 ISAIAH BUGGS

INDIVIDUAL GAME HIGHLIGHTS

- 11/1 at Baltimore: Played a career-high 34 snaps on defense after an injury to DE **Tyson Alualu**...recorded a career-high 5 tackles (3 solo) and a QB hit...tackled QB Lamar Jackson on a QB scramble on third-and-5 in the fourth quarter 3 yards short of a first down.
- 11/8 at Dallas: Made his first career start at DE in place of **DE Tyson Alualu** who was inactive with a knee injury...tallied 3 solo tackles.

BUGGS' GAME-BY-GAME STATISTICS

Date	Opponent	GP	GS	T	AT	TO	r Sck	Yds	Int/Yds	PD	FF	FR
9/14	at N.Y. Giants	1	0	0	0	0	0.0	0.0	0/0	0	0	0
9/20	DENVER	1	0	1	0	1	0.0	0.0	0/0	0	0	0
9/27	HOUSTON	1	0	0	0	0	0.0	0.0	0/0	0	0	0
10/11	PHILADELPHIA	1	0	0	0	0	0.0	0.0	0/0	0	0	0
10/18	CLEVELAND	1	0	0	0	0	0.0	0.0	0/0	0	0	0
10/25	at Tennessee					INA	CTIVE					
11/1	at Baltimore	1	0	3	2	5	0.0	0.0	0/0	0	0	0
11/8	at Dallas	1	1	3	0	3	0.0	0.0	0/0	0	0	0
11/15	CINCINNATI					INA	CTIVE					
11/22	at Jacksonville					INA	CTIVE					
12/2	BALTIMORE	1	0	0	0	0	0.0	0.0	0/0	0	0	0
12/7	WASHINGTON	1	0	0	0	0	0.0	0.0	0/0	0	0	0
12/13	at Buffalo					INA	CTIVE					
12/21	at Cincinnati					INA	CTIVE					
12/27	INDIANAPOLIS					INA	CTIVE					
1/3	at Cleveland	1	0	0	1	1	0.0	0.0	0/0	0	0	0
SEASO	N TOTALS	10	1	7	4	11	0.0	0.0	0/0	0	0	0
NFL TO	OTALS	19	1	9	5	14	0.0	0.0	0/0	0	0	0

POSTSEASON

1/10 CLEVELAND	AND										
SEASON TOTALS	0	0	0	0	0	0.0	0.0	0/0	0	0	0
NFL TOTALS	0	0	0	0	0	0.0	0.0	0/0	0	0	0

57 KAMERON CANADAY

Handled all of the team's long-snapping duties through the regular season...handled long-snapping duties for the Steelers' Wildcard Weekend game against the Cleveland Browns.

11 CHASE CLAYPOOL

- Led all rookies with 9 TD receptions in 2020.
- Tied with Antonio Gibson for the second-most total TDs by a rookie in 2020 (11).
- His 11 TDs rank tied for sixth by a rookie wideout in a season since 1970.
- His 9 TD receptions rank tied for 10th by a rookie in a season since 1970.
- Moved past Louis Lipps (860 in 1984) for third on the Steelers rookie single-season receiving yards list.
- His 62 receptions are the most by a Steelers' rookie in a single season.
- His 9 TD receptions are tied with Louis Lipps (1984) for the most TD catches by a Steelers' rookie in a single season.
- Joined Jerry Butler (1979) and Harlon Hill (1954) as the only rookie wide receivers in NFL history to score 4 TDs in a single game (10/11/20 vs Philadelphia).
- Became the first Steelers rookie in franchise history to score 4 TDs in a single game (Eric Green, Franco Harris and Jimmy Orr each had 3 as rookies).
- Became the first Steeler to score 4 TDs in a single game since 11/3/68 (Roy Jefferson).
- First Steelers rookie with a rushing TD and receiving TD in the same game since Franco Harris at Buffalo (10/29/72).

INDIVIDUAL GAME HIGHLIGHTS

- **9/14 at N.Y. Giants**: Made his NFL debut...caught 2 passes for 39 yards, including a 28-yard reception on Pittsburgh's opening scoring drive — the Steelers longest reception of the night.
- **9/20 vs Denver**: Caught 3 passes for 88 yards, including an 84-yard touchdown in the second quarter, which is tied for the fourth-longest reception by a rookie in franchise history.
- **10/11 vs Philadelphia**: Caught 7 passes for 110 yards and 3 TD receptions...added 3 rushes for 6 yards and a rushing TD...scored on a 2-yard run in the first guarter...caught a 32-yard TD pass from **QB Ben Roethlisberger** in the second quarter...caught a 5-yard TD pass from **Roethlisberger** in the third quarter...caught a 35-yard TD pass from **Roethlisberger** in the fourth guarter.
- **10/18 vs Cleveland**: Led the team with 74 receiving yards on 4 catches and rushed twice for 7 yards, including a 3-yard touchdown near the end of the third guarter...with his sixth touchdown, tied with Randy Moss (1998), Martavis Bryant (2014), Willie Gault (1983) and Calvin Ridley (2018) for the most TDs by a rookie wide receiver in his first five career games since 1970.
- **11/1 at Baltimore**: Hauled in 5 catches for 42 yards and 1 TD...caught an 8-yard TD pass from QB Ben Roethlisberger in the fourth quarter to give Pittsburgh at 28-24
- **11/8 at Dallas**: Caught 8 passes for 69 yards and added 1 rush for 4 yards.
- **11/15 vs Cincinnati**: Caught 4 passes for 56 yards, including an 11-yard TD reception in the third guarter and a 5-yard TD reception in the fourth guarter both from **QB** Ben Roethlisberger.
- **11/22 at Jacksonville**: Caught 4 passes for 59 yards, including a 31-yard TD pass from **QB Ben Roethlisberger** in the second guarter.
- **12/2 vs Baltimore**: Caught 6 passes for 52 yards.
- **12/21 at Cincinnati**: Caught 3 passes for 54 yards.
- **12/27 vs Indianapolis**: Caught 4 passes for 54 yards.
- **1/3 at Cleveland**: Finished with 5 catches for 101 yards and a TD, marking the second 100-yard receiving game of his career...caught a 28-yard TD pass from **QB Mason Rudolph** in the fourth quarter.
- **1/10 Wildcard vs Cleveland**: Finished with 5 receptions for 59 yards and 2 TD catches...caught a 29-yard TD pass and a 7-yard TD pass, both from **QB Ben Roethlisberger** in the fourth quarter.





CLAYPOOL'S GAME-BY-GAME STATISTICS

				REC	EIVIN	G		RUS	HIN	G			
Date	Opponent	GP	GS	No	Yds	Avg	Lg	TD	No	Yds	Avg	Lg	TD
9/14	at N.Y. Giants	1	0	2	39	19.5	28	0	1	8	8.0	8	0
9/20	DENVER	1	0	3	88	29.3	84t	1	0	0	0.0	0	0
9/27	HOUSTON	1	0	1	7	7.0	7	0	0	0	0.0	0	0
10/11	PHILADELPHIA	1	1	7	110	15.7	35t	3	3	6	2.0	3	1
10/18	CLEVELAND	1	0	4	74	18.5	36	0	2	7	3.5	4	1
10/25	at Tennessee	1	1	1	-2	-2.0	-2	0	0	0	0.0	0	0
11/1	at Baltimore	1	0	5	42	8.4	10	1	0	0	0.0	0	0
11/8	at Dallas	1	0	8	68	8.6	14	0	1	4	4.0	4	0
11/15	CINCINNATI	1	0	4	56	14.0	15	2	2	-3	-1.5	0	0
11/22	at Jacksonville	1	0	4	59	14.8	31t	1	0	0	0.0	0	0
12/2	BALTIMORE	1	0	6	52	8.7	22	0	0	0	0.0	0	0
12/7	WASHINGTON	1	1	2	38	19.0	30	0	0	0	0.0	0	0
12/13	at Buffalo	1	1	3	15	5.0	6	0	0	0	0.0	0	0
12/21	at Cincinnati	1	0	3	54	18.0	37	0	1	-6	-6.0	-6	0
12/27	INDIANAPOLIS	1	1	4	54	13.5	34	0	0	0	0.0	0	0
1/3	at Cleveland	1	1	5	101	20.2	41	1	0	0	0.0	0	0
SEASO	N TOTALS	16	6	62	873	14.1	84t	9	10	16	1.6	8	2
POSTS	EASON												
1/10	CLEVELAND	1	1	5	59	11.8	29t	2	0	0	0.0	0	0

30 JAMES CONNER

SEASON TOTALS

NFL TOTALS

Has registered nine 100-yard rushing games in his career, which is the seventh-most in franchise history.

11.8 29t 2

11.8 29t 2

0

0

0.0 0

0.0

His 124 career receptions are tied with Lynn Chandnois for 10th-most catches by a Steelers' RB in franchise history.

5 59

1 5 59

- Has registered 22 touchdown runs in his career.
- Has registered 26 overall touchdowns.
- Has registered a TD run in four consecutive games for the first time in his career (9/20/20 vs Houston - 10/18/20 vs Cleveland), becoming the first Steeler with a TD run in at least four straight games since Le'Veon Bell had a five-game streak over the 2013-14 seasons.

INDIVIDUAL GAME HIGHLIGHTS

- **9/14 at N.Y. Giants**: Left the game with an ankle injury and did not return.
- **9/20 vs Denver**: Registered his seventh career 100-yard rushing performance with 106 rushing yards on 16 attempts...added three catches for 22 yards...scored on a 2-yard run with 4:27 remaining in the first guarter to give the Steelers a 7-0 lead... broke free on a 59-yard run with 1:30 remaining in the game that sealed the victory for Pittsburgh...the 59-yard run was the longest of Conner's career.
- **9/27 vs Houston**: Rushed for 109 yards on 18 rushes, including a 25-yard run and an 12-yard TD run...added four catches for 40 yards...recorded consecutive 100-yard rushing games for the fourth time in his career.
- **10/11 vs Philadelphia**: Rushed for 44 yards on 15 attempts, including a 1-yard TD run caught 3 passes for 19 yards.
- **10/18 vs Cleveland**: Rushed for 101 yards on 20 attempts (5.1 avg.) and caught 1 pass for 1 yard...scored on a 3-yard run in the second quarter...recorded his third 100yard rushing performance of the season and the 20th of his career...has now rushed for a TD in four consecutive games.
- **10/25 at Tennessee**: Rushed for 82 yards on 20 attempts and added 3 catches for
- **11/1 at Baltimore**: Rushed 15 times for 47 yards including a 1-yard TD...added 3 catches for 13 yards.
- **11/22 at Jacksonville**: Rushed 13 times for 89 yards (avg. 6.8) and caught 3 passes for 10 yards.
- **12/2 vs Baltimore**: Reserve/COVID-19.
- 12/7 vs Washington: Reserve/COVID-19.
- **12/21 at Cincinnati**: Inactive due to a quad injury.
- **12/27 vs Indianapolis**: Returned from a quad injury...rushed 5 times for 20 yards and caught 5 passes for 45 yards...scored the Steelers' first points on a 1-yard TD run in the second quarter.
- **1/3 at Cleveland**: Rushed 9 times for 37 yards and caught 5 passes for 25 yards.
- **1/10 Wildcard vs Cleveland**: Rushed 11 times for 37 yards and a TD...caught 5 passes for 30 yards... scored the Steelers' first points on a 1-yard TD run in the second quarter.

RUSHING

RECEIVING

CONNER'S GAME-BY-GAME STATISTICS

9/14 at N.Y. 9/20 DEN 9/27 HOU 10/11 PHII 10/18 CLE* 10/25 at T. 11/1 at B 11/8 at D 11/15 CINC 11/22 at Je	JSTON LADELPHIA VELAND	1 1 1 1	1 1 1	No 6 16 18	Yds 9 106	Avg 1.5 6.6	Lg 3 59	TD 0	No 2	Yds 8	Avg 4.0	6	TD
9/20 DEN 9/27 HOU 10/11 PHII 10/18 CLE ¹ 10/25 at Ti 11/1 at B 11/8 at D 11/15 CINO 11/22 at Ja	JSTON LADELPHIA VELAND	1 1 1	1	16	106								
9/27 HOU 10/11 PHII 10/18 CLE ¹ 10/25 at Ti 11/1 at B 11/8 at D 11/15 CINO 11/22 at Ja	JSTON LADELPHIA VELAND	1	1			6.6	59	1	2	4.5			
10/11 PHIII 10/18 CLE ¹ 10/25 at Ti 11/1 at B 11/8 at D 11/15 CINO 11/22 at Ja	LADELPHIA VELAND	1		18	400		٠,	- 1	2	15	7.5	9	0
10/18 CLE 10/25 at To 11/1 at B 11/8 at D 11/15 CING 11/22 at Ja	VELAND	-	Λ	-	109	6.1	25	1	4	40	10.0	13	0
10/25 at To 11/1 at B 11/8 at D 11/15 CINO 11/22 at Ja		1	0	15	44	2.9	25	1	3	19	6.3	11	0
11/1 at B 11/8 at D 11/15 CINO 11/22 at Ja	onnoccoo	1	1	20	101	5.1	14	1	1	1	1.0	1	0
11/8 at D 11/15 CING 11/22 at Ja	ennessee	1	1	20	82	4.1	24	0	3	29	9.7	18	0
11/15 CING 11/22 at Ja	Saltimore	1	1	15	47	3.1	18	1	3	13	4.3	13	0
11/22 at Ja)allas	1	1	9	22	2.4	6	0	2	-2	-1.0	2	0
	CINNATI	1	1	13	36	2.8	16	0	2	12	6.0	8	0
12/2 RAI	acksonville	1	1	13	89	6.8	25	0	3	10	3.3	14	0
IZ/Z DAL	TIMORE					RESE	RVE/	COVII)-19				
12/7 WA	SHINGTON					RESE	RVE/	COVII)-19				
12/13 at B	Buffalo	1	1	10	18	1.8	5	0	0	0	0.0	0	0
12/21 at C	incinnati					INAC	TIVE						
12/27 IND	IANAPOLIS	1	0	5	20	4.0	12	1	5	45	9.0	10	0
1/3 at C	leveland	1	1	9	37	4.1	9	0	5	25	5.0	11	0
SEASON TO	OTALS	13	11	169	721	4.3	59	6	35	215	6.1	18	0
NFL TOTAL		50	33	532	2,302	4.3	59	22	124	963	7.8	29	4
	.S												

POST:	POSTSEASON														
1/10	CLEVELAND	1	1	11	37	3.4	9	1	5	30	6.0	9	0		
SEASO	ON TOTALS	1	1	11	37	3.4	9	1	5	30	6.0	9	0		
NFL T	OTALS	1	1	11	37	3.4	9	1	5	30	6.0	9	0		



UPDATED PLAYER BIOS

37 JORDAN DANGERFIELD

INDIVIDUAL GAME HIGHLIGHTS

11/1 at Baltimore: Inactive due to a quadriceps injury.

DANGERFIELD'S GAME-BY-GAME STATISTICS

Date	Opponent	GP	GS	T	AT	T01	Sck	Yds	Int/Yds	PD	FF	FR
9/14	at N.Y. Giants	1	0	0	0	0	0.0	0.0	0/0	0	0	0
9/20	DENVER	1	0	1	0	1	0.0	0.0	0/0	0	0	0
9/27	HOUSTON	1	0	0	0	0	0.0	0.0	0/0	0	0	0
10/11	PHILADELPHIA	1	0	2	0	2	0.0	0.0	0/0	0	0	0
10/18	CLEVELAND	1	0	2	0	2	0.0	0.0	0/0	0	0	0
10/25	at Tennessee	1	0	1	0	1	0.0	0.0	0/0	0	0	0
11/1	at Baltimore					INA	CTIVE					
11/8	at Dallas	1	0	1	0	1	0.0	0.0	0/0	0	0	0
11/15	CINCINNATI	1	0	1	0	1	0.0	0.0	0/0	0	0	0
11/22	at Jacksonville	1	0	0	0	0	0.0	0.0	0/0	0	0	0
12/2	BALTIMORE	1	0	0	1	1	0.0	0.0	0/0	0	0	0
12/7	WASHINGTON	1	0	0	0	0	0.0	0.0	0/0	0	0	0
12/13	at Buffalo	1	0	0	0	0	0.0	0.0	0/0	0	0	0
12/21	at Cincinnati	1	0	1	0	1	0.0	0.0	0/0	0	0	0
12/27	INDIANAPOLIS	1	0	0	0	0	0.0	0.0	0/0	0	0	0
1/3	at Cleveland	1	0	0	0	0	0.0	0.0	0/0	0	0	0
SEASO	N TOTALS	15	0	9	1	10	0.0	0.0	0/0	0	0	0
NFL T	OTALS	61	3	26	20	46	0.0	0.0	0/0	0	1	1
POSTS	SEASON											
1/10	CLEVELAND	1	0	0	0	0	0.0	0.0	0/0	0	0	0
SEASO	N TOTALS	1	0	0	0	0	0.0	0.0	0/0	0	0	0
NEI T	OTALS	4	0	0	2	2	0.0	0.0	0/0	0	0	0

Additional Statistics: Recovered his first career fumble on special teams 12/2/18 vs. L.A. Chargers.

73 CARLOS DAVIS

INDIVIDUAL GAME HIGHLIGHTS

11/8 at Dallas: Made his NFL debut, tallying 2 solo tackles and 1 TFL.

DAVIS' GAME-BY-GAME STATISTICS

Date	Opponent	GP	GS	T	AT	T0	T Sck	Yds	Int/Yds	PD	FF	FR
9/14	at N.Y. Giants					INA	ACTIVE					
9/20	DENVER					INA	ACTIVE					
9/27	HOUSTON					INA	ACTIVE					
10/11	PHILADELPHIA					INA	ACTIVE					
10/18	CLEVELAND					INA	ACTIVE					
10/25	at Tennessee					INA	ACTIVE					
11/1	at Baltimore					INA	ACTIVE					
11/8	at Dallas	1	0	2	0	2	0.0	0.0	0/0	0	0	0
11/15	CINCINNATI	1	0	1	0	1	0.0	0.0	0/0	0	0	0
11/22	at Jacksonville	1	0	0	0	0	0.0	0.0	0/0	0	0	0
12/2	BALTIMORE	1	0	0	0	0	0.0	0.0	0/0	0	0	0
12/7	WASHINGTON					INA	ACTIVE					
12/13	at Buffalo					DID	NOT PL	.AY				
12/21	at Cincinnati	1	0	0	0	0	0.0	0.0	0/0	0	0	0
12/27	INDIANAPOLIS	1	0	1	1	2	0.0	0.0	0/0	0	0	0
1/3	Cleveland	1	0	0	1	1	0.0	0.0	0/0	0	0	0
SEASO	N TOTALS	7	0	4	2	6	0.0	0.0	0/0	0	0	0

POST:	SEASON											
1/10	CLEVELAND	1	0	0	0	0	0.0	0.0	0/0	0	0	0
SEASO	ON TOTALS	1	0	0	0	0	0.0	0.0	0/0	0	0	0
NFLT	OTALS	1	0	0	0	0	0.0	0.0	0/0	0	0	0

21 SEAN DAVIS

INDIVIDUAL GAME HIGHLIGHTS

1/3 at Cleveland: Started at left cornerback in place of Joe Haden...collected 6 solo tackles and 1 pass defensed.

DAVIS'S GAME-BY-GAME STATISTICS

	Opponent	GP	GS	<u>T</u>	ΑT	TOT		Yds	Int/Yds	PD	FF	FR
9/14	at N.Y. Giants	1	0	0	0	0	0.0	0.0	0/0	0	0	0
9/20	DENVER	1	0	0	0	0	0.0	0.0	0/0	0	0	0
9/27	HOUSTON	1	0	0	0	0	0.0	0.0	0/0	0	0	0
10/11	PHILADELPHIA	1	0	0	0	0	0.0	0.0	0/0	0	0	0
10/18	CLEVELAND	1	0	0	0	0	0.0	0.0	0/0	0	0	0
10/25	at Tennessee	1	0	0	0	0	0.0	0.0	0/0	0	0	0
11/1	at Baltimore	1	0	0	0	0	0.0	0.0	0/0	0	0	0
11/8	at Dallas	1	0	0	0	0	0.0	0.0	0/0	0	0	0
11/15	CINCINNATI	1	0	2	0	2	0.0	0.0	0/0	0	0	0
11/22	at Jacksonville	1	0	1	0	1	0.0	0.0	0/0	0	0	0
12/2	BALTIMORE	1	0	0	1	1	0.0	0.0	0/0	0	0	0
12/7	WASHINGTON	1	0	1	0	1	0.0	0.0	0/0	0	0	1
12/13	at Buffalo	1	0	1	0	1	0.0	0.0	0/0	0	0	0
12/21	at Cincinnati	1	0	0	0	0	0.0	0.0	0/0	0	0	0
12/27	INDIANAPOLIS	1	0	0	0	0	0.0	0.0	0/0	0	0	0
1/3	at Cleveland	1	1	6	0	6	0.0	0.0	0/0	1	0	0
SEASO	N TOTALS	16	1	11	1	12	0.0	0.0	0/0	1	0	1
NFL TO	OTALS	64	42	201	58	259	2.5	22.5	5/103	21	1	2

NFI T	OTALS	1	0	0	0	0	0.0	0.0	0/0	0	0	0
SEASO	ON TOTALS	1	0	0	0	0	0.0	0.0	0/0	0	0	0
1/10	CLEVELAND	1	0	0	0	0	0.0	0.0	0/0	0	0	0



66 DAVID DECASTRO

Six-time Pro Bowler (2015-20).

INDIVIDUAL GAME HIGHLIGHTS

- **9/14 at N.Y. Giants:** Inactive due to a knee injury.
- **9/20 vs Denver:** Inactive due to a knee injury.
- **9/27 vs Houston:** Returned to action after missing two weeks with a knee injury... was part of an offensive line that blocked for 100+ yard rusher (**RB James Conner**).
- **10/11 vs Philadelphia:** Left the game with an abdomen injury and did not return.
- **10/18 vs Cleveland:** Inactive due to an abdomen injury.
- **11/8 at Dallas:** Was part of an offensive line that allowed no sacks.
- **11/15 vs Cincinnati:** Was part of an offensive line that allowed no sacks.
- **11/22 at Jacksonville:** Was part of an offensive line that allowed no sacks for the third consecutive week.
- **12/2 vs Baltimore:** Was part of an offensive line that allowed no sacks for the fourth consecutive week.
- **12/7 vs Washington:** Was part of an offensive line that allowed no sacks for the fifth consecutive week.
- **12/27 vs Indianapolis**: Was part of an offensive line that blocked for a 300+ yard passer (QB Ben Roethlisberger).
- **1/3 at Cleveland**: Was part of an offensive line that blocked for a 300+ yard passer (QB Mason Rudolph).
- **1/10 Wildcard vs Cleveland**: Was part of an offensive line that blocked for a 500+ yard passer (QB Ben Roethlisberger).

DECASTRO'S NFL TOTALS

Year	Team	GP	GS
2020	Pittsburgh	13	13
NFL TOTALS		125	124

DECASTRO'S POSTSEASON TOTALS

Year	Team	GP	GS
2020	Pittsburgh	1	1
NFL TOTALS		8	8

5 JOSH DOBBS

INDIVIDUAL GAME HIGHLIGHTS

1/3 vs Cleveland: Rushed twice for 20 yards (long of 13) and completed 4-of-5 passes for 2 yards.

DOBBS' GAME-BY-GAME STATISTICS

								Yds	Yds/			Yds		
Date	Opponent	GP	GS	Att	Cmp	Pct.	Yds	Att	TI	D In	t Lg	Sk	Ls	t Rtg
9/14	at N.Y. Giants						INACTI	VE						
9/20	DENVER						INACTI	VE						
9/27	HOUSTON						INACTI	VE						
10/11	PHILADELPHIA						INACTI	VE						
10/18	CLEVELAND						INACTI	VE						
10/25	at Tennessee						INACTI	VE						
11/1	at Baltimore						INACTI	VE						
11/8	at Dallas						INACTI	VE						
11/15	CINCINNATI						INACTI	VE						
11/22	at Jacksonville						INACTI	VE						
12/2	BALTIMORE						INACTI	VE						
12/7	WASHINGTON						INACTI	VE						
12/13	at Buffalo						INACTI	VE						
12/21	at Cincinnati						INACTI	VE						
12/27	INDIANAPOLIS						INACTI	VE						
1/3	at Cleveland	1	0	5	4	80.0	2	0.4	0	0	3	0	0	79.2
SEASO	N TOTALS	1	0	5	4	80.0	2	0.4	0	0	3	0	0	79.2
NFL TO	OTALS	6	0	17	10	58.8	45	2.6	0	1	22	0	0	39.1
POSTS	EASON													
1/10	CLEVELAND						INACTI	VE						
SEASO	N TOTALS	0	0	0	0	0.0	0	0.0	0	0	0	0	0	0.0

69 KEVIN DOTSON

NFL TOTALS

INDIVIDUAL GAME HIGHLIGHTS

9/20 vs Denver: Made his first career start at right guard after injuries to both **G** David DeCastro and G Stefen Wisniewski...part of an offensive line that blocked for 100+ yard rusher (**RB James Conner**) and a 300+ yard passer (**QB Ben** Roethlisberger).

0.0 0

0.0 0 0 0 0 0.0

- **9/27 vs Houston:** Was part of an offensive line that blocked for 100+ yard rusher (RB James Conner).
- **10/18 vs Cleveland:** Was part of an offensive line that blocked for 100+ yard rusher (RB James Conner).
- **11/8 at Dallas:** Was part of an offensive line that allowed no sacks.

0 0 0 0

- 11/15 vs Cincinnati: Reserve/COVID-19
- 11/22 at Jacksonville: Reserve/COVID-19
- **12/2 vs Baltimore:** Elevated from the Reserve/COVID-19 list...part of an offensive line that allowed no sacks.
- **12/7 vs Washington:** Was part of an offensive line that allowed no sacks for the fifth consecutive week.
- **12/13 at Buffalo:** Left the game with a shoulder injury and did not return.
- **12/21 at Cincinnati**: Inactive due to a shoulder injury.
- **12/27 vs Indianapolis**: Was part of an offensive line that blocked for a 300+ yard passer (QB Ben Roethlisberger).
- **1/3 at Cleveland**: Was part of an offensive line that blocked for a 300+ yard passer (QB Mason Rudolph).
- **1/10 Wildcard vs Cleveland**: Was part of an offensive line that blocked for a 500+ yard passer (QB Ben Roethlisberger).









DOTSON'S NFL TOTALS

Year	Team	GP	GS
2020	Pittsburgh	13	4
NFL TOTALS	Pittsburgh	13	4

DOTSON'S POSTSEASON TOTALS

Year	Team	GP	GS
2020	Pittsburgh	1	0
NFL TOTALS		1	0

85 ERIC EBRON

INDIVIDUAL GAME HIGHLIGHTS

- **9/27 vs Houston**: Hauled in 5 catches for a team-leading 52 yards and 1 TD his first as a Steeler.
- **10/25 at Tennessee**: Caught 6 passes for 50 yards.
- **11/1 at Baltimore**: Caught 4 passes for 48 yards, including an 18-yard TD grab from **QB Ben Roethlisberger** in the third guarter.
- **11/8 at Dallas**: Caught 3 passes for 22 yards, including an 8-yard go-ahead TD pass from **QB Ben Roethlisberger** with 2:14 left to play in the fourth quarter.
- **11/22 at Jacksonville**: Caught 4 passes for 36 yards, including a 20-yard TD from **QB Ben Roethlisberger** in the fourth quarter.
- **12/2 vs Baltimore**: Caught 7 passes for 54 yards.
- **12/7 vs Washington**: Caught 7 passes for 68 yards.
- **12/21 at Cincinnati**: Left the game with a back injury and did not return.
- **12/27 vs Indianapolis**: Caught 5 passes for 47 yards and a TD...caught a 5 yards TD. pass from **QB Ben Roethlisberger** in the fourth quarter to cut the Colts' lead to 3.
- 1/3 at Cleveland: Reserve/COVID-19 List
- **1/10 Wildcard vs Cleveland**: Caught 7 passes for 62 yards and a TD...Caught a 17-yard TD pass from **QB Ben Roethlisberger** in the third quarter.

EBRON'S GAME-BY-GAME STATISTICS

		RECEIVING						RUSHING					
Date	Opponent	GP	GS	No	Yds	Avg	Lg	TD	No	Yds	Avg	Lg	TD
9/14	N.Y. Giants	1	0	1	18	18.0	18	0	0	0	0.0	0	0
9/20	DENVER	1	1	3	43	14.3	21	0	0	0	0.0	0	0
9/27	HOUSTON	1	1	5	52	10.4	17	1	0	0	0.0	0	0
10/11	PHILADELPHIA	1	1	5	43	8.6	17	0	0	0	0.0	0	0
10/18	CLEVELAND	1	1	2	9	4.5	7	0	0	0	0.0	0	0
10/25	at Tennessee	1	1	6	50	8.3	22	0	0	0	0.0	0	0
11/1	at Baltimore	1	1	4	48	12.0	18t	1	0	0	0.0	0	0
11/8	at Dallas	1	0	3	22	7.3	9	1	0	0	0.0	0	0
11/15	CINCINNATI	1	1	2	38	19.0	24	0	0	0	0.0	0	0
11/22	at Jacksonville	1	1	4	36	9.0	20t	1	0	0	0.0	0	0
12/2	BALTIMORE	1	0	7	54	7.7	27	0	0	0	0.0	0	0
12/7	WASHINGTON	1	1	7	68	9.7	22	0	0	0	0.0	0	0
12/13	at Buffalo	1	0	2	30	15.0	17	0	0	0	0.0	0	0
12/21	at Cincinnati	1	0	0	0	0.0	0	0	0	0	0.0	0	0
12/27	INDIANAPOLIS	1	0	5	47	9.4	11	1	0	0	0.0	0	0
1/3	at Cleveland				RESER'	VE/CO	VID-	19					
SEASO	N TOTALS	15	9	56	558	10.0	27	5	0	0	0.0	0	0
NFL T	OTALS	98	56	339	3,753	11.1	61	32	4	-7	-2.7	0	1
POSTS	SEASON												
1/10	CLEVELAND	1	1	5	59	11.8	29t	2	0	0	0.0	0	0

Additional Statistics: Converted a two-point conversion on a pass from QB Ben Roethlis-

59

34 TERRELL EDMUNDS

INDIVIDUAL GAME HIGHLIGHTS

- 9/14 at N.Y. Giants: Led the team with 8 tackles (7 solo).
- **9/20 vs Denver**: Recorded 4 tackles (2 solo), 1 pass defensed and registered his first career sack with a 1:55 remaining in the fourth guarter on fourth-and-2 from the Pittsburgh 15-yard line, which allowed the Steelers to hold onto their 5-point lead.
- 9/27 vs Houston: Recorded 4 solo tackles.
- **10/11 vs Philadelphia**: Recorded 5 solo tackles and 1 pass defensed.
- **10/25 at Tennessee**: Recorded 2 solo tackles and 2 passes defensed.
- **11/8 at Dallas**: Registered 5 tackles (3 solo).
- **11/15 vs Cincinnati**: Led the team with 8 tackles (5 solo).
- **11/22 at Jacksonville**: Registered his first interceptions of the season, as well as the second and third of his career, picking off QB Jake Luton twice - once in the second quarter at the Pittsburgh 25-yard line and again in the fourth quarter at the Pittsburgh 43-yard line.
- **12/7 vs Washington**: Recorded 5 tackles (3 solo) and 1 pass defensed.
- **12/13 at Buffalo**: Registered 8 tackles (3 solo).
- **12/27 vs Indianapolis**: Registered 4 tackles (2 solo).
- 1/3 at Cleveland: Inactive due to a shoulder injury.
- **1/10 Wildcard vs Cleveland**: Tallied 6 tackles (3 solo, 1 for loss) and 1 pass defensed.

EDMUNDS' GAME-BY-GAME STATISTICS

Date	Opponent	GP	GS	T	AT	TOT	Sck	Yds	Int/Yds	PD	FF	FR
9/14	at N.Y. Giants	1	1	7	1	8	0.0	0.0	0/0	0	0	0
9/20	DENVER	1	1	2	2	4	1.0	11.0	0/0	1	0	0
9/27	HOUSTON	1	1	4	0	4	0.0	0.0	0/0	0	0	0
10/11	PHILADELPHIA	1	0	5	0	5	0.0	0.0	0/0	1	0	0
10/18	CLEVELAND	1	1	1	1	2	0.0	0.0	0/0	1	0	0
10/25	at Tennessee	1	1	2	0	2	0.0	0.0	0/0	2	0	0
11/1	at Baltimore	1	1	2	0	2	0.0	0.0	0/0	0	0	0
11/8	at Dallas	1	0	3	2	5	0.0	0.0	0/0	0	0	0
11/15	CINCINNATI	1	1	5	3	8	0.0	0.0	0/0	0	0	0
11/22	at Jacksonville	1	1	2	2	4	0.0	0.0	2/11	2	0	0
12/2	BALTIMORE	1	1	3	1	4	0.0	0.0	0/0	0	0	0
12/7	WASHINGTON	1	1	3	2	5	0.0	0.0	0/0	1	0	0
12/13	at Buffalo	1	1	3	5	8	0.0	0.0	0/0	0	0	0
12/21	at Cincinnati	1	1	2	1	3	0.0	0.0	0/0	0	0	0
12/27	INDIANAPOLIS	1	0	2	2	4	0.0	0.0	0/0	0	0	0
1/3	at Cleveland					INAC	TIVE					
SEASO	N TOTALS	15	12	46	22	68	1.0	11.0	2/11	8	0	0
NFL TO	OTALS	47	43	172	79	251	2.0	24.0	3/46	15	0	1
	EASON											
1/10	CLEVELAND	1	1	3	3	6	0.0	0.0	0/0	1	0	0
	N TOTALS	1	1	3	3	6	0.0	0.0	0/0	1	0	0
NFL T	OTALS	1	1	3	3	6	0.0	0.0	0/0	1	0	0

berger (at Buffalo, 12/13/20).



SEASON TOTALS

NFL TOTALS

5

11.8 29t 2

11.8 29t 2

0.0 0

0.0



45 JAYRONE ELLIOTT

INDIVIDUAL GAME HIGHLIGHTS

1/3 at Cleveland: Registered 4 tackles (3 solo) and sacked QB Baker Mayfield for a 7-yard loss in the third quarter.

ELLIOTT'S GAME-BY-GAME STATISTICS

Date	Opponent	GP	GS	Т	AT	T01	Sck	Yds	Int/Yds	PD	FF	FR
9/14 -1	0/18					PRA	CTICE S	QUAD				
10/25	at Tennessee	1	0	0	0	0	0.0	0.0	0/0	0	0	0
11/1	at Baltimore	1	0	0	0	0	0.0	0.0	0/0	0	0	0
11/8	at Dallas	1	0	1	0	1	0.0	0.0	0/0	0	0	0
11/15	CINCINNATI					INA	CTIVE					
11/22	at Jacksonville					INA	CTIVE					
12/2	BALTIMORE					INA	CTIVE					
12/7	WASHINGTON	1	0	1	1	2	0.0	0.0	0/0	0	0	0
12/13	at Buffalo	1	0	0	0	0	0.0	0.0	0/0	0	0	0
12/21	at Cincinnati	1	0	0	0	0	0.0	0.0	0/0	0	0	0
12/27	INDIANAPOLIS	1	0	0	0	0	0.0	0.0	0/0	0	0	0
1/3	at Cleveland	1	0	3	1	4	1.0	7.0	0/0	0	0	0
SEASO	N TOTALS	8	0	5	2	7	1.0	7.0	0/0	0	0	0
NFL TO	OTALS	52	0	58	11	69	5.0	39.0	1/2	2	1	1

POSTSEASON

1/10	CLEVELAND		INACTIVE											
SEAS	ON TOTALS	0	0	0	0	0	0.0	0.0	0/0	0	0	0		
NFL T	OTALS	4	0	4	0	4	0.0	0.0	0/0	0	0	0		

71 MATT FEILER

INDIVIDUAL GAME HIGHLIGHTS

- **9/14 at N.Y. Giants**: Was part of an offensive line that allowed **RB Benny Snell** to register his first career 100+ yard rushing game.
- **9/20 vs Denver**: Was part of an offensive line that blocked for 100+ yard rusher (**RB James Conner**) and a 300+ yard passer (**QB Ben Roethlisberger**).
- **9/27 vs Houston:** Was part of an offensive line that blocked for 100+ yard rusher (RB James Conner).
- **10/18 vs Cleveland:** Was part of an offensive line that blocked for 100+ yard rusher (RB James Conner).
- **11/8 at Dallas:** Was part of an offensive line that allowed no sacks.
- **11/15 vs Cincinnati:** Was part of an offensive line that allowed no sacks.
- **11/22 at Jacksonville:** Was part of an offensive line that allowed no sacks for the third consecutive week.
- **12/2 vs Baltimore:** Was part of an offensive line that allowed no sacks for the fourth consecutive week.
- **12/7 vs Washington:** Was part of an offensive line that allowed no sacks for the fifth consecutive week.
- **12/13 at Buffalo:** Left the game with a shoulder injury and did not return.
- **1/10 Wildcard vs Cleveland**: Was part of an offensive line that blocked for a 500+ yard passer (QB Ben Roethlisberger).

FEILER'S NFL TOTALS

Year	Team	GP	GS
2020	Pittsburgh	13	13
NEI TOTALS		46	40

FEILER'S POSTSEASON TOTALS

Year	Team	GP	GS
2020	Pittsburgh	1	1
NEI TOTALS		1	1

39 MINKAH FITZPATRICK

- Two-time Pro Bowler (2019–20)
- Has registered 4 defensive TDs in his career (3 INT returns + 1 fumble return).
- His 4 defensive TDs are tied for the most in the NFL since he enter the League in 2018.

INDIVIDUAL GAME HIGHLIGHTS

- **9/20 vs Denver**: Registered 6 tackles (4 solo).
- **9/27 vs Houston**: Registered 5 solo tackles.
- **10/11 vs Philadelphia**: Registered 4 tackles (3 solo).
- **10/18 vs Cleveland**: Intercepted a pass from QB Baker Mayfield in the first quarter that he returned 33 yards for a touchdown.
- **10/25 at Tennessee**: Recorded 5 tackles (3 solo).
- **11/1 at Baltimore**: Recorded 7 tackles (4 solo)...forced QB Lamar Jackson to fumble on fourth-and-3 on the Pittsburgh 8-yard line just after the two-minute warning to give the Steelers the ball back with 1:57 left...broke up a pass from Jackson to WR Willie Snead in the endzone on the final play of the game.
- **11/8 at Dallas**: Recorded 6 tackles (5 solo), 2 passes defensed, 1 interception and 1 fumble recovery...recovered a Cowboys' fumble at the Dallas 38-yard line setting up a Steelers' field goal...intercepted a pass from QB Garrett Gilbert in the Steelers' end zone...for the second week in a row, batted down an opponent's pass in the end zone on the final play of the game to solidify the Steelers' win.
- **11/15 vs Cincinnati**: Registered 6 solo tackles.
- **11/22 at Jacksonville**: Registered his third and fourth interceptions of the season, picking of QB Jake Luton twice - once in the second quarter at the Pittsburgh 2-yard line and again in the fourth at the Pittsburgh 41-yard line.
- 12/13 at Buffalo: Recorded 6 tackles (4 solo).
- **12/21 at Cincinnati**: Recorded 7 tackles (6 solo, 1 for a loss).
- **12/27 vs Indianapolis**: Registered 8 tackles (6 solo) and added a pass defensed.
- **1/3 at Cleveland**: Notched 5 tackles (4 solo) and 1 pass defensed). **1/10 Wildcard vs Cleveland**: Tallied 6 tackles (4 solo).

FITZPATRICK'S GAME-BY-GAME STATISTICS

Date	Opponent	GP	GS	T	AT	TOT	Sck	Yds	Int/Yds	PD	FF	FR
9/14	at N.Y. Giants	1	1	2	0	2	0.0	0.0	0/0	0	0	0
9/20	DENVER	1	1	4	2	6	0.0	0.0	0/0	0	0	0
9/27	HOUSTON	1	1	5	0	5	0.0	0.0	0/0	0	0	0
10/11	PHILADELPHIA	1	1	3	1	4	0.0	0.0	0/0	0	0	0
10/18	CLEVELAND	1	1	0	1	1	0.0	0.0	1/33t	1	0	0
10/25	at Tennessee	1	1	3	2	5	0.0	0.0	0/0	0	0	0
11/1	at Baltimore	1	1	4	3	7	0.0	0.0	0/0	1	1	0
11/8	at Dallas	1	1	5	1	6	0.0	0.0	1/7	2	0	1
11/15	CINCINNATI	1	1	6	0	6	0.0	0.0	0/0	0	0	0
11/22	at Jacksonville	1	1	3	2	5	0.0	0.0	2/37	2	0	0
12/2	BALTIMORE	1	1	3	0	3	0.0	0.0	0/0	2	0	0
12/7	WASHINGTON	1	1	2	1	3	0.0	0.0	0/0	1	0	0
12/13	at Buffalo	1	1	4	2	6	0.0	0.0	0/0	0	0	0
12/21	at Cincinnati	1	1	6	1	7	0.0	0.0	0/0	0	0	0
12/27	INDIANAPOLIS	1	1	6	2	8	0.0	0.0	0/0	1	0	0
1/3	at Cleveland	1	1	4	1	5	0.0	0.0	0/0	1	0	0
SEASO	N TOTALS	16	16	60	19	79	0.0	0.0	4/77	11	1	1
NFL TO	OTALS	48	43	155	73	228	0.0	0.0	11/271	29	3	4
POSTS	EASON											

CEAC	AN TATAL 6	-	-	-	_	_			0.10	_	_	_
1/10	CLEVELAND	1	1	4	2	6	0.0	0.0	0/0	0	0	0

17 TO CELTELITO				_	0	0.0	0.0	010	0	0	0	
SEASON TOTALS	1	1	4	2	6	0.0	0.0	0/0	0	0	0	
NEL TOTALS	1	1	4	2	6	0.0	0.0	0/0	0	0	0	



21 JOE HADEN

- His 149 passes defensed are the most since he entered the NFL in 2010, the third-most among active players and the 10th-most in NFL history.
- Has registered at least 3 passes defensed in a single game 15 times in his career.
- Has recorded 3 multi-interception games in his career.
- Has recorded 10 interceptions since joining the Steelers in 2017.

INDIVIDUAL GAME HIGHLIGHTS

- **9/14 at N.Y. Giants**: Notched 6 solo tackles.
- **9/20 vs Denver**: Picked off QB Jeff Driskel near the end of the second guarter for his first sack of the season and 28th of his career.
- **10/18 vs Cleveland**: Registered 3 solo tackles and 3 passes defensed, marking his 14th career game with 3+ passes defensed.
- **10/25 at Tennessee**: Registered 7 tackles (4 solo), 1 TFL and 1 pass defensed.
- **11/1 at Baltimore**: Registered 7 tackles (6 solo).
- **11/8 at Dallas**: Registered 5 tackles (4 solo).
- **11/15 vs Cincinnati**: Registered 4 tackles (3 solo) and 3 passes defensed.
- **12/2 vs Baltimore**: Intercepted a pass from QB Robert Griffin III at the Ravens' 14yard line and returned it for a TD, marking the second interception return for a TD in his career and first with the Steelers...also recorded 2 solo tackles and 1 TFL.
- **12/7 vs Washington**: Recorded 4 tackles (3 solo) and 1 pass defensed.
- **12/13 at Buffalo**: Inactive due to a concussion.
- 1/3 at Cleveland: Reserve/COVID-19
- **1/10 Wildcard vs Cleveland**: Reserve/COVID-19

HADEN'S GAME-BY-GAME STATISTICS

Date	Opponent	GP	GS	T	AT	TOT	Sck	Yds	Int/Yds	PD	FF	FR
9/14	at N.Y. Giants	1	1	6	0	6	0.0	0.0	0/0	0	0	0
9/20	DENVER	1	1	1	0	1	0.0	0.0	1/24	1	0	0
9/27	HOUSTON	1	1	2	0	2	0.0	0.0	0/0	0	0	0
10/11	PHILADELPHIA	1	1	4	0	4	0.0	0.0	0/0	1	0	0
10/18	CLEVELAND	1	1	3	0	3	0.0	0.0	0/0	3	0	0
10/25	at Tennessee	1	1	4	3	7	0.0	0.0	0/0	1	0	0
11/1	at Baltimore	1	1	6	1	7	0.0	0.0	0/0	0	0	0
11/8	at Dallas	1	1	4	1	5	0.0	0.0	0/0	0	0	0
11/15	CINCINNATI	1	1	3	1	4	0.0	0.0	0/0	3	0	0
11/22	at Jacksonville	1	1	3	0	3	0.0	0.0	0/0	0	0	0
12/2	BALTIMORE	1	1	2	0	2	0.0	0.0	1/14t	1	0	0
12/7	WASHINGTON	1	1	3	1	4	0.0	0.0	0/0	1	0	0
12/13	at Buffalo					INAC	TIVE					
12/21	at Cincinnati	1	1	2	0	2	0.0	0.0	0/0	1	0	0
12/27	INDIANAPOLIS	1	1	1	1	2	0.0	0.0	0/0	0	0	0
1/3	at Cleveland					RESE	RVE/CC)VID-19				
SEAS0	N TOTALS	14	14	44	8	52	0.0	0.0	2/38	12	0	0
NFL TO	OTALS	146	137	478	99	577	3.0	8.0	29/290	149	6	5

POSTSEASON

1/10 CLEVELAND)	RESERVE/COVID-19									
SEASON TOTALS	0	0	0	0	0	0.0	0.0	0/0	0	0	0
NFL TOTALS	1	1	4	0	4	0.0	0.0	0/0	1	0	0

Additional Statistics: Returned 4 kicks for 96 yards (24.0 average) in 2010; returned 2 punts for 18 yards (9.0 average) in 2016; blocked FG at Buffalo, 11/30/14.

60 J.C. HASSENAUER

INDIVIDUAL GAME HIGHLIGHTS

- 9/14 at N.Y. Giants: Was part of an offensive line that allowed RB Benny Snell to register his first career 100+ yard rushing game.
- **9/27 vs Houston:** Was part of an offensive line that blocked for 100+ yard rusher (RB James Conner).
- **10/18 vs Cleveland:** Was part of an offensive line that blocked for 100+ yard rusher (RB James Conner).
- **11/8 at Dallas:** Was part of an offensive line that allowed no sacks.
- **11/15 vs Cincinnati:** Was part of an offensive line that allowed no sacks.
- **11/22 at Jacksonville:** Was part of an offensive line that allowed no sacks for the third consecutive week.
- **12/2 at Baltimore**: Made his first NFL start in place of **C Maurkice Pouncey** who was placed on the Reserve/COVID-19 list...part of an offensive line that allowed no sacks for the third consecutive week.
- **12/7 vs Washington:** Was part of an offensive line that allowed no sacks for the fifth consecutive week.
- **12/21 at Cincinnati**: Split snaps at LG.
- **12/27 vs Indianapolis**: Was part of an offensive line that blocked for a 300+ yard passer (QB Ben Roethlisberger).
- **1/3 at Cleveland**: Was part of an offensive line that blocked for a 300+ yard passer (QB Mason Rudolph).
- **1/10 Wildcard vs Cleveland**: Was part of an offensive line that blocked for a 500+ yard passer (QB Ben Roethlisberger).

HASSENAUER'S NFL TOTALS

Year	Team	GP	GS
2020	Pittsburgh	15	4
NFL TOTALS		15	4

HASSENAUER'S POSTSEASON TOTALS

Year	Team	GP	GS
2020	Pittsburgh	1	0
NFL TOTALS		1	0

65 JERALD HAWKINS

- **9/27 vs Houston:** Was part of an offensive line that blocked for 100+ yard rusher (RB James Conner).
- **10/18 vs Cleveland:** Was part of an offensive line that blocked for 100+ yard rusher (RB James Conner).
- **11/8 at Dallas:** Was part of an offensive line that allowed no sacks.
- **11/15 vs Cincinnati:** Was part of an offensive line that allowed no sacks.
- **11/22 at Jacksonville:** Was part of an offensive line that allowed no sacks for the third consecutive week.
- 12/2 vs Baltimore: Reserve/COVID-19
- **12/7 vs Washington**: Activated from the Reserve/COVID-19 list.
- **12/27 vs Indianapolis**: Was part of an offensive line that blocked for a 300+ yard passer (QB Ben Roethlisberger).
- **1/3 at Cleveland**: Was part of an offensive line that blocked for a 300+ yard passer (QB Mason Rudolph).
- **1/10 Wildcard vs Cleveland**: Was part of an offensive line that blocked for a 500+ yard passer (QB Ben Roethlisberger).



HAWKINS' NFL TOTALS

Year	Team	GP	GS
2020	Pittsburgh	13	0
NFL TOTALS		19	1

HAWKINS' POSTSEASON TOTALS

Year	Team	GP	GS
2020	Pittsburgh	1	0
NFL TOTALS		1	0

97 CAMERON HEYWARD

- Four-time Pro Bowler (2017-20).
- Was named a team captain for the sixth consecutive season.
- Has the second-most sacks (58.0) in team history among defensive linemen and fifthmost among all Steelers.
- His 58.0 career sacks are the third-most among active defensive tackles in the League (behind Geno Atkins, 71.0 and Aaron Donald, 62.0).
- Has recorded 10 multi-sack games in his career seventh-most in franchise history.
- Only defensive linemen in franchise history with 8.0 or more sacks in at least three seasons (2017, '18 and '19).

INDIVIDUAL GAME HIGHLIGHTS

- **9/14 at N.Y. Giants**: Hauled in his first career interception, picking off Daniel Jones in the Giants' end zone off a pass tipped by **LB Bud Dupree**.
- **9/20 vs Denver**: Registered 3 tackles (1 solo), 4 QB hits and split a sack of QB Jeff Driskel in the second quarter with LB T.J. Watt.
- **10/11 vs Philadelphia**: Registered 2 solo tackles, 1 pass defensed, 1 QB hit, 1 TFL and notched a 5-yard sack of QB Carson Wentz.
- **10/18 vs Cleveland**: Led the team with 8 tackles (6 solo) and added 1 TFL and 1 QB
- **11/1 at Baltimore**: Registered 5 tackles (4 solo).
- **11/8 at Dallas**: Registered 4 tackles, (3 solo), 1 TFL, 3 QB hits and 0.5 sack...combined with **LB T.J. Watt** for a 17-yard sack of QB Garrett Gilbert in the fourth quarter on fourth-and-8.
- **11/15 vs Cincinnati**: Registered 2 assisted tackles and 2 QB hits.
- 11/22 at Jacksonville: Recorded 5 tackles (1 solo).
- 12/2 at Baltimore: Sacked QB Robert Griffin III for an 8-yard loss in the first quarter...moved into a tie with LaMarr Woodley (57.0) for the fifth-most tackles in franchise
- **12/7 at Washington**: Finished with 3 tackles (1 solo), 2 QB hits and 1 pass
- **12/21 at Cincinnati**: Finished with 7 tackles (4 solo) and a TFL.
- **12/27 vs Indianapolis**: Finished with 5 tackles (2 solo), 1.0 sack, a QB hit and a TFL...sacked QB Philip Rivers for a 3-yard loss in the fourth guarter on 3rd-and-5 at the
- 1/3 at Cleveland: Inactive Coach's Decision.

HEYWARD'S GAME-BY-GAME STATISTICS

Date	Opponent	GP	GS	T	AT	TOT	Sck	Yds	Int/Yds	PD	FF	FR
9/14	at N.Y. Giants	1	1	1	0	1	0.0	0.0	1/0	1	0	0
9/20	DENVER	1	1	1	2	3	0.5	4.0	0/0	0	0	0
9/27	HOUSTON	1	1	2	0	2	0.0	0.0	0/0	0	0	0
10/11	PHILADELPHIA	1	1	2	0	2	1.0	5.0	0/0	0	0	0
10/18	CLEVELAND	1	1	6	2	8	0.0	0.0	0/0	0	0	0
10/25	at Tennessee	1	1	0	2	2	0.0	0.0	0/0	0	0	0
11/1	at Baltimore	1	1	4	1	5	0.0	0.0	0/0	0	0	0
11/8	at Dallas	1	1	3	1	4	0.5	8.5	0/0	0	0	0
11/15	CINCINNATI	1	1	0	2	2	0.0	0.0	0/0	0	0	0
11/22	at Jacksonville	1	1	1	4	5	0.0	0.0	0/0	0	0	0
12/2	BALTIMORE	1	1	1	1	2	1.0	8.0	0/0	0	0	0
12/7	WASHINGTON	1	1	1	2	3	0.0	0.0	0/0	1	0	0
12/13	at Buffalo	1	1	2	1	3	0.0	0.0	0/0	1	0	0
12/21	at Cincinnati	1	1	4	3	7	0.0	0.0	0/0	0	0	0
12/27	INDIANAPOLIS	1	1	2	3	5	1.0	3.0	0/0	0	0	0
1/3	at Cleveland					INAC	TIVE					
SEASO	N TOTALS	15	15	30	24	54	4.0	28.5	1/0	3	0	0
NFL TO	OTALS	149	114	287	164	451	58.0	381.5	1/0	33	6	5

POSTSEASON

1/10	CLEVELAND	1	1	1	0	1	0.0	0.0	0/0	1	0	0
SEASO	ON TOTALS	1	1	1	0	1	0.0	0.0	0/0	1	0	0
NFL T	OTALS	6	5	8	1	9	1.0	9.0	0/0	1	1	0

Additional Statistics: Has 2 blocked field goals, 12/4/11 vs. Cincinnati and 11/1/15 vs. Cincinnati ... blocked 2 extra points, 11/29/15 at Seattle and 11/3/19 vs Indianapolis.

56 ALEX HIGHSMITH

INDIVIDUAL GAME HIGHLIGHTS

- 9/14 at N.Y. Giants: Made his NFL debut.
- **10/25 at Tennessee**: Registered 4 tackles (3 solo).
- **11/1 at Baltimore**: Registered his first career interception, picking off a pass from QB Lamar Jackson at the Ravens' 23-yard line, which set up a Steelers TD two plays later.
- **11/8 at Dallas**: Registered his first career sack when he dropped QB Garrett Gilbert for a loss of 6 yards in the first quarter on 3rd-and-10 at the Steelers' 20-yard line.
- **12/7 vs Washington**: Made his first career start at right outside linebacker... registered 5 tackles (2 solo).
- **12/21 at Cincinnati**: Finished with 5 tackles (3 solo) and a OB hit.
- **12/27 vs Indianapolis**: Recorded 8 tackles (4 solo) and added 2 QB hits.
- **1/3 at Cleveland**: Led the team with 9 tackles (6 solo) and sacked QB Baker Mayfield for a 10-yard loss in the second guarter.





0

0 0



UPDATED PLAYER BIOS

HIGHSMITH'S GAME-RY-GAME STATISTICS

HIGHSWITH 3 GAME-BT-GAME STATISTICS												
Date	Opponent	GP	GS	T	ΑT	T01	Sck	Yds	Int/Yds	PD	FF	FR
9/14	at N.Y. Giants	1	0	1	0	1	0.0	0.0	0/0	0	0	0
9/20	DENVER	1	0	0	0	0	0.0	0.0	0/0	0	0	0
9/27	HOUSTON	1	0	1	0	1	0.0	0.0	0/0	0	0	0
10/11	PHILADELPHIA	1	0	1	0	1	0.0	0.0	0/0	0	0	0
10/18	CLEVELAND	1	0	2	1	3	0.0	0.0	0/0	0	0	0
10/25	at Tennessee	1	0	3	1	4	0.0	0.0	0/0	0	0	0
11/1	at Baltimore	1	0	0	2	2	0.0	0.0	1/2	1	0	0
11/8	at Dallas	1	0	3	0	3	1.0	6.0	0/0	0	0	0
11/15	CINCINNATI	1	0	1	0	1	0.0	0.0	0/0	0	0	0
11/22	at Jacksonville	1	0	2	0	2	0.0	0.0	0/0	0	0	0
12/2	BALTIMORE	1	0	0	2	2	0.0	0.0	0/0	0	0	0
12/7	WASHINGTON	1	1	2	3	5	0.0	0.0	0/0	0	0	0
12/13	at Buffalo	1	1	1	0	1	0.0	0.0	0/0	0	0	0
12/21	at Cincinnati	1	1	3	2	5	0.0	0.0	0/0	0	0	0
12/27	INDIANAPOLIS	1	1	4	4	8	0.0	0.0	0/0	0	0	0
1/3	at Cleveland	1	1	6	3	9	1.0	10.0	0/0	0	0	0
SEASO	N TOTALS	16	5	30	18	48	2.0	16.0	1/2	1	0	0

28 MIKE HILTON

POSTSEASON

NFL TOTALS

1/10 CLEVELAND

SEASON TOTALS

- His 30 TFLs rank second in the NFL among DBs since he entered the League in 2017.
- His 9.5 career sacks are tied with Logan Ryan for the second-most among DBs since he entered the League in 2017.

0.0

0.0

2 0.0 0.0

0.0

0.0

0/0

0/0

0/0

0

0 0

0 0

0

0

- His 23 career QB hits rank second among DBs since he entered the League in 2017.
- Has registered 7 career interceptions.

1 1 1 1

INDIVIDUAL GAME HIGHLIGHTS

- **9/14 at N.Y. Giants**: Recorded 5 tackles (3 solo), 2 QB hits, 1 pass defense and took down Daniel Jones for a 9-yard sack.
- **9/20 vs Denver**: Led the team with 8 solo tackles and added 2 QB hits, 2 TFLs and an 8-yard sack of QB Jeff Driskel on the Bronco's first drive of the second guarter...recovered a fumble forced by **LB Bud Dupree** for the Steelers' first takeaway of the game.
- **9/27 vs Houston**: Led team with 8 solo tackles...added 1 TFL, 1 pass defensed and registered his first interception on the season - fifth of his career.
- **10/11 vs Philadelphia**: Led team with 8 solo tackles...added 1 TFL, 1 QB hit and sacked QB Carson Wentz for an 8-yard loss in the first quarter.
- **10/18 vs Cleveland**: Left the game with a shoulder injury and did not return.
- **10/25 at Tennessee**: Inactive due to a shoulder injury.
- **11/1 at Baltimore**: Inactive due to a shoulder injury.
- 11/8 at Dallas: Inactive due to a shoulder injury.
- **11/15 vs Cincinnati**: Inactive due to a shoulder injury.
- **11/22 at Jacksonville**: Returned to action after missing four weeks due to a shoulder injury.
- **12/7 vs Washington**: Registered 6 tackles (5 solo), including 2 for a loss and 1 pass defensed
- 12/13 at Buffalo: Finished with 5 tackles, 1 TFL, 1 INT, 1 passed defensed and 1 forced fumble...intercepted a pass from Bills QB Josh Allen at the Steelers 27-yard line on Buffalo's second drive of the game...forced a Buffalo fumble that was recovered by **CB Cam Sutton** in the second quarter.
- **12/27 vs Indianapolis**: Finished with 4 tackles (2 solo), 2 passes defensed, an interception and a fumble recovery...recovered a Phillip Rivers' fumble at the Colts' 17-yard line and returned 14 yards to the 3-yard line setting up the Steelers' first TD of the day... intercepted Colts QB Phillip Rivers' at the Steelers 12 yard-line in the fourth quarter.

HILTON'S GAME-BY-GAME STATISTICS

Date	Opponent	GP	GS	T	AT	TOT	Sck	Yds	Int/Yds	PD	FF	FR
9/14	at N.Y. Giants	1	0	3	2	5	1.0	9.0	0/0	1	0	0
9/20	DENVER	1	1	8	0	8	1.0	8.0	0/0	1	0	1
9/27	HOUSTON	1	1	8	0	8	0.0	0.0	1/8	1	0	0
10/11	PHILADELPHIA	1	1	8	0	8	1.0	8.0	0/0	0	0	0
10/18	CLEVELAND	1	0	0	0	0	0.0	0.0	0/0	0	0	0
10/25	at Tennessee					INAC	TIVE					
11/1	at Baltimore					INA(TIVE					
11/8	at Dallas					INA(TIVE					
11/15	CINCINNATI					INA(TIVE					
11/22	at Jacksonville	1	0	0	1	1	0.0	0.0	0/0	0	0	0
12/2	BALTIMORE	1	1	2	0	2	0.0	0.0	0/0	0	0	0
12/7	WASHINGTON	1	1	5	1	6	0.0	0.0	0/0	1	0	0
12/13	at Buffalo	1	1	3	2	5	0.0	0.0	1/0	1	1	0
12/21	at Cincinnati	1	0	2	1	3	0.0	0.0	0/0	0	0	0
12/27	INDIANAPOLIS	1	0	2	2	4	0.0	0.0	1/(-3)	2	0	1
1/3	at Cleveland	1	0	1	0	1	0.0	0.0	0/0	0	0	0
SEAS0	N TOTALS	12	6	42	9	51	3.0	25.0	3/5	7	1	2
NFL TO	OTALS	59	20	186	51	237	9.5	75.0	7/51	32	3	5
POSTS	EASON											
1/10	CLEVELAND	1	0	2	0	2	0.0	0.0	0/0	0	0	0

1

0.0

0.0

0.0

0.0

0/0

0/0

64 DANNY ISIDORA

SEASON TOTALS

NFL TOTALS

INDIVIDUAL GAME HIGHLIGHTS

12/21 at Cincinnati: Was active, but did not play.

2

- **12/27 vs Indianapolis**: Was active, but did not play.
- 1/3 at Cleveland: Was active, but did not play.

ISIDORA'S NFL TOTALS

Year	Team	GP	GS
2020	Pittsburgh	0	0
NFL TOTALS		25	6

ISIDORA'S POSTSEASON TOTALS

Year	Team	GP	GS
2020	Pittsburgh	0	0
NFL TOTALS		0	0



18 DIONTAE JOHNSON

- Has 12 TD catches in his career, including 7 in 2020.
- Leads the team in 2020 with 923 receiving yards.

INDIVIDUAL GAME HIGHLIGHTS

- **9/14 at N.Y. Giants**: Caught six passes for 57 yards.
- **9/20 vs Denver**: Led the team with eight catches for 92 yards and a touchdown
- **9/27 vs Houston**: Left the game in the second quarter and did not return following a possible concussion.
- **10/11 vs Philadelphia**: Left the game in the first guarter and did not return following a back injury.
- **10/18 vs Cleveland**: Inactive due to a back injury
- **10/25 at Tennessee**: Returned to action and tied for the team lead in receptions with 9 catches for 80 yards and 2 touchdowns from **QB Ben Roethlisberger**.
- 11/8 at Dallas: Caught 6 passes for 77 yards and rushed once for 4 yards.
- **11/15 vs Cincinnati**: Caught 6 passes for 116 yards, including a 12-yard TD grab from **QB Ben Roethlisberger**...marked the first 100-yard receiving game of his career.
- **11/22 at Jacksonville**: Caught 12 passes for 111 yards...became the first Steeler with back-to-back 100-yard receiving games since **WR JuJu Smith-Schuster** (Weeks 11 and 12; 2018).
- **12/2 vs Baltimore**: Caught 8 passes for 46 yards.
- **12/7 vs Washington**: Finished with 8 receptions for 71 yards (8.9 avg.) and 1 receiving TD from **QB Ben Roethlisberger** in the second quarter.
- **12/21 at Cincinnati**: Caught 8 passes for 59 yards, including a 23-yard touchdown caught a 23-yard TD pass from **QB Ben Roethlisberger** in the third quarter.
- **12/27 vs Indianapolis**: Finished with 8 receptions for 75 yards and one TD grab... caught a 39-yard TD pass from **QB Ben Roethlisberger** in the third guarter.
- **1/3 at Cleveland**: Finished with 3 receptions for 96 yards (32 avg).
- **1/10 Wildcard vs Cleveland**: Caught 11 passes for 117 yards.

JOHNSON'S GAME-BY-GAME STATISTICS

				REC	EIVING	j		RUS	SHIN	G			
Date	Opponent	GP	GS	No	Yds	Avg	Lg	TD	No	Yds	Avg	Lg	TD
9/14 at	t N.Y. Giants	1	1	6	57	9.5	18	0	0	0	0.0	0	0
9/20	DENVER	1	1	8	92	11.5	28t	1	0	0	0.0	0	0
9/27	HOUSTON	1	1	0	0	0.0	0	0	1	9	9.0	9	0
10/11	PHILADELPHIA	1	1	1	-2	-2.0	-2	0	0	0	0.0	0	0
10/18	CLEVELAND					INAC	TIVE						
10/25	at Tennessee	1	1	9	80	8.9	14	2	0	0	0.0	0	0
11/1	at Baltimore	1	1	1	6	6.0	6	0	0	0	0.0	0	0
11/8	at Dallas	1	1	6	77	12.8	42	0	1	4	4.0	4	0
11/15	CINCINNATI	1	1	6	116	19.3	46	1	0	0	0.0	0	0
11/22	at Jacksonville	1	1	12	111	9.3	23	0	0	0	0.0	0	0
12/2	BALTIMORE	1	1	8	46	5.8	11	0	0	0	0.0	0	0
12/7	WASHINGTON	1	0	8	71	8.9	17	1	0	0	0.0	0	0
12/13	at Buffalo	1	1	4	40	10.0	17	0	0	0	0.0	0	0
12/21	at Cincinnati	1	1	8	59	7.4	23t	1	0	0	0.0	0	0
12/27	INDIANAPOLIS	1	1	8	75	9.4	39t	1	1	2	2.0	2	0
1/3	at Cleveland	1	0	3	96	32.0	47	0	0	0	0.0	0	0
SEASO	N TOTALS	15	13	88	923	10.5	47	7	3	15	5.0	9	0
NFL TO	OTALS	31	25	147	1,603	10.9	47	12	7	56	8.0	17	0

	^	-		А	•	^	A.
P	n	rs	ь.	n	•	•	N

1/10	CLEVELAND	1	1	11	117	10.6 19 0	0	0	0.0	0	0
SEASO	N TOTALS	1	1	11	117	10.6 19 0	0	0	0.0	0	0
NFL TO	OTALS	1	1	11	117	10.6 19 0	0	0	0.0	0	0

PUNT RETURNS

Date	Opponent	No	FC	Yds	Avg	Lg	TD
9/14	at N.Y. Giants	3	1	13	4.3	12	0
9/20	DENVER	2	0	25	12.5	18	0
9/27	HOUSTON	0	1	0	0.0	0	0
10/11	PHILADELPHIA	2	0	12	6.0	6	0
12/27	INDIANAPOLIS	1	0	8	8.0	8	0
SEASO	N TOTALS	8	2	58	7.3	18	0
NFL TO	OTALS	28	9	306	10.9	85t	1

KICK RETURNS

Date	Opponent	No	FC	Yds	Avg	Lg	TD
9/20	DENVER	1	0	24	14.0	24	0
SEASO	ON TOTALS	1	0	24	14.0	24	0
NFL T	OTALS	1	0	24	14.0	24	0

31 JUSTIN LAYNE

INDIVIDUAL GAME HIGHLIGHTS

12/7 vs Washington: Finished with 7 tackles – 5 on defense and 2 on special teams.

LAYNE'S GAME-BY-GAME STATISTICS

Date	Opponent	GP	GS	T	AT	TOT	Sck	Yds	Int/Yds	PD	FF	FR
9/14	at N.Y. Giants	1	0	0	0	0	0.0	0.0	0/0	0	0	0
9/20	DENVER	1	0	0	1	1	0.0	0.0	0/0	0	0	0
9/27	HOUSTON	1	0	0	1	1	0.0	0.0	0/0	0	0	0
10/11	PHILADELPHIA	1	0	0	0	0	0.0	0.0	0/0	0	0	0
10/18	CLEVELAND	1	0	0	0	0	0.0	0.0	0/0	0	0	0
10/25	at Tennessee	1	0	0	1	1	0.0	0.0	0/0	0	0	0
11/1	at Baltimore	1	0	2	0	2	0.0	0.0	0/0	0	0	0
11/8	at Dallas	1	0	1	0	1	0.0	0.0	0/0	0	0	0
11/15	CINCINNATI	1	0	1	0	1	0.0	0.0	0/0	0	0	0
11/22	at Jacksonville	1	0	0	0	0	0.0	0.0	0/0	0	0	0
12/2	BALTIMORE	1	0	0	0	0	0.0	0.0	0/0	0	0	0
12/7	WASHINGTON	1	0	5	2	7	0.0	0.0	0/0	0	0	0
12/13	at Buffalo	1	0	0	2	2	0.0	0.0	0/0	0	0	0
12/21	Cincinnati	1	0	0	0	0	0.0	0.0	0/0	0	0	0
12/27	INDIANAPOLIS	1	0	1	1	2	0.0	0.0	0/0	0	0	0
1/3	at Cleveland	1	0	3	1	4	0.0	0.0	0/0	0	0	0
SEASO	N TOTALS	16	0	13	9	22	0.0	0.0	0/0	0	0	0
NFL T	OTALS	26	0	16	9	25	0.0	0.0	0/0	0	0	0
POSTS	SEASON											
	C. E E								- 1-		_	_

1/10	CLEVELAND	1	0	0	0	0	0.0	0.0	0/0	0	0	0	
SEAS	ON TOTALS	1	0	0	0	0	0.0	0.0	0/0	0	0	0	
NFI T	OTALS	1	0	0	0	0	0.0	0.0	0/0	0	0	0	



49 CASSIUS MARSH

INDIVIDUAL GAME HIGHLIGHTS

1/3 at Cleveland: Reserve/COVID-19 List.

MARSH'S GAME-BY-GAME STATISTICS

Date	Opponent	GP	GS	Т	ΑT	TOT	Sck	Yds	Int/Yds	PD	FF	FR
9/20-1	0/11			JACK	SON	/ILLE J	AGUAR	S				
11/12-	11/20			INDI/	ANAP	OLIS (OLTS					
12/21	at Cincinnati			INAC	TIVE							
12/27	INDIANAPOLIS	1	0	2	0	2	0.0	0.0	0/0	0	0	0
1/3	at Cleveland			RESE	RVE (OVID-	-19					
SEASO	N TOTALS	8	1	14	2	16	0.0	0.0	0/0	0	1	0
STEEL	ERS TOTALS	1	0	2	0	2	0.0	0.0	0/0	0	0	0
NFL TO	OTALS	92	9	128	47	175	14.0	94.0	0/0	0	5	2
POSTS	SEASON											
1/10	CLEVELAND	1	0	1	1	2	0.0	0.0	0/0	0	0	0
SEASO	N TOTALS	1	0	1	1	2	0.0	0.0	0/0	0	0	0
NFL TO	OTALS	5	0	2	3	5	0.0	0.0	0/0	0	0	0

14 RAY-RAY MCCLOUD

INDIVIDUAL GAME HIGHLIGHTS

- **10/11 vs Philadelphia**: Made his first NFL start...rushed twice for 63 yards, including a 58-yard run on a reverse in the third quarter...caught 3 passes for 12 yards and handled all kickoff return duties.
- **10/25 at Tennessee**: Returned a punt 57 yards to the Titans' 17-yard line late in the second quarter to set up a Steelers TD, marking the longest punt return of his career... also added 2 catches for 12 yards on offense.

MCCLOUD'S GAME-BY-GAME STATISTICS **KICK RETURNS**

Date	Opponent	No	FC	Yds	Avg	Lg	TD
9/14	at N.Y. Giants	1	0	33	33.0	33	0
9/20	DENVER	2	0	64	32.0	49	0
9/27	HOUSTON	2	0	47	23.5	28	0
10/11	PHILADELPHIA	2	0	48	24.0	24	0
10/18	CLEVELAND	1	0	28	28.0	28	0
10/25	at Tennessee	1	0	17	17.0	17	0
11/1	at Baltimore	2	0	48	24.0	26	0
11/8	at Dallas	1	0	29	29.0	29	0
11/15	CINCINNATI	3	0	49	16.3	23	0
11/22	at Jacksonville	0	0	0	0.0	0	0
12/2	BALTIMORE	3	0	52	17.3	26	0
12/7	WASHINGTON	1	0	32	32.0	32	0
12/13	at Buffalo	2	0	40	20.0	25	0
12/21	at Cincinnati	3	0	30	30.0	30	0
12/27	INDIANAPOLIS	4	0	76	19.0	22	0
1/3	at Cleveland	2	0	53	26.5	29	0
SEASO	N TOTALS	28	0	646	23.1	49	0
NFL T	OTALS	37	0	838	22.6	49	0
POSTS	SEASON						
1/10	CLEVELAND	6	0	146	24.3	28	0
SEASO	N TOTALS	6	0	146	24.3	28	0
NFL T	OTALS	6	0	146	24.3	28	0

PUNT	RETURNS						
Date	Opponent	No	FC	Yds	Avg	Lg	TD
9/27	HOUSTON	2	1	25	12.5	13	0
10/18	CLEVELAND	3	2	37	12.3	17	0
10/25	at Tennessee	3	1	83	27.7	57	0
11/1	at Baltimore	1	2	5	5.0	5	0
11/8	at Dallas	1	0	0	0.0	0	0
11/15	CINCINNATI	4	1	60	15.0	42	0
11/22	at Jacksonville	3	2	19	6.3	14	0
12/2	BALTIMORE	2	3	6	3.0	6	0
12/7	WASHINGTON	3	3	28	9.3	17	0
12/13	at Buffalo	1	1	0	0.0	0	0
12/21	at Cincinnati	3	2	19	6.3	11	0
12/27	INDIANAPOLIS	2	0	13	6.5	8	0
1/3	at Cleveland	1	1	3	3.0	3	0
SEAS0	N TOTALS	29	19	298	10.3	57	0
NFL TO	OTALS	43	28	400	9.3	57	0
<u></u>							
POSTS	EASON						
1/10	CLEVELAND	2	2	16	8.0	11	0
SEASO	N TOTALS	2	2	16	8.0	11	0
NFL TO	OTALS	2	2	16	8.0	11	0

				REC	EIVIN	G			RUS	SHING	j		
Date	Opponent	GP	GS	No	Yds	Avg	Lg	TD	No	Yds	Avg	Lg	TD
9/14	at N.Y. Giants	1	0	0	0	0.0	0	0	0	0	0.0	0 ()
9/20	DENVER	1	0	0	0	0.0	0	0	0	0	0.0	0	0
9/27	HOUSTON	1	0	0	0	0.0	0	0	0	0	0.0	0	0
10/11	PHILADELPHIA	1	1	3	12	4.0	8	0	2	63	31.5	58	0
10/18	CLEVELAND	1	0	0	0	0.0	0	0	0	0	0.0	0	0
10/25	at Tennessee	1	0	2	12	6.0	9	0	0	0	0.0	0	0
11/1	at Baltimore	1	0	1	6	6.0	6	0	0	0	0.0	0	0
11/8	at Dallas	1	0	2	16	8.0	8	0	0	0	0.0	0	0
11/15	CINCINNATI	1	0	2	4	2.0	4	0	1	-1	-1.0	-1	0
11/22	at Jacksonville	1	0	4	20	5.0	9	0	1	3	3.0	3	0
12/2	BALTIMORE	1	1	1	8	8.0	8	0	0	0	0.0	0	0
12/7	WASHINGTON	1	0	2	4	2.0	6	0	0	0	0.0	0	0
12/13	at Buffalo	1	0	0	0	0.0	0	0	0	0	0.0	0	0
12/21	at Cincinnati	1	0	1	-2	-2.0	-2	0	0	0	0.0	0	0
12/27	INDIANAPOLIS	1	0	0	0	0.0	0	0	0	0	0.0	0	0
1/3	at Cleveland	1	0	2	-3	-1.5	0	0	0	0	0.0	0	0
SEAS0	N TOTALS	16	2	20	77	3.9	9	0	5	65	20.7	58	0
NFL TO	OTALS	32	2	25	113	4.5	16	0	6	69	13.2	58	0





89 VANCE MCDONALD

INDIVIDUAL GAME HIGHLIGHTS

- **9/27 vs Houston**: Caught 3 passes for 35 yards.
- **10/25 at Tennessee**: Caught 2 passes for 14 yards.
- 11/15 vs Cincinnati: Reserve/COVID-19
- **11/22 at Jacksonville**: Reserve/COVID-19
- **1/3 at Cleveland**: Registered 5 catches for 33 yards.

MCDONALD'S GAME-BY-GAME STATISTICS

				REC	EIVIN	G			RUS	SHING	i		
Date	Opponent	GP	GS	No	Yds	Avg	Lg	TD	No	Yds	Avg	Lg	TD
9/14	N.Y. Giants	1	1	1	3	3.0	3	0	0	0	0.0	0	0
9/20	DENVER	1	1	1	3	3.0	3	0	0	0	0.0	0	0
9/27	HOUSTON	1	1	3	35	11.7	15	0	0	0	0.0	0	0
10/11	PHILADELPHIA	1	0	1	4	4.0	4	0	0	0	0.0	0	0
10/18	CLEVELAND	1	1	0	0	0.0	0	0	0	0	0.0	0	0
10/25	at Tennessee	1	0	2	14	7.0	9	0	0	0	0.0	0	0
11/1	at Baltimore	1	1	0	0	0.0	0	0	0	0	0.0	0	0
11/8	at Dallas	1	1	1	2	2.0	2	0	0	0	0.0	0	0
11/15	CINCINNATI				RESER	VE/CO	VID-	19					
11/22	at Jacksonville				RESER	VE/CO	VID-	19					
12/2	BALTIMORE	1	1	0	0	0.0	0	0	0	0	0.0	0	0
12/7	WASHINGTON	1	1	0	0	0.0	0	0	0	0	0.0	0	0
12/13	at Buffalo	1	1	0	0	0.0	0	0	0	0	0.0	0	0
12/21	at Cincinnati	1	1	0	0	0.0	0	0	0	0	0.0	0	0
12/27	INDIANAPOLIS	1	1	1	5	5.0	5	0	0	0	0.0	0	0
1/3	at Cleveland	1	1	5	33	6.6	14	0	0	0	0.0	0	0
SEASO	N TOTALS	14	12	15	99	6.6	15	0	0	0	0.0	0	0
NFL T	OTALS	101	77	181	2,03	6 11.2	751	t 15	1	2	2.0	2	0
POSTS	EASON												
1/10	CLEVELAND	1	1	0	0	0.0	0	0	0	0	0.0	0	0
SEASO	N TOTALS	1	1	0	0	0.0	0	0	0	0	0.0	0	0
NFL TO	OTALS	1	1	0	0	0.0	0	0	0	0	0.0	0	0

Additional Statistics: Has 1 special teams forced fumble on a blocked field goal return (9/24/17 at Chicago)

26 ANTHONY MCFARLAND JR.

INDIVIDUAL GAME HIGHLIGHTS

- **9/27 vs Houston**: Made his NFL debut...rushed 6 times for 42 yards and added 1 catch for 7 yards.
- **11/8 at Dallas**: Rushed 3 times for 7 yards and caught 2 passes for 15 yards.
- **12/2 vs Baltimore**: Rushed 3 times for 9 yards and caught 1 pass for 17 yards.
- **12/7 vs Washington**: Rushed 4 times for 15 yards.
- **1/3 vs Cleveland**: Rushed 5 times for 17 yards.

MCFARLAND'S GAME-BY-GAME STATISTICS

				RUS	SHING				REC	EIVIN	IG		
Date	Opponent	GP	GS	No	Yds	Avg	Lg	TD	No	Yds	Avg	Lg	TD
9/14 at	N.Y. Giants					INAC	TIVE						
9/20	DENVER					DID N	NOT F	PLAY					
9/27	HOUSTON	1	0	6	42	7.0	20	0	1	7	7.0	7	0
10/11	PHILADELPHIA	1	0	3	6	2.0	4	0	0	0	0.0	0	0
10/18	CLEVELAND	1	0	3	2	0.7	3	0	1	6	6.0	6	0
10/25	at Tennessee	1	0	1	6	6.0	6	0	0	0	0.0	0	0
11/1	at Baltimore	1	0	1	1	1.0	1	0	0	0	0.0	0	0
11/8	at Dallas	1	0	3	7	2.3	6	0	2	15	7.5	8	0
11/15	CINCINNATI					INAC	TIVE						
11/22	at Jacksonville	1	0	3	3	1.0	1	0	0	0	0.0	0	0
12/2	BALTIMORE	1	0	3	9	3.0	3	0	1	17	17.0	17	0
12/7	WASHINGTON	1	0	4	15	3.8	9	0	0	0	0.0	0	0
12/13	at Buffalo					INAC	TIVE						
12/21	at Cincinnati	1	0	1	5	5.0	5	0	1	9	9.0	9	0
12/27	INDIANAPOLIS					INAC	TIVE						
1/3	at Cleveland	1	0	5	17	3.4	6	0	0	0	0.0	0	0
SEASO	N TOTALS	11	0	33	113	3.4	20	0	6	54	9.0	17	0
POSTS	SEASON												
1/10	CLEVELAND					INAC	TIVE						
SEASO	N TOTALS	0	0	0	0	0.0	0	0	0	0	0.0	0	0
NFL TO	OTALS	0	0	0	0	0.0	0	0	0	0	0.0	0	0





99 HENRY MONDEAUX

INDIVIDUAL GAME HIGHLIGHTS

- **10/25 at Tennessee**: Made his NFL debut playing 17 snaps on special teams, 6 snaps on defense and 1 snap on offense where he made a key block taking out two Titans defenders as a fullback, setting up a 1-yard TD run for **RB Benny Snell**.
- **11/8 at Dallas**: Registered 1 TFL and 1 QB hit.

MONDEAUX'S GAME-BY-GAME STATISTICS

Date	Opponent	GP	GS	T	AT	TO	T Sck	Yds	Int/Yds	PD	FF	FR
9/14-1	0/18					PR/	ACTICE S	QUAD				
10/25	at Tennessee	1	0	0	0	0	0.0	0.0	0/0	0	0	0
11/1	at Baltimore	1	0	0	0	0	0.0	0.0	0/0	0	0	0
11/8	at Dallas	1	0	1	0	1	0.0	0.0	0/0	0	0	0
11/15	CINCINNATI	1	0	0	0	0	0.0	0.0	0/0	0	0	0
11/22	at Jacksonville	1	0	0	0	0	0.0	0.0	0/0	0	0	0
12/2	BALTIMORE	1	0	1	1	2	0.0	0.0	0/0	0	0	0
12/7	WASHINGTON	1	0	0	0	0	0.0	0.0	0/0	0	0	0
12/13	at Buffalo	1	0	0	0	0	0.0	0.0	0/0	0	0	0
12/21	at Cincinnati	1	0	0	0	0	0.0	0.0	0/0	0	0	0
12/27	INDIANAPOLIS	1	0	1	0	1	0.0	0.0	0/0	0	0	0
1/3	at Cleveland	1	0	0	1	1	0.0	0.0	0/0	0	0	0
SEASO	N TOTALS	11	0	3	2	5	0.0	0.0	0/0	0	0	0
									<u> </u>			
POSTS	EASON											
1/10	CLEVELAND	1	0	0	0	0	0.0	0.0	0/0	0	0	0
SEASO	N TOTALS	1	0	0	0	0	0.0	0.0	0/0	0	0	0

22 STEVEN NELSON

NFL TOTALS

INDIVIDUAL GAME HIGHLIGHTS

10/11 vs Philadelphia: Registered the first multi-interception game of his career, picking off QB Carson Wentz twice...now has 7 career interceptions...added 6 tackles (5 solo).

0/0

0.0

0 0.0 0 0 0

- **11/15 vs Cincinnati**: Recorded 2 solo tackles, 1 pass breakup and recovered a Bengals' fumble in the second quarter at the Pittsburgh 45-yard line.
- **12/7 vs Washington**: Inactive due to a knee injury.
- **12/13 at Buffalo**: Recorded 6 tackles (5 solo) and 3 passes defensed.
- **12/21 at Cincinnati**: Recorded 2 solo tackles and 2 passes defensed.
- **12/27 vs Indianapolis**: Tallied 6 solo tackles.
- **1/10 Wildcard vs Cleveland**: Recorded 6 tackles (5 solo).

NELSON'S GAME-BY-GAME STATISTICS

Date	Opponent	GP	GS	T	AT	TOT	Sck	Yds	Int/Yds	PD	FF	FR
9/14	at N.Y. Giants	1	1	3	1	4	0.0	0.0	0/0	0	0	0
9/20	DENVER	1	1	2	1	3	0.0	0.0	0/0	0	0	0
9/27	HOUSTON	1	1	1	0	1	0.0	0.0	0/0	0	0	0
10/11	PHILADELPHIA	1	1	5	1	6	0.0	0.0	2/3	2	0	0
10/18	CLEVELAND	1	1	3	0	3	0.0	0.0	0/0	0	0	0
10/25	at Tennessee	1	1	3	1	4	0.0	0.0	0/0	0	0	0
11/1	at Baltimore	1	1	4	0	4	0.0	0.0	0/0	0	0	0
11/8	at Dallas	1	1	2	0	2	0.0	0.0	0/0	0	0	0
11/15	CINCINNATI	1	1	2	0	2	0.0	0.0	0/0	1	0	1
11/22	at Jacksonville	1	1	1	0	1	0.0	0.0	0/0	0	0	0
12/2	BALTIMORE	1	1	1	0	1	0.0	0.0	0/0	0	0	0
12/7	WASHINGTON					INA(TIVE					
12/13	at Buffalo	1	1	5	1	6	0.0	0.0	0/0	3	0	0
12/21	at Cincinnati	1	1	2	0	2	0.0	0.0	0/0	2	0	0
12/27	INDIANAPOLIS	1	1	6	0	6	0.0	0.0	0/0	0	0	0
1/3	at Cleveland	1	1	3	0	3	0.0	0.0	0/0	1	0	0
SEASO	N TOTALS	15	15	43	5	48	0.0	0.0	2/3	9	0	1
NFL TO	OTALS	82	68	253	38	291	0.0	0.0	7/89	52	1	4
POSTS	EASON											
1/10	CLEVELAND	1	1	5	1	6	0.0	0.0	0/0	0	0	0
SEASO	N TOTALS	1	1	5	1	6	0.0	0.0	0/0	0	0	0
NEI TO	OTALS	7	5	16	3	19	0.0	0.0	0/0	4	0	0

76 CHUKWUMA OKORAFOR

INDIVIDUAL GAME HIGHLIGHTS

- **9/20 vs Denver**: Made his first of the season at right tackle after **T Zach Banner** was moved to IR...part of an offensive line that blocked for 100+ yard rusher (**RB James Conner**) and a 300+ yard passer (**QB Ben Roethlisberger**).
- **9/27 vs Houston:** Was part of an offensive line that blocked for 100+ yard rusher (RB James Conner).
- **10/18 vs Cleveland:** Was part of an offensive line that blocked for 100+ yard rusher (RB James Conner).
- 11/8 at Dallas: Was part of an offensive line that allowed no sacks.
- **11/15 vs Cincinnati:** Was part of an offensive line that allowed no sacks.
- **11/22 at Jacksonville:** Was part of an offensive line that allowed no sacks for the third consecutive week.
- **12/2 vs Baltimore:** Was part of an offensive line that allowed no sacks for the fourth consecutive week.
- **12/7 vs Washington:** Was part of an offensive line that allowed no sacks for the fifth consecutive week.
- **12/27 vs Indianapolis**: Was part of an offensive line that blocked for a 300+ yard passer (QB Ben Roethlisberger).
- **1/3 at Cleveland**: Was part of an offensive line that blocked for a 300+ yard passer (QB Mason Rudolph).
- **1/10 Wildcard vs Cleveland**: Was part of an offensive line that blocked for a 500+ yard passer (QB Ben Roethlisberger).

OKORAFOR'S NFL TOTALS

Year	Team	GP	GS
2020	Pittsburgh	16	15
NFL TOTALS		30	19

OKORAFOR'S POSTSEASON TOTALS

Year	Team	GP	GS
2020	Pittsburgh	1	1
NFL TOTALS		1	1





PIER	RE'S GAME	-BY-	GA	ΜE	STA	TIST	ΓICS					
Date	Opponent	GP	GS	T	AT	T01	Sck	Yds	Int/Yds	PD	FF	FR
9/14	at N.Y. Giants	1	0	0	0	0	0.0	0.0	0/0	0	0	0
9/20	DENVER	1	0	0	0	0	0.0	0.0	0/0	0	0	0
9/27	HOUSTON	1	0	0	0	0	0.0	0.0	0/0	0	0	0
10/11	PHILADELPHIA	1	0	1	0	1	0.0	0.0	0/0	0	0	0
10/18	CLEVELAND	1	0	1	0	1	0.0	0.0	0/0	0	0	0
10/25	at Tennessee	1	0	2	0	2	0.0	0.0	0/0	0	0	0
11/1	at Baltimore	1	0	0	0	0	0.0	0.0	0/0	0	0	0
11/8	at Dallas	1	0	1	0	1	0.0	0.0	0/0	0	0	0
11/15	CINCINNATI	1	0	0	0	0	0.0	0.0	0/0	0	0	0
11/22	at Jacksonville	1	0	2	0	2	0.0	0.0	0/0	0	0	0
12/2	BALTIMORE	1	0	0	1	1	0.0	0.0	0/0	0	0	0
12/7	WASHINGTON	1	0	0	0	0	0.0	0.0	0/0	0	0	0
12/13	at Buffalo	1	0	0	0	0	0.0	0.0	0/0	0	0	0
12/21	at Cincinnati	1	0	0	0	0	0.0	0.0	0/0	0	0	0
12/27	INDIANAPOLIS	1	0	0	1	1	0.0	0.0	0/0	0	0	0
1/3	at Cleveland	1	0	0	1	1	0.0	0.0	0/0	0	0	0
SEASO	N TOTALS	16	0	7	3	10	0.0	0.0	0/0	0	0	0

POSTSEASON

NFL T	OTALS	1	0	2	0	2	0.0	0.0	0/0	1	0	0	_
SEASC	ON TOTALS	1	0	2	0	2	0.0	0.0	0/0	1	0	0	
1/10	CLEVELAND	1	0	2	0	2	0.0	0.0	0/0	1	0	0	

53 MAURKICE POUNCEY

INDIVIDUAL GAME HIGHLIGHTS

- **9/14 at N.Y. Giants**: Was part of an offensive line that allowed **RB Benny Snell** to register his first career 100+ yard rushing game.
- **9/20 vs. Denver**: Was part of an offensive line that allowed **RB James Conner** to register his seventh career 100+ yard rushing game.
- **9/27 vs. Houston**: Was part of an offensive line that allowed **RB James Conner** to register his eighth career 100+ yard rushing game... Steelers had not registered 100-yard rushers in the season's first 3 games since 2007.
- **10/18 vs Cleveland:** Was part of an offensive line that blocked for 100+ yard rusher (RB James Conner).
- **11/8 at Dallas:** Was part of an offensive line that allowed no sacks.
- **11/15 vs Cincinnati:** Was part of an offensive line that allowed no sacks.
- **11/22 at Jacksonville:** Was part of an offensive line that allowed no sacks for the third consecutive week.
- 12/2 vs Baltimore: Reserve/COVID-19
- **12/7 vs Washington:** Reserve/COVID-19
- **12/27 vs Indianapolis**: Was part of an offensive line that blocked for a 300+ yard passer (QB Ben Roethlisberger).
- 1/3 at Cleveland: Inactive Coach's Decision
- **1/10 Wildcard vs Cleveland**: Was part of an offensive line that blocked for a 500+ yard passer (QB Ben Roethlisberger).

POUNCEY'S NFL TOTALS

Year	Team	GP	GS
2020	Pittsburgh	13	13
NEI TOTALS		134	134

OKORAFOR'S POSTSEASON TOTALS

Year	Team	GP	GS
2020	Pittsburgh	8	8
NFL TOTALS		8	8

87 KEVIN RADER

INDIVIDUAL GAME HIGHLIGHTS

1/3 at Cleveland: Made his NFL debut

RADER'S GAME-BY-GAME STATISTICS

		RECEIVING							RUSHING				
Date	Opponent	GP	GS	No	Yds	Avg	Lg	TD	No	Yds	Avg	Lg	TD
9/14 - 1	11/22				PRAC	TICE SC	QAU()					
12/2	BALTIMORE				INACT	ΓIVE							
12/7	WASHINGTON				INACT	ΓIVE							
12/13	at Buffalo				INACT	ΓIVE							
1/3	at Cleveland	1	0	0	0	0.0	0	0	0	0	0.0	0	0
SEASO	N TOTALS	1	0	0	0	0.0	0	0	0	0	0.0	0	0
NFL TO	OTALS	1	0	0	0	0.0	0	0	0	0	0.0	0	0
POSTS	SEASON												
1/10	CLEVELAND	1	0	0	0	0.0	0	0	0	0	0.0	0	0
SEASO	N TOTALS	1	0	0	0	0.0	0	0	0	0	0.0	0	0
NFL TO	OTALS	1	0	0	0	0.0	0	0	0	0	0.0	0	0

7 BEN ROETHLISBERGER

- Has appeared in 233 regular season games the most regular season games played in team history (Mike Webster: 220).
- His 233 regular season games played at QB ranks 11th in NFL history.
- His 233 regular-season games played at quarterback with one franchise ranks sixth in NFL history.
- Has started 231 games, the most games at QB in team history and eighth-most in NFL history, and he has the most wins in team history (156) during the regular season.
- His 156 regular season wins as a starting quarterback ranks fifth in NFL history.
- His 156-74-1 (.677) win record as a starter is the third-best regular season win record among active QBs.
- In 17 seasons, has led the Steelers to ten postseason berths, eight AFC North Championships, four AFC Championships and two Super Bowl victories in three championship game appearances, becoming the youngest guarterback to ever win a Super Bowl (23, Super Bowl XL), and the second-youngest quarterback to win his second Super Bowl (Tom Brady).
- Holds career franchise regular-season records in numerous passing categories, including passing TDs (396), passing TDs of at least 60 yards (22), passing yards (60,348), passer rating (94.0), completions (5,050), pass attempts (7,838), completion percentage (64.4), yards per attempt (7.7), 300-yard passing games (66) and 3,000yard passing seasons (14).
- Has the most 500-yard passing games in NFL history (3), 450-yard passing games in NFL history (6), the fourth-most 400-yard passing games in NFL history (12), the eighth-most passing TDs in NFL history (396), the seventh-most passing yards in NFL history (60,348) and the sixth-most completions in NFL history (5,050).
- Holds many of the single-season passing records for the Steelers including completions (452 in 2018), attempts (675 in 2018), TD passes (34 in 2018), passer rating (104.1 in 2007), completion percentage (68.0 in 2015), passing yards (5,129 in 2018), 300-yard games (9 in 2014) and games with a passer rating of 100.0 or more (10 in 2014).
- Holds Steelers single-game records for most passing yards (522, 10/26/14 vs. Indianapolis), completions (44, 12/10/17 vs. Baltimore), attempts (66, 12/10/17 vs. Baltimore), completion percentage (min. 20 attempts, 88.0, 11/8/18 vs. Carolina) and TD passes (6), which he did in back-to-back games in 2014 (10/26 vs. Indianapolis and 11/2 vs. Baltimore).
- Has thrown for at least 3,000 passing yards in 14 seasons of his 17 seasons in the NFL, including 13 straight (2006-2018).
- Threw for at least 3,500 passing yards in six consecutive seasons (2013–2018) the longest streak in team history, and 10 total seasons.

- Has thrown for at least 4,000 passing yards in six of his 16 seasons in the NFL.
- Has thrown for at least 4,500 passing yards in two of his 16 seasons in the NFL (2014: 4,952, 2018: 5,129).
- Seventh quarterback in NFL history, 11th occurrence, to record 5,000 passing yards in a season (Drew Brees: 5, Tom Brady: 1, Patrick Mahomes: 1, Peyton Manning: 1, Dan Marino: 1 and Matthew Stafford: 1).
- Won 74 of his first 100 home games starts, which ties as the fourth-most in NFL history (Brady: 87, Brett Favre: 82, John Elway: 77, Peyton Manning: 74).
- Fourth QB in NFL history (Tom Brady, Joe Montana and Terry Bradshaw) to win 100 games in the first 150 starts of his career.
- 25–2 all-time at home in October as a starter, the best winning percentage in the Super Bowl era among QBs who have made at least 10 starts at home in October (.923).
- 22-5 in regular-season primetime games at Heinz Field, including 7-0 on Thursday
- Sixth quarterback in NFL history with at least 200 TD passes in regular-season home games (226).
- Has thrown 226 TD passes at Heinz Field, surpassing Brett Favre (214 at Lambeau) for the third-most all time at a particular venue behind Drew Brees (281 at Mercedes-Benz Superdome) and Tom Brady (258 at Gillette).
- Has thrown at least 3 TD passes in 54 games during the regular season.
- Has registered at least 4 TD passes 16 times in his career.
- Has registered at least 5 TD passes in a game six times in his career, becoming the fifth quarterback in NFL history to register at least 5 TD passes in six games in a career (Drew Brees: 11, Peyton Manning: 9, Tom Brady: 6, Dan Marino: 6).
- Has registered 97 regular season games as a starter with a passer rating over 100.0, which is a franchise record and seventh most in NFL history.
- Has registered a perfect passer rating four times in his career the most such games by an NFL QB in League history (min. 10 attempts).
- Has orchestrated 43 regular-season game-winning drives tied with Brett Favre for fifth-most NFL history.
- Has rallied the Steelers from a tie or deficit in the fourth quarter 46 times in his career, which is a franchise record and passed Brett Favre for the fifth-most such games in NFL
- Steelers are 53-32-1 (.620) in games decided by six points or less with him under
- Registered at least 20 TD passes in eight consecutive seasons (2011-18) and in 11 total
- Has registered at least 25 TD passes in nine seasons.
- Has registered at least 30 TD passes in four seasons (2007, 2014, 2018 and 2020).
- Threw at least 15 TDs in each of his first 15 seasons in the League, marking the most consecutive seasons to start a career with at least 15 passing TDs in NFL history.
- Only player in NFL history to record at least 500 passing yards three times (12/20/09 vs. Green Bay, 10/26/14 vs. Indianapolis, 12/10/17 vs. Baltimore).
- From 2009-17, threw at least 1 TD pass in 45 consecutive home games, which stands as the third-longest streak in NFL history (Tom Brady: 47 and Drew Brees: 60).
- Has thrown for 200 or more yards in the first half 39 different times in his career.
- Has played and started in 22 postseason games, which are both franchise record.
- His 22 career postseason games played and 22 career postseason start at QB are each tied for fifth-most in NFL history.
- His 469 career postseason pass completions rank fourth in NFL playoff history.
- His 744 career postseason pass attempts rank fourth in NFL playoff history.
- His 5,757 career postseason passing yards ranks fifth in NFL playoff history.
- His 34 career postseason TD passes rank seventh in NFL playoff history.
- His 47 completions (1/10/21 vs Cleveland) are the most in a single game in NFL playoff history, and his 501 passing yards (1/10/21 vs Cleveland) are the second-most in a single game in NFL playoff history (Tom Brady, 505).
- Has registered 10 multi-TD passing games in the postseason, which ties for the sixthmost in NFL postseason history.

- Has registered six 300-yard passing games in the postseason, which ties for fifth-most in NFL postseason history.
- Eighth QB in NFL playoff history with 300-yard passing games in at least three consecutive postseason appearances.

INDIVIDUAL GAME HIGHLIGHTS

- **9/14 at N.Y. Giants**: Completed 21-of-32 passes for 229 yards and 3 TDs...registered his 50th career 3 TD passing game, which is a franchise record and eighth-most such career games in NFL history.
- **9/20 vs. Denver**: Completed 29-of-41 passes for 311 yards and 2 TDs...threw an 84-yard TD to **WR Chase Claypool** that gave the Steelers a 14-3 lead with 6:34 left in the second quarter...the 84-yard TD pass was his ninth career TD pass of 80 yards or longer (10th career pass completion of 80 yards or longer)...the 9 career TD passes of 80 yards or longer is tied with Pro Football Hall of Famer Brett Favre for the most in NFL history...has now thrown a TD pass to 50 different players over his regular-season NFL career (Claypool and **WR Diontae Johnson**)...registered the 118th multi-TD pass game of his career...registered his 62nd career 300-yard passing game, which is a franchise record and tied Pro Football Hall of Famer Brett Favre for the seventh-most such career games in NFL history.
- **9/27 vs Houston**: Completed 23-of-36 for 237 yards and 2 TDs...registered the 119th multi-TD pass game of his career...hooked up with **TE Eric Ebron** for a 10-yard TD pass that cut the Texans lead to 14–10 with 5:09 left in the first half. The TD pass came on 3rd and goal...connected with **WR JuJu Smith-Schuster** for a 26-yard TD pass that gave the Steelers a 17-14 lead with 1:22 left in the first half.
- **10/11 vs Philadelphia**: Completed 27-of-34 passes for 239 yards 3 TDs and no interceptions for a passer rating of 125.4...registered the 120th multi-touchdown game of his career and his 51st game with three or more TD passes...connected with **WR Chase Claypool** on all three TD passes, which were from 32, 5 and 35 yards.
- **10/18 vs Cleveland**: Completed 14 of 22 passes for 162 yards, 1 TD and 0 inteceptions for a passer rating of 100.9...connected with **WR James Washington** for a 28-yard TD in the second quarter...with his 149th win, surpassed John Elway (148) for the fifth-most wins by a starting QB in regular season NFL history.
- **10/25 at Tennessee**: Registered his 150th regular-season win as a starting QB... completed 32-of-49 passes for 268 yards, 2 TDs and 3 interceptions...completed TD passes of 11 and 9 yards to **WR Diontae Johnson** in the first and second quarter respectively.
- **11/1 at Baltimore**: Completed 21-of-32 passes (65.6 percent) for 182 yards, 2 TDs and a 101.3 rating...completed an 8-yard touchdown pass to **WR Chase Claypool** in the fourth quarter...threw an 18-yard TD pass to **TE Eric Ebron** early in the third quarter... rallied the Steelers from a tie or deficit in the fourth quarter for the 44th time in his career, passing Brett Favre for the fifth-most such games in NFL history...picked up his 55th regular-season victory, third in 2020 (Week 2 vs. Denver, Week 7 at Tennessee), in games decided by 6 points or less.
- **11/8 at Dallas**: Completed 29-of-42 passes (69.0 percent) for 306 yards, 3 TDs and a 113.8 rating...threw a 17-yard TD pass to **WR James Washington** at the end of the second quarter...threw a 31-yard TD pass to **WR JuJu Smith-Schuster** on the first play of the fourth quarter threw an 8-yard TD pass to **TE Eric Ebron** with 2:19 left in the fourth quarter to take the lead 24–19...left the game briefly with a knee injury before halftime, but returned to play in the second half.
- **11/15 vs Cincinnati**: Completed 27-of-46 passes for 333 yards, 4 TDs and 0 interceptions for a passer rating of 110.1...found **WR Diontae Johnson** in the end zone for a 12-yard TD in the first guarter...connected with **WR JuJu Smith-Schuster** for an 8-yard score in the second quarter...threw 2 TD passes to **WR Chase Claypool** - one for 11-yards in the third guarter, and the next for 5-yards in the fourth guarter... completed 17-of-27 passes for 243 yards, 2 TDs in the first half.
- **11/22 at Jacksonville**: Completed 32-of-46 passes for 267 yards and 2 TDs... surpassed Eli Manning (4,895) for the seventh-most completions in NFL history... completed a 31-yard touchdown pass to **WR Chase Claypool** in the second quarter... threw a 20-yard touchdown pass to **TE Eric Ebron** in the fourth quarter.







- **12/2 vs Baltimore**: Completed 36-for-51 passes (70.6 percent) for 266 yards, 1 TD, 1 interception and a pass rating of 81.0...threw a 1-yard TD pass to **WR JuJu Smith-Schuster** in the fourth quarter.
- **12/7 vs Washington**: Completed 33-of-53 passes (62.3 percent) for 305 yards, 2 TDs, 1 INT and a 82.7 rating...completed a 3-yard touchdown pass to **WR Diontae Johnson** in the second quarter...threw a 50-yard touchdown pass to **WR James Washington** in the second guarter.
- **12/13 at Buffalo**: Completed 21-of-37 passes for 187 yards, 2 TDs, 2 INTs... threw a 19-yard touchdown pass to **WR James Washington** in the second quarter ... found **WR JuJu Smith-Schuster** in the end zone for a 3-yard score in the fourth guarter and tossed a pass to **TE Eric Ebron** for the two-point conversion.
- **12/21 at Cincinnati**: Became the seventh quarterback in NFL history with 60,000 or more passing yards and sixth guarterback in NFL history with 5,000 or more pass completions...completed 20-of-38 passes for 170 yards, 1 TD and 1 INT...completed a 23-yard touchdown pass to **WR Diontae Johnson** in the third quarter to cut Cincinnati's lead to 17-7.
- **12/27 vs Indianapolis**: Completed 34-of-49 passes (69.4 percent) for 342 yards, 3 TDs and a 109.4 rating...completed a 39-yard TD pass to **WR Diontae Johnson** in the third guarter...completed a 5-yard TD pass to **TE Eric Ebron** in the fourth guarter... threw a 25-yard go-ahead TD pass to **WR JuJu Smith-Schuster** in the fourth quarter.
- **1/3 at Cleveland**: Inactive Coach's Decision.
- **1/10 Wildcard vs Cleveland**: Completed 47-of-68 passes (69.1 percent) for 501 yards, 4 TDs, 4 INTs and a 85.5 rating...his 47 completions are the most in a single game in NFL playoff history, and his 501 passing yards are the second-most in a single game in NFL playoff history (Tom Brady, 505)...completed a 17-yard TD pass to **TE Eric Ebron** in the third quarter...completed a 5-yard TD pass to **WR JuJu Smith-Schuster** in the third quarter...completed TD passes of 29 and 7 yards to **WR Chase Claypool** in the fourth quarter...completed 2-point conversion pass to **RB James Conner** in the fourth quarter.

ROETHLISBERGER GAME-BY-GAME STATISTICS

								Yds	/			
Date	Opponent	GP	GS	Att	Cmp	Pct.	Yds	Att	TD	Int	Lg	Rtg
9/14	at N.Y. Giants	1	1	32	21	65.6	229	7.2	3	0	28	117.8
9/20	DENVER	1	1	41	29	70.7	311	7.6	2	1	84t	98.7
9/27	HOUSTON	1	1	36	23	63.9	237	6.6	2	0	26t	101.3
10/11	PHILADELPHIA	.1	1	34	27	79.4	239	7.0	3	0	35t	125.4
10/18	CLEVELAND	1	1	22	14	63.6	162	7.4	1	0	36	100.9
10/25	at Tennessee	1	1	32	49	65.3	268	5.5	2	3	28	67.4
11/1	at Baltimore	1	1	32	21	65.6	182	5.7	2	0	24	101.3
11/8	at Dallas	1	1	42	29	69.0	306	7.3	3	0	42	113.8
11/15	CINCINNATI	1	1	46	27	58.7	333	7.2	4	0	46	110.1
11/22	at Jacksonville	1	1	46	32	69.6	267	5.8	2	1	31t	89.7
12/2	BALTIMORE	1	1	51	36	70.6	266	5.2	1	1	27	81.0
12/7	WASHINGTON	1	1	53	33	62.3	305	5.8	2	1	50t	82.7
12/13	at Buffalo	1	1	37	21	56.8	187	5.1	2	2	20	65.9
12/21	at Cincinnati	1	1	38	20	52.6	170	4.5	1	1	37	62.4
12/27	INDIANAPOLIS	1	1	49	34	69.4	342	7.0	3	0	39t	109.4
1/3	at Cleveland					INACT	IVE					
SEASO	N TOTALS	15	15	608	399	65.6	3.803	6.3	33	10	84t	94.1

SEASUN IUIALS 008 399 65.6 3,803 6.3 33 10 841 94.1 NFL TOTALS 233 231 7,838 5,050 64.4 60,349 7.7 396 201 97t 94.0

POSTSEASON

1/10	CLEVELAND	1	1	68	47	69.1 501	7.4 4	4	33 0	85.5
SEASO	ON TOTALS	1	1	68	47	69.1 501	7.44	4	33 0	85.5
NFL T	OTALS	22	22	744	469	63.0 5,757	7.734	28	65t 51	86.4

2 MASON RUDOLPH

- Set franchise records for a QB in first career home start (9/30/19 vs Cincinnati) in completions (24), completion percentage (85.7), and QB rating (124.6).
- Set single-game career highs in pass attempts (39) and passing yards (315) at Cleveland (1/3/21).
- Set a single-game career high in completions (26) vs. Indianapolis (11/3/19).
- First quarterback in NFL history to register his first two career wins on Monday Night Football.

INDIVIDUAL GAME HIGHLIGHTS

- **10/18 vs Cleveland**: Relieved starter **Ben Roethlisberger** after the Steelers had racked up a 31-point lead with 6:07 remaining in the fourth guarter.
- **11/8 at Dallas**: Relieved starter **Ben Roethlisberger** for the final series in the first half after he sustained a knee injury...Roethlisberger returned in the second half.
- **11/15 vs Cincinnati**: Relieved starter **Ben Roethlisberger** for the final Steelers' series of the game.
- **11/22 at Jacksonville**: Relieved starter **Ben Roethlisberger** for the Steelers' last two series of the game.
- **1/3 at Cleveland**: Started at QB...completed 22-for-39 for 315 yards (56.4 percent) with 2 TD, 1 INT and a 89.2 passer rating...threw a 28-yard TD pass to WR **Chase Claypool** in the fourth guarter...completed a 2-yard TD pass to **WR JuJu Smith-Schuster** with 2:14 left in the fourth quarter.

RUDOLPH'S GAME-BY-GAME STATISTICS

Date	Opponent	GP	GS	Att	Cmp	Pct.	Yds	Att	TD	Int	Lg	Rtg
9/14	at N.Y. Giants					DID N	OT PLAY					
9/20	DENVER					DID N	OT PLAY					
9/27	HOUSTON					DID N	OT PLAY					
10/11	PHILADELPHIA	١				DID N	OT PLAY					
10/18	CLEVELAND	1	0	1	1	100.0	6	6.0	0	0	6	91.7
10/25	at Tennessee					DID N	OT PLAY					
11/1	at Baltimore					DID N	OT PLAY					
11/8	at Dallas	1	0	3	2	66.7	3	1.0	0	0	2	70.1
11/15	CINCINNATI	1	0	0	0	0.0	0	0.0	0	0	0	0.0
11/22	at Jacksonville	1	0	0	0	0.0	0	0.0	0	0	0	0.0
12/2	BALTIMORE					DID N	OT PLAY					
12/7	WASHINGTON					DID N	OT PLAY					
12/13	at Buffalo					DID N	OT PLAY					
12/21	at Cincinnati					DID N	OT PLAY					
12/27	INDIANAPOLIS					DID N	OT PLAY					
1/3	at Cleveland	1	1	39	22	56.4	315	8.1	2	1	47	89.2
SEAS0	N TOTALS	5	1	43	25	58.1	324	7.5	2	1	6	87.7
NFL TO	OTALS	15	9	326	201	61.7	2,089	6.4	15	10	76t	82.7
POSTS	EASON											
1/10	CLEVELAND					DID N	OT PLAY					
SEASO	N TOTALS	0	0	0	0	0.0	0	0.0	0	0	0	00.0

0

0 0 0

0.0 0

0.00

NFL TOTALS

0.0 0

0 0



38 JAYLEN SAMUELS

INDIVIDUAL GAME HIGHLIGHTS

- 11/22 at Jacksonville: Inactive due to a quad injury.
- **12/2 vs Baltimore**: Inactive due to a guad injury.
- **12/7 vs Washington**: Returned from injury...caught 3 passes for 11 yards and rushed once for 1 yard.
- **12/13 at Buffalo:** Rushed for a season-high 15 yards on four attempts ... made three receptions for 18 yards.

SAMUELS' GAME-BY-GAME STATISTICS

		RUSHING RECEIVING											
Date	Opponent	GP	GS	No	Yds	Avg	Lg	TD	No	Yds	Avg	Lg	TD
9/14	at N.Y. Giants	1	0	1	2	2.0	2	0	1	1	1.0	1	0
9/20	DENVER	1	0	0	0	0.0	0	0	1	4	4.0	4	0
9/27	HOUSTON	1	0	1	1	1.0	0	0	0	0	0.0	0	0
10/11	PHILADELPHIA	1	0	0	0	0.0	0	0	0	0	0.0	0	0
10/18	CLEVELAND	1	0	0	0	0.0	0	0	0	0	0.0	0	0
10/25	at Tennessee	1	0	1	5	5.0	5	0	0	0	0.0	0	0
11/1	at Baltimore	1	0	0	0	0.0	0	0	0	0	0.0	0	0
11/8	at Dallas	1	0	0	0	0.0	0	0	0	0	0.0	0	0
11/15	CINCINNATI	1	0	0	0	0.0	0	0	0	0	0.0	0	0
11/22	at Jacksonville						INA	CTIVE					
12/2	BALTIMORE						INA	CTIVE					
12/7	WASHINGTON	1	0	1	1	1.0	1	0	3	11	3.7	8	0
12/3	at Buffalo	1	0	4	15	3.8	6	0	3	18	6.0	8	0
12/21	at Cincinnati	1	0	1	4	4.0	4	0	1	12	12.0	12	0
12/27	INDIANAPOLIS	1	1	0	0	0.0	0	0	0	0	0.0	0	0
1/3	at Cleveland	1	0	0	0	0.0	0	0	0	0	0.0	0	0
SEAS0	N TOTALS	14	1	9	28	3.1	6	0	9	46	5.1	12	0
NFL TO	OTALS	42	8	131	459	3.5	25	1	82	550	6.7	27	4

POSTSEASON

1/10	CLEVELAND	1	0	0	0	0.0	0	0	0	0	0.0	0	0
SEASO	N TOTALS	1	0	0	0	0.0	0	0	0	0	0.0	0	0
NFL T	OTALS	1	0	0	0	0.0	0	0	0	0	0.0	0	0

19 JUJU SMITH-SCHUSTER

- At 22 yrs, 297 days, surpassed Randy Moss (22 yrs, 310 days) as the youngest player in NFL history to reach 2,500 career receiving yards (9/15/19 vs Seattle).
- At 22 years and 346 days old, became the youngest player in NFL history to reach 200 career receptions.
- At 23 years and 303 days old, became the fourth-youngest player in NFL history to reach 3,000 career receiving yards.
- At 23 years, 310 days, surpasses Odell Beckham Jr. (23 years, 325 days) as the fourth-youngest player in NFL history to reach 3,000 career receiving yards and 20 career receiving TDs.
- Has registered 25 TD catches in his NFL regular season career and 1 in the NFL playoffs.

INDIVIDUAL GAME HIGHLIGHTS

- **9/14 at N.Y. Giants**: Caught 6 passes for 69 yards and 2 TDs... the 2 TD receptions were the 18th and 19th of his career...second career multi-TD game.
- 9/20 vs Denver: Caught 7 passes for 48 yards.
- **9/27 vs Houston**: Caught 4 passes for 43 yards, including a 26-yard TD grab...hauled in a 26-yard TD pass from **QB Ben Roethlisberger** that gave the Steelers a 17-14 lead with 1:22 left in the first half...the TD reception was his second of the season and 20th of his career.
- **10/25 at Tennessee**: Tied for the team lead in receptions (9) and led the team in receiving yards (85).
- **11/1 at Baltimore**: Led the team with 7 catches for 67 yards.
- **11/8 at Dallas**: Caught 6 passes for 93 yards and 1 TD...connected with **QB Ben Roethlisberger** for a 31-yard TD reception in the fourth quarter.
- **11/15 vs Cincinnati**: Led the team with 9 catches for 77 yards and caught an 8-yard TD pass from **QB Ben Roethlisberger** in the second quarter.
- **12/2 vs Baltimore**: Finished with 8 receptions for 37 yards (4.6 avg.) and caught a 1-yard TD pass from **QB Ben Roethlisberger** in the fourth guarter.
- **12/7 vs Washington**: Finished with 7 catches for 28 yards.
- **12/13 at Buffalo**: Recorded a team-high 6 receptions for 55 yards and a TD... connected with **QB Ben Roethlisberger** in the fourth quarter for a 3-yard TD.
- **12/27 vs Indianapolis**: Led the team with 9 catches for 96 yards and 1 TD...caught a 28-yard TD pass from **QB Ben Roethlisberger** in the fourth guarter that gave Pittsburgh a 28-24 lead.
- **1/3 at Cleveland**: Finished with 6 catches for 65 yards and 1 TD...caught a 2-yard TD pass from QB Mason Rudolph in the fourth quarter.
- **1/10 Wildcard vs Cleveland**: Finished with 13 catches for 157 yards and 1 TD... caught a 5-yard TD pass from **QB Ben Roethlisberger** in the third guarter...His 13 receptions are a franchise postseason record and tied for fourth-most in NFL playoff history...his 157 receiving yards rank second in franchise postseason history (Lynn Swann, 1/18/76, 161).

SMITH-SCHUSTER'S GAME-BY-GAME STATISTICS

DECEMBLE

			GP GS No Yds Avg Lg TD							SHING	3		
Date	Opponent	GP	GS	No	Yds	Avg	Lg	TD	No	Yds	Avg	Lg	TD
9/14	at N.Y Giants	1	1	6	69	11.5	17	2	0	0	0.0	0	0
9/20	DENVER	1	1	7	48	6.9	18	0	0	0	0.0	0	0
9/27	HOUSTON	1	1	4	43	10.8	26	1	0	0	0.0	0	0
10/11	PHILADELPHIA	1	1	4	28	7.0	14	0	0	0	0.0	0	0
10/18	CLEVELAND	1	1	2	6	3.0	5	0	0	0	0.0	0	0
10/25	at Tennessee	1	1	9	85	9.4	28	0	0	0	0.0	0	0
11/1	at Baltimore	1	1	6	67	9.6	24	0	0	0	0.0	0	0
11/8	at Dallas	1	1	6	93	15.5	31t	1	0	0	0.0	0	0
11/15	CINCINNATI	1	1	9	77	8.6	24	1	0	0	0.0	0	0
11/22	at Jacksonville	1	1	3	10	4.8	9	0	0	0	0.0	0	0
12/2	BALTIMORE	1	1	8	37	4.6	11	1	0	0	0.0	0	0
12/7	WASHINGTON	1	1	7	28	4.0	8	0	0	0	0.0	0	0
12/13	at Buffalo	1	1	6	55	9.2	20	1	0	0	0.0	0	0
12/21	at Cincinnati	1	1	3	15	5.0	21	0	0	0	0.0	0	0
12/27	INDIANAPOLIS	1	1	9	96	10.7	25t	1	0	0	0.0	0	0
1/3	at Cleveland	1	0	6	65	10.8	47	1	0	0	0.0	0	0
SEAS0	N TOTALS	16	14	97	831	8.6	47	9	0	0	0.0	0	0
NFL TO	OTALS	58	46	308	3,726	12.1	971	26	1	13	13.0	13	0

POSTSEASON

1/10	CLEVELAND	1	1	13	157	12.1 33	1	0	0	0.0	0	0
SEASON	TOTALS	1	1	13	157	12.1 33	1	0	0	0.0	0	0
NFL TOT	TALS	2	2	16	162	10.1 33	2	0	0	0.0	0	0







24 BENNY SNELL JR.

INDIVIDUAL GAME HIGHLIGHTS

- **9/14 at N.Y. Giants**: Set single-game highs in rushing yards (113) and rush yards per carry (5.9 - minimum 15 carries).
- **10/18 vs Cleveland**: Rushed 6 times for 17 yards and caught 1 pass for 4 yards.
- **10/25 at Tennessee**: Rushed twice for 2 yards, including a 1-yard TD run early in the second quarter.
- **11/15 vs Cincinnati**: Recovered a Bengals' fumble on Pittsburgh's opening punt of
- **11/22 at Jacksonville**: Rushed 7 times for 15 yards, including a 1-yard TD run in the second quarter.
- **12/2 vs Baltimore**: Rushed 16 times for 60 yards and caught 3 passes for 33 yards.
- **12/13 at Buffalo**: Carried the ball 3 times for 14 yards.
- 12/21 at Cincinnati: Finished with a team-high 18 carries for 84 yards and a touchdown and caught three passes for 23 yards.

DUCHING

1/10 Wildcard vs Cleveland: Finished with 2 rushes for 13 yards and 1 catch for 4 yards.

DECEIVING

SNELL'S GAME-BY-GAME STATISTICS

				RUS	SHING				REC	EIVI	١G		
Date	Opponent	GP	GS	No	Yds	Avg	Lg	TD	No	Yds	Avg	Lg	TD
9/14	at N.Y Giants	1	0	19	113	5.9	30	0	0	0	0.0	0	0
9/20	DENVER	1	0	3	5	1.7	3	0	1	-4	-4.0	-4	0
9/27	HOUSTON	1	0	7	11	1.6	4	0	0	0	0.0	0	0
10/11	PHILADELPHIA	1	0	7	19	2.7	8	0	0	0	0.0	0	0
10/18	CLEVELAND	1	0	6	17	2.8	5	0	1	4	4.0	4	0
10/25	at Tennessee	1	0	2	2	1.0	1t	1	0	0	0.0	0	0
11/1	at Baltimore	1	0	0	0	0.0	0	0	0	0	0.0	0	0
11/8	at Dallas	1	0	3	1	0.3	3	0	0	0	0.0	0	0
11/15	CINCINNATI	1	0	3	12	4.0	8	0	0	0	0.0	0	0
11/22	at Jacksonville	1	0	7	15	2.1	5	1	0	0	0.0	0	0
12/2	BALTIMORE	1	1	16	60	3.8	13	0	3	33	11.0	13	0
12/7	WASHINGTON	1	1	8	5	0.6	4	0	2	5	2.5	4	0
12/13	at Buffalo	1	0	3	14	4.7	7	0	0	0	0.0	0	0
12/21	at Cincinnati	1	1	18	84	4.7	29	1	3	23	7.7	14	0
12/27	INDIANAPOLIS	1	1	6	0	0.0	2	0	0	0	0.0	0	0
1/3	at Cleveland	1	0	3	10	3.3	0	0	0	0	0.0	0	0
SEASO	N TOTALS	16	4	111	368	3.3	30	4	10	61	6.1	14	0
NFL T	OTALS	29	6	219	794	3.6	30	6	13	84	6.5	14	0
POSTS	SEASON												
1/10	CLEVELAND	1	Λ	2	13	6.5	11	0	1	4	4 0	4	Λ

I/IU CLEVELAND	- 1	U	7	13	0.5	11 0	- 1	4	4.0
SEASON TOTALS	1	0	2	13	6.5	11 0	1	4	4.0
NFL TOTALS	1	0	2	13	6.5	11 0	1	4	4.0

Additional Statistics: Recovered a Bengals' fumble on special teams (11/15/20 vs Cincinnati).

41 ROBERT SPILLANE

INDIVIDUAL GAME HIGHLIGHTS

- 10/18 vs Cleveland: Saw increased snaps after an injury to LB Devin Bush... recorded 6 tackles (5 solo), including 1 TFL.
- 10/25 at Tennessee: Made his first NFL start at inside linebacker with LB Devin **Bush** moving to IR...recorded 3 tackles (2 solo).
- **11/1 at Baltimore**: Registered his first career interception, picking off QB Lamar Jackson at the Steelers' 33-yard line and returning it for a TD on the third play of the game...also led the team with a career-high 11 tackles (10 solo), forced a fumble and added 2 pass breakups.
- 11/8 at Dallas: Tallied 6 solo tackles.
- **11/15 vs Cincinnati**: Registered 5 tackles (4 solo), and his first career sack a 6-yard take-down of QB Joe Burrow.
- **12/2 vs Baltimore**: Recorded 6 solo tackles.
- **12/7 vs Washington**: Registered 3 tackles (2 solo), 1 for loss, 2 passes defensed, 2 QB hits and a 9-yard sack on QB Alex Smith before exiting the game with a knee injury.
- **1/10 Wildcard vs Cleveland**: Finished with a team-high 9 tackles (6 solo).

SPILLANE'S GAME-BY-GAME STATISTICS

Date	Opponent	GP	GS	Т	AT	T01	Sck	Yds	Int/Yds	PD	FF	FR
9/14	at N.Y. Giants	1	0	1	0	1	0.0	0.0	0/0	0	0	0
9/20	DENVER	1	0	0	0	0	0.0	0.0	0/0	0	0	0
9/27	HOUSTON	1	0	0	0	0	0.0	0.0	0/0	0	0	0
10/11	PHILADELPHIA	1	0	0	0	0	0.0	0.0	0/0	0	0	0
10/18	CLEVELAND	1	0	5	1	6	0.0	0.0	0/0	0	0	0
10/25	at Tennessee	1	1	2	1	3	0.0	0.0	0/0	0	0	0
11/1	at Baltimore	1	1	10	1	11	0.0	0.0	1/33t	2	0	1
11/8	at Dallas	1	1	6	0	6	0.0	0.0	0/0	0	0	0
11/15	CINCINNATI	1	1	4	1	5	1.0	6.0	0/0	0	0	0
11/22	at Jacksonville	1	1	3	1	4	0.0	0.0	0/0	0	0	0
12/2	BALTIMORE	1	1	6	0	6	0.0	0.0	0/0	0	0	0
12/7	WASHINGTON	1	1	2	1	3	1.0	9.0	0/0	2	0	0
12/13	at BUFFALO					RES	ERVE/IN	NJURED				
SEASO	N TOTALS	12	7	39	6	45	2.0	15.0	1/33t	4	0	1
NFL TO	OTALS	22	7	47	9	56	2.0	15.0	1/33t	4	0	1
POSTS	EASON											
1/10	CLEVELAND	1	1	6	3	9	0.0	0.0	0/0	0	0	0
SEASO	N TOTALS	1	1	6	3	9	0.0	0.0	0/0	0	0	0
NFL TO	OTALS	1	1	6	3	9	0.0	0.0	0/0	0	0	0



0



20 CAMERON SUTTON

- Had a forced a fumble in three straight games (Week 8 at BAL, Week 9 at DAL and Week 10 vs. CIN).
- His three-game streak with a forced fumble is tied for the ninth longest streak in the NFL since 2000.

INDIVIDUAL GAME HIGHLIGHTS

- **10/18 vs Cleveland**: Intercepted a pass from QB Baker Mayfield in the second quarter, setting up a scoring drive for Pittsburgh...added 2 solo tackles and a sacked Mayfield near the end of the second quarter.
- **10/25 at Tennessee**: Registered 4 solo tackles and 2 passes defensed.
- **11/1 at Baltimore**: Registered 2 solo tackles and forced a Baltimore fumble that went out of bounds.
- 11/8 at Dallas: Forced a Cowboys' fumble that was recovered by S Minkah Fitz**patrick** in the second quarter...added 4 solo tackles.
- **11/15 vs Cincinnati**: Forced a Bengals' fumble that was recovered by Steelers **CB Steven Nelson** at the Pittsburgh 45-yard line...added 4 solo tackles and 1 TFL.
- **12/7 vs Washington**: Registered 3 solo tackles and 1 pass defensed.
- 12/13 at Buffalo: Recovered his first career fumble which was forced by CB Mike **Hilton** that led to a Steelers touchdown two plays later ... recorded 2 solo tackles and 3 passes defensed.

SUTTON'S GAME-BY-GAME STATISTICS

Date	Opponent	GP	GS	T	AT	TOT	Sck	Yds	Int/Yds	PD	FF	FR
9/14	at N.Y. Giants	1	0	0	1	1	0.0	0.0	0/0	0	0	0
9/20	DENVER	1	0	0	1	1	0.0	0.0	0/0	0	0	0
9/27	HOUSTON	1	0	0	0	0	0.0	0.0	0/0	0	0	0
10/11	PHILADELPHIA	1	0	0	0	0	0.0	0.0	0/0	0	0	0
10/18	CLEVELAND	1	0	2	0	2	1.0	0.0	1/0	1	0	0
10/25	at Tennessee	1	0	4	0	4	0.0	0.0	0/0	2	0	0
11/1	at Baltimore	1	0	2	0	2	0.0	0.0	0/0	0	1	0
11/8	at Dallas	1	1	4	0	4	0.0	0.0	0/0	0	1	0
11/15	CINCINNATI	1	1	4	0	4	0.0	0.0	0/0	0	1	0
11/22	at Jacksonville	1	1	2	1	3	0.0	0.0	0/0	1	0	0
12/2	BALTIMORE	1	0	1	0	1	0.0	0.0	0/0	0	0	0
12/7	WASHINGTON	1	1	3	0	3	0.0	0.0	0/0	1	0	0
12/13	at Buffalo	1	1	2	0	2	0.0	0.0	0.0	3	0	1
12/21	at Cincinnati	1	0	0	0	0	0.0	0.0	0/0	1	0	0
12/27	INDIANAPOLIS	1	1	1	0	1	0.0	0.0	0/0	0	0	0
1/3	at Cleveland	1	1	2	0	2	0.0	0.0	0/0	0	0	0
SEAS0	N TOTALS	16	6	27	3	30	1.0	0.0	1/0	8	3	1
NFL TO	OTALS	52	8	64	9	73	2.0	1.0	3/26	17	4	1
POSTS	EASON											
1/10	CLEVELAND	1	1	2	0	2	0.0	0.0	0/0	1	0	0
SEAS0	N TOTALS	1	1	2	0	2	0.0	0.0	0/0	1	0	0
NFL TO	OTALS	2	1	2	0	2	0.0	0.0	0/0	1	0	0

91 STEPHON TUITT

- His 11.0 sacks rank eighth in the NFL in 2020.
- Reached double digit sacks for the first time in his career in 2020.
- Has recorded 34.5 sacks in his seven-year career (2014–20), which ranks 13th in franchise history.

INDIVIDUAL GAME HIGHLIGHTS

- **9/14 at N.Y. Giants**: Recorded his first sack of the season...made his first appearance for the Steelers since Week 6 of 2019 (missed the rest of the season with a torn pectoral muscle).
- **9/20 vs Denver**: Registered an assisted tackle and 3 QB hits.
- **9/27 vs Houston**: Registered 4 tackles (2 solo), 1.0 sack, 1 TFL and 4 QB hits.
- **10/11 vs Philadelphia**: Registered 5 tackles (2 solo), 3 QB hits, 1 TFL and 1.5 sacks of QB Carson Wentz...marked the fifth multi-sack game of his career.
- **10/18 vs Cleveland**: Recorded 5 tackles (4 solo) and split a sack of QB Baker Mayfield with **LB Devin Bush** in the first guarter.
- **10/25 at Tennessee**: Registered 1 tackle and 2 QB hits.
- **11/1 at Baltimore**: Tallied 2.0 sacks of QB Lamar Jackson, marking the sixth multisack game of his career (1.5+ sacks) and fourth game of his career with 2.0+ sacks... notched 3 TFLs for the second time in his career...also registered 7 tackles (6 solo) and 3 QB hits.
- 11/8 at Dallas: Registered 4 solo tacles and 1 TFL.
- **11/22 at Jacksonville**: Strip-sacked QB Jake Luton in the third guarter on third down...Jacksonville recovered the ball, but was forced to punt.
- **12/2 vs Baltimore**: Reserve/COVID-19
- **12/7 vs Washington**: Registered 3 tackles (2 solo) and sacked QB Alex Smith for a 7-yard loss on 3rd-and-16 in the second guarter.
- **12/21 at Cincinnati**: Finished with 5 tackles (3 solo) and an 11-yard sack of QB Ryan Finley in the third guarter and 3 QB hits.
- **12/27 vs Indianapolis**: Finished with 2 tackles (2 solo), 2 QB hits, 1.0 sack, a TFL and a pass defensed...sacked QB Phillip Rivers for an 8-yard loss in the third quarter on 3rd-and-3.
- 1/3 at Cleveland: Finished with 3 solo tackles and 1.0 sack...sacked QB Baker Mayfield for a 4-yard loss in the fourth quarter.
- **1/10 Wildcard vs Cleveland**: Finished with 6 tackles (4 solo).

TUITT'S GAME-BY-GAME STATISTICS

Date	Opponent	GP	GS	T	AT	TOT	Sck	Yds	Int/Yds	PD	FF	FR
9/14	at N.Y. Giants	1	1	1	0	1	1.0	1.0	0/0	0	0	0
9/20	DENVER	1	1	0	1	1	0.0	0.0	0/0	0	0	0
9/27	HOUSTON	1	1	2	2	4	1.0	8.0	0/0	0	0	0
10/11	PHILADELPHIA	1	1	2	3	5	1.5	8.0	0/0	1	0	0
10/18	CLEVELAND	1	1	3	1	4	0.5	3.5	0/0	0	1	0
10/25	at Tennessee	1	1	1	0	1	0.0	0.0	0/0	0	0	0
11/1	at Baltimore	1	1	8	1	9	2.0	15.0	0/0	0	0	0
11/8	at Dallas	1	1	4	0	4	0.0	0.0	0/0	0	0	0
11/15	CINCINNATI	1	1	1	1	2	0.0	0.0	0/0	0	0	0
11/22	at Jacksonville	1	1	1	0	1	1.0	9.0	0/0	1	1	0
12/2	BALTIMORE				RESI	RVE/	COVID-1	19				
12/7	WASHINGTON	1	1	2	1	3	1.0	7.0	0/0	0	0	0
12/13	at Buffalo	1	1	0	0	0	0.0	0.0	0/0	0	0	0
12/21	at Cincinnati	1	1	3	2	5	1.0	0.0	0/0	0	0	0
12/27	INDIANAPOLIS	1	1	2	0	2	1.0	8.0	0/0	1	0	0
1/3	at Cleveland	1	1	3	0	3	1.0	4.0	0/0	0	0	0
SEASO	N TOTALS	15	15	33	12	45	11.0	63.5	0/0	3	2	0
NFL TO	OTALS	91	79	176	70	246	34.5	227.0	1/3	13	6	1

POSTSEASON

1/10	CLEVELAND		1	4	2	6	0.0	0.0	0/0	0	0	0
SEAS	ON TOTALS	1	1	4	2	6	0.0	0.0	0/0	0	0	0
MEI T	OTALS	Q	Ω	15	0	2/	0.0	0.0	0/0	0	Λ	2







78 ALEJANDRO VILLANEUVA

- Has played in 96 consecutive regular season games tied for the second-longest active streak among NFL offensive tackles.
- Has started in 90 consecutive regular season games the third-longest active streak among NFL offensive tackles.

INDIVIDUAL GAME HIGHLIGHTS

- **9/14 at N.Y. Giants**: Was part of an offensive line that allowed **RB Benny Snell** to register his first career 100+ yard rushing game.
- **9/20 vs Denver**: Was part of an offensive line that allowed **RB James Conner** to register his seventh career 100+ yard rushing game.
- **9/27 vs Houston**: Was part of an offensive line that allowed **RB James Conner** to register his eighth career 100+ yard rushing game... Steelers had not registered 100yard rushers in the season's first 3 games since 2007.
- **10/18 vs Cleveland:** Was part of an offensive line that blocked for 100+ yard rusher (RB James Conner).
- **11/8 at Dallas:** Was part of an offensive line that allowed no sacks.
- **11/15 vs Cincinnati:** Was part of an offensive line that allowed no sacks.
- **11/22 at Jacksonville:** Was part of an offensive line that allowed no sacks for the third consecutive week.
- **12/2 vs Baltimore:** Was part of an offensive line that allowed no sacks for the fourth consecutive week.
- **12/7 vs Washington:** Was part of an offensive line that allowed no sacks for the fifth consecutive week.
- **12/27 vs Indianapolis**: Was part of an offensive line that blocked for a 300+ yard passer (QB Ben Roethlisberger).
- **1/3 at Cleveland**: Was part of an offensive line that blocked for a 300+ yard passer (QB Mason Rudolph).
- **1/10 Wildcard vs Cleveland**: Was part of an offensive line that blocked for a 500+ yard passer (QB Ben Roethlisberger).

VILLANEUVA'S NFL TOTALS

Year	Team	GP	GS
2020	Pittsburgh	16	16
NEI TOTALS		95	89

VILLANEUVA'S CAREER TOTALS

Year	Team	GP	GS
2020	Pittsburgh	1	1
NFL TOTALS		7	7

Additional Statistics: Scored a TD on a 2-yard pass from K Chris Boswell, 11/25/18 at Denver.

13 JAMES WASHINGTON

INDIVIDUAL GAME HIGHLIGHTS

- 9/14 at N.Y. Giants: Caught 2 passes for 34 yards, including a 13-yard TD just before halftime that gave the Steelers a 16-10 lead.
- **9/27 vs Houston**: Caught 5 passes for 36 yards.
- **10/18 vs Cleveland**: Caught 4 passes for 68 yards, including a 28-yard TD pass in the second quarter.
- 11/8 at Dallas: Caught 1 pass from QB Ben Roethlisberger for a 17-yard touchdown.
- **12/2 vs Baltimore:** Caught 2 passes for 19 yards.
- **12/7 vs Washington:** Finished with 2 receptions for 80 yards (40.0 avg.) and 1 receiving TD...caught a 50-yard TD pass from **QB Ben Roethlisberger** in the second
- **12/13 at Buffalo:** Registered three receptions for 29 yards and a TD ... caught his fifth touchdown on the year on a 19-yard pass from QB Ben Roethlisberger in the second quarter.
- **12/27 vs Indianapolis**: Caught 2 passes for 20 yards
- **1/10 Wildcard vs Cleveland**: Caught 5 passes for 72 yards.

WASHINGTON'S GAME-BY-GAME STATISTICS

Date	Opponent	GP	GS	Rec	Yds	Avg	Lg	TD
9/14	at N.Y. Giants	1	1	2	34	17.0	21	1
9/20	DENVER	1	0	3	22	7.3	10	0
9/27	HOUSTON	1	0	5	36	7.2	15	0
10/11	PHILADELPHIA	1	0	3	25	8.3	12	0
10/18	CLEVELAND	1	1	4	68	17.0	28t	1
10/25	at Tennessee	1	0	0	0	0.0	0	0
11/1	at Baltimore	1	0	0	0	0.0	0	0
11/8	at Dallas	1	1	1	17	17.0	17t	1
11/15	CINCINNATI	1	1	2	30	15.0	16	0
11/22	at Jacksonville	1	0	1	12	12.0	12	0
12/2	BALTIMORE	1	0	2	19	9.5	16	0
12/7	WASHINGTON	1	1	2	80	40.0	50t	1
12/13	at Buffalo	1	0	3	29	9.7	19t	1
12/21	at Cincinnati	1	1	0	0	0.0	0	0
12/27	INDIANAPOLIS	1	0	2	20	10.0	13	0
1/3	at Cleveland	1	1	0	0	0.0	0	0
SEASO	N TOTALS	16	7	30	392	13.1	50t	5
NFL TO	OTALS	45	21	90	1,344	14.9	79t	9

POSTSEASON

NFL T	OTALS	1	0	5	72	14.4 27 0	0	0	0.0	0	0
SEAS	ON TOTALS	1	0	5	72	14.4 27 0	0	0	0.0	0	0
1/10	CLEVELAND	1	0	5	72	14.4 27 0	0	0	0.0	0	0



44 DEREK WATT

INDIVIDUAL GAME HIGHLIGHTS

- **9/14 at N.Y. Giants**: Recorded a pair of tackles on special teams.
- **9/20 vs Denver**: Registered 2 tackles, including 1 TFL that resulted in a safety, and added another special team stop.
- **9/27 vs Houston**: Left the game with a hamstring injury and did not return.
- **10/11 vs Philadelphia**: Inactive due to a hamstring injury.
- **10/18 vs Cleveland**: Returned to action after missing time due to a hamstring injury.
- **10/25 at Tennessee**: Inactive due to a hamstring injury.
- 11/8 at Dallas: Inactive due to a hamstring injury.
- **11/15 vs Cincinnati**: Returned to action participating on special teams.
- **12/21 at Cincinnati**: Left the game with a possible concussion and did not return.
- **1/10 Wildcard vs Cleveland**: Rushed twice for 2 yards, including a first down on a crucial 3rd-and-1.

DEREK WATT'S GAME-BY-GAME STATISTICS

				RU:	SHING				REC	EIVIN	IG		
Date	Opponent	GP	GS	No	Yds	Avg	Lg	TD	No	Yds	Avg	Lg	TD
9/14	at N.Y. Giants	1	0	0	0	0.0	0	0	0	0	0.0	0	0
9/20	DENVER	1	0	0	0	0.0	0	0	0	0	0.0	0	0
9/27	HOUSTON	1	0	0	0	0.0	0	0	0	0	0.0	0	0
10/11	PHILADELPHIA					INAC	TIVE						
10/18	CLEVELAND	1	0	0	0	0.0	0	0	0	0	0.0	0	0
10/25	at Tennessee					INAC	TIVE						
11/1	at Baltimore					DID N	TOV	PLAY					
11/8	at Dallas					INAC	TIVE						
11/15	CINCINNATI	1	0	0	0	0.0	0	0	0	0	0.0	0	0
11/22	at Jacksonville	1	0	0	0	0.0	0	0	0	0	0.0	0	0
12/2	BALTIMORE	1	0	0	0	0.0	0	0	0	0	0.0	0	0
12/7	WASHINGTON	1	0	0	0	0.0	0	0	0	0	0.0	0	0
12/13	at Buffalo	1	0	0	0	0.0	0	0	0	0	0.0	0	0
12/21	at Cincinnati	1	0	0	0	0.0	0	0	0	0	0.0	0	0
12/27	INDIANAPOLIS	1	0	0	0	0.0	0	0	0	0	0.0	0	0
1/3	at Cleveland	1	0	0	0	0.0	0	0	0	0	0.0	0	0
SEASO	N TOTALS	12	0	0	0	0.0	0	0	0	0	0.0	0	0
NFL T	OTALS	76	13	19	49	2.6	17	1	10	152	15.2	53	0
POSTS	SEASON												
1/10	CLEVELAND	1	0	2	2	1.0	2	0	0	0	0.0	0	0
SEASO	N TOTALS	1	0	2	2	1.0	2	0	0	0	0.0	0	0
NFL T	OTALS	3	0	2	2	1.0	2	0	1	1	1.0	1	0

Career Regular-Season Special Teams Tackles (40): 7 in '20, 16 in '19, 5 in '18, 9 in '17 and 4 in '16.

90 T.J. WATT

- Leads the NFL in 2020 in sacks (15.0), QB hits (41) and TFLs (23).
- His 15.0 sacks in 2020 rank tied for second-most in single-season franchise history.
- First player in franchise history with 14.0+ sacks in multiple seasons.
- 14th player in NFL history with at least 14.5 sacks in back-to-back seasons, and just the sixth since 1993.
- Has registered 49.5 career sacks, which is the eighth-most in franchise history.
- His 49.5 sacks ranks third among all defensive players and first among linebackers since he entered the League in 2017.
- His 49.5 career sacks are the most in franchise history over a player's first four NFL seasons.
- His 49.5 career sacks rank sixth in NFL history over a player's first four NFL seasons.
- One of nine Steelers in team history with 40+ sacks.
- His 34.0 sacks in his first 32 regular season home games ranks second in NFL history.
- Has registered 12 games with at least 1.5 sacks.
- Has registered 10 games with 2 or more sacks.
- Has registered 3 games with 2 or more forced fumbles.
- His 17 forced fumbles lead the NFL since 2017.
- His 111 career QB hits are the most by any linebacker and the second-most by any player since he entered the NFL in 2017 (Aaron Donald - 119).
- His 59 career TFLs are the most by any linebacker and the third-most by any player since he entered the NFL in 2017.

INDIVIDUAL GAME HIGHLIGHTS

- 9/14 at N.Y. Giants: Registered 1 tackle, 1 TFL, 2 passes defensed...added 2 quarterback hits, and picked up his first interception of the season and fourth of his career..the interception set up the Steelers at the Giants' 36-yard line.
- **9/20 vs Denver**: Registered 4 tackles (3 solo), 2 QB hits and 2.5 sacks.
- **9/27 vs Houston**: Recorded 4 solo tackles, 4 QB hits, 2 TFLs and 1.0 sack.
- **10/11 vs Philadelphia**: Recorded 3 solo tackles, 3 TFLs, 3 QB hits and sacked QB Carson Wentz for an 8-yard loss.
- **10/18 vs Cleveland**: Registered 3 tackles (2 solo), including 1 TFL.
- **10/25 at Tennessee**: Registered 5 tackles (4 solo), 3 TFLs, 1 pass defensed and a 7-yard sack of QB Ryan Tannehill.
- **11/1 at Baltimore**: Recorded 5 tackles (3 solo), 1.0 sack of QB Lamar Jackson and added 5 QB hits, which is tied with seven players for the third-most QB hits in a single game in 2020.
- **11/8 at Dallas**: Finished with 1 tackle, 3 QB hits, a half-sack and 3 passes defensed... combined with **DT Cameron Heyward** for a 17-yard sack of QB Garrett Gilbert in the fourth quarter on fourth-and-8.
- **11/15 vs Cincinnati**: Registered 4 solo tackles, 4 QB hits, 2 TFLs and 2.0 sacks of Bengals QB Joe Burrow... his 43.5 career sacks rank tied for eighth over a player's first 56 career regular season games (brother J.J. had the same amount over his first career 56 games).
- **11/22 at Jacksonville**: Registered 2 solo tackles and 2 QB hits...surpassed LaMarr Woodley (98) for the third-most QB hits by a Steeler since 2006.
- **12/2 vs Baltimore**: Finished with 6 tackles (4 solo), 2.0 sacks, 3 TFLs and 3 QB hits... sacked QB Robert Griffin III twice - once in the second quarter on 3rd-and-4 and once and in third guarter on 2nd-and-9.
- **12/7 vs Washington**: Finished with 6 tackles (5 solo) 1.0 sack, 4 QB hits, 2 TFLs and 1 forced fumble...sacked QB Alex Smith for a 7-yard loss in the second quarter on 2nd-and-9 at Pittsburgh's 24-yard line.
- **12/21 at Cincinnati**: Finished with 4 solo tackles, 3 TFLs and sacked QB Ryan Finley for a loss of 11 yards in the first guarter on 3rd-and-5 at the Steelers' 16-yard line.
- **12/27 vs Indianapolis**: Registered 3 solo tackles, 2.0 sacks, and 1 forced fumble... sacked QB Philip Rivers for a 4-yard loss in the first quarter...sacked QB Philip Rivers for a 9-yard loss in the second quarter, forcing a fumble that was recovered by **CB Mike Hilton** and returned to the Colts' 4-yard line, setting up a Steelers touchdown.
- 1/3 at Cleveland: Inactive Coach's Decision









	NATT'S GAI							_				
Date	Opponent	GP	GS	T	AT	TOT	Sck	Yds	Int/Yds	PD	FF	FR
9/14	at N.Y. Giants	1	1	1	0	1	0.0	0.0	1/0	2	0	0
9/20	DENVER	1	1	3	1	4	2.5	20.0	0/0	0	0	0
9/27	HOUSTON	1	1	4	0	4	1.0	11.0	0/0	0	0	0
10/11	PHILADELPHIA	1	1	3	0	3	1.0	8.0	0/0	0	0	0
10/18	CLEVELAND	1	1	2	1	3	0.0	0.0	0/0	0	0	0
10/25	at Tennessee	1	1	4	1	5	1.0	7.0	0/0	1	0	0
11/1	at Baltimore	1	1	3	2	5	1.0	0.0	0/0	0	0	0
11/8	at Dallas	1	1	0	1	1	0.5	8.5	0/0	3	0	0
11/15	CINCINNATI	1	1	4	0	4	2.0	15.0	0/0	0	0	0
11/22	at Jacksonville	1	1	2	0	2	0.0	0.0	0/0	0	0	0
12/2	BALTIMORE	1	1	4	2	6	2.0	12.0	0/0	0	0	0
12/7	WASHINGTON	1	1	5	1	6	1.0	7.0	0/0	0	0	0
12/13	at Buffalo	1	1	1	1	2	0.0	0.0	0/0	1	0	0
12/21	at Cincinnati	1	1	4	0	4	1.0	11.0	0/0	0	0	0
12/27	INDIANAPOLIS	1	1	3	0	3	2.0	13.0	0/0	0	1	0
1/3	at Cleveland					INAC	TIVE					
SEASO	N TOTALS	15	15	43	10	53	15.0	112.5	1/0	7	2	0
NFL TO	OTALS	62	62	168	62	230	49.5	339.5	4/24	25	17	4
POSTS	EASON											
1/10	CLEVELAND	1	1	2	1	3	0.0	0.0	0/0	1	0	0
SEAS0	N TOTALS	1	1	2	1	3	0.0	0.0	0/0	1	0	0
NFL TO	OTALS	2	2	3	2	5	0.0	0.0	0/0	2	0	0

Additional Statistics: Has 2 field goal blocks (11/16/17 vs. Tennessee and 9/9/18 at Cleveland).

98 VINCE WILLIAMS

- Ranks tied for sixth in the League in 2020 in TFLs (14).
- Registered 3 TFLs (single -game career-high) in both Week 1 and Week 2.

INDIVIDUAL GAME HIGHLIGHTS

- 9/14 at N.Y. Giants: Registered 5 tackles (4 solo) and 3 TFLs, 1.0 sack and 1 QB hit... the 3 TFLs equaled his single-game career high, which he set on Oct. 9, 2016 vs. New York Jets.
- **9/20 vs Denver**: Registered 7 tackles (6 solo) and 3 TFLs...the 3 TFLs equaled his single-game career high, which he set in Week 1 at the New York Giants and Oct. 9, 2016 vs. New York Jets
- **9/27 vs Houston**: Registered 2 tackles (2 solo) 2 TFLs and 1.0 sack.
- **10/11 vs Philadelphia**: Registered 2 tackles (1 solo), 1 QB hit and 1 TFL.
- **10/18 vs Cleveland**: Registered 6 tackles (3 solo) and 1 TFL.
- 10/25 at Tennessee: Led the team with 10 tackles (8 solo) and 2 TFLs...Added a 3-yard sack of QB Ryan Tannehill.
- 11/1 at Baltimore: Recovered a fumble forced by LB Bud Dupree in the first guarter...added 5 tackles (2 solo).
- **11/15 vs Cincinnati**: Registered 4 tackles (1 solo).
- **11/22 at Jacksonville**: Registered 5 tackles (4 solo).
- **12/2 vs Baltimore**: Recorded 2 tackles (1 solo) and recovered a Baltimore fumble on the Ravens' second drive of the game that gave the Steelers possession at the Baltimore 22-yard line.
- **12/7 vs Washington**: Recorded 7 tackles (3 solo).
- 12/13 at Buffalo: Reserve/COVID-19 List.
- **12/21 at Cincinnati**: Reserve/COVID-19 List.
- **12/27 vs Indianapolis**: Recorded 5 solo tackles.
- **1/10 Wildcard vs Cleveland**: Registered 7 tackles (5 solo).

WILLIAMS' GAME-BY-GAME STATISTICS

Date	Opponent	GP	GS	T	AT	TOT	Sck	Yds	Int/Yds	PD	FF	FR
9/14	at N.Y. Giants	1	1	4	1	5	1.0	7.0	0/0	0	0	0
9/20	DENVER	1	1	6	1	7	0.0	0.0	0/0	0	0	0
9/27	HOUSTON	1	1	2	0	2	1.0	8.0	0/0	0	0	0
10/11	PHILADELPHIA	1	1	1	1	2	0.0	0.0	0/0	0	0	0
10/18	CLEVELAND	1	1	3	3	6	0.0	0.0	0/0	0	0	0
10/25	at Tennessee	1	1	8	2	10	1.0	3.0	0/0	0	0	0
11/1	at Baltimore	1	1	2	3	5	0.0	0.0	0/0	0	0	1
11/8	at Dallas	1	1	6	2	8	0.0	0.0	0/0	0	0	0
11/15	CINCINNATI	1	1	1	3	4	0.0	0.0	0/0	0	0	0
11/22	at Jacksonville	1	1	4	1	5	0.0	0.0	0/0	0	0	0
12/2	BALTIMORE	1	1	1	1	2	0.0	0.0	0/0	0	0	1
12/7	WASHINGTON	1	1	3	4	7	0.0	0.0	0/0	0	0	0
12/13	at Buffalo				RESE	RVE/	COVID-	19				
12/21	at Cincinnati				RESE	RVE/	COVID-	19				
12/27	INDIANAPOLIS	1	1	5	0	5	0.0	0.0	0/0	0	0	0
1/3	at Cleveland	1	1	1	1	2	0.0	0.0	0/0	0	0	0
SEASO	N TOTALS	14	14	47	23	70	3.0	18.0	0/0	0	0	2
NFL TO	OTALS	121	69	333	146	479	20.5	135.5	2/30	5	0	6
_												
POSTS	EASON											
1/10	CLEVELAND	1	1	5	2	7	0.0	0.0	0/0	0	0	0
SEASO	N TOTALS	1	1	5	2	7	0.0	0.0	0/0	0	0	0

Additional Statistics: Recovered his first career fumble on special teams 11/8/15 vs. Oakland.

26 0.0

0/0

0 0

0.0

19 7

2

51 AVERY WILLIAMSON

NFL TOTALS

INDIVIDUAL GAME HIGHLIGHTS

- **11/15 vs Cincinnati**: Saw action in his first game as a Steeler recording 1 solo tackle.
- **12/7 vs Washington**: Lead the team with 9 tackles (6 solo) and 1 for a loss.
- **12/13 at Buffalo**: Made team-best 11 tackles and one OB hit in first start as a Steeler.
- **12/21 at Cincinnati**: Finished with 7 tackles, 4 solo.
- **12/27 vs Indianapolis**: Finished with 14 tackles (9 solo, 2 for loss), 1.0 sack and 1 QB hit...sacked QB Philip Rivers for an 8-yard loss in the third quarter.
- 1/3 at Cleveland: Finished with 8 tackles (6 solo).

WILLIAMSON'S GAME-BY-GAME STATISTICS

Date	Opponent	GP	GS	T	AT	TOT	Sck	Yds	Int/Yds	PD	FF	FR
9/14-1	1/1				N.Y.	JETS						
11/8	at Dallas				DIDI	NOT P	LAY					
11/15	CINCINNATI	1	0	1	0	1	0.0	0.0	0/0	0	0	0
11/22	at Jacksonville	1	0	0	0	0	0.0	0.0	0/0	0	0	0
12/2	BALTIMORE	1	0	2	0	2	0.0	0.0	0/0	0	0	0
12/7	WASHINGTON	1	0	6	3	9	0.0	0.0	0/0	0	0	0
12/13	at Buffalo	1	1	9	2	11	0.0	0.0	0/0	0	0	0
12/21	at Cincinnati	1	1	4	3	7	0.0	0.0	0/0	0	0	0
12/27	INDIANAPOLIS	1	1	9	5	14	1.0	8.0	0/0	0	0	0
1/3	at Cleveland	1	1	6	2	8	0.0	0.0	0/0	0	0	0
SEASO	N TOTALS	15	10	73	38	111	1.0	8.0	1/21	3	0	0
STEEL	ERS TOTALS	7	6	37	15	59	1.0	8.0	0/0	0	0	0
NFL TO	OTALS	94	85	392	215	607	15.5	103.0	4/57	17	5	3

POSTSEASO	N
------------------	---

NFI T	ΟΤΔΙ S	3	2	4	6	10	0.0	0.0	0/0	1	0	0
SEASO	ON TOTALS	1	0	0	0	0	0.0	0.0	0/0	0	0	0
1/10	CLEVELAND	1	0	0	0	0	0.0	0.0	0/0	0	0	0





95 CHRIS WORMLEY

INDIVIDUAL GAME HIGHLIGHTS

- **10/18 vs Cleveland**: Registered 1 tackle and 1 QB hit.
- 1/3 at Cleveland: Recorded 2 tackles (1, solo) and sacked Baker Mayfield for a 9-yard loss second quarter.

WORMLEY'S GAME-BY-GAME STATISTICS

Date	Opponent	GP	GS	T	AT	T01	Sck	Yds	Int/Yds	PD	FF	FR
9/14	at N.Y. Giants	1	0	0	0	0	0.0	0.0	0/0	0	0	0
9/20	DENVER	1	0	1	0	1	0.0	0.0	0/0	0	0	0
9/27	HOUSTON	1	0	0	1	1	0.0	0.0	0/0	0	0	0
10/11	PHILADELPHIA	1	0	0	0	0	0.0	0.0	0/0	0	0	0
10/18	CLEVELAND	1	0	0	1	1	0.0	0.0	0/0	0	0	0
10/25	at Tennessee	1	0	0	0	0	0.0	0.0	0/0	0	0	0
11/1-1	1/15				RESI	ERVE/	INJURE	D				
11/22	at Jacksonville	1	0	0	0	0	0.0	0.0	0/0	0	0	0
12/2	BALTIMORE	1	0	1	1	2	0.0	0.0	0/0	0	0	0
12/7	WASHINGTON	1	0	0	1	1	0.0	0.0	0/0	0	0	0
12/13	at Buffalo	1	0	0	0	0	0.0	0.0	0/0	0	0	0
12/21	at Cincinnati	1	0	0	0	0	0.0	0.0	0/0	0	0	0
12/27	INDIANAPOLIS	1	0	0	0	0	0.0	0.0	0/0	0	0	0
1/3	at Cleveland	1	0	1	1	2	1.0	9.0	0/0	0	0	0
SEASO	N TOTALS	13	0	3	5	8	1.0	9.0	0/0	0	0	0
NFL TO	OTALS	52	15	38	24	62	3.5	22.0	0/0	7	0	0
POSTS	EASON											
1/10	CLEVELAND	1	0	0	0	0	0.0	0.0	0/0	0	0	0
SEASO	N TOTALS	1	0	0	0	0	0.0	0.0	0/0	0	0	0
NFL TO	OTALS	3	1	4	1	5	0.0	0.0	0/0	0	0	0

93 DEMARCUS CHRISTMAS

POSITION — Defensive Tackle

HEIGHT – 6-3

WEIGHT - 302

COLLEGE — Florida State

BORN – July 4, 1995

HOMETOWN — Bradenton, Florida

HOW ACQUIRED – FA '20

NFL EXPERIENCE – 2nd

CAREER HIGHLIGHTS

- **PRO (0-0/0-0)**: Signed to the Steelers practice squad on November 7, 2020 ... Originally drafted by the Seattle Seahawks in the sixth round (209th overall) of the 2019 NFL Draft ... Placed on the Reserve/PUP list on August 31, 2019...Waived by the Seahawks on September 5, 2020 and was re-signed to the practice squad on September 17 ... Released on October 6 by the Seahawks.
- **COLLEGE**: Appeared in 51 games with 38 starts for Florida State ... Finished his career with 105 tackles, including 10.5 for loss with 3.5 sacks, 13 pass breakups, two fumble recoveries and one blocked kick ... Named third-team All-ACC and the team's Most Valuable Defensive Lineman in 2018.
- **PERSONAL**: Consensus four-star defensive tackle prospect in the 2014 recruiting class...was ranked the No. 8 defensive tackle in the nation and No. 15 player in Florida by Rivals (No. 101 overall) . . . rated No. 16 defensive tackle and No. 27 player in Florida by 247Sports (No. 212 overall) . . . ranked No. 17 defensive tackle and No. 37 player in Florida by ESPN (No. 212 overall) . . . Scout's eighth-ranked defensive tackle recruit . . . No. 15 in FlaVarsity100 preseason rankings...led Manatee to an 11-1 record and the Class 8A-Region 2 semifinals in 2013...collected Class 8A All-State First Team, All-Southwest Florida First Team and Bradenton Herald All-Area First Team accolades as a senior. . . American Family Insurance All-USA Second Team... born July 4, 1995. . . majored in social science.



21 SEAN DAVIS

POSITION – Safety

HEIGHT – 6-1

WEIGHT - 202

COLLEGE – Maryland

BORN — October 23, 1993

HOMETOWN — Washington, D.C.

HOW ACQUIRED – FA '20 (D2 '16)

NFL EXPERIENCE – 5th

CAREER HIGHLIGHTS

- Led the team in tackles in 2017 (90: career high) and 2018 (79).
- In 2016, received the Joe Greene Great Performance Award, given annually to the team's top rookie.
- Named to Gil Brandt's NFL All-Rookie Team in 2016.
- **PRO (49-41/4-4)**: Signed with the Steelers as a free agent on September 6, 2020... released by Washington on September 5, 2020...signed with Washington as a free agent on March 23, 2020...drafted by the Steelers in the second round (58th overall) of the 2016 NFL Draft.
- **COLLEGE**: Appeared in 50 games with 40 starts at Maryland (2012–15)...finished with 318 tackles, 10.0 TFLs, 2.5 sacks, five interceptions, seven forced fumbles and two fumble recoveries...earned 2015 honorable mention All-Big Ten honors, as he led the nation with five forced fumbles, which were the second-most in a single season in school history...in 2014, ranked fourth in the Big Ten overall and first in the Big Ten among defensive backs in tackles (115)...led the team with 102 tackles in 2013... majored in Communications.
- **PERSONAL**: Attended the Maret School (Washington, D.C.)...totaled 87 tackles, 3 forced fumbles and 3 interceptions as a senior, while rushing for 823 yards with 7 rushing TDs, to go along with 601 receiving yards with 5 receiving TDs...also returned 3 kickoffs and 2 punts for scores in his high school career...son of Sean Sr. and Lisa Davis... full name: Sean Eric Davis, Jr.

DAVIS' CAREER STATISTICS

Year Team	GP	GS	T	AT	TOT	Sacks	Yds	Int/Yds	PD	FF	FR
2016 Pittsburgh	16	9	54	15	69	1.5	10.0	1/0	5	0	1
2017 Pittsburgh	16	16	69	21	90	1.0	12.0	3/76	8	1	0
2018 Pittsburgh	15	15	58	21	79	0.0	0.0	1/27	7	0	0
2019 Pittsburgh	1	1	5	0	5	0.0	0.0	0/0	0	0	0
NFL TOTALS	48	41	186	57	243	2.5	22.0	5/103	20	1	1

Career Regular-Season Special Teams Tackles (4): 1 in '16, 2 in '17 and 1 in '18.

5 JOSHUA DOBBS

POSITION – Quarterback

HEIGHT – 6-3

WEIGHT – 216

COLLEGE – Tennessee

BORN — January 26, 1995

HOMETOWN — Alpharetta, Ga.

HOW ACQUIRED – FA '20 (D4 '17)

NFL EXPERIENCE – 3rd

CAREER HIGHLIGHTS

- **PRO (5-0/0-0)**: Signed with the Steelers as a free agent on September 6, 2020... released by Jacksonville on September 5, 2020... traded to Jacksonville in exchange for the Jaguars' fifth-round pick in the 2020 NFL Draft...drafted by the Steelers in the fourth round (135th overall) of the 2017NFL Draft.
- **COLLEGE**: Started 35-of-37 games played at Tennessee (2013-16)...finished his career with a 23-12 record, 3-0 in Bowl games, as a starting guarterback, tying for the fifthmost wins by a starting signal caller in program history...set school records for career rushing yards by a guarterback (2,160), career rushing touchdowns by a guarterback (32), single-season rushing yards by a quarterback (831 in 2016) and single-season rushing touchdowns by a quarterback (12 in 2016)...ranked fifth in Tennessee history in career passing yards (7,138) and his 9,360 yards of total offense (7,138 passing, 2,160 rushing and 62 receiving) ranked third in school annals...one of three quarterbacks in SEC history to record 15 passing touchdowns and 10 rushing scores in multiple seasons...one of four conference quarterbacks to have over 50 career passing touchdowns and 25 career rushing scores...named second-team All-SEC and earned SEC Offensive Player of the Year honors by Athlon Sports in 2016...named TaxSlayer Bowl MVP in 2015...named to the SEC Academic Honor Roll in back-to-back seasons (2014–15)...graduated with a degree in aerospace engineering...spent summer of 2015 at an internship at Pratt & Whitney, where he worked at the world leader in design, manufacture and service of aircraft engines for the United States government.
- **PERSONAL**: Attended Alpharetta HS (Alpharetta, Ga.)...earned first team All-State, first team All-County, first team All-Region, second team All-Area, first team All-Conference, Alpharetta High School Offensive MVP, and AHS Scholar Athlete honors in his senior and junior seasons...named the Georgia Rising Senior Bowl MVP with a 237-passing yard performance, and rushing for 56 yards with three total touchdowns in the game...also participated in baseball, earning first team All-Region honors...son Stephanie and Robert Dobbs...full name: Robert Joshua Dobbs.

DOBBS' CAREER STATISTICS

								Yds	/				Yd	S
Date	Team	GI	GS	Att	Cmp	Pct.	Yds	Att	TI) In	t Lg	SI	Ls	t Rtg
2017	Steelers	0	0	0	0	0.0	0	0.0	0	0	0	0	0	0.0
2018	Steelers	5	0	12	6	50.0	43	3.6	0	1	22	0	0	24.0
2019	Steelers	0	0	0	0	0.0	0	0.0	0	0	0	0	0	0.0
	Jaguars	0	0	0	0	0.0	0	0.0	0	0	0	0	0	0.0
NFL TO	OTALS	5	0	12	6	50.0	43	3.6	0	1	22	0	0	24.0

DOBBS' CAREER RUSHING TOTALS

Year	Team	Att	Yds	Avg	Lg	TD
2018	Pittsburgh	4	11	2.8	10	0
NFL TOTALS		4	11	2.8	10	0

/Steelers

@@Steelers

@Steelers



45 JAYRONE ELLIOTT

POSITION – Linebacker

HEIGHT - 6-3

WEIGHT - 240

COLLEGE - Toledo

BORN — November 11, 1991

HOMETOWN — Cleveland, Ohio

HOW ACQUIRED – FA '20

NFL EXPERIENCE – 5th

CAREER HIGHLIGHTS

- **PRO (44-0/4-0)**: Signed with the Green Bay Packers as an undrafted free agent on May 12, 2014...one of two undrafted players to make the Packers opening day roster... recorded 57 tackles, 48 solo stops, 4 sacks, 2 passes defended, one interception, one forced fumble and one fumble recovery in his three-year career with Green Bay... traded to the Dallas Cowboys on Sept. 3, 2017, for a 2018 conditional seventh-round draft pick...waived by the Cowboys on Sept. 19, 2017...signed a reserve/future contract with the New Orleans Saints on Jan. 23, 2018 but was released on Sept. 1, 2018... signed with the Miami Dolphins on Apr. 9, 2019 and was released on July 24, 2019... signed with the Pittsburgh Steelers on September 6, 2020...released by the Steelers on September 5, 2020...signed with the Steelers on August 27, 2020...released by the Steelers on November 16, 2019...promoted to the Steelers' 53-man roster on November 14, 2019...released by the Steelers on October 31, 2019...signed with the Steelers on October 23, 2019...released by the Steelers on October 11, 2019...signed with the Steelers on September 10, 2019...released by the Steelers on August 31, 2019...signed with the Steelers on Aug. 22, 2019.
- **COLLEGE**: Played in 47 career games...collected 124 tackles, including 70 solo stops, 22.5 tackles for loss and 16 sacks...added 5 pass breakups, 6 forced fumbles, an interception and a 68-yard fumble return for touchdown...recorded 70 tackles, 14 for loss, 9 sacks and 5 forced fumbles as a senior in 2013.
- **PERSONAL**: Played at Glenville HS (Cleveland, Ohio)...son of Jessie Wilson and Carla Elliott...born on November 11, 1991.

ELLIOTT'S CAREER STATISTICS

Year	Team	GP	GS	T	ΑT	TOT	Sacks	Yds	Int/Yds	PD	FF	FR
2014	Green Bay	13	0	14	1	15	0.0	0.0	0/0	0	0	0
2015	Green Bay	14	0	21	3	24	3.0	24.0	1/2	2	1	1
2016	Green Bay	11	0	14	5	19	1.0	8.0	0/0	0	0	0
2017	Dallas	1	0	0	0	0	0.0	0.0	0/0	0	0	0
2019	Pittsburgh	5	0	4	0	4	0.0	0.0	0/0	0	0	0
NFL 1	TOTALS	44	0	53	9	62	4.0	32.0	1/2	2	1	1

Career Regular-Season Special Teams Tackles (29): 12 in '14, 7 in '15, 7 in '16 and 3 in '19.

65 JERALD HAWKINS

POSITION — Offensive Tackle

HEIGHT - 6-6

WEIGHT - 305

COLLEGE - LSU

BORN — October 15, 1993

HOMETOWN – Baldwin, La.

HOW ACQUIRED – FA '20 (D4 '16)

NFL EXPERIENCE — 5th year

CAREER HIGHLIGHTS

- **PRO (6-1/0-0)**: ... Signed off of the Houston Texans' practice squad by the Steelers on September 16 ... Signed by the Houston Texans in August 10,2020 and was released on September 5 before being added to the practice squad ... Spent the 2019 season with the Tampa Bay Buccaneers after being traded by the Steelers on August 31,2019, for a 2021 sixth round draft pick ... Placed on the Steelers' Reserve/Injured List due to a shoulder injury on August 28, 2016...originally drafted by the Steelers in the fourth round (123rd overall) of the 2016 NFL Draft..
- **COLLEGE**: Started all 37 games played at LSU (25 at right tackle and 12 at left tackle), from 2013–15...in 2015, was a key member of the offensive line that paved the way for the SEC leading rushing offense (256.8 yards per game), and for LSU to generate a school bowl record 638 yards of total offense...in 2014, helped pave the way for 1,000-yard rusher Leonard Fournette, and totaled 43 knockdowns on the season... won the right tackle job during fall camp in 2013, as he went on to start 13 games during the season...majored in sports administration.
- **PERSONAL**: Attended West St. Marty HS (Baldwin, La.) . . . helped West St. Mary reach the postseason for the first time in several years, finishing with a 6–5 record in 2011... didn't allow a sack as a senior in 2011 as he recorded over 20 pancake blocks...on defense as a senior, recorded 70 total tackles, 35.0 TFLs, six forced fumbles, one safety and one fumble recovery...earned 2011 LSWA 2A All-State Honorable Mention honors for his play on both offense and defense . . . also participated in basketball, baseball and track and field throughout his high school career...won the Louisiana 2A state title in the shot put in 2011 with a toss of 52-9 1/2...son of Theresa and the late Warren Hawkins...Full name: Jerald Lee Hawkins.

HAWKINS' CAREER NFL TOTALS

Year	Team	GP	GS	
2017	Pittsburgh	5	1	
2019	Tampa Bay	1	0	
NFL TO	OTALS	6	1	





88 CHARLES JONES

POSITION — Tight End

HEIGHT - 6-4

WEIGHT – 255

COLLEGE – Tulane

BORN – August 5, 1996

HOMETOWN — New Orleans, La.

HOW ACQUIRED – FA '20

NFL EXPERIENCE – 2nd

CAREER HIGHLIGHTS

- **PRO (0-0/0-0)**: Signed to the Steelers practice squad on November 17, 2020 ... A member of the Buffalo Bills' practice squad briefly in 2020 ... Waived by the Jaguars on September 1, 2020 ... Originally signed with the Jacksonville Jaguars as an undrafted free agent in 2019 ... Waived by the Jaguars on August 31, 2019 but signed to the practice squad the next day ... Promoted to the active roster on November 18 and played in four games ... Recorded one reception for five yards in 2019.
- **COLLEGE**: A three-year letterman for the Green Wave ... Played in 40 games with 22 starts ... Had 51 career receptions for 407 yards with eight touchdowns.
- **PERSONAL**: Three-year letterman at St. Augustine High...Rated a two-star recruit by Rivals.com and ESPN.com...Received a 67 Scout Grade, ranked the No. 55 tight end nationally and listed as the No. 67 recruit in the state by ESPN...Helped lead the Purple Knights to a combined 26-10 overall record with three trips to the state playoffs, a District 10-4A title as a sophomore and a District 9-5A championship as a senior...Hauled in 37 passes for 602 yards and seven touchdowns in final prep season...Also lettered twice in basketball...Off the field, was a member of the Technology Student Association ... Majored in Marketing.

JONES' REGULAR-SEASON STATISTICS

						-		
Year	Team	GP	GS	No	Yds	Avg	Lg	TD
2019	Jacksonville	4	0	1	5	5.0	5	0
NFI T	OTALS	4	0	1	5	5.0	5	0

14 RAY-RAY MCCLOUD

POSITION — Wide Receiver

HEIGHT – 5-9

WEIGHT – 190

COLLEGE — Clemson

BORN – August 18, 1996

HOMETOWN – Tampa, FL

HOW ACQUIRED – FA '20

NFL EXPERIENCE – 2nd

CAREER HIGHLIGHTS

- **PRO (17-1/0-0)**: Played in six games for the Carolina Panthers in 2019 where he returned eight kickoffs for 174 yards and 10 punts for 82 yards...as a rookie in 2018, he played in 10 games with the Buffalo Bills and caught five passes for 36 yards...released by the Bills on July 28, 2020...signed to a Reserve/Future contract with the Bills on January 6, 2020...:signed to the Bills' practice squad on October 17, 2019...released by the Panthers on October 16, 2019...signed with the Panthers off waivers from the Bills on September 1, 2019...released by the Bills on August 31, 2019...signed a four-year contract with the Bills on May 11, 2018... drafted by the Bills in the sixth round of the 2018 NFL Draft.
- **COLLEGE**: Played for three seasons at Clemson (2015–17)...Second Team All-American punt returner in 2017 (Pro Football Focus).
- **PERSONAL**: Played at Sickles HS (Tampa, Ohio)...son of Raymond Jr. and Lisa McCloud...oldest of five siblings, two brothers and two sisters...majored in Sociology at Clemson...first name is Raymond, but goes by Ray-Ray...born on October 15, 1995.

MCCLOUD'S CAREER STATISTICS

			RECEIVING						RUS	SHING	j		
Year	Team	GP	GS	No	Yds	Avg	Lg	TD	No	Yds	Avg	Lg	TD
2018	Buffalo	10	1	5	36	7.2	16	0	2	4	2.0	7	0
2019	Carolina	6	0	0	0	0.0	0	0	0	0	0.0	0	0
NFL T	OTALS	16	1	5	36	7.2	16	0	2	4	2.0	7	0

		KICK	OFF I	RETUF	RNS		PUI	NT RI	ETURN	IS		
Year	Team	No	Yds	Avg	Lg	TD	No	FC	Yds	Avg	Lg	TD
2018	Buffalo	1	18	18.0	18	0	4	2	20	5.0	13	0
2019	Carolina	8	174	21.8	31	0	10	7	82	8.2	39	0
NFL T	OTALS	9	192	21.1	31	0	14	9	102	7.3	39	0







29 WENDELL SMALLWOOD

POSITION — Running Back

HEIGHT - 5-10

WEIGHT - 208

COLLEGE — West Virginia

BORN — January 20, 1994

HOMETOWN – Wilmington, DE

HOW ACQUIRED – FA '20

NFL EXPERIENCE – 4th

CAREER HIGHLIGHTS

- **PRO (37-12/2-1)**: Drafted by the Philadelphia Eagles in the fifth round of the 2016 NFL Draft...signed a four-year contract with the Eagles on May 9, 2016...placed on Injured Reserve (knee) on December 12, 2016...acquired off waivers by the Washington Redskins from the Eagles on September 1, 2019...signed by the Pittsburgh Steelers on July 28, 2020.
- **COLLEGE**: Appeared in 38 games (22 starts) and finished his three-year college career with 425 carries for 2,462 yards (5.8 avg.) and 12 TDs...ended his West Virginia career ranked 9th all-time on the school's rushing list...compiled 68 career receptions for 618 yards (9.1 avg.), finishing 5th all-time among RBs in school history in both receptions and receiving yards...in 2015, led the Big 12 in rushing yards with the fourth-highest single-season total in school history (1,519)...named second-team All-Big 12 by the Associated Press.
- **PERSONAL**: Born in Wilmington, DE...attended Red Lion Christian Academy in Delaware then transferred to Eastern Christian Academy in Maryland...rated a three-star recruit and the 18th-best player in the state of Maryland.

SMALLWOOD'S REGULAR-SEASON STATISTICS

		RECEIVING						RUSHING					
Year	Team	GP	GS	No	Yds	Avg	Lg	TD	No	Yds	Avg	Lg	TD
2016	Philadelphia	13	3	6	55	9.2	18	0	77	312	4.1	19	1
2017	Philadelphia	8	3	13	103	7.9	24	0	47	174	3.7	26	1
2018	Philadelphia	16	6	28	230	8.2	36	2	87	364	4.2	15	3
2019	Washington	15	0	9	64	7.1	18	0	22	81	3.7	17	0
NFL T	OTALS	37	12	56	452	8.1	36	2	223	931	4.0	26	5

SMALLWOOD'S POST-SEASON STATISTICS

				REC	CEIVIN	G			RUS	SHING	j		
Year	Team	GP	GS	No	Yds	Avg	Lg	TD	No	Yds	Avg	Lg	TD
2018	Philadelphia	2	1	3	26	8.7	22	0	18	53	2.9	10	0
NFL T	OTALS	2	1	3	26	8.7	22	0	18	53	2.9	10	0

62 BRANDON WALTON

POSITION — Offensive Tackle

HEIGHT -6-5

WEIGHT - 300

COLLEGE — Florida Atlantic

BORN — March 18, 1998

HOMETOWN — Largo, Florida

HOW ACQUIRED – FA '20

NFL EXPERIENCE - Rookie

CAREER HIGHLIGHTS

- **PRO (0-0/0-0)**: Originally entered the NFL as an undrafted free agent with the Buffalo Bills...signed to the Steelers' practice squad Sept. 19, 2020.
- **COLLEGE**: Earned the Spring Offensive Lineman "Top Guy" Award...honored as a 2019 C-USA Preseason Second Team Offense selection by Athlon Sports Magazine...first Team preseason All-Conference selection by Phil Steele's Magazine... named spring co-MVP of the offensive line room in 2018...preseason C-USA third team Athlon honoree... Drew starts at both Oklahoma and in the home season opener versus Air Force... drew his first collegiate start in the season opener versus Navy in 2017 as a sophomore.
- **PERSONAL**: Played for Chris Miller at Seminole High School...Blue/Grey All-American invitee following his senior campaign...on the defensive side of the ball, primarily as a junior, he recorded 19 total tackles...earned all-county honors as both a junior and as a senior...named PCAC Lineman of the Year in both 2014 and 2015...earned a spot on the All-Tampa Bay Team and was All-BCP (Big County Preps)...three-star athlete by multiple scouting services...communication major...son of Dawn Lewis.

15 CODY WHITE

POSITION — Wide Receiver

HEIGHT -6-3

WEIGHT - 215

COLLEGE — Michigan State

BORN — November 28, 1998

HOMETOWN — Novi, Michigan

HOW ACQUIRED – FA '20

NFL EXPERIENCE — Rookie

CAREER HIGHLIGHTS

- **PRO (0-0/0-0)**: Originally entered the NFL as an undrafted free agent with the Kansas City Chiefs...signed to the Steelers' practice squad Sept. 24, 2020.
- **COLLEGE**: Three-year letterwinner played in 35 career games, including 26 starts... finished his career ranked seventh in MSU history with 143 receptions, 12th with 1,967 receiving yards and tied for 16th with 12 TD catches...his 4.1 receptions per game rank seventh in MSU history...compiled 2,115 all-purpose yards (1,967 receiving; 85 punt return; 63 rushing)...had five career 100-yard receiving outings... As a junior in 2019, earned honorable mention All-Big Ten by both coaches and media, led the Spartans and ranked fourth in the Big Ten with 66 catches (5.1 pg)...his 66 catches tied for the seventh most in an MSU single-season...also ranked first on the team and sixth in the Big Ten in receiving (922 yards; 70.9 ypg)...his 922 receiving yards ranked 13th most in a Spartan single-season...had a career-high six touchdown catches ... earned team awards for most improved player on offense (Tommy Love Award) and outstanding Detroit-area player (Danziger Award).
- **PERSONAL**: Winner of the Michigan Mr. Football Award played a multitude of positions for Coach Mike Zdebski at Walled Lake Western, including wide receiver, quarterback, running back, safety, cornerback, punter, placekicker and return specialist ...selected to the Detroit Free Press and Detroit News All-State Dream Teams ...son of Sheldon and Amy White...born Nov. 28, 1998...plans to major in business...his father, Sheldon, is the executive director of player personnel and recruiting for the Spartans and previously worked 19 seasons in the front office with the Detroit Lions; he played defensive back in the NFL for six seasons (1988-93).











51 AVERY WILLIAMSON

POSITION – Linebacker

HEIGHT – 6-1

WEIGHT - 246

COLLEGE – Kentucky

BORN – March 9, 1992

HOMETOWN – Milan, Tennessee

HOW ACQUIRED — TR '20 (NYJ) **NFL EXPERIENCE** – 7th

CAREER HIGHLIGHTS

- **PRO (86-81/7-6)**: Traded to the Steelers on Nov. 2, 2020 with a 2022 seventh-round NFL Draft pick for a 2022 fifth-round pick from the New York Jets ... played in seven games for the Jets in 2020 with six starts and had 59 tackles, 3 pass defenses and 1 interception ... missed 2019 with a knee injury sustained in the preseason ... signed with the Jets in 2018 as an unrestricted free agent ... led the Jets with 159 tackles and added 3.0 sacks, an interception, 7 passes defensed, two forced fumbles and a fumble recovery ... one of just eight players in the league to finish the 2018 season with multiple sacks, forced fumbles, passes defensed, tackles for loss and quarterback hits while producing at least 100 total tackles ... one of just 12 players int he league with at least 450 tackles and at least 10.0 sacks since entering the league in 2014 ... played in 63 games and started 59 for the Tennessee Titans from 2014–17 ... compiled 518 tackles, 11.5 sacks, six passes defensed, two interceptions, three forced fumbles and two fumble recoveries in his four seasons with the Titans ... drafted in the fifth round (pick 151) by Tennessee in 2014.
- **COLLEGE**: In a four-year career at Kentucky, Williamson played in 49 games with 21 starts ... he finished his career with 296 total tackles, including double-digit tackles in 12 career contests ... after primarily serving on special teams his first two years, he went over the 100-tackle mark as a junior and senior ... recorded 102 total tackles during his senior campaign, which ranked fourth in the SEC ... was named a team captain in 2013, a member of the All-SEC second team and listed on the SEC Community Service Team ... in 2012, finished first on the team, second in the SEC and seventh nationally with 135 total tackles...
- **PERSONAL**: Played at Milan HS (Milan, Tennessee)... a first-team Class AAA All-State linebacker by the Tennessee Sports Writers Association ... led his high school to consecutive state championship finals with identical 14-1 records as a junior and senior ... named the West Tennessee Football Player of the Year by the Jackson Sun his senior year ... awarded Outstanding Senior of his graduating high school class, recognizing academics, character and athletics ... son of Henry and Jacinca Williamson ...born on March 9, 1992 in Cleveland Ohio ... graduated with a degree in integrated strategic communications in 2014 from the University of Kentucky.

WILLIAMSON'S CAREER STATISTICS

Year Team	GP	GS	T	AT	TOT	Sacks	Yds	Int/Yds	PD	FF	FR
2014 Tennessee	16	12	51	27	78	3.0	19.5	0/0	4	0	2
2015 Tennessee	15	15	79	58	137	3.5	28.5	1/0	1	0	0
2016 Tennessee	16	16	76	73	149	2.0	14.0	1/0	1	1	0
2017 Tennessee	16	16	70	55	125	3.0	12.0	0/0	2	2	0
2018 N.Y. Jets	16	16	105	54	159	3.0	21.0	1/36	7	2	1
2019 N.Y. Jets				injur	ed rese	rved					
2020 N.Y. Jets	7	6	36	23	59	0.0	0	1/21	3	0	0
NFL TOTALS	86	81	417	290	707	14.5	95.0	4/57	18	5	3

Career Regular-Season Special Teams Tackles (7): 7 in '14

16 MATTHEW WRIGHT

POSITION — Kicker

HEIGHT - 6-0

WEIGHT – 179

COLLEGE - UCF

BORN – March 22, 1996

HOMETOWN — Lancaster, Pennsylvania

HOW ACQUIRED – FA '20

NFL EXPERIENCE – 1st

CAREER HIGHLIGHTS

- PRO (1-0/0-0): Has played in one NFL game ... made a 37-yard field goal and connected on each of his two point-after attempts in Week 13 vs. Washington ... elevated to the Steelers Active/Inactive roster on December 26 ... elevated to the Steelers Active/ Inactive roster on December 7 ... signed to Pittsburgh's practice squad on November 30, 2020 ... signed with the Steelers as an undrafted free agent on April 27, 2019.
- **COLLEGE**: Record holder for most points in a career with 375 and most field goals made with 55 at UCF ... set program record with 212 PATs, including a record 153 in a row ... played and started all 13 games as the placekicker and the kickoff specialist his red-shirt senior year ... named to American Athletic Conference second team ... with 13 field goals and 80 extra points his red-shirt junior year, 119 points scored set a new program record for points kicking in a season and marked the second-most points scored in a season, trailing only Kevin Smith's 180 in 2007 ... played in all 13 games as a placekicker his red-shirt sophomore year ... completed his red-shirt freshman campaign by going 13-for-17 with a 76.5 percentage ... red-shirted his freshman year.
- **PERSONAL**: Attended Lampeter-Strasburgh High School (Lancaster, Pa.) ... converted 9-of-11 field-goal attempts as a senior, with a long of 42 ... missed only four of 126 extra-point attempts in high school ... Lancaster Newspapers Fall All-Star in soccer ... full name: Matthew Wright.

WRIGHT'S CAREER STATISTICS

Year Team	FG	FGA	Pct.	Lg	Blk	ΧP	XPA	Pct.	Blk	Pts
2020 Pittsburgh	1	1	1.000	37	0	2	2	1.000	0	5
NFL TOTALS	1	1	1.000	37	0	2	2	1.000	0	5

INDIVIDUAL GAME HIGHLIGHTS

12/7 vs Washington: Made his NFL debut, converting 1 field goal for 37 yards and point of his extra point attempts.

WRIGHT'S GAME-BY-GAME STATISTICS (SCORING)

Date	Opponent	G	FG	FGA	Pct.	Lg	Blk	XP	XPA	Pct.	Blk	Pts
9/14-12/2					NOT ON ROSTER							
12/7	WASHINGTON	1	1	1	100.0	37	0	2	2	100.0	0	5
12/3	at Buffalo				PRACT	ICE S	QUAD					
SEASO	N TOTALS	1	1	1	100.0	37	0	2	2	100.0	0	5

WRIGHT'S GAME-BY-GAME STATISTICS (FIELD GOALS)

, , , , , , , , , , , , , , , , , , , ,								
Date Opponent	1-19 (%)	20-29 (%)	30-39 (%)	40-49 (%)	50+ (%)			
9/14-12/2			NOT ON ROST					
12/7 WASHINGTON	0-0 (-)	0-0 (-)	1-1 (100.0)	0-0 (-)	0-0 (-)			
12/13 at Buffalo			PRACTICE SQ	UAD				
SEASON TOTALS	0-0 (-)	0-0 (-)	1-1 (100.0)	0-0 (-)	0-0 (-)			



2020 Final Regular-Season

Statistics

- **♦** Statistics (Offense/Def./Spec. Teams)
- **♦ Starting Lineups, Player Participation**
- Individual Highs
- → Drive Engineering, Scoring Drives
- → Third/Fourth Down Conversions





2020 REGULAR-SEASON STATISTICS

Won 12, Lost 4			
9/14/2020	W	26 - 16	at New York Giants
9/20/2020	W	26 - 21	Denver Broncos
9/27/2020	W	28 - 21	Houston Texans
10/11/2020	W	38 - 29	Philadelphia Eagles
10/18/2020	W	38 - 7	Cleveland Browns
10/25/2020	W	27 - 24	at Tennessee Titans
11/1/2020	W	28 - 24	at Baltimore Ravens
11/8/2020	W	24 - 19	at Dallas Cowboys
11/15/2020	W	36 - 10	Cincinnati Bengals
11/22/2020	W	27 - 3	at Jacksonville Jaguars
12/2/2020	W	19 - 14	Baltimore Ravens
12/7/2020	L	17 - 23	Washington Football Team
12/13/2020	L	15 - 26	at Buffalo Bills
12/21/2020	L	17 - 27	at Cincinnati Bengals
12/27/2020	W	28 - 24	Indianapolis Colts
1/3/2021	L	22 - 24	at Cleveland Browns

	Pittsburgh	Opponent
Total First Downs	322	281
Rushing	81	94
Passing	206	163
Penalty	35	24
3rd Down: Made/Att	97/230	83/222
3rd Down Pct.	42.2%	37.4%
4th Down: Made/Att	10/19	5/20
4th Down Pct.	52.6%	25.0%
Possession Avg.	30:49	29:11
Total Net Yards	5354	4893
Avg. Per Game	334.6	305.8
Total Plays	1043	996
Avg. Per Play	5.1	4.9
Net Yards Rushing	1351	1783
Avg. Per Game	84.4	111.4
Total Rushes	373	414
Net Yards Passing	4003	3110
Avg. Per Game	250.2	194.4
Sacked/Yards Lost	14/126	56/384
Gross Yards	4129	3494
Attempts/Completions	656/428	526/298
Completion Pct.	65.2%	56.7%
Had Intercepted	11	18
Punts/Average	77/45.1	81/45.7
Net Punting Avg.	39.6	41
Penalties/Yards	81/691	103/980
Fumbles/Ball Lost	22/7	18/9
Touchdowns	50	36
Rushing	12	13
Passing	35	22
Returns	3	1

Score By Periods	Q1	Q2	Q3	Q4	OT.	Pts	
Team	62	154	68	132	0	416	
Opponents	54	115	66	77	0	312	

Scoring	TD	Ru	Pa	Rt	PAT	FG	2Pt	Pts
C.Boswell	0	0	0	0	34/38	19/20	0	91
C.Claypool	11	2	9	0	0/0	0/0	0	66
J.Smith-Schuster	9	0	9	0	0/0	0/0	1	56
D.Johnson	7	0	7	0	0/0	0/0	0	42
J.Conner	6	6	0	0	0/0	0/0	0	36
E.Ebron	5	0	5	0	0/0	0/0	1	32
J.Washington	5	0	5	0	0/0	0/0	0	30
B.Snell	4	4	0	0	0/0	0/0	0	24
M.Wright	0	0	0	0	7/7	4/4	0	19
R.Spillane	1	0	0	1	0/0	0/0	0	6
M.Fitzpatrick	1	0	0	1	0/0	0/0	0	6
J.Haden	1	0	0	1	0/0	0/0	0	6
D.Watt	0	0	0	0	0/0	0/0	0	2
Team	50	12	35	3	41/45	23/24	2	416
Opponents	36	13	22	1	32/33	20/24	2	312

2-Pt. Conversions: Team 2/5, Opponents: 2/3

Sacks: T.Watt 15.0, S.Tuitt 11.0, B.Dupree 8.0, C.Heyward 4.0, M.Hilton 3.0, V.Williams 3.0, T.Alualu 2.0, A.Highsmith 2.0, R.Spillane 2.0, T.Edmunds 1.0, C.Wormley 1.0, A.Williamson 1.0, J.Elliott 1.0, D.Bush 1.0, C.Sutton 1.0 Team: 56.0, Opponents: 14.0

Rushing	No.	Yds	Avg	Long	TD	
J.Conner	169	721	4.3	59	6	
B.Snell	111	368	3.3	30	4	
A.McFarland	33	113	3.4	20	0	
R.McCloud	4	65	16.3	58	0	
J.Samuels	9	28	3.1	6	0	
J.Dobbs	2	20	10.0	13	0	
C.Claypool	10	16	1.6	8	2	
D.Johnson	3	15	5.0	9	0	
B.Roethlisberger	25	11	0.4	11	0	
M.Rudolph	7	-6	-0.9	1	0	
Team	373	1351	3.6	59	12	
Opponents	414	1783	4.3	74t	13	
Receiving	No.	Yds	Avg	Long	TD	
J.Smith-Schuster	97	831	8.6	31t	9	
D.Johnson	88	923	10.5	47	7	
C.Claypool	62	873	14.1	84t	9	
E.Ebron	56	558	10.0	27	5	
J.Conner	35	215	6.1	18	0	
J.Washington	30	392	13.1	50t	5	
R.McCloud	20	77	3.9	13	0	
V.McDonald	15	99	6.6	15	0	
B.Snell	10	61	6.1	14	0	
J.Samuels	9	46	5.1	12	0	
A.McFarland		54	9.0	17	0	
	6	54	7.0	17		
K.Rader	0	0	0.0	0	0	
K.Rader J.Hawkins						
	0	0	0.0	0	0	



D.Colquitt

Opponents

Team

2020 REGULAR-SEASON STATISTICS

Interceptions	No.	Yds	Avg	Lon	g TD				
M.Fitzpatrick	4	77	19.3	37	1				
M.Hilton	3	5	1.7	8	0				
J.Haden	2	38	19.0	24	1				
T.Edmunds	2	11	5.5	7	0				
S.Nelson	2	3	1.5	3	0				
R.Spillane	1	33	33.0	33t	1				
A.Highsmith	1	2	2.0	2	0				
C.Heyward	1	0	0.0	0	0				
T.Watt	1	0	0.0	0	0				
C.Sutton	1	0	0.0	0	0				
Team	18	169	9.4	37	3				
Opponents	11	221	20.1	53	1				
Punting	No	Yds	Avg	Net	ТВ	In	Lg	В	
J.Berry	57	2609	45.8	40.5	3	23	62	0	

37.1

39.6

41.0

59

62 0

67 0

29

24

43.1

3470 45.1

3701 45.7

77

81

Punt Returns	Ret	FC	Yds	Avg	Long	TD
R.McCloud	29	19	298	10.3	57	0
D.Johnson	8	2	58	7.3	18	0
J.Haden	0	1	0	0.0	0	0
Team	37	22	356	9.6	57	0
Opponents	32	27	320	10.0	73	0
Kickoff Returns	No.	Yds	Avg	Long	TD	
R.McCloud	28	646	23.1	49	0	
D.Johnson	1	24	24.0	24	0	
Team	29	670	23.1	49	0	
Opponents	41	908	22.1	64	0	
Field Goals	1-19	20-29	30-39	40-49	50+	
C.Boswell	0/0	5/5	6/6	7/8	1/1	
M.Wright	0/0	1/ 1	1/1	2/2	0/0	
Team	0/0	6/6	7/7	9/10	1/1	
Opponents	0/0	5/5	6/6	7/8	2/5	

Fumbles Lost: B.Roethlisberger 1, E.Ebron 1, J.Smith-Schuster 1, R.McCloud 1, D.Johnson 1, B.Snell 1, C.Claypool 1 Total: 7

Opponent Fumble Recoveries: M.Hilton 2, V.Williams 2, S.Nelson 1, C.Sutton 1, R.Spillane 1, M.Fitzpatrick 1, B.Snell 1 Total: 9

Passing	Att	Cmp	Yds	Cmp%	Yds/Att	TD	TD%	Int	Int%	Long	Sack	Lost	Rating
B.Roethlisberger	608	399	3803	65.6%	6.2	33	5.4%	10	1.6%	84t	13/	118	94.1
M.Rudolph	43	25	324	58.1%	7.5	2	4.7%	1	2.3%	47	1/	8	87.8
J.Dobbs	5	4	2	80.0%	0.4	0	0.0%	0	0.0%	3	0/	0	79.2
Team	656	428	4129	65.2%	6.3	35	5.3%	11	1.7%	84t	14/	126	93.5
Opponents	526	298	3494	56.7%	6.6	22	4.2%	18	3.4%	73t	56/	384	76.7



2020 REGULAR-SEASON STATISTICS

												Spe	cial Te	ams			Miso	ellan	eous		Rush	/Pass S	plits			
Player	Tkl	Ast		Sack	Sk Yds	TFL	QH	Int	PD	FF	FR	Tkl	Ast	FF	FR	BL	Tkl	Ast	FF	FR	TKLr		ASTr	ASTp	TFLr	TFL
Minkah Fitzpatrick	60	19	79	-	-	1	-	4	11	1	1	-	-	-	-	-	-	-	-	-	33	27	11	8	1	-
Vince Williams	47	22	69	3	18	14	4	-	-	-	2	-	-	-	-	-	-	-	-	-	28	19	17	5	9	5
Terrell Edmunds	46	22	68	1	11	1	1	2	8	-	-	-	-	-	-	-	-	-	-	-	17	29	16	6	-	1
Cameron Heyward	30	24	54	4	28.5	7	18	1	3	-	-	-	-	-	-	-	-	-	-	-	25	5	20	4	4	3
T.J. Watt	43	10	53	15	112.5	23	41	1	7	2	-	-	-	-	-	-	-	-	-	-	27	16	8	2	10	13
Joe Haden	44	8	52	-	-	2	-	2	12	-	-	-	-	-	-	-	-	-	-	-	14	30	4	4	1	1
Avery Williamson	37	15	52	1	8	3	2	-	-	-	-	-	-	-	-	-	-	-	-	-	20	17	13	2	1	2
Mike Hilton	41	9	50	3	25	8	5	3	7	1	2	1	-	-	-	-	-	-	-	-	18	23	5	4	2	6
Steven Nelson	43	5	48	-	-	2	-	2	9	-	1	-	-	-	-	-	-	-	-	-	11	32	1	4	-	2
Stephon Tuitt	33	12	45	11	63.5	10	25	-	3	2	-	-	-	-	-	-	-	-	-	-	22	11	10	2	2	8
Robert Spillane	37	6	43	2	15	4	3	1	4	-	1	2	-	-	-	-	-	-	-	-	23	14	4	2	1	3
Alex Highsmith	26	16	42	2	16	5	6	1	1	-	-	4	2	-	-	-	-	-	-	-	17	9	15	1	3	2
Tyson Alualu	18	21	39	2	18	4	5	-	5	1	-	-	-	-	-	-	-	-	-	-	15	3	19	2	3	1
Bud Dupree	23	8	31	8	46	8	15	-	2	2	-	-	-	-	-	-	-	-	-	-	14	9	4	4	4	4
Cameron Sutton	26	3	29	1	-	1	-	1	8	3	1	1	-	-	-	-	-	-	-	-	1	25	1	2	-	1
Devin Bush	16	10	26	1	6.5	-	2	-	3	-	-	-	_	-	-	-	_	-	_	-	9	7	5	5	_	_
Marcus Allen	14	10	24	-	_	2	2	-	-	-	-	5	1	-	-	-	-	-	-	-	10	4	8	2	1	1
Isaiah Buggs	7	4	11	-	_	-	1	-	-	-	-	-	-	-	-	_	-	-	-	-	7	-	4	-	-	-
Sean Davis	9	1	10	-	_	-	-	-	1	-	-	2	-	-	1	-	-	-	-	-	4	5	1	-	-	-
Justin Layne	7	3	10	-	_	-	-	_	_	_	-	6	6	-	-	-	-	-	-	-	1	6	-	3	-	-
Chris Wormley	3	5	8	1	9	1	3	_	_	_	-	-	-	-	-	-	-	-	-	-	2	1	5	-	_	1
Olasunkanmi Adeniy		3	7	_	-	1	_	_	_	_	_	7	1	1	-	-	_	_	_	_	3	1	3	_	1	-
Carlos Davis	4	2	6	_	_	1	_	_	_	_	_	-	-	-	-	-	-	-	_	-	3	1	2	-	-	1
Jayrone Elliott	3	1	4	1	7	2	1	_	_	_	-	2	1	-	-	-	-	-	-	-	2	1	1	-	1	1
Henry Mondeaux	2	2	4	_	_	1	2	_	-	_	_	1	-	_	_	_	_	_	_	_	2	-	2	_	1	-
Ulysees Gilbert	2	0	2	_	_	_	_	_	_	_	_	1	2	_	_	_	_	_	_	_	1	1	-	_	-	_
Antoine Brooks	1	1	2	_	_	_	_	_	_	_	_	-	-	-	-	-	_	_	_	_	-	1	-	1	-	-
James Pierre	1	0	1	_	_	1	_	_	_	_	_	6	3	_	_	_	_	_	_	_	_	1	_	_	_	1
Derek Watt	1	0	1	_	_	1	_	_	_	_	_	4	3	_	_	_	_	_	_	_	_		_	_	_	_
Ray-Ray McCloud	1	0	1	_	_	<u> </u>	_	_	_	_	_			_	_	_	_	_	_	_	_	_	_	_	_	_
Jordan Dangerfield	0	0	0	_	_	_	_	_	_	_	_	9	1	_	_	_	_	_	_	_	_	_	_	_	_	_
Benny Snell	0	0	0	_	_	_	_	_	_	_	_	3	2	_	1	_	1	_	_	1	_	_	_	_	_	_
Chase Claypool	0	0	0	_	_	_	_	_	_	_	_	2	4	_		_		_	_	1	_	_	_	_	_	_
Kevin Rader	0	0	0	_	_	_	_	_	_	_	_	2	1	_	_	_	_	_	_		_	-	_	_	_	_
Cassius Marsh	0	0	0	_	_	_	_	_	_	_	_	2	-	_	_	_	_	_	_	_	_	_	_	_	_	_
Kameron Canaday	0	0	0	_	_	_	_	_	_	_	_	1	1	_	_	_	_	_	_	_	_	_	_	_	_	_
Jaylen Samuels	0	0	0	-	-	_	_	_	_	_	_	1	-	_	_	_	1	_	_	_	_	_	-	_	-	_
Matt Feiler	0	0	0	_	_	_	_	_	_	_	_	_	_	_	_	_	3	_	_	_	_	_	_	_	_	_
Diontae Johnson	0	0	0	_	_	_	_	_	_	_	_	_	-	_	_	_	2	_	_	2	_	-	_	-	_	_
James Conner	0	0	0	_	_	_	_	_	_	_	_	_	_	_	_	_	1	1	_	2	_	_	_	_	_	_
James Washington	0	0	0	_	_	_	_	_	_	_	_	_				_	1		_		_	_	_		_	_
J.C. Hassenauer	0	0	0	_	-	_	_	-	-	_	_	-				_	1	-			_	_		-		
Ben Roethlisberger		0	0	_	-	_	_	_	_	-	_	-				-	1	-	-	2	_	-	-	-		
Alejandro Villanueva		0	0	_	-	_	_	-	-	-	_	_				_			_	1	_					
JuJu Smith-Schuster		0	0			_	_	-	_	_		_		-		_		-	_	2	_			-		_
Team Totals			871	56	384		136				_ Q	62	28	1	2	-	11	1	-	11	329	298	179	63	45	57
Opponent Totals				14	126	60		11				54	26	1	2	1	16	'	÷	7	269	358	193		35	25



2020 GAME-BY-GAME STARTERS

					[OFFENSE					
Opponent (Date)	WR	LT	LG	C	RG	RT	TE	WR	QB	RB	FB
at N.Y. Giants (Sept. 14)	Johnson	Villanueva	Feiler	Pouncey	Wisniewski	Banner	McDonald	Smith-Schuster	Roethlisberger	Conner	Washington (WR)
DENVER (Sept. 20)	Johnson	Villanueva	Feiler	Pouncey	Dotson	Okorafor	McDonald	Smith-Schuster	Roethlisberger	Conner	Ebron (TE)
HOUSTON (Sept. 27)	Johnson	Villanueva	Feiler	Pouncey	DeCastro	Okorafor	McDonald	Smith-Schuster	Roethlisberger	Conner	Ebron (TE)
PHILADELPHIA (Oct. 11)	Johnson	Villanueva	Feiler	Pouncey	DeCastro	Okorafor	Ebron	Smith-Schuster	Roethlisberger	McCloud (WR)	Claypool (WR)
CLEVELAND (Oct. 18)	Washington	Villanueva	Feiler	Pouncey	Dotson	Okorafor	Ebron	Smith-Schuster	Roethlisberger	Conner	McDonald (TE)
at Tennessee (Oct. 25)	Johnson	Villanueva	Feiler	Pouncey	DeCastro	Okorafor	Ebron	Smith-Schuster	Roethlisberger	Conner	Claypool (WR)
at Baltimore (Nov. 1)	Johnson	Villanueva	Feiler	Pouncey	DeCastro	Okorafor	Ebron	Smith-Schuster	Roethlisberger	Conner	McDonald (TE)
at Dallas (Nov. 8)	Johnson	Villanueva	Feiler	Pouncey	DeCastro	Okorafor	McDonald	Smith-Schuster	Roethlisberger	Conner	Washington (WR)
CINCINNATI (Nov. 15)	Johnson	Villanueva	Feiler	Pouncey	DeCastro	Okorafor	Ebron	Smith-Schuster	Roethlisberger	Conner	Washington (WR)
at Jacksonville (Nov. 22)	Johnson	Villanueva	Feiler	Pouncey	DeCastro	Okorafor	Ebron	Smith-Schuster	Roethlisberger	Conner	Gentry (TE)
BALTIMORE (Nov. 26)	Johnson	Villanueva	Feiler	Hassenauer	DeCastro	Okorafor	McDonald	Smith-Schuster	Roethlisberger	Snell	McCloud (WR)
WASHINGTON (Dec. 7)	Claypool	Villanueva	Feiler	Hassenauer	DeCastro	Okorafor	McDonald	Washington	Roethlisberger	Snell	Ebron (TE)
at Buffalo (Dec. 13)	Johnson	Villanueva	Feiler	Pouncey	DeCastro	Okorafor	McDonald	Smith-Schuster	Roethlisberger	Conner	Claypool (WR)
at Cincinnati (Dec. 21)	Johnson	Villanueva	Hassenauer	Pouncey	DeCastro	Okorafor	McDonald	Smith-Schuster	Roethlisberger	Snell	Washington (WR
NDIANAPOLIS (Dec. 27)	Johnson	Villanueva	Dotson	Pouncey	DeCastro	Okorafor	McDonald	Smith-Schuster	Roethlisberger	Samuels	Claypool (WR)
at Cleveland (Jan. 3)	Washington	Villanueva	Dotson	Hassenauer	DeCastro	Okorafor	McDonald	Claypool	Rudolph	Conner	Rader (TE)
]	DEFENSE	:				
Opponent (Date)	DT	NT	RE	LOLB	LILB	RILB	ROLB	LCB	RCB	SS	FS
at N.Y. Giants (Sept. 14)	Heyward	Alualu	Tuitt	Watt	Bush	Williams	Dupree	Haden	Nelson	Te. Edmunds	Fitzpatrick
DENVER (Sept. 20)	Heyward	Hilton (DB)	Tuitt	Watt	Bush	Williams	Dupree	Haden	Nelson	Te. Edmunds	Fitzpatrick
HOUSTON (Sept. 27)	Heyward	Hilton (DB)	Tuitt	Watt	Bush	Williams	Dupree	Haden	Nelson	Te. Edmunds	Fitzpatrick
PHILADELPHIA (Oct. 11)	Heyward	Alualu	Tuitt	Watt	Bush	Williams	Dupree	Haden	Nelson	Hilton (DB)	Fitzpatrick
CLEVELAND (Oct. 18)	Heyward	Alualu	Tuitt	Watt	Bush	Williams	Dupree	Haden	Nelson	Te. Edmunds	Fitzpatrick
at Tennessee (Oct. 25)	Heyward	Alualu	Tuitt	Watt	Spillane	Williams	Dupree	Haden	Nelson	Te. Edmunds	Fitzpatrick
at Baltimore (Nov. 1)	Heyward	Alualu	Tuitt	Watt	Spillane	Williams	Dupree	Haden	Nelson	Te. Edmunds	Fitzpatrick
at Dallas (Nov. 8)	Heyward	Buggs	Tuitt	Watt	Spillane	Williams	Dupree	Haden	Nelson	Sutton (CB)	Fitzpatrick
CINCINNATI (Nov. 15)	Heyward	Sutton (CB)	Tuitt	Watt	Spillane	Williams	Dupree	Haden	Nelson	Te. Edmunds	Fitzpatrick
					C 411	AAPH:	Duning	Haden	Nelson	Te. Edmunds	Fitzpatrick
at Jacksonville (Nov. 22)	Heyward	Alualu	Tuitt	Watt	Spillane	Williams	Dupree	Haucii	INCISUII	ie. camunus	TILZPALIICK
. ,	Heyward Heyward	Alualu Alualu	Tuitt Hilton (CB)	Watt Watt	Spillane Spillane	Williams	Dupree	Haden	Nelson	Te. Edmunds	Fitzpatrick
at Jacksonville (Nov. 22) BALTIMORE (Nov. 26) WASHINGTON (Dec. 7)	+ -						<u> </u>				
BALTIMORE (Nov. 26) WASHINGTON (Dec. 7)	Heyward	Alualu	Hilton (CB)	Watt	Spillane	Williams	Dupree	Haden	Nelson	Te. Edmunds	Fitzpatrick
BALTIMORE (Nov. 26)	Heyward Heyward	Alualu Sutton (CB)	Hilton (CB) Tuitt	Watt Watt	Spillane Spillane	Williams Williams	Dupree Highsmith	Haden Haden	Nelson Hilton	Te. Edmunds Te. Edmunds	Fitzpatrick Fitzpatrick
BALTIMORE (Nov. 26) WASHINGTON (Dec. 7) at Buffalo (Dec. 13)	Heyward Heyward Heyward	Alualu Sutton (CB) Sutton (CB)	Hilton (CB) Tuitt Tuitt	Watt Watt Watt	Spillane Spillane Allen	Williams Williams Williamson	Dupree Highsmith Highsmith	Haden Haden Hilton	Nelson Hilton Nelson	Te. Edmunds Te. Edmunds Te. Edmunds	Fitzpatrick Fitzpatrick Fitzpatrick



GAMES	1	2	3	1	5	6	7	8	9	10	11	12	13	14	15	16				
UAMES	@NYG		HOU	4 PHI				_									C		20201.	2020
	@NYG	DEN	ноо	PHI	CLE	@TEN	@BAL	@DAL	CIN	@JAX	BAL	WAS	@BUF	@CIN	IND	@CLE	Career G/S	Consec. G/S	2020 Injury Games Missed	2020 G/S
Olasunkanmi Adeniyi	Р	P	Р	Р	P	Р	Р	Р	Р	Р	Р	Р	Р	Р	SI	LOLB	32/1	1/1	1	15/1
Marcus Allen	Р	Р	Р	SI	Р	Р	Р	Р	Р	Р	Р	Р	LILB	LILB	SI	Р	14/2	1/0	2	14/2
Tyson Alualu	NT	Р	Р	NT	NT	NT	NT	N	Р	NT	NT	Р	Р	NT	NT	NT	172/110	8/3	1	15/10
Zach Banner	RT	IR	IR	IR	IR	IR	IR	IR	IR	IR	IR	IR	IR	IR	IR	IR	23/2	0/0	14	1/1
Chris Boswell	Р	Р	Р	Р	Р	Р	Р	Р	Р	Р	Р	SI	Р	Р	SI	SI	87/0	2/0	2	13/0
Trajan Bandy	PS	PS	-	-	-	-	-	-	-	-	-	-	-	-	-	-	0/0	0/0	0	0/0
John Battle	-	PS	PS	PS	PS	PS	PS	PS	PS	PS	PS	PS	PS	PS	PS	PS	0/0	0/0	0	0/0
Jordan Berry	-	-	-	-	-	Р	Р	Р	Р	Р	Р	Р	Р	Р	Р	Р	91/0	11/0	0	11/0
Antoine Brooks Jr.	PS	PS	PS	PS	PS	PS	DNP	Р	Р	PS	SI	Р	DNP	SI	DNP	Р	4/0	1/0	0	4/0
Isaiah Buggs	Р	Р	Р	Р	Р	SI	Р	NT	SI	SI	Р	Р	SI	SI	SI	Р	19/1	1/0	1	10/1
Devin Bush	LILB	LILB	LILB	LILB	LILB	IR	IR	IR	IR	IR	IR	IR	IR	IR	IR	IR	21/20	0/0	9	5/5
Deon Cain	PS	PS	PS	PS	Р	PS	PS	PS	PS	PS	PS	PS	PS	PS	PS	Р	15/6	1/0	0	2/0
Kameron Canaday	Р	Р	Р	Р	Р	Р	Р	Р	Р	Р	Р	Р	Р	Р	Р	Р	67/0	32/0	0	16/0
DeMarcus Christmas	-	-	-	-	-	-	-	PS	PS	PS	PS	PS	PS	PS	PS	PS	0/0	0/0	0	0/0
Chase Claypool	Р	Р	Р	WR	Р	WR	Р	Р	Р	Р	Р	WR	WR	Р	WR	WR	16/6	16/2	0	16/6
Dustin Colquitt	Р	Р	Р	Р	Р	-	-	-	-	-	-	-	-	-	-	-	243/0	0/0	0	5/0
James Conner	RB	RB	RB	Р	RB	RB	RB	RB	RB	RB	COVID	COVID	RB	SI	Р	RB	550/33	2/1	1	13/11
Anthony Coyle	PS	PS	PS	PS	PS	PS	PS	PS	PS	PS	DNP	DNP	PS	PS	PS	DNP	0/0	0/0	0	0/0
Jordan Dangerfield	Р	Р	Р	Р	Р	Р	SI	Р	Р	Р	Р	Р	Р	Р	Р	Р	55/3	9/0	1	15/0
Amara Darboh	PS	PS	PS	PS	PS	PS	-	-	-	-	-	-	-	-	-	-	0/0	0/0	0	0/0
Carlos Davis	SI	SI	SI	SI	SI	SI	SI	Р	Р	Р	Р	SI	DNP	Р	Р	Р	7/0	3/0	0	7/0
Sean Davis	Р	Р	Р	Р	Р	Р	Р	Р	Р	Р	Р	Р	Р	Р	Р	SS	64/43	16/1	0	16/1
David DeCastro	SI	SI	RG	RG	SI	RG	RG	RG	RG	RG	RG	RG	RG	RG	RG	RG	111/110	11/11	3	13/13
Joshua Dobbs	SI	SI	SI	SI	SI	SI	SI	SI	SI	SI	SI	SI	SI	SI	SI	Р	7/0	1/0	0	1/0
Kevin Dotson	Р	RG	Р	Р	RG	Р	Р	Р	COVID	COVID	Р	Р	Р	SI	LG	LG	12/3	0/0	1	12/3
Bud Dupree	ROLB	ROLB	ROLB	ROLB	ROLB	ROLB	ROLB	ROLB	ROLB	ROLB	ROLB	IR	IR	IR	IR	IR	74/59	0/0	4	11/11
Eric Ebron	Р	TE	TE	TE	TE	TE	TE	Р	TE	TE	Р	TE	Р	Р	Р	COVID	99/56	15/0	0	15/9
Trey Edmunds	PS	PS	PS	Р	PS	PS	Р	-	Р	SI	IR	IR	IR	IR	IR	IR	34/0	0/0	6	3/0
Terrell Edmunds	SS	SS	SS	Р	SS	SS	SS	Р	SS	SS	SS	SS	SS	SS	Р	SI	47/43	46/0	0	15/12
Jayrone Elliott	PS	PS	PS	PS	PS	Р	Р	Р	SI	SI	SI	Р	Р	Р	Р	Р	51/0	5/0	1	8/0
Matt Feiler	LG	LG	LG	LG	LG	LG	LG	LG	LG	LG	LG	LG	LG	IR	IR	IR	43/39	0/0	2	13/13
Minkah Fitzpatrick	FS	FS	FS	FS	FS	FS	FS	FS	FS	FS	FS	FS	FS	FS	FS	FS	48/43	48/43	0	16/16
Zach Gentry	SI	SI	SI	SI	SI	SI	SI	SI	Р	TE	IR	IR	IR	IR	IR	IR	7/1	0/0	5	2/1
Ulysees Gilbert	SI	SI	SI	Р	SI	Р	SI	IR	IR	IR	IR	IR	Р	Р	IR	IR	11/0	0/0	7	4/0
Derwin Gray	PS	Р	SI	SI	Р	SI	SI	SI	DNP	Р	Р	SI	SI	Р	-	-	5/0	0/0	0	5/0
Joe Haden	LCB	LCB	LCB	LCB	LCB	LCB	LCB	LCB	LCB	LCB	LCB	LCB	SI	LCB	LCB	COVID	146/137	2/2	1	14/14
J.C. Hassenauer	Р	DNP	Р	Р	Р	Р	Р	Р	Р	Р	C	C	Р	LG	Р	C	15/4	14/0	0	15/4
Jerald Hawkins	-	DNP	Р	Р	Р	Р	Р	Р	Р	Р	COVID	Р	Р	Р	Р	Р	19/1	5/0	0	13/0
Cameron Heyward	DT	DT	DT	DT	DT	DT	DT	DT	DT	DT	DT	DT	DT	DT	DT	SI	149/114	47/47	0	15/15
Alex Highsmith	Р	Р	Р	Р	Р	Р	Р	Р	Р	Р	Р	ROLB	ROLB	ROLB	LOLB	ROLB	16/5	16/5	0	16/5
Mike Hilton	Р	СВ	СВ	СВ	Р	SI	SI	SI	SI	Р	СВ	СВ	СВ	Р	Р	Р	59/21	7/0	4	12/6
Devlin Hodges	PS	PS	PS	PS	PS	PS	PS	PS	PS	PS	PS	PS	PS	PS	PS	PS	8/6	0/0	0	0/0
Danny Isidora	-	-	-	-	-	-	-	-	-	-	-	-	-	DNP	DNP	DNP	25/6	0/0	0	1/0

Bold denotes starter and position Р Played DNP Did Not Play SI Sunday Inactive PUP APUP SUS IR

Reserve/PUP List Active PUP List Reserve/Suspended Reserve/Injured List

COVID

Reserve/Suspended By Commissioner Has not signed franchise tender Reserve/COVID-19 List

PS Practice Squad DFR Reserve/Injured; Designated For Return









2020 PARTICIPATION

GAMES	1	2	3	4	5	6	7	8	9	10	11	12	13	14	15	16				15
OHMES	@NYG		HOU	PHI	CLE	@TEN	@BAL	@DAL	CIN	@JAX	BAL	WAS	@BUF	@CIN	IND	@CLE	Career	Consec.	2020 Injury	2020
	Gitt					@ ! _ ! !	@ D ///L	@ 5 711 2		e sint	5/12	11713	@ 5 0.	e ciii		@ 411	G/S	G/S	Games Missed	G/S
Diontae Johnson	WR	WR	WR	WR	SI	WR	WR	WR	WR	WR	WR	Р	WR	WR	WR	Р	31/24	11/0	1	15/14
Charles Jones	-	-	-	-	-	-	-	-	-	PS	PS	PS	PS	PS	PS	PS	4/0	0/0	0	0/0
Jarron Jones	PS	PS	PS	PS	PS	PS	PS	PS	PS	PS	PS	PS	PS	PS	PS	PS/IR	0/0	0/0	0	0/0
Christian Kuntz	-	-	-	-	-	-	-	-	-	-	PS	PS	PS	PS	PS	PS	0/0	0/0	0	0/0
Justin Layne	Р	Р	Р	Р	Р	Р	Р	Р	Р	Р	Р	Р	Р	Р	Р	Р	27/0	24/0	0	16/0
Ray-Ray McCloud	Р	Р	Р	WR	Р	Р	Р	Р	Р	Р	WR	Р	Р	Р	Р	Р	33/3	15/0	0	15/2
Daniel McCullers	PS	PS	-	-	-	-	-	-	-	-	-	-	-	-	-	-	73/2	0/0	0	0/0
Vance McDonald	TE	TE	TE	Р	TE	Р	TE	TE	COVID	COVID	TE	TE	TE	TE	TE	TE	101/76	6/6	2	14/12
Anthony McFarland Jr.	SI	DNP	Р	Р	Р	Р	Р	Р	SI	Р	Р	Р	SI	Р	SI	Р	11/0	2/0	1	11/0
Henry Mondeaux	PS	PS	PS	PS	PS	Р	Р	Р	Р	Р	Р	Р	Р	Р	Р	Р	11/0	11/0	0	11/0
Steven Nelson	RCB	RCB	RCB	RCB	RCB	RCB	RCB	RCB	RCB	RCB	RCB	RCB	RCB	RCB	RCB	RCB	83/68	26/26	0	16/16
Chukwuma Okorafor	Р	RT	RT	RT	RT	RT	RT	RT	RT	RT	RT	RT	RT	RT	RT	RT	30/18	16/15	0	16/15
James Pierre	Р	Р	Р	Р	Р	Р	Р	Р	Р	Р	Р	Р	Р	Р	Р	Р	16/0	16/0	0	16/0
Maurkice Pouncey	C	C	C	C	C	C	C	C	C	C	COVID	COVID	C	C	C	SI	134/134	3/3	2	13/13
Kevin Rader	PS	PS	PS	PS	PS	PS	PS	PS	PS	PS	SI	SI	SI	-	-	TE	1/1	1/1	0	1/1
Curtis Riley	PS	-	-	-	-	-	-	-	-	-	-	-	-	-	-	-	43/19	0/0	0	0/0
Ben Roethlisberger	QB	QB	QB	QB	QB	QB	QB	QB	QB	QB	QB	QB	QB	QB	QB	SI	233/231	15/15	0	15/15
Mason Rudolph	DNP	DNP	DNP	DNP	Р	DNP	DNP	Р	Р	Р	DNP	DNP	DNP	DNP	DNP	QB	15/9	1/1	0	5/1
Jaylen Samuels	Р	Р	Р	Р	Р	Р	Р	Р	Р	SI	SI	Р	Р	Р	RB	Р	43/5	5/1	2	14/1
Wendell Smallwood	PS	PS	PS	PS	PS	PS	PS	PS	PS	PS	Р	PS	PS	PS	PS	PS	53/12	0/0	0	1/0
Tegray Scales	-	-	-	-	-	-	-	-	-	-	PS	PS	PS	Р	Р	Р	3/0	3/0	0	3/0
JuJu Smith-Schuster	WR	WR	WR	WR	WR	WR	WR	WR	WR	WR	WR	Р	WR	WR	WR	WR	58/48	18/4	0	16/15
Benny Snell Jr.	Р	Р	Р	Р	Р	Р	Р	Р	Р	Р	RB	RB	Р	RB	Р	Р	29/5	22/0	0	16/3
Robert Spillane	Р	Р	Р	Р	Р	LILB	LILB	LILB	LILB	LILB	LILB	LILB	IR	IR	IR	IR	20/7	0/0	3	12/7
Cameron Sutton	Р	Р	Р	Р	Р	Р	Р	СВ	СВ	Р	Р	СВ	СВ	Р	СВ	СВ	52/9	35/2	0	15/6
Calvin Taylor	-	-	PS	PS	PS	PS	PS	PS	PS	PS	PS	PS	PS	PS	PS	PS	0/0	0/0	0	0/0
Stephon Tuitt	DE	DE	DE	DE	DE	DE	DE	DE	DE	DE	COVID	DE	DE	DE	DE	DE	129/74	4/4	0	14/14
Alejandro Villanueva	LT	LT	LT	LT	LT	LT	LT	LT	LT	LT	LT	LT	LT	LT	LT	LT	96/90	96/90	0	16/16
Corliss Waitman	PS	PS	PS	PS	PS	PS	PS	PS	PS	PS	PS	PS	PS	PS	PS	PS	0/0	0/0	0	0/0
Brandon Walton	-	PS	PS	PS	PS	PS	PS	PS	PS	PS	PS	PS	PS	PS	PS	PS	0/0	0/0	0	0/0
James Washington	WR	Р	Р	Р	WR	Р	Р	WR	WR	Р	Р	WR	Р	WR	WR	WR	45/26	26/4	0	16/8
Derek Watt	Р	Р	Р	SI	Р	SI	DNP	SI	Р	Р	Р	Р	Р	Р	Р	Р	76/17	8/0	3	12/0
T.J. Watt	LOLB	LOLB	LOLB	LOLB	LOLB	LOLB	LOLB	LOLB	LOLB	LOLB	LOLB	LOLB	LOLB	LOLB	LOLB	SI	62/62	60/60	0	15/15
Vince Williams	RILB	RILB	RILB	RILB	RILB	RILB	RILB	RILB	RILB	RILB	RILB	RILB	COVID	COVID	RILB	RILB	120/68	1/1	0	13/13
Stefen Wisniewski	RG	IR	IR	IR	IR	IR	IR	-	-	-	-	-	-	-	-	-	135/104	0/0	6	1/1
Cody White	-	-	PS	PS	PS	PS	PS	PS	PS	PS	PS	PS	PS	PS	PS	PS	0/0	0/0	0	0/0
Ray Wilborn	-	-	-	_	-	PS	PS	PS	PS	-	-	-	_	-	-	-	0/0	0/0	0	0/0
Avery Williamson	-	-	-	-	-	-	-	DNP	Р	Р	Р	Р	LILB	LILB	LILB	LILB	994/85	8/4	0	15/11
Chris Wormley	Р	Р	Р	Р	Р	Р	IR	IR	IR	Р	Р	Р	Р	Р	Р	DT	52/18	7/1	3	13/1
Matthew Wright	-	-	-	-	-	-	-	-	-	-	PS	Р	PS	PS	Р	Р	3/0	2/0	0	3/0

Bold denot	es starter and p	osition
P	_	Played
DNP	_	Did Not Play
SI	_	Sunday Inactive
PS	_	Practice Squad

PUP Reserve/PUP List Active PUP List APUP SUS Reserve/Suspended Reserve/Injured List IR Reserve/Injured; Designated For Return

COVID

Reserve/Suspended By Commissioner Has not signed franchise tender Reserve/COVID-19 List







DFR



2020 INDIVIDUAL GAME-HIGHS

		STEELERS	
Rushing	No.	Player	Opponent (Date)
Rushes	20	James Conner	CLEVELAND (Oct. 18)
	20	James Conner	at Tennessee (Oct. 25)
Yards	113	Benny Snell Jr.	at New York Giants (Sept. 14)
Long	59	James Conner	DENVER (SEPT. 20)
TDs	1	James Conner	DENVER (SEPT. 20)
	1	James Conner	HOUSTON (SEPT. 27)
	1	James Conner	PHILADELPHIA (OCT. 11)
	1	Chase Claypool	PHILADELPHIA (OCT. 11)
	1	James Conner	CLEVELAND (Oct. 18)
	1	Chase Claypool	CLEVELAND (Oct. 18)
	1	Benny Snell Jr.	CLEVELAND (Oct. 18)
	1	Benny Snell Jr.	at Tennessee (Oct. 25)
	1	James Conner	at Baltimore (Nov. 1)
	1	Benny Snell Jr.	at Jacksonville (Nov. 22)
	1	Benny Snell Jr.	at Cincinnati (Dec. 21)
	1	James Conner	INDIANAPOLIS (DEC. 27)
Receiving	·		
Receptions	12	Diontae Johnson	at Jacksonville (Nov. 22)
Yards	116	Diontae Johnson	CINCINNATI (Nov. 15)
Long	84	Chase Claypool	DENVER (SEPT. 20)
TDs	3	Chase Claypool	PHILADELPHIA (OCT. 11)
Passing	·		
Attempts	53	Ben Roethlisberger	WASHINGTON (DEC.7)
Completions	36	Ben Roethlisberger	BALTIMORE (Dec. 2)
Yards	342	Ben Roethlisberger	INDIANAPOLIS (DEC. 27)
Long	84	Ben Roethlisberger	DENVER (SEPT. 20)
TDs	3	Ben Roethlisberger	at New York Giants (Sept. 14)
	3	Ben Roethlisberger	PHILADELPHIA (OCT. 11)
	3	Ben Roethlisberger	at Dallas (Nov. 8)
INTs	3	Ben Roethlisberger	at Tennessee (Oct. 25)
Punt Returns	·		
Returns	4	Ray-Ray McCloud	CINCINNATI (Nov. 15)
Yards	83	Ray-Ray McCloud	at Tennessee (Oct. 25)
Long	57	Ray-Ray McCloud	at Tennessee (Oct. 25)
TDs	-	-	-
Kickoff Returns		,	
Returns	4	Ray-Ray McCloud	INDIANAPOLIS (DEC. 27)
Yards	64	Ray-Ray McCloud	DENVER (SEPT. 20)
Long	49	Ray-Ray McCloud	DENVER (SEPT. 20)
TDs	_		_

		STEELERS	
Punts	No.	Player	Opponent (Date)
Punts	7	Jordan Berry	CINCINNATI (NOV. 15)
Yards	345	Jordan Berry	CINCINNATI (NOV. 15)
Avg.	52.2	Jordan Berry	at Cincinnati (Dec. 21)
Net	47.5	Jordan Berry	at Tennessee (Oct. 25)
Long	62	Jordan Berry	at Dallas (Nov. 8)
	62	Jordan Berry	CINCINNATI (NOV. 15)
In 20	4	Jordan Berry	CINCINNATI (NOV. 15)
Touchbacks	1	Dustin Colquitt	DENVER (SEPT. 20)
	1	Dustin Colquitt	CLEVELAND (Oct. 18)
	1	Jordan Berry	CINCINNATI (NOV. 15)
	1	Jordan Berry	at Jacksonville (Nov. 22)
	1	Jordan Berry	at Cincinnati (Dec. 21)
Interceptions			
Interceptions	2	Steven Nelson	PHILADELPHIA (OCT. 11)
	2	Terrell Edmunds	at Jacksonville (Nov. 22)
	2	Minkah Fitzpatrick	at Jacksonville (Nov. 22)
Long Return	37	Minkah Fitzpatrick	at Jacksonville (Nov. 22)
TDs	1	Robert Spillane	at Baltimore (Nov. 1)
	1	Joe Haden	BALTIMORE (Dec. 2)
Tackles			
Total	14	Avery Williamson	INDIANAPOLIS (DEC. 27)
Solo	10	Robert Spillane	at Baltimore (Nov. 1)
Assisted	5	Avery Williamson	INDIANAPOLIS (DEC. 27)
TFLs	3	Vince Williams	DENVER (SEPT. 20)
	3	Vince Williams	at New York Giants (Sept. 14)
	3	T.J. Watt	PHILADELPHIA (OCT. 11)
	3	T.J. Watt	at Tennessee (Oct. 25)
	3	T. J. Watt	at Cincinnati (Dec. 21)
	3	Stephon Tuitt	at Baltimore (Nov. 1)
Sacks	2.5	T.J. Watt	DENVER (SEPT. 20)













2020 INDIVIDUAL GAME-HIGHS

		OPPONENTS	
Rushing	No.	Player	Opponent (Date)
Rushes	20	Derrick Henry	at Tennessee (Oct. 25)
Yards	113	J.K. Dobbins	at Baltimore (Nov. 1)
Long	74	Miles Sanders	PHILADELPHIA (OCT. 11)
TDs	2	Miles Sanders	PHILADELPHIA (OCT. 11)
	2	Jonathan Taylor	INDIANAPOLIS (DEC. 27)
Receiving	<u> </u>	,	
Receptions	10	Travis Fulgham	PHILADELPHIA (OCT. 11)
'	10	J.D. McKissic	WASHINGTON (DEC. 7)
	10	Stefon Diggs	at Buffalo (Dec. 13)
Yards	153	A.J. Brown	at Tennessee (Oct. 25)
Long	73	A.J. Brown	at Tennessee (Oct. 25)
TDs	2	Darius Slayton	at New York Giants (Sept. 14)
Passing	<u> </u>	,	, , , , ,
Attempts	46	Alex Smith	WASHINGTON (Dec. 7)
Completions	26	Daniel Jones	at New York Giants (Sept. 14)
Yards	296	Alex Smith	WASHINGTON (Dec. 7)
Long	73	Ryan Tannehill	at Tennessee (Oct. 25)
TDs	2	Deshaun Watson	HOUSTON (SEPT. 27)
	2	Jeff Driskel	DENVER (SEPT. 20)
	2	Daniel Jones	at New York Giants (Sept. 14)
	2	Carson Wentz	PHILADELPHIA (OCT. 11)
	2	Ryan Tannehill	at Tennessee (Oct. 25)
	2	Lamar Jackson	at Baltimore (Nov. 1)
INTs	4	Jake Luton	at Jacksonville (Nov. 22)
Punt Returns		1,1-11,1-11,1	
Returns	3	Jabrill Peppers	at New York Giants (Sept. 14)
	3	Nyheim Hines	INDIANAPOLIS (DEC. 27)
Yards	73	C.J. Goodwin	at Dallas (Nov. 8)
Long	73	C.J. Goodwin	at Dallas (Nov. 8)
TDs	_	_	-
Kickoff Returns			
Returns	4	D'Ernest Johnson	at Cleveland (Jan. 3)
Yards	107	D'Ernest Johnson	at Cleveland (Jan. 3)
Long	64	Rico Dowdle	at Dallas (Nov. 8)
TDs	-	_	=
Punts			
Punts	9	Kevin Huber	CINCINNATI (NOV. 15)
Yards	401	Kevin Huber	CINCINNATI (NOV. 15)
Avg.	54.0	Logan Cooke	at Jacksonville (Nov. 22)
Net	47.5	Logan Cooke	at Jacksonville (Nov. 22)
Long	67	Logan Cooke	at Jacksonville (Nov. 22)
In 20	4	Tress Way	WASHINGTON (Dec. 7)
Touchbacks	1	Logan Cooke	at Jacksonville (Nov. 22)

		OPPONENTS	
Interceptions	No.	Player	Opponent (Date)
Interceptions	1	Justin Simmons	DENVER (SEPT. 20)
	1	Dane Cruikshank	at Tennessee (Oct. 25)
	1	Jayon Brown	at Tennessee (Oct. 25)
	1	Amani Hooker	at Tennessee (Oct. 25)
	1	Daniel Thomas	at Jacksonville (Nov. 22)
	1	Jon Bostic	WASHINGTON (DEC.7)
	1	Taron Johnson	at Buffalo (Dec. 13)
	1	Levi Wallace	at Buffalo (Dec. 13)
	1	Mackensie Alexander	at Cincinnati (Dec. 21)
	1	M.J. Stewart Jr.	at Cleveland (Jan. 3)
Long Return	51	Taron Johnson	at Buffalo (Dec. 13)
TDs	1	Taron Johnson	at Buffalo (Dec. 13)
Tackles	'		
Total	13	Joe Schobert	at Jacksonville (Nov. 22)
	13	Chuck Clark	BALTIMORE (Dec. 2)
Solo	8	Benardrick McKinney	HOUSTON (SEPT. 27)
	8	Zach Cunningham	HOUSTON (SEPT. 27)
	8	Blake Martinez	at New York Giants (Sept. 14)
	8	Joe Schobert	at Jacksonville (Nov. 22)
	8	Jordan Phillips	at Cleveland (Jan. 3)
Assisted	8	Chuck Clark	BALTIMORE (DEC. 2)
TFLs	2	Leonard Williams	at New York Giants (Sept. 14)
	2	Tony Brown	CINCINNATI (NOV. 15)
	2	Daron Payne	WASHINGTON (DEC. 7)
	2	Olivier Vernon	at Cleveland (Jan. 3)
Sacks	1.0	Carlos Watkins	HOUSTON (SEPT. 27)
	1.0	Charles Omenihu	HOUSTON (SEPT. 27)
	1.0	Mike Purcell	DENVER (SEPT. 20)
	1.0	Leonard Williams	at New York Giants (Sept. 14)
	1.0	Dexter Lawrence	at New York Giants (Sept. 14)
	1.0	Myles Garrett	CLEVELAND (Oct. 18)
	1.0	Khari Willis	INDIANAPOLIS (DEC. 27)
	1.0	Olivier Vernon	at Cleveland (Jan. 3)





						Ç	TEELER	5							
Opponent (Date)	Drives	TD	FG	Missed FG	Blkd. FG	Punt	Blkd. Punt	Downs	Fum.	Int.	Safety	Time	Pts.	Scoring Effic.	1st Drive
at N.Y. Giants (Sept. 14)	10	3	2	0	0	4	0	0	1	0	0	31:44	26	50.0 %	Punt
DENVER (Sept. 20)	14	3	1	0	0	5	0	1	1	1	0	29:29	26	28.6%	Punt
HOUSTON (Sept. 27)	11	3	2	0	0	4	0	0	0	0	0	36:51	28	45.4%	FG
PHILADELPHIA (Oct. 11)	10	5	1	0	0	2	0	0	1	0	0	34:43	38	60.0%	Punt
CLEVELAND (Oct. 18)	12	4	1	0	0	5	0	0	0	0	0	34:06	38	41.7%	FG
at Tennessee (Oct. 25)	11	3	2	0	0	2	0	0	0	3	0	36:37	27	45.5%	TD
at Baltimore (Nov. 1)	10	3	0	0	0	6	0	0	1	0	0	24:38	28	30.%	Fumble
at Dallas (Nov. 8)	11	3	2	0	0	4	0	2	0	0	0	26:36	24	45.5%	Punt
CINCINNATI (Nov. 15)	14	4	3	0	0	7	0	0	0	0	0	30:28	36	50.0%	Punt
at Jacksonville (Nov. 22)	13	3	2	1	0	5	0	0	0	1	0	36:29	27	38.5%	Missed FG
BALTIMORE (Dec. 2)	10	1	2	0	0	4	0	1	0	1	0	33:39	19	30.0%	Punt
WASHINGTON (Dec. 7)	14	2	1	0	0	6	0	2	0	1	0	29:34	17	21.4%	Punt
at Buffalo (Dec. 13)	13	2	0	0	0	8	0	0	0	2	0	24:45	15	15.4%	Punt
at Cincinnati (Dec. 21)	14	2	1	0	0	6	0	1	2	1	0	27:57	17	21.4%	Punt
INDIANAPOLIS (Dec. 27)	13	4	0	0	0	6	0	1	1	0	0	27:32	28	30.8%	Punt
at Cleveland (Jan. 3)	9	2	3	0	0	3	0	0	0	1	0	27:50	22	55.6%	Punt
						0	PPONENT	'S							
Opponent (Date)	Drives	TD	FG	Missed FG	Blkd. FG	Punt	Blkd. Punt	Downs	Fum.	Int.	Safety	Time	Pts.	Scoring Effic.	1st Drive
at N.Y. Giants (Sept. 14)	11	1	1	0	0	5	0	0	0	2	0	28:16	10	18.2%	Punt
DENVER (Sept. 20)	13	2	2	1	0	4	0	1	1	1	1	30:31	21	30.7%	Punt
HOUSTON (Sept. 27)	10	3	0	0	0	6	0	0	0	1	0	23:09	21	30.0%	Punt
PHILADELPHIA (Oct. 11)	10	4	0	1	0	2	0	0	0	2	0	25:17	29	40.0%	Punt
CLEVELAND (Oct. 18)	12	1	0	0	0	6	0	3	0	2	0	25:54	7	8.3%	Int
at Tennessee (Oct. 25)	10	3	1	1	0	4	0	1	0	0	0	23:23	24	40.0%	Punt
at Baltimore (Nov. 1)	12	3	1	0	0	3	0	0	2	2	0	35:22	24	33.3%	Int
at Dallas (Nov. 8)	11	1	4	0	0	2	0	0	1	1	0	33:24	19	45.5%	FG
CINCINNATI (Nov. 15)	14	1	1	0	0	9	0	1	1	0	0	29:32	10	28.0%	Punt
at Jacksonville (Nov. 22)	12	0	1	0	0	6	0	1	0	4	0	23:31	3	8.3%	FG
BALTIMORE (Dec. 2)	12	2	0	0	0	7	0	0	1	1	0	26:21	14	16.7%	Punt
WASHINGTON (Dec. 7)	13	2	3	0	0	7	0	1	0	0	0	30:26	23	38.5%	Punt
at Buffalo (Dec. 13)	12	2	2	0	0	5	0	0	1	1	0	35:15	26	33.3%	Punt
at Cincinnati (Dec. 21)	14	3	2	1	0	7	0	0	0	0	0	32:03	27	35.7%	Punt
INDIANAPOLIS (Dec. 27)	12	3	1	0	0	6	0	1		1	0	32:28	24	33.3%	TD
at Cleveland (Jan. 3)	10	3	1	0	0	2	0	2	0	0	0	32:10	24	40.0%	TD





2020 SCORING DRIVES

			STEEL	ERS					
Opponent	Obtained	Scoring Play	Plays	Yards	Drive Time	Score	Score	Qtr	Time Remaining
at N.Y. Giants	Punt	C.Boswell 41-yard field goal	13	59	6:11	FG	3-3	1	0:49
at N.Y. Giants	Interception	J.Smith-Schuster 10-yard pass from B.Roethlisberger	6	36	3:34	TD	10-9	2	9:01
at N.Y. Giants	Punt	J.Washington 13-yard pass from B.Roethlisberger	8	78	1:25	TD	10-16	2	0:07
at N.Y. Giants	Interception	Boswell 36-yard field goal	9	62	3:58	FG	10-19	4	14:19
at N.Y. Giants	Punt	J.Smith–Schuster 8-yard pass from B.Roethlisberger	11	75	7:00	TD	10-26	4	5:32
DENVER	Fumble	Conner 2-yard rush	9	59	3:19	TD	0-7	1	4:23
DENVER	Punt	Claypool 84-yard pass from Roethlisberger	1	84	0:11	TD	3-14	2	6:23
DENVER	Interception	Boswell 21-yard field goal	4	8	1:19	FG	3-17	2	0:39
DENVER	Kickoff	Johnson 28-yard pass from Roethlisberger	9	75	4:41	TD	14-24	4	11:26
HOUSTON	Punt	Boswell 33-yard field goal	11	53	5:11	FG	0-3	1	8:56
HOUSTON	Kickoff	Ebron 10-yard pass from Roethlisberger	12	84	6:27	TD	14-10	2	5:05
HOUSTON	Punt	Smith-Schuster 26-yard pass from Roethlisberger	7	63	1:24	TD	14-17	2	1:14
HOUSTON	Kickoff	Boswell 26-yard field goal	12	38	5:06	FG	21-20	3	9:54
HOUSTON	Interception	Conner 12-yard run	12	79	7:03	TD	21-28	4	6:54
PHILADELPHIA	Punt	Claypool 2-yard run	14	62	7:07	TD	0-7	1	1:04
PHILADELPHIA	Kickoff	Claypool 32-yard pass from Roethlisberger	7	75	3:18	TD	7-14	2	11:49
PHILADELPHIA	Kickoff	Boswell 41-yard field goal	8	52	4:20	FG	14-17	2	4:20
PHILADELPHIA	Kickoff	Claypool 5-yard pass from Roethlisberger	6	75	1:59	TD	14-24	3	13:01
PHILADELPHIA	Interception	Conner 1-yard run	4	23	2:12	TD	14-24	3	10:32
PHILADELPHIA	Missed FG	Claypool 35-yard pass from Roethlisberger	4	53	0:19	TD	29-38	4	2:59
CLEVELAND	Kickoff	Boswell 35-yard field goal	11	58	4:25	FG	0-3	1	10:35
CLEVELAND			11	30	4.23	TD	10-0	1	10.55
	Interception	Minkah Fitzpatrick 33-yard return	7	00	2,27	TD		1	10.20
CLEVELAND	Punt	Conner 3-yard run	<u> </u>	88 50	3:37	TD	0-17	2	10:28 5:43
CLEVELAND CLEVELAND	Interception	Washington 28-yard pass from Roethlisberger	4		1:58	TD	0-24 7-31	2	
	Downs	Claypool 3-yard run	9	28 55	5:03 5:35	TD		3	0:52
CLEVELAND	Downs	Snell Jr. 1-yard run	-	75		TD	7-38 0-7	1	8:08
TENNESSEE	Kickoff	Johnson 11-yard pass from Roethlisberger	16		9:18			1	5:42
TENNESSEE	Punt	Snell 1-yard run	7	61	7:05	TD	0-14	2	12:16
TENNESSEE	Kickoff	Boswell 38-yard field goal	,	55	2:36	FG	7-17	2	2:50
TENNESSEE	Punt	Johnson 9-yard pass from Roethlisberger	3	17	0:43	TD	7-24	2	0:52
TENNESSEE	Punt	Boswell 30-yard field goal	7	54	2:53	FG	7-27	3	10:26
BALTIMORE	Interception	Robert Spillane 33-yard return				TD	7-0	1	
BALTIMORE	Interception	Ebron 18-yard pass from Roethlisberger	2	21	0:43	TD	14-17	3	13:21
BALTIMORE	Punt	Conner 1-yard run	10	77	6:10	TD	21-17	3	5:38
BALTIMORE	Kickoff	Claypool 8-yard pass from Roethlisberger	8	80	4:27	TD	28-24	4	7:29
at Dallas	Kickoff	Washington 17-yard pass from Roethlisberger	9	75	2:36	TD	6-13	2	1:10
at Dallas	Fumble	Boswell 59-yard field goal	4	-2	0:52	FG	9-13	2	0:00
at Dallas	Kickoff	Smith-Schuster 31-yard pass from Roethlisberger	6	75	2:22	TD	15-19	4	14:51
at Dallas	Interception	Boswell 43-yard field goal	11	75	4:34	FG	18-19	4	7:11
at Dallas	Punt	Ebron 8-yard pass from Roethlisberger	6	79	1″57	TD	24-19	4	2:14
CINCINNATI	Fumble	Boswell 41-yard field goal	4	9	2:01	FG	3-0	1	11:23
CINCINNATI	Punt	Boswell 30-yard field goal	6	34	2:25	FG	6-0	1	4:50
INCINNATI	Punt	Johnson 12-yard pass from Roethlisberger	3	74	1:01	TD	12-0	1	1:51
INCINNATI	Kickoff	Smith-Schuster 8-yard pass from Roethlisberger	7	78	3:14	TD	19-7	2	7:23
INCINNATI	Punt	Boswell 45-yard field goal	8	57	2:20	FG	22-7	2	1:48
INCINNATI	Punt	Claypool 11-yard pass from Roethlisberger	12	67	4:12	TD	29-7	3	4:22
CINCINNATI	Punt	Claypool 5-yard pass from Roethlisberger	5	15	2:4`	TD	36-7	4	10:31
nt Jacksonville	Punt	Boswell 44-yard field goal	9	50	4:15	FG	3-3	2	10:45
at Jacksonville	Punt	Claypool 31-yard pass from Roethlisberger	6	71	2:49	TD	10-3	2	7:00
nt Jacksonville	Interception	Snell 1-yard rush	7	61	2:13	TD	17-3	2	0:44
at Jacksonville	Punt	Boswell 47-yard field goal	9	45	3:50	FG	20-3	4	10:21
at Jacksonville	Touchdown	Ebron 20-yard pass from Roethlisberger	4	50	1:52	TD	27-3	4	6:40















2020 SCORING DRIVES

			STEEL	ERS					
Opponent	Obtained	Scoring Play	Plays	Yards	Drive Time	Score	Score	Qtr	Time Remaining
BALTIMORE	Kickoff	Boswell 25-yard field goal	12	73	5:17	FG	9-7	2	11:50
BALTIMORE	Punt	Boswell 27-yard field goal	13	65	5:14	FG	12-7	2	4:27
BALTIMORE	Punt	Smith-Schuster 1-yard pass from Roethlisberger	12	61	4:52	TD	19-7	4	13:20
WASHINGTON	Punt	Johnson 3-yard pass from Roethlisberger	14	72	6:16	TD	7-0	2	10:33
WASHINGTON	Punt	Washington 50-yard pass from Roethlisberger	1	50	0:09	TD	14-0	2	3:54
WASHINGTON	Punt	Wright 37-yard field goal	11	63	4:23	FG	17-10	4	14:57
at Buffalo	Fumble	Washington 19-yard pass from Roethlisberger	3	30	1:15	TD	7-0	2	8:21
nt Buffalo	Punt	Smith-Schuster 3-yard pass from Roethlisberger	10	81	4:38	TD	15-26	4	12:18
at Cincinnati	Punt	Johnson 23-yard pass from Roethlisberger	4	67	1:27	TD	7-17	3	12:07
at Cincinnati	Punt	Boswell 25-yard field goal	10	67	5:00	FG	10-17	3	5:27
at Cincinnati	Kickoff	Snell 1-yard run	12	75	5:49	TD	17-24	4	5:32
NDIANAPOLIS	Fumble	Conner 1-yard run	3	3	0:50	TD	7-7	2	13:47
NDIANAPOLIS	Punt	Johnson 39-yard pass from Roethlisberger	1	39	0:07	TD	14-24	3	3:16
NDIANAPOLIS	Punt	Ebron 5-yard pass fro from Roethlisberger	5	74	1:51	TD	21-24	4	14:52
NDIANAPOLIS	Punt	Smith-Schuster pass from Roethlisberger	10	84	4:28	TD	28-24	4	7:38
at Cleveland	Kickoff	Wright 29-yard field goal	11	66	5:35	FG	3-10	2	4:10
at Cleveland	Punt	Wright 46-yard field goal	8	48	1:18	FG	6-10	2	1:07
at Cleveland	Punt	Wright 46-yard field goal	7	52	2:51	FG	9-10	3	8:29
at Cleveland	Kickoff	Claypool 28-yard pass from Rudolph	13	75	4:50	TD	16-24	4	10:07
at Cleveland	Downs	Smith-Schuster 2-yard pass from Rudolph	7	65	2:14	TD	22-24	4	1:23









2020 OPPONENT SCORING DRIVES

			OPPONI	ENTS					
Opponent	Obtained	Scoring Play	Plays	Yards	Drive Time	Score	Score	Qtr	Time Remaining
at N.Y. Giants	Muffed Punt	Gano 21-yard field goal	4	1	0:50	FG	0-3	1	10:34
at N.Y. Giants	Kickoff	Slayton 41-yard pass from D.Jones	6	75	2:04	TD	3-10	2	13:45
at N.Y. Giants	Kickoff	Slayton 7-yard pass from D.Jones	13	75	3:31	TD	26-16	4	1:52
DENVER	Punt	McManus 49-yard Field Goal	5	5	2:53	FG	7-3	2	12:07
DENVER	Interception	McManus 49-yard Field Goal	10	31	3:50	FG	6-17	3	8:00
DENVER	Downs	Fant 20-yard pass from Driskel	6	65	2:47	TD	14-17	3	1:07
DENVER	Fumble	Gordon 16-yard pass from Driskel	6	54	1:58	TD	21-26	4	7:43
HOUSTON	Kickoff	Cobb 28-yard pass from Watson	7	74	2:54	TD	3-7	1	6:01
HOUSTON	Punt	Johnson 2-yard run	9	54	3:58	TD	3-14	2	1 1:32
HOUSTON	Kickoff	Fuller 14-yard pass from Watson	5	75	0:50	TD	17-21	2	0:24
PHILADELPHIA	Kickoff	Sanders 74-yard rush	3	75	0:57	TD	7-7	1	1:04
PHILADELPHIA	Kickoff	Sanders 1-yard rush	10	61	5:32	TD	14-14	2	11:49
PHILADELPHIA	Kickoff	Ward 8-yard pass from Wentz	7	49	4:34	TD	31-22	3	1:54
PHILADELPHIA	Punt	Fulgham 4-yard pass from Wentz	10	85	5:27	TD	31-29	4	6:19
CLEVELAND	Kickoff	Higgins 13-yard pass from Mayfield	9	75	4:42	TD	7-24	2	1:01
TENNESSEE	Kickoff	Davis 4-yard pass from Tannehill	12	75	6:50	TD	7-14	2	5:26
TENNESSEE	Kickoff	Brown 73-yard pass from Tannehill	2	75	0:50	TD	14-27	3	9:36
TENNESSEE	Interception	Gostkowski 51-yard field goal	4	-3	0:49	FG	17-27	3	2:55
TENNESSEE	Punt	Henry 1-yard run	12	70	5:25	TD	24-27	4	10:13
at Baltimore	Kickoff	Boykin 6-yard pass from Jackson	9	75	5:22	TD	7-7	1	8:44
at Baltimore	Punt	Edwards 1-yard run	9	80	5:18	TD	14-7	2	7:24
at Baltimore	Punt	Tucker 51-yard field goal	15	59	3:44	FG	17-7	2	0:00
at Baltimore	Punt	Brown 3-yard pass from Jackson	8	53	3:58	TD	24-21	4	11:56
at Dallas	Punt	Zuerlein 38-yard field goal	12	65	6:47	FG	3-0	1	3:55
at Dallas	Downs	Lamb 20-yard pass from Gilbert	8	65	3:41	TD	10-0	2	7:45
at Dallas	Punt	Zuerlein 44-yard field goal	4	5	2:15	FG	13-0	2	3:46
at Dallas	Kickoff	Zuerlein 45-yard field goal	11	50	4:43	FG	16-9	3	10:17
at Dallas	Punt	Zuerlein 39-yard field goal	12	53	6:26	FG	19-9	3	2:13
CINCINNATI	Punt	Higgins 2-yard pass from Burrow	8	90	3:21	TD	7-12	2	10:37
CINCINNATI	Kickoff	Bullock 37-yard field goal	10	56	5:26	FG	10-36	4	5:05
at Jacksonville	Kickoff	McLaughlin 41-yard field goal	9	52	4:03	FG	3-0	1	10:57
BALTIMORE	Fumble	Edwards 1-yard run	4	16	2:24	TD	7-6	1	2:07
BALTIMORE	Punt	Brown 70-yard pass from McSorley	2	84	0:32	TD	14-19	4	2:58
WASHINGTON	Punt	Hopkins 49-yard field goal	6	28	0:49	FG	3-14	2	0:01
WASHINGTON	Kickoff	Barber 1-yard run	14	82	6:44	TD	10-14	3	8:16
WASHINGTON	Punt	Thomas 15-yard pass from Smith	8	53	3:14	TD	17-17	4	9:09
WASHINGTON	Downs	Hopkins 45-yard field goal	9	45	2:49	FG	20-17	4	2:04
WASHINGTON	Interception	Hopkins 45-yard field goal	4	-2	1:42	FG	23-17	4	0:17
at Buffalo	Punt	Bass 34-yard field goal	9	58	1:42	FG	9-7	2	1:42
at Buffalo	Kickoff	Diggs 19-yard pass from Allen	8	68	4:37	TD	16-7	3	10:23
at Buffalo	Punt	Davis 13-yard pass from Allen	4	57	2:05	TD	23-7	3	7:02
at Buffalo	Kickoff	Bass 23-yard field goal	11	61	4:11	FG	26-15	4	8:07
at Cincinnati	Fumble	Seibert 34-yard field goal	6	9	4:04	FG	3-0	1	5:12
at Cincinnati at Cincinnati	Fumble	Bernard 4-yard run	7	38	3:44	TD	10-0	2	12:05
at Cincinnati	Interception	Bernard 14-yard pass from Finley	3	26	1:32	TD	17-0	2	4:20
at Cincinnati at Cincinnati	Punt	Finley 23-yard run	9	75	5:54	TD	24-10	4	11:21
ut CHICHHIAH	Downs	Seibert 33-yard field goal	7	9	1:40	FG	27-17	7	0:12

y @Steelers
 y @SteelersPRDept
 f /Steelers
 Q @Steelers
 ♣ @Steelers







2020 OPPONENT SCORING DRIVES

	OPPONENTS OPPONENTS										
Opponent	Obtained	Scoring Play	Plays	Yards	Drive Time	Score	Score	Qtr	Time Remaining		
INDIANAPOLIS	Punt	Taylor 6-yard run	9	70	4:45	TD	7-0	1	9:48		
INDIANAPOLIS	Kickoff	Taylor 1-yard run	12	85	7:12	TD	14-7	2	6:35		
INDIANAPOLIS	Punt	Pascal 42-yard pass from Rivers	2	43	0:48	TD	21-7	2	4:02		
INDIANAPOLIS	Kickoff	Blankenship 28-yard field goal	10	60	5:37	FG	24-7	3	9:23		
at Cleveland	Punt	Chubb 47-yard run	6	85	2:41	TD	0-7	1	9:29		
at Cleveland	Punt	Parkey 23-yard field goal	10	70	4:20	FG	0-10	2	9:45		
at Cleveland	Kickoff	Hooper 2-yard pass from Mayfield	8	76	4:41	TD	9-17	3	3:48		
at Cleveland	Interception	Landry 3-yard run	4	20	1:34	TD	9-24	4	14:57		



2020 THIRD/FOURTH DOWN CONVERSIONS

		FOURTH	FOURTH DOWN				
Date	Opponent	Made	THIRD D	Pct.	Made	Att.	Pct.
Sept. 14	STEELERS	8	15	53.0%	1	1	100.0%
лера 11	at New York Giants	8	15	53.0%	1	1	100.0%
	deriew fork dianes		13	33.070	'	'	100.070
Sept. 20	STEELERS	2	12	16.7%	1	2	50.0%
7 CP 11 Z 0	vs. Denver	5	15	33.3%	0	2	0.0%
	15. 5 cirrei			33.570			5.070
Sept. 27	STEELERS	8	18	44.0%	2	2	100.0%
	vs. Houston	5	12	42.0%	0	0	0.0%
Oct. 4	BYE						
)ct. 11	STEELERS	11	15	73.3%	0	0	0.0%
	vs. Philadelphia	10	14	71.4%	0	1	0.0%
					-		
)ct. 18	STEELERS	5	14	35.7%	2	2	100.0%
	vs. Cleveland	1	12	8.3%	0	3	0.0%
Oct. 25	STEELERS	13	18	72.2%	0	0	0.0%
	at Tennessee	5	13	38.5%	0	1	0.0%
lov. 1	STEELERS	3	9	33.3%	0	0	0.0%
	at Baltimore	8	15	53.3%	1	2	50.0%
				55.57.5		-	
Vov. 8	STEELERS	5	13	38.5%	0	2	0.0%
	at Dallas	8	17	47.1%	0	1	0.0%
lov.15	STEELERS	6	16	37.5%	0	0	0.0%
	vs. Cincinnati	0	13	0.0%	2	3	66.7%
Nov. 22	STEELERS	7	17	41.2%	1	1	100.0%
	at Jacksonville	4	13	30.8%	0	1	0.0%
Dec. 2	STEELERS	3	13	23.1%	0	2	0.0%
	vs. Baltimore	6	14	42.9%	1	1	100.0%
Dec. 7	STEELERS	6	15	40.0%	0	2	0.0%
	vs. Washington	4	17	23.5%	0	1	0.0%
Dec.13	STEELERS	1	10	10.0%	0	0	0.0%
	at Buffalo	7	14	50.0%	0	0	0.0%
Dec. 21	STEELERS	4	16	25.0%	1	2	50.0%
	at Cincinnati	4	14	28.6%	0	0	0.0%
Dec. 27	STEELERS	4	11	36.4%	0	1	0.0%
	vs. Indianapolis	5	13	38.5%	0	1	0.0%
an. 3	STEELERS	8	17	47.1%	2	2	100.0%
	at Cleveland	6	12	50.0%	0	2	0.0%













2020 Final Regular-Season

Miscellaneous Statistics

- **♦ Steelers/Opponents Long Plays**
- **♦ Quarterback Sacks/Hurries/Pressures**
- **♦ Opposing Quarterbacks vs. Steelers**
- ★ Steelers vs. League (Differential)
- → Game-By-Game Offense/Defense
- → Steelers/Opponents Big Games
- ♦ Opening Drives By-The-Half
- → Player Stats Breakdown
- **♦** Forced Turnovers-Results/Game-By-Game
- Weekly Rankings





BIG PLAYS MIN. PASSING/KICKOFF RETURNS 25 YARDS; RUNS/PUNT RETURNS 15 YARDS								
		T						
Yards	Туре	TD	Player(s)	Opponent				
84	Pass	Yes	Ben Roethlisberger to Chase Claypool	DENVER (9/20)				
58	Run	No	James Conner	DENVER (9/20)				
58	Run	No	Ray-Ray McCloud	PHILADELPHIA (10/11)				
57	PR	No	Ray-Ray McCloud	at Tennessee (10/25)				
50	Pass	Yes	Ben Roethlisberger to James Washington	Washington (12/7)				
49	KR	No	Ray-Ray McCloud	DENVER (9/20)				
47	Pass	No	Mason Rudolph to Diontae Johnson	at Cleveland (1/3)				
46	Pass	No	Ben Roethlisberger to Diontae Johnson	CINCINNATI (11/15)				
42	Pass	No	Ben Roethlisberger to Diontae Johnson	at Dallas (11/8)				
41	Pass	No	Mason Rudolph to Chase Claypool	at Cleveland (1/3)				
41	Pass	No	Mason Rudolph to Diontae Johnson	at Cleveland (1/3)				
39	Pass	No	Ben Roethlisberger to Chase Claypool	at N.Y. Giants (9/14)				
39	Pass	Yes	Ben Roethlisberger to Diontae Johnson	INDIANAPOLIS (12/27)				
37	Pass	No	Ben Roethlisberger to Chase Claypool	at Cincinnati (12/21)				
36	Pass	No	Ben Roethlisberger to Chase Claypool	CLEVELAND (10/11)				
35	Pass	Yes	Ben Roethlisberger to Chase Claypool	PHILADELPHIA (10/11)				
34	Pass	No	Ben Roethlisberger to Chase Claypool	INDIANAPOLIS (12/27)				
33	KR	No	Ray-Ray McCloud	at N.Y. Giants (9/14)				
32	Pass	Yes	Ben Roethlisberger to Chase Claypool	PHILADELPHIA (10/11				
31	Pass	Yes	Ben Roethlisberger to JuJu Smith-Schuster	at Dallas (11/8)				
31	Pass	Yes	Ben Roethlisberger to Chase Claypool	at Jacksonville (11/22)				
30	Run	No	Benny Snell Jr.	at N.Y. Giants (9/14)				
30	Pass	No	Ben Roethlisberger to James Washington	WASHINGTON (12/7)				
30	Pass	No	Ben Roethlisberger to Chase Claypool	WASHINGTON (12/7)				
29	KR	No	Ray-Ray McCloud	at Dallas (11/8)				
29	Run	No	Benny Snell Jr.	at Cincinnati (12/21)				
28	Pass	Yes	Mason Rudolph to Chase Claypool	at Cleveland (1/3)				
28	Pass	Yes	Ben Roethlisberger to Diontae Johnson	DENVER (9/20)				
28	Pass	Yes	Ben Roethlisberger to James Washington	CLEVELAND (10/11)				
28	KR	No	Ray-Ray McCloud	CLEVELAND (10/11)				
28	Pass	No	Ben Roethlisberger to JuJu Smith-Schuster	at Tennessee (10/25)				
28	KR	No	Ray-Ray McCloud	INDIANAPOLIS (12/27)				
27	Pass	No	Ben Roethlisberger to James Washington	CLEVELAND (10/11)				
27	Pass	No	Ben Roethlisberger to Eric Ebron	BALTIMORE (12/2)				
26	Pass	No	Mason Rudolph to JuJu Smith-Schuster	at Cleveland (1/3)				
26	KR	No	Ray-Ray McCloud	at Baltimore (11/1)				
25	Run	No	James Conner	PHILADELPHIA (10/11)				
25	Run	No	James Conner	HOUSTON (9/27)				
25	Run	No	James Conner	at Jacksonville (11/22)				
25	Pass	Yes	Ben Roethlisberger to JuJu Smith-Schuster	INDIANAPOLIS (12/27)				
24	Run	No	James Conner	at Tennessee (10/25)				
21	Run	No	Benny Snell Jr.	at N.Y. Giants (9/14)				
20	Run	No	Anthony McFarland Jr.	HOUSTON (9/27)				
18	PR	No	Diontae Johnson DENVER (9/20)					
18	Run	No	James Conner at Baltimore (11/1)					
17	PR	No	Ray-Ray McCloud CLEVELAND (10/11)					
17	Run	No	James Conner	at Jacksonville (11/22)				

	BIG RUN PLAYS					
	MIN. 15 YARDS					
Yards	Туре	TD	Player(s)	Opponent		
58	Run	No	James Conner	DENVER (9/20)		
58	Run	No	Ray-Ray McCloud	PHILADELPHIA (10/11)		
30	Run	No	Benny Snell Jr.	at N.Y. Giants (9/14)		
29	Run	No	Benny Snell Jr.	at Cincinnati (12/21)		
25	Run	No	James Conner	PHILADELPHIA (10/11)		
25	Run	No	James Conner	HOUSTON (9/27)		
25	Run	No	James Conner	at Jacksonville (11/22)		
24	Run	No	James Conner	at Tennessee (10/25)		
21	Run	No	Benny Snell Jr.	at N.Y. Giants (9/14)		
20	Run	No	Anthony McFarland Jr.	HOUSTON (9/27)		
18	Run	No	James Conner	at Baltimore (11/1)		
17	Run	No	James Conner	at Jacksonville (11/22)		
16	Run	No	James Conner	CINCINNATI (11/16)		

			MIN. 25 YARDS	
Yards	Туре	TD	Player(s)	Opponent
84	Pass	Yes	Ben Roethlisberger to Chase Claypool	DENVER (9/20)
50	Pass	Yes	Ben Roethlisberger to James Washington	Washington (12/7)
47	Pass	No	Mason Rudolph to Diontae Johnson	at Cleveland (1/3)
46	Pass	No	Ben Roethlisberger to Diontae Johnson	CINCINNATI (11/15)
42	Pass	No	Ben Roethlisberger to Diontae Johnson	at Dallas (11/8)
41	Pass	No	Mason Rudolph to Chase Claypool	at Cleveland (1/3)
41	Pass	No	Mason Rudolph to Diontae Johnson	at Cleveland (1/3)
39	Pass	No	Ben Roethlisberger to Chase Claypool	at N.Y. Giants (9/14)
37	Pass	No	Ben Roethlisberger to Chase Claypool	at Cincinnati (12/21)
36	Pass	No	Ben Roethlisberger to Chase Claypool	CLEVELAND (10/11)
35	Pass	Yes	Ben Roethlisberger to Chase Claypool	PHILADELPHIA (10/11)
34	Pass	No	Ben Roethlisberger to Chase Claypool	INDIANAPOLIS (12/27)
32	Yes	Yes	Ben Roethlisberger to Chase Claypool	PHILADELPHIA (10/11)
31	Pass	Yes	Ben Roethlisberger to JuJu Smith-Schuster	at Dallas (11/8)
31	Pass	Yes	Ben Roethlisberger to Chase Claypool	at Jacksonville (11/22)
30	Pass	No	Ben Roethlisberger to James Washington	WASHINGTON (12/7)
30	Pass	No	Ben Roethlisberger to Chase Claypool	WASHINGTON (12/7)
27	Pass	No	Ben Roethlisberger to Eric Ebron	BALTIMORE (12/2)
28	Pass	Yes	Mason Rudolph to Chase Claypool	at Cleveland (1/3)
28	Pass	Yes	Ben Roethlisberger to Diontae Johnson	DENVER (9/20)
28	Pass	Yes	Ben Roethlisberger to James Washington	CLEVELAND (10/11)
28	Pass	No	Ben Roethlisberger to JuJu Smith-Schuster	at Tennessee (10/25)
27	Pass	No	Ben Roethlisberger to James Washington	CLEVELAND (10/11)
26	Pass	Yes	Ben Roethlisberger to JuJu Smith-Schuster	HOUSTON (9/27)
25	Pass	Yes	Ben Roethlisberger to JuJu Smith-Schuster	INDIANAPOLIS (12/27)



	BIG PUNT RETURN PLAYS					
	MIN. 15 YARDS					
Yards	Yards Type TD Player(s) Opponent					
57	PR	No	Ray-Ray McCloud	at Tennessee (10/25)		
18	PR	No	Diontae Johnson	DENVER (9/20)		
17	PR	No	Ray-Ray McCloud	CLEVELAND (10/11)		

17	PR	No	Ray-Ray McCloud	CLEVELAND (10/11)			
	BIG KICKOFF RETURN PLAYS						
	MIN. 25 YARDS						
Yards	Туре	TD	Player(s)	Opponent			
49	KR	No	Ray-Ray McCloud	DENVER (9/20)			
33	KR	No	Ray-Ray McCloud	at N.Y. Giants (9/14)			
29	KR	No	Ray-Ray McCloud	at Dallas (11/8)			
28	KR	No	Ray-Ray McCloud	CLEVELAND (10/11)			
28	KR	No	Ray-Ray McCloud	HOUSTON (9/27)			
28	KR	No	Ray-Ray McCloud	INDIANAPOLIS (12/27)			
26	KR	No	Ray-Ray McCloud	at Baltimore (11/1)			





MIM	OPPONENT BIG PLAYS MIN. PASSING/KICKOFF RETURNS 25 YARDS; RUNS/PUNT RETURNS 15 YARDS					
Yards Type TD Player(s) Opponent						
74	Run	Yes	Miles Sanders	PHILADELPHIA (10/11		
73	Pass	Yes	Ryan Tannehill to A.J. Brown	at Tennessee (10/25)		
73 73	PR	No	C.J. Goodwin			
	1			at Dallas (11/8)		
70	Pass	Yes	Trace McSorley to Marquise Brown	BALTIMORE (12/2)		
64 54	KR	No	Rico Dowdle	at Dallas (11/8)		
54	Pass	No	Joe Burrow to Tee Higgins	CINCINNATI (11/15)		
47	Run	Yes	Nick Chubb	at Cleveland (1/3)		
42	Pass	Yes	Phillip Rivers to Zach Pascal	INDIANAPOLIS (12/27)		
42	Pass	No	Baker Mayfield to Rashard Higgins	at Cleveland (1/3)		
41	Pass	Yes	Daniel Jones to Darius Slayton	at N.Y. Giants (9/14)		
39	Pass	No	Lamar Jackson to Devin Duvernay	at Baltimore (11/1)		
39	Run	No	Shawn Williams	CINCINNATI (11/15)		
39	Run	No	Robert Griffin III	BALTIMORE (12/2)		
38	Pass	No	Daniel Jones to Saquon Barkley	at N.Y. Giants (9/14)		
37	Pass	No	Carson Wentz to J.J. Arcega-Whiteside	PHILADELPHIA (10/11		
36	Pass	No	Baker Mayfield to Austin Hooper	CLEVELAND (10/18)		
35	KR	No	Andre Roberts	at Buffalo (12/13)		
34	Pass	No	Lamar Jackson to Willie Snead	at Baltimore (11/1)		
34	Pass	No	Deshaun Watson to Randall Cobb	HOUSTON (9/27)		
32	Pass	No	Lamar Jackson to Willie Snead	at Baltimore (11/1)		
32	Pass	No	Garrett Gilbert to Amari Cooper	at Dallas (11/8)		
32	Pass	No	Garrett Gilbert to CeeDee Lamb	at Dallas (11/8)		
31	KR	No	Andre Roberts	at Buffalo (12/13)		
31	Pass	No	Carson Wentz to Travis Fulgham	PHILADELPHIA (10/11		
31	Pass	No	Alex Smith to Cam Sims	WASHINGTON (12/7)		
30	Pass	No	Alex Smith to Cam Sims	WASHINGTON (12/7)		
30	Pass	No	Alex Smith to Logan Thomas	WASHINGTON (12/7)		
30	Pass	No	Ryan Finley to A.J. Green	at Cincinnati (12/21)		
28	Run	No	J.K. Dobbins	at Baltimore (11/1)		
28	Pass	Yes	Deshaun Watson to Randall Cobb	HOUSTON (9/27)		
28	Run	No	Baker Mayfield	at Cleveland (1/3)		
27	KR	No	Andre Roberts	at Buffalo (12/13)		
27	KR	No	DeAndre Carter	HOUSTON (9/27)		
26	Pass	No	Phillip Rivers to Michael Pittman	INDIANAPOLIS (12/27		
26	KR	No	Donovan Peoples-Jones	CLEVELAND (10/18)		
26	PR	No	Nyheim Hines	INDIANAPOLIS (12/27)		
25	Pass	No	Alex Smith to Cam Sims	WASHINGTON (12/7)		
25	Run	No	Gus Edwards	at Baltimore (11/1)		
25	Pass	No	Phillip Rivers to T.Y. Hilton	INDIANAPOLIS (12/2)		
25	KR	No	Ashton Dulin	INDIANAPOLIS (12/2)		
24	Pass	No	Case Keenum to Jarvis Landry	CLEVELAND (10/18)		
20	Run	No	Gus Edwards	at Baltimore (11/1)		
20	PR	No	Jabrill Peppers	at N.Y. Giants (9/14)		
20	Run	No	Tony Pollard	at Dallas (11/8)		
19	Run	No	Dontrel Hilliard	CLEVELAND (10/18)		
19	Run	No	Justice Hill	BALTIMORE (12/2)		
18	Run	No	Jonathan Taylor	INDIANAPOLIS (12/27		
17	Run	No	Derrick Henry James Robinson	at Tennessee (10/25) at Jacksonville (11/22)		

	OPPONENT BIG RUN PLAYS					
	MIN. 15 YARDS					
Yards	Туре	TD	Player(s)	Opponent		
74	Run	Yes	Miles Sanders	PHILADELPHIA (10/11)		
47	Run	Yes	Nick Chubb	at Cleveland (1/3)		
39	Run	No	Shawn Williams	CINCINNATI (11/15)		
39	Run	No	Robert Griffin III	BALTIMORE (12/2)		
20	Run	No	Tony Pollard	at Dallas (11/8)		
19	Run	No	Dontrel Hilliard	CLEVELAND (10/18)		
19	Run	No	Justice Hill	BALTIMORE (12/2)		
18	Run	No	Jonathan Taylor	INDIANAPOLIS (12/27)		
17	Run	No	Melvin Gordon III	DENVER (9/20)		
17	Run	No	Derrick Henry	at Tennessee (10/25)		
17	Run	No	James Robinson	at Jacksonville (11/22)		
16	Run	No	Melvin Gordon III	DENVER (9/20)		
15	Run	No	Samaje Perine	CINCINNATI (11/15)		

OPPONENT BIG PASS PLAYS

			MIN. 25 YARDS	
Yards	Туре	TD	Player(s)	Opponent
73	Pass	Yes	Ryan Tannehill to A.J. Brown	at Tennessee (10/25)
70	Pass	Yes	Trace McSorley to Marquise Brown	BALTIMORE (12/2)
54	Pass	No	Joe Burrow to Tee Higgins	CINCINNATI (11/15)
45	Pass	No	Jeff Driskel to Courtland Sutton	DENVER (9/20)
42	Pass	Yes	Phillip Rivers to Zach Pascal	INDIANAPOLIS (12/27)
42	Pass	No	Baker Mayfield to Rashard Higgins	at Cleveland (1/3)
41	Pass	Yes	Daniel Jones to Darius Slayton	at N.Y. Giants (9/14)
38	Pass	No	Daniel Jones to Saquon Barkley	at N.Y. Giants (9/14)
37	Pass	No	Carson Wentz to J.J. Arcega-Whiteside	PHILADELPHIA (10/11)
36	Pass	No	Baker Mayfield to Austin Hooper	CLEVELAND (10/18)
34	Pass	No	Deshaun Watson to Randall Cobb	HOUSTON (9/27)
32	Pass	No	Garrett Gilbert to Amari Cooper	at Dallas (11/8)
32	Pass	No	Garrett Gilbert to CeeDee Lamb	at Dallas (11/8)
31	Pass	No	Carson Wentz to Travis Fulgham	PHILADELPHIA (10/11)
31	Pass	No	Alex Smith to Cam Sims	WASHINGTON (12/7)
30	Pass	No	Alex Smith to Cam Sims	WASHINGTON (12/7)
30	Pass	No	Alex Smith to Logan Thomas	WASHINGTON (12/7)
30	Pass	No	Ryan Finley to A.J. Green	at Cincinnati (12/21)
28	Pass	Yes	Deshaun Watson to Randall Cobb	HOUSTON (9/27)
26	Pass	No	Phillip Rivers to Michael Pittman	INDIANAPOLIS (12/27)
25	Pass	No	Alex Smith to Cam Sims	WASHINGTON (12/7)
25	Pass	No	Phillip Rivers to T.Y. Hilton	INDIANAPOLIS (12/27)
24	Pass	No	Case Keenum to Jarvis Landry	CLEVELAND (10/18)



	OPPONENT BIG PUNT RETURN PLAYS				
	MIN. 15 YARDS				
Yards	Туре	TD	Player(s)	Opponent	
73	PR	No	C.J. Goodwin	at Dallas (11/8)	
26	PR	No	Nyheim Hines	INDIANAPOLIS (12/27)	
20	PR	No	Jabrill Peppers	at N.Y. Giants (9/14)	

	OPPONENT BIG KICKOFF RETURN PLAYS				
			MIN. 25 YARDS		
Yards	Туре	TD	Player(s)	Opponent	
64	KR	No	Rico Dowdle	at Dallas (11/8)	
35	KR	No	Andre Roberts	at Buffalo (12/13)	
31	KR	No	Andre Roberts	at Buffalo (12/13)	
28	KR	No	Ashton Dulin	INDIANAPOLIS (12/27)	
27	KR	No	Andre Roberts	at Buffalo (12/13)	

	OF	PONE	NT BIG KICKOFF RETURN P	LAYS		
	MIN. 25 YARDS					
27	KR	No	DeAndre Carter	HOUSTON (9/27)		
26	KR	No	Donovan Peoples–Jones	CLEVELAND (10/18)		
25	KR	No	Ashton Dulin	INDIANAPOLIS (12/27)		









		QUARTERBACK SACKS (56-384)		
Opponent (Date)	Total Sacks-Yards	Player (sack-yards)		
at N.Y. Giants (Sept. 14)	3-17	Stephon Tuitt (1.0-1), Mike Hilton (1.0-9), Vince Williams (1.0-7)		
DENVER (Sept. 20)	7-61	T.J. Watt (2.5-20), Mike Hilton (1.0-8), Terrell Edmunds (1.0-11), Bud Dupree (1.0-8), Tyson Alualu (1.0-10), Cameron Heyward (0.5-4)		
HOUSTON (Sept. 27)	5-33	Bud Dupree (1.5-3), Stephon Tuitt (1.0-8), T.J. Watt (1.0-11), Vince Williams (1.0-8), Devin Bush (0.5-3)		
PHILADELPHIA (Oct. 11)	5-34	Stephon Tuitt (1.5-8), T.J. Watt (1.0-8), Mike Hilton (1.0-8), Cameron Heyward (1.0-5), Bud Dupree (0.5-5)		
CLEVELAND (Oct. 18)	4-20	Bud Dupree (2.0-13), Cam Sutton (1.0-0), Stephon Tuitt (0.5-3.5), Devin Bush (0.5-3.5)		
at Tennessee (Oct. 25)	2-10	T.J. Watt (1.0-7), Vince Williams (1.0-3)		
at Baltimore (Nov. 1)	4-16	Stephon Tuitt (2.0-15), T.J. Watt (1.0-0), Bud Dupree (1.0-1)		
at Dallas (Nov. 8)	2-23	Alex Highsmith (1.0-6); Cameron Heyward (0.5-8.5); T.J. Watt (0.5-8.5)		
CINCINNATI (Nov. 15)	4-28	T.J. Watt (2.0-15); Bud Dupree (1.0-7); Robert Spillane (1.0-6)		
at Jacksonville (Nov. 22)	2-18	Stephon Tuitt (1.0-9); Bud Dupree (1.0-9)		
BALTIMORE (Dec. 2)	3-20	T.J. Watt (2.0-12); Cameron Heyward (1.0-8)		
WASHINGTON (Dec. 7)	3-23	T.J. Watt (1.0-7); Robert Spillane (1.0-9); Stephon Tuitt (1.0-7)		
at Buffalo (Dec. 13)	1-8	Tyson Alualu (1.0-8)		
at Cincinnati (Dec. 21)	2-11	T.J. Watt (1.0-11); Stephon Tuitt (1.0-0)		
INDIANAPOLIS (Dec. 27)	5-32	J. Watt (2.0–13); Avery Williamson (1.0–8); Cameron Heyward (1.0–3); Stephon Tuitt (1.0–8)		
at Cleveland (Jan. 3)	4-30	Alex Highsmith (1.0-10); Jayrone Elliott (1.0-7); Stephon Tuitt (1.0-4); Chris Wormley (1.0-9)		
at Clevelaliu (Jali. 3)	4-30			
		QUARTERBACK HITS (136)		
Opponent (Date)	Total Hits	Player (number)		
at N.Y. Giants (Sept. 14)	8	T.J. Watt (2), Mike Hilton (2), Bud Dupree (1), Vince Williams (1), Stephon Tuitt (1), Tyson Alualu (1)		
DENVER (Sept. 20)	19	T.J. Watt (4), Cameron Heyward (4), Bud Dupree (3), Stephon Tuitt (3), Mike Hilton (2), Tyson Alualu (2), Terrell Edmunds (1)		
HOUSTON (Sept. 27)	12	Stephon Tuitt (4), T.J. Watt (4), Bud Dupree (2), Devin Bush (1), Vince Williams (1)		
PHILADELPHIA (Oct. 11)	11	Stephon Tuitt (3), T.J. Watt (3), Bud Dupree (2), Mike Hilton (1), Cameron Heyward (1), Vince Williams (1)		
CLEVELAND (Oct. 18)	7	Bud Dupree (2), Stephon Tuitt (2), Devin Bush (1), Chris Wormley (1), Cameron Heyward (1)		
at Tennessee (Oct. 25)	6	Stephon Tuitt (2), Cameron Heyward (1), Chris Wormley (1), T.J. Watt (1), Vince Williams (1)		
at Baltimore (Nov. 1)	9	T.J. Watt (5), Stephon Tuitt (3), Isaiah Buggs (1)		
at Dallas (Nov. 8)	9	Cameron Heyward (3); T.J. Watt (3); Henry Mondeaux (1); Alex Highsmith (1); Bud Dupree (1)		
CINCINNATI (Nov. 15)	9	T.J. Watt (4); Bud Dupree (2); Cameron Heyward (2); Robert Spillane (1)		
at Jacksonville (Nov. 22)	7	T.J. Watt (2); Bud Dupree (2); Cam Heyward (1); Stephon Tuitt (1); Henry Mondeaux (1)		
BALTIMORE (Dec. 2)	5	T.J. Watt (3); Cameron Heyward (1); Tyson Alualu (1)		
WASHINGTON (Dec. 7)	10	T.J. Watt (4); Cameron Heyward (2); Robert Spillane (2); Marcus Allen (1); Stephon Tuitt (1)		
at Buffalo (Dec. 13)	5	T.J. Watt (2); Alex Highsmith (1); Tyson Alualu (1); Avery Williamson (1)		
at Cincinnati (Dec. 21)	6	Stephon Tuitt (3); Marcus Allen (1); Alex Highsmith (1); T.J. Watt (1)		
INDIANAPOLIS (Dec. 27)	7	Alex Highsmith (2); Stephon Tuitt (2); Avery Williamson (1); Cameron Heyward (1); T.J. Watt (1)		
at Cleveland (Jan. 3)	4	Alex Highsmith (1); Jayrone Elliott (1); Stephon Tuitt (1); Chris Wormley (1)		
		PASSES DEFENSED (85)		
Opponent (Date)	Total Passes Defensed	Player (number)		
at N.Y. Giants (Sept. 14)	5	T.J. Watt (2), Bud Dupree (1), Cameron Heyward (1), Mike Hilton (1)		
DENVER (Sept. 20)	6	Tyson Alualu (1), Devin Bush (1), Terrell Edmunds (1), Joe Haden (1), Mike Hilton (1), Steven Nelson (1)		
HOUSTON (Sept. 27)	3	Tyson Alualu (1), Devin Bush (1), Mike Hilton (1)		
PHILADELPHIA (Oct. 11)	5	Steven Nelson (2), Terrell Edmunds (1), Joe Haden (1), Cameron Heyward (1)		
CLEVELAND (Oct. 18)	7	Joe Haden (3), Minkah Fitzpatrick (1), Cam Sutton (1), Terrell Edmunds (1), Tyson Alualu (1)		
at Tennessee (Oct. 25)	6	Cam Sutton (2), Terrell Edmunds (2), Joe Haden (1), T.J. Watt (1)		
at Baltimore (Nov. 1)	4	Robert Spillane (2), Minkah Fitzpatrick (1), Alex Highsmith (1)		
at Dallas (Nov. 8)	5	T.J. Watt (3); Minkah Fitzpatrick (2)		
CINCINNATI (Nov. 15)	4	Joe Haden (3); Steven Nelson (1)		
at Jacksonville (Nov. 22)	8	Minkah Fitzpatrick (2); Terrell Edmunds (2); Bud Dupree (1); Cam Sutton (1); Stephon Tuitt (1); Tyson Alualu (1)		
BALTIMORE (Dec. 2)	3			
WASHINGTON (Dec. 7)	8	Minkah Fitzpatrick (2); Joe Haden (1) Robert Spillane (2); Mike Hilton (1); Terrell Edmunds (1); Joe Haden (1); Cam Sutton (1); Minkah Fitzpatrick (1); Cameron Heyward (1)		
at Buffalo (Dec. 13)	9	Cameron Sutton (3); Steven Nelson (3); Cameron Heyward (1); Mike Hilton (1); T.J. Watt (1)		
	4			
at Cincinnati (Dec. 21)		Steven Nelson (2); Joe Haden (1); Cameron Sutton (1) Miko Hitton (2); Minkoh Eitznatrick (1); Stephen Tuitt (1)		
INDIANAPOLIS (Dec. 27)	4	Mike Hilton (2); Minkah Fitzpatrick (1); Stephon Tuitt (1) Saap Davis (1): Minkah Fitzpatrick (1); Stephon Tuitt (1) Saap Davis (1): Minkah Fitzpatrick (1); Stephon Tuitt (1) Saap Davis (1): Minkah Fitzpatrick (1); Stephon Tuitt (1) Saap Davis (1): Minkah Fitzpatrick (1); Stephon Tuitt (1) Saap Davis (1): Minkah Fitzpatrick (1); Stephon Tuitt (1) Saap Davis (1): Minkah Fitzpatrick (1); Stephon Tuitt (1) Saap Davis (1): Minkah Fitzpatrick (1); Stephon Tuitt (1) Saap Davis (1): Minkah Fitzpatrick (1); Stephon Tuitt (1) Saap Davis (1): Minkah Fitzpatrick (1); Stephon Tuitt (1) Saap Davis (1): Minkah Fitzpatrick (1); Stephon Tuitt (1) Saap Davis (1): Minkah Fitzpatrick (1); Stephon Tuitt (1) Saap Davis (1): Minkah Fitzpatrick (1); Stephon Tuitt (1) Saap Davis (1): Minkah Fitzpatrick (1); Stephon Tuitt (1) Saap Davis (1): Minkah Fitzpatrick (1); Stephon Tuitt (1); S		
at Cleveland (Jan. 3)	4	Sean Davis (1); Minkah Fitzpatrick (1); Steven Nelson (1); Tyson Alualu (1)		



QUART	ERBACK SACKS	QUAR'	TERBACK HITS	PASS	ES DEFENSED
Player	Total	Player	Total	Player	Total
T.J. Watt	15.0	T.J. Watt	41	Joe Haden	12
Stephon Tuitt	11.0	Stephon Tuitt	25	Minkah Fitzpatrick	11
Bud Dupree	8.0	Cameron Heyward	18	Steven Nelson	9
Cameron Heyward	4.0	Bud Dupree	15	Cam Sutton	8
Mike Hilton	3.0	Alex Highsmith	6	Terrell Edmunds	8
Vince Williams	3.0	Mike Hilton	5	Mike Hilton	7
Robert Spillane	2.0	Tyson Alualu	5	T.J. Watt	7
Tyson Alualu	2.0	Vince Williams	4	Tyson Alualu	5
Alex Highsmith	2.0	Robert Spillane	3	Robert Spillane	4
Terrell Edmunds	1.0	Chris Wormley	3	Cameron Heyward	3
Devin Bush	1.0	Devin Bush	2	Devin Bush	3
Cameron Sutton	1.0	Henry Mondeaux	2	Stephon Tuitt	3
Chris Wormley	1.0	Marcus Allen	2	Bud Dupree	2
Avery Williamson	1.0	Avery Williamson	2	Alex Highsmith	1
Jayrone Elliott	1.0	Terrell Edmunds	1	Sean Davis	1
		Isaiah Buggs	1		
		Jayrone Elliott	1		

y @Steelers
 y @Steelers
 Q @Steelers
 Q @Steelers













		UP	טמוכטץ	UAKIER	BACK2 /	is. Steel	EK5				
Opponent (Date)	Quarterback	Att.	Cpm.	Pct.	Yds.	Yds./Att.	TD	Int.	Sck.	Yds.	Rtg.
at N.Y. Giants (Sept. 14)	Daniel Jones	26	41	63.4	279	6.8	2	2	3	17	79.2
DENVER (Sept. 20)	Drew Lock	39	19	48.7	276	7.1	2	1	7	61	78.6
	Jeff Driskel										
HOUSTON (Sept. 27)	Deshaun Watson	19	27	70.4	264	9.8	2	1	5	33	110.7
PHILADELPHIA (Oct. 11)	Carson Wentz	20	35	75.7	258	7.4	2	2	5	34	75.7
CLEVELAND (Oct. 18)	Baker Mayfield	28	15	53.6	165	5.9	1	2	4	20	53.4
	Case Keenum										
at Tennessee (Oct. 25)	Ryan Tannehill	18	31	58.1	220	7.1	2	0	2	10	101.5
	Brett Kern										
at Baltimore (Nov. 1)	Lamar Jackson	13	28	46.4	208	7.4	2	2	4	16	65.8
at Dallas (Nov. 8)	Garrett Gilbert	21	38	55.2	243	6.4	1	1	2	23	72.6
CINCINNATI (Nov. 15)	Joe Burrow	21	40	52.5	213	5.3	1	0	4	28	76.4
at Jacksonville (Nov. 22)	Jake Luton	16	37	43.2	151	4.1	0	4	2	18	15.5
BALTIMORE (Dec. 2)	Robert Griffin III	7	12	58.3	33	2.8	0	1	3	20	28.5
	Trace McSorley	2	6	33.3	77	12.8	1	0	0	0	121.5
WASHINGTON (Dec. 7)	Alex Smith	31	46	67.4	296	6.4	1	0	3	23	92.3
at Buffalo (Dec. 13)	Josh Allen	43	24	55.8	238	5.5	2	1	1	8	77.5
at Cincinnati (Dec. 21)	Ryan Finley	7	13	53.8	89	6.8	1	0	2	11	101.1
NDIANAPOLIS (Dec. 27)	Philip Rivers	22	35	62.9	270	7.7	1	1	5	32	84.2
at Cleveland (Jan. 3)	Baker Mayfield	17	27	63.0	196	7.3	1	0	4	30	97.1

www.steelers.com



	OFFENSE		
Team	Pittsburgh	NFL	Difference
Yards / Game	334.6	359.0	-24.4
Yards / Play	5.13	5.58	-0.45
Rushing Yards / Game	84.4	118.9	-34.5
Rushing Yards / Play	3.62	4.41	-0.79
Passing Yards / Game	250.2	240.2	10
Passing Yards / Play	6.10	6.82	-0.72
Interception Rate	1.68%	2.19%	-0.51%
Sacks / Pass Attempt	2.13%	6.30%	-4.17%
First Downs / Game	20.1	21.7	-1.6
Punt Return Avg	9.6	8.8	0.8
Kickoff Return Avg	23.1	22.5	0.6
Field Goals Made	95.83%	84.58%	11.25%
3rd Down Pct	42.17%	41.64%	0.53%
4th Down Pct	52.63%	55.02%	-2.39%
Red Zone Pct	63.46%	61.20%	2.26%
Goal to Go%	70.97%	75.37%	-4.40%
Avg Possession Time	30:49		
Points / Game	26.0	24.8	1.2

	DEFENSE		
Team	Pittsburgh	NFL	Difference
Yards / Game	305.8	359.0	-53.2
Yards / Play	4.91	5.58	-0.67
Rushing Yards / Game	111.4	118.9	-7.5
Rushing Yards / Play	4.31	4.41	-0.1
Passing Yards / Game	194.4	240.2	-45.8
Passing Yards / Play	5.91	6.82	-0.91
Interception Rate	3.42%	2.19%	1.23%
Sacks / Pass Attempt	10.65%	6.30%	4.35%
First Downs / Game	17.6	21.7	-4.1
Punt Return Avg	10.0	8.8	1.2
Kickoff Return Avg	22.1	22.5	-0.4
3rd Down Pct	37.39%	41.64%	-4.25%
4th Down Pct	25.00%	55.02%	-30.02%
Red Zone Pct	55.56%	61.20%	-5.64%
Goal to Go%	69.23%	75.37%	-6.14%
Points / Game	19.5	24.8	-5.3

							NFL	RANKING	S (OF	ENSE)						
Tota	Yards	Rushin	g Yards	Passin	g Yards				Retur				Pct.				
/Game	/Play	/Game	/Play	/Game	/Play	Interception Rate	Sacks / Pass Attempt	First Downs / Game	Punting	Kickoff	Field Goals Made	3rd Down	4th Down	Red Zone	Goal to Go%	Avg. Poss. Time	Points / Game
334.6 (24t)	5.13 (26)	84.4 (32)	3.62 (32)	250.2 (15)	6.10 (25)	1.68% (8)	2.13% (1)	20.1 (26t)	9.6 (12)	23.1 (12)	95.83% (4)	42.17% (14)	52.63% (23)	63.46% (11)	70.97% (24)	30:49 (13)	26.0
							AFC I	RANKING	S (OF	ENSE]						
Tota	Yards	Rushin	g Yards	Passin	g Yards				Retur	n Avg.			Pct.				
/Game	/Play	/Game	/Play	/Game	/Play	Interception Rate	Sacks / Pass Attempt	First Downs / Game	Punting	Kickoff	Field Goals Made	3rd Down	4th Down	Red Zone	Goal to Go%	Avg. Poss. Time	Points / Game
334.6 (12)	5.13 (14)	84.4 (16)	3.62 (16)	250.2 (7)	6.10 (13)	1.68% (6)	2.13% (1)	20.1 (12)	9.6 (9)	23.1 (7)	95.83% (1)	42.17% (9)	52.63% (11)	63.46% (3)	70.97% (12)	30:49 (8)	26.0
							NFL I	RANKING	S (DEI	ENSE]						
Tota	l Yards	Rushin	g Yards	Passin	g Yards				Retur	n Avg.			Pct.			Diff/	Game
/Game	/Play	/Game	/Play	/Game	/Play	Interception Rate	Sacks / Pass Attempt	First Downs / Game	Punting	Kickoff	3rd Down	4th Down	Red Zone	Goal to Go%	Points / Game	Points	Yards
305.8 (3)	4.91 (3)	111.4 (11)	4.31 (13)	194.4 (3)	5.91 (3)	3.42% (2)	10.65% (1)	17.6 (2)	10.0 (24)	22.1 (15)	37.39% (5)	25.00% (1)	55.56% (6)	69.23% (7)	19.5	6.5 (7)	28.8 (12
							AFC I	RANKING	S (DEI	ENSE)			'			
Tota	l Yards	Rushin	g Yards	Passin	g Yards				Retur	n Avg.			Pct.			Diff/	Game
/Game	/Play	/Game	/Play	/Game	/Play	Interception Rate	Sacks / Pass Attempt	First Downs / Game	Punting	Kickoff	3rd Down	4th Down	Red Zone	Goal to Go%	Points / Game	Points	Yards
305.8 (1)	4.91 (1)	111.4 (4)	4.31 (4)	194.4 (1)	5.91 (1)	3.42% (2)	10.65% (1)	17.6 (1)	10.0 (13)	22.1 (8)	37.39% (3)	25.00% (1)	55.56% (2)	69.23% (2)	19.5	6.5 (4)	28.8 (6)



2020 GAME-BY-GAME OFFENSIVE STATS

Game	@ NYG	DEN	HOU	PHI	CLE	@TEN	@BLT	@DAL	CIN	@JAX	BLT	WAS	@BUF	@CIN	IND	@CLE
Points	26	26	28	38	38	27	28	24	36	27	19	17	15	17	28	22
1st Qtr	3	7	3	7	10	7	7	0	12	0	6	0	0	0	0	0
2nd Qtr	13	10	14	10	14	17	0	9	10	17	6	14	7	0	7	6
3rd Qtr	0	0	3	14	7	3	14	0	7	0	0	0	0	10	7	3
4th Qtr	10	9	8	7	7	0	7	15	7	10	7	3	8	7	14	13
Overtime	0	0	0	0	0	0	0	0	0	0	0	0	0	0	0	0
TDs (Ru-P-Ret)	0-3-0	1-2-0	1-2-0	2-3-0	3-1-1	1-2-0	1-2-1	0-3-0	0-4-0	1-2-0	0-1-1	0-2-0	0-2-0	1-1-0	1-3-0	0-2-0
PATs (M/A)	2-3	3-3	2-2	5-5	5-5	3-3	4-4	0-2	3-3	3-3	1-2	2-2	1-1	2-2	4-4	1-1
2PT Convs (M/A)	0-0	0-0	1-1	0-0	0-0	0-0	0-0	0-1	0-1	0-0	0-0	0-0	1-1	0-0	0-0	0-1
FGs (M/A)	2-2	1-1	2-2	1-1	1-1	2-2	0-0	2-2	3-3	2-3	2-2	1-1	0-0	1-1	0-0	3-3
Safeties	0	1	0	0	0	0	0	0	0	0	0	0	0	0	0	0
First Downs	19	19	25	25	18	23	19	20	22	23	22	17	14	12	26	18
Rushing	5	4	10	7	12	6	3	2	2	7	5	1	3	5	4	5
Passing	14	15	13	13	5	15	11	15	17	12	16	13	10	6	18	13
	0	0	2	5	1	2	5	3	3	4	10	3	10	1	4	0
Penalty 3rd Down Conv (M/A)	8-15	2-12	8-18	11-15	5-14	13-18	3-9	5-13	6-16	7-17	6-14	6-15	1-10	4-16	4-11	8-17
3rd Down Conv Pct															36.36%	1
	53.33%	16.67%	44.44%	73.33%	35.71%	72.22%	33.33%	38.46%	37.50%	41.18%	42.86%	40.00%	10.00%	25.00%		47.06%
4th Down Conv (M/A)	1-1	1-2	2-2	0-0	2-2	0-0	0-0	0-2	0-0	1-1	0-2	0-2	0-0	1-2	0-1	2-2
4th Down Conv Pct	100.00%	50.00%	100.00%	0.00%	100.00%	0.00%	0.00%	0.00%	0.00%	100.00%	0.00%	0.00%	0.00%	50.00%	0.00%	100.00%
Red Zone Conv (M/A)	3-4	1-3	2-5	3-3	3-4	3-5	3-3	2-3	4-5	1-1	1-4	1-3	2-2	1-2	2-3	1-2
Red Zone Conv Pct	75.00%	33.33%	40.00%	100.00%	75.00%	60.00%	100.00%	66.67%	80.00%	100.00%	25.00%	33.33%	100.00%	50.00%	66.67%	50.00%
Goal to Go Conv (M/A)	0-0	1-2	1-3	3-3	3-3	2-2	2-2	0-0	2-2	1-1	1-4	1-2	1-1	1-2	2-3	1-1
Goal to Go Conv Pct	0.00%	50.00%	33.33%	100.00%	100.00%	100.00%	100.00%	0.00%	100.00%	100.00%	25.00%	50.00%	100.00%	50.00%	66.67%	100.00%
Total Net Yards	349	410	387	367	277	362	221	355	377	373	334	326	224	224	353	394
Total Off. Plays	64	64	76	67	62	74	50	63	66	73	71	67	55	62	64	65
Avg. Gain Per Play	5.5	6.4	5.1	5.5	4.5	4.9	4.4	5.6	5.7	5.1	4.7	4.9	4.1	3.9	5.5	6.1
Net Yards Rushing	141	109	169	136	129	94	48	46	44	106	68	21	47	86	20	85
Total Rushing Plays	30	22	38	32	37	25	16	18	20	27	20	14	17	23	14	20
Avg. Gain Per Rush	4.7	5.0	4.4	4.3	3.5	3.8	3.0	2.6	2.2	3.9	3.4	1.5	2.8	3.7	1.4	4.3
Net Yards Passing	208	301	218	231	148	268	173	309	333	267	266	305	177	158	333	309
Times Sacked	2	1	2	1	2	0	2	0	0	0	0	0	1	1	1	1
Yards Lost on Sacks	21	10	19	8	20	0	9	0	0	0	0	0	10	12	9	8
Gross Yards Passing	229	311	237	239	168	268	182	309	333	267	266	305	187	170	342	317
Pass Attempts	32	41	36	34	23	49	32	45	46	46	51	53	37	38	49	44
Pass Completions	21	29	23	27	15	32	21	31	27	32	36	33	21	20	34	26
Completion Pct	65.63%	70.73%	63.89%	79.41%	65.22%	65.31%	65.63%	68.89%	58.70%	69.57%	70.59%	62.26%	56.76%	52.63%	69.39%	59.09%
Avg. Gain Per Pass	6.1	7.2	5.7	6.6	5.9	5.5	5.1	6.9	7.2	5.8	5.2	5.8	4.7	4.1	6.7	6.9
Interceptions	0	1	0	0	0	3	0	0	0	1	1	1	2	1	0	1
Fumbles / Fum. Lost	3-1	2-1	1-0	1-1	0-0	2-0	3-1	0-0	0-0	0-0	3-1	2-0	1-0	3-2	1-0	0-0
Penalties	3	10	2	8	6	8	3	3	6	6	5	6	3	4	6	2
Penalty Yards	21	89	14	86	45	69	30	16	45	42	40	45	55	30	49	15
Punts	4	5	4	2	5	2	6	4	7	5	4	6	8	6	6	3
Gross Punting Average	45.8	41.8	44.3	41.5	41.8	50.0	42.2	50.8	49.3	43.2	44.3	44.3	39.8	52.2	48.0	43.3
Touchbacks	0	1	0	0	1	0	0	0	1	1	0	0	0	1	0	0
Inside20	1	2	1	1	1	2	2	1	4	2	2	2	2	1	3	2
Punts Blocked	0	0	0	0	0	0	0	0	0	0	0	0	0	0	0	0
Net Punting Average	36.0	34.8	40.0	41.0	36.6	47.5	39.7	30.3	44.6	37.2	42.0	42.8	37.9	46.0	37.5	42.0
Punt Returns	3	2	2	2	3	3	1	1	4	3	2	3	1	3	3	1
Punt Return Yards	13	25	25	12	37	83	5	0	60	19	6	28	0	19	21	3
Punt Return Avg.	4.3	12.5	12.5	6.0	12.3	27.7	5.0	0.0	15.0	6.3	3.0	9.3	0.0	6.3	7.	3.0
Fair Catches	1	0	2	0.0	2	1	2	1	1	2	3.0	3	1	2	0	1
Kickoff Returns	1	3	2	2	1	1	2	1	3	0	3	1	2	1	4	2
Kickoff Return Yards	33	88	47	48	28	17	48	29	49	0	52	22	40	30	76	53
Kickoff Return Yards Kickoff Return Avg.	33.0	29.3	23.5	24.0						-		32	ļ .		ļ ·	
	15511	1/91	1 23.3	1 Z4.U	28.0	17.0	24.0	29.0	16.3	0.0	17.3	32.0	20.0	30.0	19.0	26.5

y @Steelers
 y @Steelers
 Q @Steelers
 Q @Steelers





2020 GAME-BY-GAME DEFENSIVE STATS

Game	@ NYG	DEN	HOU	PHI	CLE	@TEN	@BLT	@DAL	CIN	@JAX	BLT	WAS	@BUF	@CIN	IND	@CLE
Points	16	21	21	29	7	24	24	19	10	3	14	23	26	27	24	24
1st Qtr	3	0	7	7	0	0	7	3	0	3	7	0	0	3	7	7
2nd Qtr	7	3	14	7	7	7	10	10	7	0	0	3	9	14	14	3
3rd Qtr	0	11	0	8	0	10	0	6	0	0	0	7	14	0	3	7
4th Qtr	6	7	0	7	0	7	7	0	3	0	7	13	3	10	0	7
Overtime	0	0	0	0	0	0	0	0	0	0	0	0	0	0	0	0
TDs (Ru-P-Ret)	0-2-0	0-2-0	1-2-0	2-2-0	0-1-0	1-2-0	1-2-0	0-1-0	0-1-0	0-0-0	1-1-0	1-1-0	0-2-1	2-1-0	2-1-0	2-1-0
PATs (M/A)	1-1	1-1	3-3	3-3	1-1	3-3	3-3	1-1	1-1	0-0	2-2	2-2	2-3	3-3	3-3	3-3
2PT Convs (M/A)	0-1	1-1	0-0	1-1	0-0	0-0	0-0	0-0	0-0	0-0	0-0	0-0	0-0	0-0	0-0	0-0
FGs (M/A)	1-1	2-3	0-0	0-1	0-0	1-2	1-1	4-4	1-1	1-1	0-0	3-3	2-2	2-3	1-1	1-1
Safeties	0	0	0	0	0	0	0	0	0	0	0	0	0	0	0	0
First Downs	20	23	13	20	12	15	25	19	16	14	10	18	21	13	21	21
Rushing	2	5	1	4	2	5	13	9	7	4	8	4	5	7	10	8
Passing	16	12	12	14	8	8	11	10	9	8	1	12	13	6	10	13
Penalty	2	6	0	2	2	2	1	0	0	2	1	2	3	0	1	0
3rd Down Conv (M/A)	8-15	5-15	5-12	10-14	1-12	5-13	8-15	8-17	0-13	4-13	3-13	4-17	7-14	4-14	5-13	6-12
3rd Down Conv Pct	53.33%	33.33%	41.67%	71.43%	8.33%	38.46%	53.33%	47.06%	0.00%	30.77%	23.08%	23.53%	50.00%	28.57%	38.46%	50.00%
4th Down Conv (M/A)	1-1	0-2	0-0	0-1	0-3	0-1	1-2	0-1	2-3	0-1	1-1	0-1	0-0	0-0	0-1	0-2
4th Down Conv Pct	100.00%	0.00%	0.00%	0.00%	0.00%	0.00%	50.00%	0.00%	66.67%	0.00%	100.00%	0.00%	0.00%	0.00%	0.00%	0.00%
Red Zone Conv (M/A)	1-3	1-4	2-2	3-3	1-1	2-2	3-5	0-2	1-2	0-1	1-2	2-3	2-5	2-4	2-3	2-3
Red Zone Conv Pct	33.33%	25.00%	100.00%	100.00%	100.00%	100.00%	60.00%	0.00%	50.00%	0.00%	50.00%	66.67%	40.00%	50.00%	66.67%	66.67%
Goal to Go Conv (M/A)	1-2	0-1	1-1	3-3	0-0	2-2	3-4	0-1	1-1	0-0	1-2	1-1	0-1	1-2	2-2	2-3
Goal to Go Conv Pct	50.00%	0.00%	100.00%	100.00%	0.00%	100.00%	75.00%	0.00%	100.00%	0.00%	50.00%	100.0%	0.00%	50.00%	100.00%	66.67%
Total Net Yards	291	319	260	336	220	292	457	364	324	206	219	318	334	230	365	358
Total Off. Plays	64	72	47	57	54	56	79	71	65	56	49	70	71	56	68	62
Avg. Gain Per Play	4.5	4.4	5.5	5.9	4.1	5.2	5.8	5.1	5.0	3.7	4.5	4.5	4.7	4.1	5.4	5.8
Net Yards Rushing	29	104	29	94	75	82	265	144	139	73	129	45	104	152	127	192
Total Rushing Plays	20	26	15	16	22	23	47	31	21	17	28	21	27	41	28	31
Avg. Gain Per Rush	1.5	4.0	1.9	5.9	3.4	3.6	5.6	4.6	6.6	4.3	4.6	2.1	3.9	3.7	4.5	6.2
Net Yards Passing	262	215	231	242	145	210	192	220	185	133	90	273	230	78	238	166
Times Sacked	3	7	5	5	4	2	4	2	4	2	3	3	1	2	5	4
Yards Lost on Sacks	17	61	33	34	20	10	16	23	28	18	20	23	8	11	32	30
Gross Yards Passing	279	276	264	276	165	220	208	243	213	151	110	296	238	89	270	196
Pass Attempts	41	39	27	36	28	31	28	38	40	37	18	46	43	13	35	27
Pass Completions	26	19	19	21	15	18	13	21	21	16	9	31	24	7	22	17
Completion Pct	63.41%	48.72%	70.37%	58.33%	53.57%	58.06%	46.43%	55.26%	52.50%	43.24%	50.00%	67.39%	55.81%	53.85%	62.86%	62.96%
Avg. Gain Per Pass	6.0	4.7	7.2	5.9	4.5	6.4	6.0	5.5	4.2	3.4	4.3	5.6	5.2	5.2	6.0	5.4
Interceptions	2	1	1	2	2	0	2	1	0	4	1	0	1	0	1	0
Fumbles / Fum. Lost	0-0	2-1	0-0	0-0	1-0	1-0	4-2	1-1	2-2	1-0	1-1	1-0	3-1	0-0	1-1	0-0
Penalties	4	4	4	9	7	7	9	7	6	8		9	7	2	9	4
Penalty Yards	25	30	49	84	55	73	110	70	65	105	86	62	48	16	83	19
Punts	5	4	6	2	6	4	3	2	9	6	7	7	5	7	5	3
Gross Punting Average	38.6	42.3	48.5	50.0	40.3	60.5	39.7	39.5	44.6	54.0	45.9	46.0	45.6	45.6	42.4	46.3
Touchbacks	0	0	0	0	0	0	0	0	0	1	0	0	0	0	0	0
Inside20	3	1	1	0	2	1	2	0	1	1	3	4	2	1	1	1
Punts Blocked	0	0	0	0	0	0	0	0	0	0	0	0	0	0	0	0
Net Punting Average	36.0	36.0	44.3	44.0	34.2	39.8	38.0	39.5	37.9	47.5	45.0	42.0	45.6	42.9	38.2	45.3
Punt Returns	3	2	3	1	2	1	1	3	2	2	2	1	2	2	3	2
Punt Return Yards	39	15	17	1	6	5	15	82	13	10	9	9	15	17	63	4
Punt Return Avg.	13.0	7.5	5.7	1.0	3.0	5.0	15.0	27.3	6.5	5.0	4.5	9.0	7.5	8.5	21.0	2.0
Fair Catches	10.0	2	0	1.0	1	1	3	1	0.5	1	2	4	3	3	21.0	1
Kickoff Returns	0	3	3	3	5	3	1	2	3	0	2	3	3	0	5	5
Kickoff Return Yards	0	56	57	48	102	43	20	87	63	0	44	72	93	0	103	120
Kickoff Return Avg.	0.0	18.7	19.0	16.0	20.4	14.3	20.0	43.5	21.0	0.0	22.0	24.0	31.0	0.0	20.6	24.0
Time of Possession	28:16	30:31	23:09	25:17	25:54	23:23	35:22	33:24	29:32	23:31	26:21	30:26	35:15	32:03	32:28	32:10

y @Steelers
 y @SteelersPRDept
 f /Steelers
 Q @Steelers
 ♣ @Steelers







Sept. 20 Denver Broncos

Team

at Dallas Cowboys

Cincinnati Bengals

Indianapolis Colts

at Cleveland Browns | Mason Rudolph

Washington Football

Nov. 8

Nov. 15

Dec. 7

Dec. 27

Jan. 3

2020 BIG GAMES

Date	Opponent	Player	No.	Yds.	Avg.	Lg.	TD
Sept. 14	at New York Giants	Benny Snell Jr.	19	113	5.9	30	0
Sept. 20	Denver Broncos	James Conner	16	106	6.6	59	1
Sept. 27	Houston Texans	James Conner	18	109	6.1	25	1
Oct. 18	Cleveland Browns	James Conner	20	101	5.1	14	1
	STEELER	S 100-YARD	RECE	IVING	GAM	ES	
Date	Opponent	Player	No.	Yds.	Avg.	Lg.	TD
Oct. 11	Philadelphia Eagles	Chase Claypool	7	110	15.7	35t	3
Nov. 15	Cincinnati Bengals	Diontae Johnson	6	116	19.3	46	1
	la dia anuilla la ausara	Diontae Johnson	12	111	9.3	23	0
Nov. 22	Jacksonville Jaguars						
Nov. 22 Jan. 3	at Cleveland Browns	Chase Claypool	5	101	20.2	41	1
Nov. 22 Jan. 3	at Cleveland Browns	Chase Claypool RS 300-YAR	-				1

Ben Roethlisberger 41

Ben Roethlisberger

Ben Roethlisberger

Ben Roethlisberger

Ben Roethlisberger

29

29

27

33

34

39

311

306

333

305

342

315

2-1

3-0

4-0

2-1

3-0

2-1

98.7

113.8

110.1

82.7

109.4

89.2

Date	Opponent	Player	No.	Yds.	Avg.	Lg.	TD
Nov. 1	at Baltimore Ravens	J.K. Dobbins	15	113	7.5	28	0
Jan. 3	at Cleveland Browns	Nick Chubb	14	108	7.7	47t	1
	OPPONEN	T 100-YARD	RECE	IVING	GAM	ES	
Date	Opponent	Player	No.	Yds.	Avg.	Lg.	TD
Sept. 14	at New York Giants	Darius Slayton	6	102	17.0	41t	2
Oct. 11	Philadelphia Eagles	Travis Fulgham	10	152	15.2	31	1
Oct. 25	at Tennessee Titans	A.J. Brown	6	153	25.5	73t	1
Nov. 1	at Baltimore Ravens	Willie Snead	5	106	21.2	24	0
Nov. 15	Cincinnati Bengals	Tee Higgins	7	115	16.4	54	1
Dec. 13	at Buffalo Bills	Stefon Diggs	10	130	13.0	23	1
	OPPONE	NT 300-YAR	D PAS	SING	GAME	S	
Date	Opponent	Player	Att.	Cpm.	Yds.	TD-Int.	Rtg.
		-					





2020 OPENING DRIVES

	FIRS	ST HALF			SECOND HALF	
Steelers (Date)	Points	1st Downs	Yards	Points	1st Downs	Yards
at N.Y. Giants (Sept. 14)	0	0	0	0	1	22
DENVER (Sept. 20)	0	0	8	0	1	5
HOUSTON (Sept. 27)	3	4	63	3	3	62
PHILADELPHIA (Oct. 11)	0	1	1	6	3	75
CLEVELAND (Oct. 18)	3	3	58	0	1	5
at Tennessee (Oct. 25)	7	6	75	3	2	54
at Baltimore (Nov. 1)	7	0	33	0	1	24
at Dallas (Nov. 8)	0	2	25	0	0	6
CINCINNATI (Nov. 15)	0	1	18	0	0	3
at Jacksonville (Nov. 22)	0	1	19	0	0	-1
BALTIMORE (Nov. 26)	0	0	5	0	1	44
WASHINGTON (Dec. 7)	0	0	9	0	1	3
at Buffalo (Dec. 13)	0	0	5	0	0	-9
at Cincinnati (Dec. 21)	0	0	2	6	2	67
INDIANAPOLIS (Dec. 27)	0	0	0	0	6	78
at Cleveland (Jan. 3)	0	1	24	3	1	52

	FIRST	HALF			SECOND HALF	
Opponent (Date)	Points	1st Downs	Yards	Points	1st Downs	Yards
at N.Y. Giants (Sept. 14)	0	2	35	0	6	87
DENVER (Sept. 20)	0	2	30	0	2	29
HOUSTON (Sept. 27)	0	0	5	0	0	6
PHILADELPHIA (Oct. 11)	0	0	-8	0	0	0
CLEVELAND (Oct. 18)	0	0	7	0	0	-16
at Tennessee (Oct. 25)	0	0	-6	0	0	-6
at Baltimore (Nov. 1)	0	0	4	0	0	0
at Dallas (Nov. 8)	3	3	65	3	3	50
CINCINNATI (Nov. 15)	0	0	-2	0	1	14
at Jacksonville (Nov. 22)	3	3	52	0	2	14
BALTIMORE (Nov. 26)	0	0	5	0	2	24
WASHINGTON (Dec. 7)	0	1	21	6	6	82
at Buffalo (Dec. 13)	0	0	1	6	4	68
at Cincinnati (Dec. 21)	0	0	3	0	0	2
INDIANAPOLIS (Dec. 27)	6	5	70	3	3	65
at Cleveland (Jan. 3)	0	1	24	0	1	15



PLAYER STATS BREAKDOWN

		BEN	RUETHLISI			O-YARD PA -26-1 as a starter		MES (72)		
Date	Opponent	Att	Стр	Yds	Pct	TD	Int	Lg	Rtg	Result
2/18/04	at N.Y. Giants	28	18	316	64.3	1	2	40	84.8	W, 33-30
2/4/05	CINCINNATI	41	29	386	70.7	3	3	41	94.2	L, 38-31
0/29/06	at Oakland	37	25	301	67.6	1	4	49	61.7	L, 20-13
1/5/06	DENVER	38	54	433	70.4	1	3	63	77.2	L, 31-20
0/5/08	at Jacksonville	41	26	309	63.4	3	1	48	100.6	W, 26-21
1/16/08	SAN DIEGO	41	31	308	75.6	0	0	30	96.4	W, 11-10
2/21/08	at Tennessee	39	25	329	64.1	2	2	31	86.4	L, 31-14
9/10/09	TENNESSEE	43	33	363	76.7	1	2	34T	89.6	W, 13-10
0/4/09	SAN DIEGO	33	26	333	79.0	2	0	35	128.9	W, 38-28
10/18/09	CLEVELAND	35	23	417	65.7	2	1	52T	113.6	W, 28-14
1/22/09	at Kansas City	42	32	398	76.2	3	2	41	109.0	L, 27-24 (0
2/20/09	GREEN BAY	46	29	503	63.0	3	0	60T	121.9	W, 37-36
0/24/10	at Miami	27	19	302	70.4	2	0	53T	132.0	W, 23-22
1/14/10	NEW ENGLAND	49	30	387	61.2	3	1	33T	97.9	L, 39-26
2/23/10	CAROLINA	32	22	320	68.8	1	0	43T	111.5	W, 27-3
9/25/11	at Indianapolis	37	25	364	67.6	1	1	81T	97.1	W, 23-20
0/23/11	at Arizona	39	26	361	66.7	3	0	95T	121.8	W, 32-20
0/30/11	NEW ENGLAND	50	36	365	72.0	2	1	26	97.5	W, 25-17
1/6/11	BALTIMORE	37	20	330	54.1	1	1	32	82.0	L, 23-20
2/19/11	at San Francisco	44	25	330	56.8	0	3	39	52.3	L, 20-3
/23/12	at Oakland	49	36	384	73.5	4	0	22	123.2	L, 34-31
0/11/12	at Tennessee	40	24	363	60.0	1	1	82T	87.8	L, 26-23
12/16/12	at Dallas	40	24	339	60.0	2	1	60	93.6	L, 26-23
9/22/13	CHICAGO		26	406	63.4	2	2	45	92.1	L, 20-24 (0 L, 40-23
9/29/13	vs. Minnesota	51 51	36	383	70.6	1	1	36	90.6	L, 40-23
		48	28	400	58.3	4	1	42	95.8	
1/3/13	at New England DETROIT	45	29		64.4		2			L, 55-31
11/17/13				367		4	0	47T	119.4	W, 37-27
12/8/13	MIAMI	39	23	349	58.9	3	0	67	114.2	L, 34-28
9/7/14	CLEVELAND	34	23	365	67.6	1	0	41	100.7	W, 30-27
9/28/14	TAMPA BAY	40	29	314	72.5	3	0	31	120.2	L, 27-24
	INDIANAPOLIS	49	40	522	81.6	6	0	52	150.6	W, 51-34
1/2/14	BALTIMORE	37	25	340	67.6	6	0	54T	136.3	W, 43-23
1/9/14	at N.Y. Jets	43	30	343	69.8	1	2	80T	81.8	L, 20-13
11/30/14	NEW ORLEANS	58	32	435	55.2	2	2	48	76.4	L, 35-32
12/7/14	at Cincinnati	39	25	350	64.1	3	0	94T	118.5	W, 42-21
2/14/14	at Atlanta	35	27	360	77.1	0	0	44	109.2	W, 27-20
2/28/14	CINCINNATI	38	24	317	63.2	2	1	63T	96.1	W, 27-17
9/10/15	at New England	38	26	351	68.4	1	1	43	95.4	L, 28-21
9/20/15	SAN FRANCISCO	27	21	369	77.8	3	0	59	155.8	W, 43-18
1/8/15	OAKLAND	44	24	334	54.5	2	1	59	84.8	W, 38-35
	CLEVELAND	33	22	379	66.7	3	1	64	123.2	W, 30-9
1/29/15	at Seattle	55	36	456	65.5	1	2	69T	82.1	L, 39-30
2/6/15	INDIANAPOLIS	39	24	364	61.5	4	0	68T	126.4	W, 45-10
2/20/15	DENVER	55	40	380	72.7	3	2	23T	94.5	W, 34-27
/3/16	at Cleveland	36	24	349	66.7	3	2	66	102.7	W, 28-12
/12/16	at Washington	37	27	300	73.0	3	1	42	112.4	W, 38-16
0/2/16	KANSAS CITY	27	22	300	81.5	5	0	47	152.5	W, 43-14
0/9/16	N.Y. JETS	47	34	380	72.3	4	0	72T	124.4	W, 31-13
			37	408	80.4	3	0	44	125.4	L, 35-30
1/13/16	DALLAS	46	3/	1400	00.4)	U	44	123.4	L, 33-30

y @Steelers
 y @Steelers
 Q Steelers
 Q Steelers





PLAYER STATS BREAKDOWN

		BEN	ROETHLISI	BERGER'S (CAREER 30	O-YARD P	ASSING GA	MES (72)		
					EASON – 66 (38-					
Date	Opponent	Att	Cmp	Yds	Pct	TD	Int	Lg	Rtg	Result
10/29/17	at Detroit	31	17	317	54.8	1	1	97T	87.7	W, 20-15
11/26/17	GREEN BAY	45	33	351	73.3	4	2	39	106.8	W, 31-28
12/10/17	BALTIMORE	66	44	506	66.7	2	0	57	99.7	W, 39-38
9/9/18	at Cleveland	41	23	335	56.1	1	3	67	60.5	T, 21-21 (OT)
9/16/18	KANSAS CITY	60	39	452	65.0	3	0	46	104.3	L, 42-37
9/24/18	at Tampa Bay	38	30	353	78.9	3	1	75T	120.7	W, 30-27
10/14/18	at Cincinnati	46	32	369	69.6	1	0	48	100.7	W, 28-21
11/8/18	CAROLINA	25	22	328	88.0	5	0	75T	158.3	W, 52-21
11/18/18	at Jacksonville	47	27	314	57.4	2	3	78T	65.4	W, 20-16
11/25/18	at Denver	56	41	462	73.2	1	2	97T	88.5	L, 24-17
12/23/18	at New Orleans	50	33	380	66.8	3	0	49	108.8	L, 31-28
9/20/20	DENVER	41	29	311	70.7	2	1	84T	98.7	W, 26-21
11/8/20	at Dallas	42	29	306	69.0	3	0	42	113.8	W, 24-19
11/15/20	CINCINNATI	46	27	333	58.7	4	0	46	110.1	W, 36-10
12/7/20	WASHINGTON	53	33	305	62.3	2	1	50T	82.7	L, 23-17
12/27/20	INDIANAPOLIS	34	49	342	69.4	3	0	39T	109.4	W, 28-24
					POSTSEASON — 6	5 (0-6)				
Date	Opponent	Att	Стр	Yds	Pct	TD	Int	Lg	Rtg	Result
1/5/08	JACKSONVILLE	42	29	337	69.0	2	3	37	79.5	L, 31-29
1/3/15	BALTIMORE	45	31	334	68.9	1	2	44	79.3	L, 30-17
1/17/16	at Denver	37	24	339	64.9	0	0	58	94.3	L, 23-16
1/22/17	at New England	47	31	314	66.0	1	1	30t	83.1	L, 36-19
1/14/18	JACKSONVILLE	58	37	469	63.8	5	1	43t	110.5	L, 45-42
1/10/21	CLEVELAND	68	47	501	69.1	4	4	33	85.5	L, 48-37

BEN ROETHLISBERGER'S GAME-WINNING DRIVES (50)

(Victories in which Roethlisberger rallied the team from a fourth-quarter deficit or tie)

REGULAR SEASON -	- 46
------------------	------

Date	Opponent	Down	Won	Go-Ahead Score	Drive	Clock at end	Passing
10/3/04	CINCINNATI	14-17	28-17	Bettis 1-yd. run	13-89; 6:41	9:03	2-3, 17 yds.
10/17/04	at Dallas	10-20	24-20	Bettis 2-yd. run	5-24; 1:50	0:30	2-2, 17 yds.
12/5/04	at Jacksonville	14-16	17-16	Reed 37-yd. FG	6-56; 1:37	0:18	3-3, 39 yds.
12/12/04	N.Y. JETS	3-3	17-6	Tuman 10-yd. pass from Bettis	8-80; 2:09	12:51	2-2, 47 yds.
12/18/04	at N.Y. Giants	26-30	33-30	Bettis 1-yd. run	7-67; 3:20	4:57	4-4, 69 yds.
10/10/05	at San Diego	21-22	24-22	Reed 40-yd. FG	11-40; 4:36	0:06	3-3, 19 yds.
10/31/05	BALTIMORE	17-19	20-19	Reed 37-yd. FG	8-60; 1:45	1:36	2-2, 37 yds.
11/12/06	NEW ORLEANS	24-24	38-31	Parker 3-yd. run	6-78; 3:34	14:55	0-0, 0 yds.
11/19/06	at Cleveland	10-20	24-20	Parker 4-yd. pass from Roethlisberger	11-77; 2:34	0:32	6-9, 72 yds.
12/31/06	at Cincinnati	14-17	23-17(OT)	Holmes 67-yd. pass from Roethlisberger	3-78; 1:33	13:27	1-1, 67 yds.
11/11/07	CLEVELAND	21-16	31-28	Roethlisberger 30-yd. run	7-66; 3:15	11:32	2-4, 34 yds.
11/26/07	MIAMI	0-0	3-0	Reed 24-yd. FG	9-36; 3:56	0:17	4-5, 44 yds.
9/29/08	BALTIMORE	20-20	23-20 (OT)	Reed 46-yd. FG	7-29; 3:56	8:55	2-3, 31 yds.
10/5/08	at Jacksonville	20-21	26-21	Ward 8-yd. pass from Roethlisberger	11-80; 4:40	1:53	6-8, 61 yds.
11/16/08	SAN DIEGO	8-10	11-10	Reed 32-yd. FG	13-73; 6:30	0:11	6-6, 61 yds.
12/14/08	BALTIMORE	6-9	13-9	Holmes 4-yd. pass from Roethlisberger	12-92; 2:53	0:43	7-11, 89 yds.
9/10/09	TENNESSEE	10-10	13-10 (OT)	Reed 33-yd. FG	10-63; 4:32	0:00	5-7, 60 yds.
12/20/09	GREEN BAY	30-36	37-36	Wallace 19-yd. pass from Roethlisberger	11-86; 2:06	0:00	6-11, 90 yds.
12/27/09	BALTIMORE	20-20	23-20	Reed 38-yd. FG	8-44; 3:38	5:25	5-7, 44 yds.
10/24/10	at Miami	20-22	23-22	Reed 18-yd. FG	8-47; 2:51	2:26	2-2, 31 yds.
11/28/10	at Buffalo	16-16	19-16 (OT)	Suisham 41-yd. FG	13-58; 7:06	0:00	1-3, 17 yds.
12/5/10	at Baltimore	6-10	13-10	Redman 9-yd. pass from Roethlisberger	3-9; 0:22	2:51	1-3, 9 yds.
9/25/11	at Indianapolis	20-20	23-20	Suisham 38-yd. FG	10-60; 2:05	0:04	3-4, 39 yds.

@Steelers



12/27/20

INDIANAPOLIS

21-24

28-24

PLAYER STATS BREAKDOWN

BEN ROETHLISBERGER'S GAME-WINNING DRIVES (50)

(Victories in which Roethlisberger rallied the team from a fourth-quarter deficit or tie)

REGULAR SEASON - 46 Won Drive Clock at end **Passing** Date **Opponent** Down **Go-Ahead Score** 13-14 10/7/12 PHILADELPHIA 16-14 Suisham 34-yd. FG 14-64; 6:33 0:00 4-5, 50 yds. 10/21/12 17-17 24-17 Rainey 11-yd. run 8-67; 4:42 14:16 at Cincinnati 5-5, 54 yds. 11/4/12 at N.Y. Giants 17-20 24-20 Redman 1-yd. run 9-51; 4:53 4:02 2-4, 26 yds. BALTIMORE Suisham 42-yd. FG 0:00 10/20/13 16-16 19-16 7-39; 1:58 3-4, 31 yds. 11/17/13 DETROIT 23-27 37-27 W. Johnson 1-yd. pass from Roethlisberger 16-97; 8:03 4:46 7-10, 82 yds. 12/22/13 31-31 38-31 1:25 1-2, 5 yds. at Green Bay Bell 1-yd. run 5-17; 0:26 9/7/14 CLEVELAND 27-27 30-27 Suisham 41 yd. FG 5-33; 0:47 0:00 3-4, 33 yds. 11/17/14 13-24 27-24 Brown 12 yd. pass from Roethlisberger 9:01 at Tennessee 8-65; 4:02 4-5, 45 yds. 12/7/14 at Cincinnati 42-21 11:27 20-21 Bell 13 yd. run 4-24; 1:18 1-2, 8 yds. 12/20/15 DENVER 27-27 34-27 Brown 23 yd. pass from Roethlisberger 3-37; 0:56 3:24 2-2, 32 yds. 12/18/16 at Cincinnati 20-18 24-20 Rogers 24 yd. pass from Roethlisberger 5-69; 3:22 7:29 2-2, 34 yds. 12/25/16 BALTIMORE 20-10 31-27 Brown 4 yd. pass from Roethlisberger 10-75; 1:09 0:09 8-10, 75 yds. 11/12/17 17-9 20-17 Boswell 33-yd. FG 0:00 at Indianapolis 10-70; 3:10 4-4, 66 yds. 11/26/17 GREEN BAY 28-28 31-28 Boswell 53-yd. FG 4-35; 0:17 0:00 3-3, 35 yds. 12/4/17 at Cincinnati 20-20 23-20 Boswell 38-yd. FG 8-39; 2:42 0:00 3-3, 26 yds. BALTIMORE 38-36 12/10/17 39-38 Boswell 46 yd. FG 10-55; 1:45 0:42 4-7, 62 yds 10/14/18 at Cincinnati 21-20 28-21 Brown 31 yd. pass from Roethlisberger 7-77; 1:08 0:10 4-8, 72 yds. Roethlisberger 1 yd. run 11/18/18 0:05 at Jacksonville 6-16 20-16 7-68; 1:37 3-6, 66 yds. 12/30/18 CINCINNATI 13-13 16-13 McCrane 35 yd. FG 12-58; 4:21 1:56 5-7, 49 yds. 9/27/20 HOUSTON 21-20 28-21 Conner 12 yd. run 12-79; 7:03 6:24 6-7, 42 yds. 24-21 Claypool 8 yd. pass from Roethlisberger 11/1/20 at Baltimore 28-24 8-80; 4:27 7:29 7-8, 45 yds. 11/9/20 at Dallas 19-18 24-19 Ebron 8 yd. pass from Roethlisberger 6-79; 1:57 2:14 4-6, 64 yds.

				POSTSEASON — 4			
Date	Opponent	Down	Won	Go-Ahead Score	Drive	Clock at end	Passing
1/15/05	N.Y. JETS	10-17	20-17 (OT)	Reed 33-yd. FG	14-72; 8:19	3:56	3-4, 32 yds.
2/1/09	vs. Arizona	20-23	27-23	Holmes 6-yd. pass from Roethlisberger	8-78; 2:02	0:35	5-7, 84 yds.
1/15/11	vs. Baltimore	24-24	31-24	Mendenhall 1-yd. run	11-65; 2:21	1:31	2-6, 70 yds.
1/9/16	at Cincinnati	15-16	18-16	Boswell 35 yd. FG	9-74; 1:09	0:14	5-7, 40 yds.

Smith-Schuster 25 yd. pass from Roethlisberger

10-84; 4:28

7:38

6-8, 69 yds.



PLAYER STATS BREAKDOWN

			BEN ROET	THLISBER	GER'S 3+ T	OUCHDOWN	GAMES (S	57)		
				REGULAR	SEASON — 54 (3	9-14 as a starter	·)			
Date	Opponent	Att	Comp	Yds	Pct	TD	Int	LG	Rating	Result
12/4/05	CINCINNATI	41	29	386	70.7	3	3	41	94.2	L, 38-31
10/22/06	at Atlanta	22	16	238	72.7	3	0	36	147.3	L, 41-38 (OT)
11/12/06	NEW ORLEANS	28	17	264	60.7	3	0	46	127.7	W, 38-31
9/9/07	at Cleveland	23	12	161	52.2	4	0	40	114.3	W, 34-7
10/21/07	at Denver	35	24	290	68.6	4	2	40	108.0	L, 31-28
11/5/07	BALTIMORE	16	13	209	81.3	5	0	45	158.3	W, 38-7
12/16/07	JACKSONVILLE	32	15	142	46.9	3	0	30	90.9	L, 29-22
12/20/07	at St. Louis	20	16	261	80.0	3	0	83	158.3	W, 41-24
10/5/08	at Jacksonville	41	26	309	63.4	3	1	48	100.6	W, 26-21
10/11/09	at Detroit	30	23	277	76.6	3	1	47t	123.9	W, 28-20
11/9/09	at Denver	29	21	233	72.4	3	1	35	116.0	W, 28-10
11/22/09	at Kansas City	42	32	398	76.2	3	2	41	109.0	L, 27-24
12/20/09	GREEN BAY	46	29	503	63.0	3	0	60t	121.9	W, 37-36
1/3/10	at Miami	27	18	220	66.6	3	0	54t	128.6	W, 30-24
10/17/10	CLEVELAND	27	16	257	59.3	3	1	50	112.7	W, 28-10
11/14/10	NEW ENGLAND	49	30	387	61.2	3	1	33t	97.9	L, 39-26
11/21/10	OAKLAND	29	18	275	62.1	3	0	52t	127.8	W, 35-3
10/9/11	TENNESSEE	34	24	228	70.6	5	1	40t	116.2	W, 38-17
10/23/11	at Arizona	39	26	361	66.7	3	0	95t	121.8	W, 32-20
9/23/12	at Oakland	49	36	384	73.5	4	0	22	123.2	L, 34-31
10/28/12	WASHINGTON	33	24	222	72.7	3	0	27	121.0	W, 27-12
12/9/12	SAN DIEGO	42	22	285	52.4	3	1	40t	87.9	L, 34-24
12/30/12	CLEVELAND	23	15	134	65.2	3	0	16	120.3	W, 24-10
11/3/13	at New England	48	28	400	58.3	4	2	42	95.8	L, 55-31
11/17/13	DETROIT	45	29	367	64.4	4	0	47t	119.4	W, 37-27
12/8/13	MIAMI	39	23	349	58.9	3	0	67	114.2	L, 34-28
9/28/14	TAMPA BAY	40	29	314	72.5	3	0	31	120.2	L, 27-24
10/26/14	INDIANAPOLIS	49	40	522	81.6	6	0	52	150.6	W, 51-34
11/2/14	BALTIMORE	37	25	340	67.6	6	0	54t	136.3	W, 43-23
12/7/14	at Cincinnati	39	25	350	64.1	3	0	94t	118.5	W, 42-21
9/20/15	SAN FRANCISCO	27	21	369	77.8	3	0	59	155.8	W, 43-18
*11/15/15		33	22	379	66.7	3	1	64	123.2	W, 30-9
12/6/15	INDIANAPOLIS	39	24	364	61.5	4	0	68t	126.4	W, 45-10
12/20/15	DENVER	55	40	380	72.7	3	2	23t	94.5	W, 34-27



PLAYER STATS BREAKDOWN

	BEN ROETHLISBERGER'S 3+ TOUCHDOWN GAMES (57)									
				REGULAR S	SEASON — 54 (39	9-14 as a starte	r)			
Date	Opponent	Att	Comp	Yds	Pct	TD	Int	LG	Rating	Result
1/3/16	at Cleveland	36	24	349	66.7	3	2	66	102.7	W, 28-12
9/12/16	at Washington	37	27	300	73.0	3	1	42	112.4	W, 38-16
9/18/16	CINCINNATI	37	19	259	51.4	3	2	53	78.5	W, 24-16
10/2/16	KANSAS CITY	27	22	300	81.5	5	0	47	152.5	W, 43-14
10/9/16	N.Y. JETS	47	34	380	72.3	4	0	72t	124.4	W, 31-13
11/13/16	DALLAS	46	37	408	80.4	3	0	44	125.4	L, 35-30
11/24/16	at Indianapolis	20	14	221	70.0	3	0	35	146.0	W, 28-7
12/25/16	BALTIMORE	33	24	279	72.7	3	2	39	103.0	W, 31-27
11/16/17	TENNESSEE	45	30	299	66.7	4	0	41T	115.0	W, 40-17
11/26/17	GREEN BAY	45	33	351	73.3	4	2	39	106.8	W, 31-28
9/16/18	KANSAS CITY	60	39	452	65.0	3	0	46	104.3	L, 42-37
9/24/18	at Tampa Bay	38	30	353	78.9	3	1	75T	120.7	W, 30-27
10/7/18	ATLANTA	29	19	250	65.5	3	1	47T	112.7	W, 41-17
11/8/18	CAROLINA	25	22	328	88.0	5	0	75T	158.3	W, 52-21
12/18/18	at New Orleans	50	33	380	66.0	3	0	49	108.8	L, 31-28
9/14/20	at N.Y. Giants	32	21	229	65.6	3	0	28	117.8	W, 26-16
10/11/20	PHILADELPHIA	34	27	239	79.4	3	0	35T	125.4	W, 38-29
11/8/20	at Dallas	42	29	306	69.0	3	0	42	113.8	W, 24-19
11/15/20	CINCINNATI	46	27	333	58.7	4	0	46	110.1	W, 36-10
12/28/20	INDIANAPOLIS	34	39	342	69.4	3	0	39	109/4	W, 28-24
*Did not sta	art vs. Cleveland									

	POSTSEASON — 3 (1-2)										
Date	Opponent	Att	Стр	Yds	Pct	TD	Int	Lg	Rtg	Result	
1/8/06	at Cincinnati	19	14	208	73.7	3	0	54	148.7	W, 31-17	
1/14/18	JACKSONVILLE	58	37	469	63.8	5	1	43t	110.5	L, 45-42	
1/10/21	CLEVELAND	68	47	501	69.1	4	4	33	85.5	L, 48-37	

		BE	N ROETHL	ISBERGER	'S 100+ PA	SSER RATI	NG GAMES	3 (102)		
				REGULAR	SEASON — 97 (8	4-12 as a starter)			
Date	Opponent	Att	Comp	Yds	Pct	TD	Int	LG	Rating	Result
11/8/18	CAROLINA	25	22	328	88.0	5	0	75T	158.3	W, 52-21
12/20/07	at St. Louis	20	16	261	80.0	3	0	83	158.3	W, 41-24
11/5/07	BALTIMORE	16	13	209	81.3	5	0	45	158.3	W, 38-7
9/11/05	TENNESSEE	11	9	218	81.8	2	0	63t	158.3	W, 34-7
12/5/04	at Jacksonville	17	14	221	82.5	2	0	37t	158.0	W, 17-16
9/20/15	SAN FRANCISCO	27	21	369	77.8	3 2	0	59	155.8	W, 43-18
10/15/06 10/2/16	KANSAS CITY KANSAS CITY	19 27	16 22	238 300	84.2 81.5	5	0	50 47	153.8 152.5	W, 45-7 W, 43-14
10/2/10	INDIANAPOLIS	49	40	522	81.6	6	0	52	152.5	W, 45-14 W, 51-34
10/20/14	at Atlanta	22	16	238	72.7	3	0	36	147.3	L, 41-38
9/7/08	HOUSTON	14	13	137	92.9	2	0	29	147.0	W, 38-17
11/24/16	at Indianapolis	20	14	221	70.0	3	0	35	146.0	W, 28-7
1/2/11	at Cleveland	22	15	280	68.2	2	0	56t	141.3	W, 41-9
9/18/05	at Houston	21	14	254	66.7	2	0	54	139.8	W, 27-7
11/2/14	BALTIMORE	37	25	340	67.6	6	0	54t	136.3	W, 43-23
10/24/10	at Miami	27	19	302	70.4	2	0	53t	132.0	W, 23-22
12/9/18	at Oakland	29	25	282	86.2	2	0	48	130.2	L, 24-21
12/8/11	CLEVELAND	21	16	280	76.2	2	1	79t	129.6	W, 14-3
10/4/09	SAN DIEGO	33	26	333	79.0	2	0	35	128.9	W, 38-28
1/3/10	at Miami	27	18	220	66.6	3	0	54t	128.6	W, 30-24
11/21/10	OAKLAND	29	18	275	62.1	3	0	52t	127.8	W, 35-3
11/12/06	NEW ORLEANS	28	17	264	60.7	3	0	46	127.7	W, 38-31
12/6/15	INDIANAPOLIS	39	24	364	61.5	4	0	68t	126.4	W, 45-10
10/31/04	NEW ENGLAND	24	18	196	75.0	2	0	47t	126.4	W, 34-20
10/17/04	at Dallas	25	21	193	84.0	2	0	32	125.5	W, 24-20
11/13/16	DALLAS	46	37	408	80.4	3	0	44	125.4	L, 35-30
10/11/20	PHILADELPHIA	34	27	239	79.4	3	0	35T	125.4	W, 38-29
9/16/12	N.Y. JETS	31	24	275	77.4	2	0	37t	125.1	W, 27-10
12/26/04	BALTIMORE	19	14	221	73.7	2	1	36t	125.1	W, 20-7
10/9/16	N.Y. JETS	47	34	380	72.3	4	0	72t	124.4	W, 31-13
10/11/09	at Detroit	30	23	277	76.6	3	1	47t	123.9	W, 28-20
12/6/09	OAKLAND	24	18	278	75.0	2	1	57	123.3	L, 27-24
*11/15/15		33	22	379	66.7	3	1	64	123.2	W, 30-9
	at Oakland	49	36	384	73.5	4	0	22	123.2	L, 34-31
12/20/09	GREEN BAY	46	29	503	63.0	3	0	60t	121.9	W, 37-36
10/23/11	at Arizona	39	26	361	66.7	3	0	95t	121.8	W, 32-20
10/28/12	WASHINGTON	33	24	222	72.7	3	0	27	121.0	W, 27-12
10/7/07	SEATTLE	22	18	206	81.8	1	0	25	120.8	W, 21-0
9/24/18	at Tampa Bay	38	30	353	78.9	3	1	75T	120.7	W, 30-27
12/30/12	CLEVELAND	23	15	134	65.2	3	0	16	120.3	W, 24-10
9/28/14	TAMPA BAY	40	29	314	72.5	3	0	31	120.2	L, 27-24
12/24/05	at Cleveland	20	13	226	65.0	1	0	46	120.0	W, 41-0
11/17/13	DETROIT	45	29	367	64.4	4	0	47t	119.4	W, 37-27
12/7/14	at Cincinnati	39	25	350	64.1	3	0	94t	118.5	W, 42-21
9/14/20	at N.Y. Giants	32	21	229	65.6	3	0	28	117.8	W, 26-16
10/22/17	CINCINNATI	24 23	14	224 176	58.3	2	0	42 45	117.4	W, 29-14
12/4/11 10/9/11	CINCINNATI TENNESSEE	34	15 24	228	65.2 70.6	5	1	45 40t	117.3	W, 35-7 W, 38-17
11/9/09	at Denver	29	21	233	70.6	3	1	35	116.2	W, 28-10
9/18/11	SEATTLE	30	22	298	73.3	1	0	53	115.7	W, 24-0
11/16/17	TENNESSEE	45	30	290	66.7	4	0	41t	115.7	W, 40-17
12/25/17	at Houston	29	20	299	69.0	2	0	49	115.0	W, 40-17
9/9/07	at Cleveland	23	12	161	52.2	4	0	49	114.3	W, 34-0 W, 34-7
12/8/13	MIAMI	39	23	349	58.9	3	0	62	114.3	L, 34-28
10/20/14	HOUSTON	33	23	265	69.7	2	0	43	113.8	W, 30-23
10/20/14	ווטוכטטוון	ردر	43	1203	07.7	14	IO	עדן	1113.0	WW, JU-ZJ

೨ @Steelers **೨** @SteelersPRDept **□** /Steelers **□** @Steelers







PLAYER STATS BREAKDOWN

	BEN ROETHLISBERGER'S 100+ PASSER RATING GAMES (102)									
				REGULAR :	SEASON — 97 (8	4-12 as a starteı	r)			
Date	Opponent	Att	Comp	Yds	Pct	TD	Int	LG	Rating	Result
10/13/13	at N.Y. Jets	30	23	264	76.7	1	0	55t	113.8	W, 19-6
11/8/20	at Dallas	42	29	306	69.0	3	0	42	113.8	W, 24-19
10/18/09	CLEVELAND	35	23	417	65.7	2	1	52t	113.6	W, 28-14
10/17/10	CLEVELAND	27	16	257	59.3	3	1	50	112.7	W, 28-10
10/7/18	ATLANTA	29	19	250	65.5	3	1	47t	112.7	W, 41-17
9/21/14	at Carolina	30	22	196	73.3	2	0	30	112.6	W, 37-19
9/12/16	at Washington	37	27	300	73.0	3	1	42	112.4	W, 38-16
12/21/14	KANSAS CITY	25	18	220	72.0	1	0	44	112.1	W, 20-12
12/23/10	CAROLINA	32	22	320	68.8	1	0	43t	111.5	W, 27-3
12/17/17	NEW ENGLAND	30	22	281	73.3	2	1	69	110.6	L, 27-24
9/14/08	at Cleveland	20	13	179	65.0	1	0	48	110.2	W, 10-6
11/15/20	CINCINNATI	46	27	333	58.7	4	0	46	110.1	W, 36-10
10/28/07	at Cincinnati	26	19	230	73.1	2	1	42	109.5	W, 24-13
12/27/20	INDIANAPOLIS	34	49	342	69.4	3	0	39t	109.4	W, 28-24
11/7/04	PHILADELPHIA	18	11	183	61.1	2	1	47	109.3	W, 27-3
12/14/14	at Atlanta	35	27	360	77.1	0	0	44	109.2	W, 27-20
12/11/05	CHICAGO	20	13	173	65.0	1	0	45	109.0	W, 21-9
11/22/09	at Kansas City	42	32	398	76.2	3	2	41	109.0	L, 27-24
12/23/18	at New Orleans	50	33	380	66.0	3	0	49	108.8	L, 31-28
10/19/08	at Cincinnati	28	17	216	60.7	2	0	50t	108.6	W, 38-10
10/21/07	at Denver	35	24	290	68.6	4	2	40	108.0	L, 31-28
10/10/04	CLEVELAND	21	16	231	76.2	1	1	48	107.4	W, 34-23
10/20/13	BALTIMORE	23	17	160	73.9	1	0	19	107.2	W, 19-16
11/26/17	GREEN BAY	45	33	351	73.3	4	2	39	106.8	W, 31-28
9/23/07	SAN FRANCISCO	20	13	160	65.0	1	0	29	106.2	W, 37-16
12/7/06	CLEVELAND	21	11	225	52.0	1	0	49t	106.2	W, 27-7
10/2/05	at San Diego	26	17	225	65.4	1	0	33	105.4	W, 24-22
11/21/04	at Cincinnati	21	15	138	71.4	1	0	26	104.9	W, 19-14
9/17/17	MINNESOTA	35	23	243	65.7	2	0	51	104.8	W, 26-9
9/16/18	KANSAS CITY	60	39	452	65.0	3	0	46	104.3	L, 42-37
10/5/14	at Jacksonville	36	26	273	72.2	1	0	30	103.1	W, 17-9
12/25/16	BALTIMORE	33	24	279	72.7	3	2	39	103.0	W, 31-27
1/3/16	at Cleveland	36	24	349	66.7	3	2	66	102.7	W, 28-12
11/24/13	at Cleveland	34	22	217	64.7	2	0	41t	102.2	W, 27-11
9/27/20	HOUSTON	36	23	237	63.4	2	0	26	101.3	W, 28-21
12/17/06	at Carolina	17	10	125	58.8	1	0	21	101.3	W, 37-3
11/1/20	at Baltimore	32	21	182	65.6	2	0	24	101.3	W, 28-24
10/3/04	CINCINNATI	25	17	174	68.0	1	0	30	101.1	W, 28-17
10/18/20	CLEVELAND	14	22	162	63.6	1	0	36	100.9	W, 38-7
9/7/14	CLEVELAND	34	23	365	67.6	1	1	41	100.7	W, 30-27
10/14/18	at Cincinnati	46	32	369	69.6	1	0	48	100.7	W, 28-21
10/5/08	at Jacksonville	41	26	309	63.4	3	1	48t	100.6	W, 26-21
*Did not st	art vs. Cleveland									

	POSTSEASON — 5 (4-1)									
Date	Opponent	Att	Стр	Yds	Pct	TD	Int	Lg	Rtg	Result
1/8/06	at Cincinnati	19	14	208	73.7	3	0	54	148.7	W, 31-17
1/22/06	at Denver	29	21	275	72.4	2	0	30	124.9	W, 34-17
1/14/18	JACKSONVILLE	58	37	469	63.8	5	1	43t	110.5	L, 45-42
1/8/17	MIAMI	18	13	197	72.2	2	2	62t	105.3	W, 30-12
1/15/11	BALTIMORE	32	19	226	59.4	2	0	58	101.8	W, 31-24

y @Steelers
 y @Steelers
 Q @Steelers
 Q @Steelers





PLAYER STATS BREAKDOWN

BEN ROETHLISBERGER IN CLOSE GAMES

	Overall Record in Game	s Declared by 317	- 39-30-1	
Date	Opponent	Score	Result	Margin
10/17/04	at Dallas	24-20	W	+4
11/21/04	at Cincinnati	19-14	W	+5
12/5/04	at Jacksonville	17-16	W	+1
12/18/04	at N.Y. Giants	33-30	W	+3
9/25/05	NEW ENGLAND	23-20	ı	-3
10/10/05	at San Diego	24-22	W	+2
10/31/05	BALTIMORE	20-19	W	+1
10/22/06	at Atlanta	41-38 (OT)	i.	-3
11/19/06	at Cleveland	24-20	W	+4
12/31/06	at Cincinnati	23-17 (OT)	W	+6
10/21/07	at Denver	31-28		-3
11/11/07	CLEVELAND	31-28	W	+3
11/18/07	at N.Y. Jets	19-16 (OT)		-3
11/26/07	MIAMI	3-0	W	+3
9/14/08	at Cleveland	10-6	W	+4
	BALTIMORE *		W	
9/29/08		23-20 (OT)	W	+3
10/5/08	at Jacksonville	26-21	_	+5
11/9/08	INDIANAPOLIS	24-20	L	-4
11/16/08	SAN DIEGO	11-10	W	+1
12/14/08	at Baltimore	13-9	W	+4
9/10/09	TENNESSEE	13-10 (OT)	W	+3
9/20/09	at Chicago	17-14	L	-3
9/27/09	at Cincinnati	23-20	L	-3
11/15/09	CINCINNATI	18-12	L	-6
11/22/09	at Kansas City	27-24	L	-3
12/6/09	OAKLAND	27-24	L	-3
12/20/09	GREEN BAY	27-26	W	+1
12/27/09	BALTIMORE	23-20	W	+3
1/3/10	at Miami	30-24	W	+6
10/24/10	at Miami	23-22	W	+1
11/8/10	at Cincinnati	27-21	W	+6
11/28/10	at Buffalo *	19-16 (OT)	W	+3
12/5/10	at Baltimore	13-10	W	+3
12/19/10	N.Y. JETS	22-17	L	-5
9/25/11	at Indianapolis	23-20	W	+3
10/16/11	<u> </u>	17-13	W	+4
11/6/11	BALTIMORE	23-20	L	-3
11/27/11	at Kansas City	13-9	W	+4
1/1/12	at Cleveland	13-9	W	+4
9/23/12	at Oakland	34-31	l l	-3
10/7/12	PHILADELPHIA	16-14	W	+2
10/11/12	at Tennessee	26-23	1	-3
11/4/12	at N.Y. Giants	24-20	W	+4
11/12/12	KANSAS CITY*	16-13 (OT)	W	+3
12/16/12	at Dallas*	27-24 (OT)		-3
12/23/12	CINCINNATI	13-10		-3
10/20/13	BALTIMORE	19-16	W	+3
			I VV	-3
10/27/13	at Oakland	21-18	L 	-2
11/28/13	at Baltimore	22-20		
12/8/13	MIAMI	34-28	L	-6
9/7/14	CLEVELAND	30-27	W	+3
9/28/14	TAMPA BAY	27-24	L	-3
11/17/14	at Tennessee	27-24	W	+3
11/30/14	NEW ORLEANS	35-32	L	-3
9/27/15	at St. Louis	12-6	W	+6

BEN ROETHLISBERGER IN CLOSE GAMES

	Overall Record in Gar	nes Decided By Si	Decided By Six Points or Less — 59-3			
Date	Opponent	Score	Result	Margin		
11/8/15	OAKLAND	38-35	W	+3		
12/27/15	at Baltimore	20-17	L	-3		
11/13/16	DALLAS	35-30	L	-5		
12/18/16	at Cincinnati	24-20	W	+4		
12/25/16	BALTIMORE	31-27	W	+4		
9/10/17	at Cleveland	21-18	W	+3		
9/24/17	at Chicago*	23-17 (OT)	L	-6		
10/15/17	at Kansas City	19-13	W	+6		
10/29/17	at Detroit	20-15	W	+5		
11/12/17	at Indianapolis	20-17	W	+3		
11/26/17	GREEN BAY	31-28	W	+3		
12/4/17	at Cincinnati	23-20	W	+3		
12/10/17	BALTIMORE	39-38	W	+1		
12/17/17	NEW ENGLAND	27-24	L	-3		
9/9/18	at Cleveland	21-21	Ţ	0		
9/16/18	KANSAS CITY	42-37	L	-5		
9/24/18	at Tampa Bay	30-27	W	+3		
11/18/18	at Jacksonville	20-16	W	+4		
12/2/18	L.A. Chargers	33-30	L	-3		
12/9/18	at Oakland	24-21	L	-3		
12/23/18	at New Orleans	31-28	L	-3		
12/30/18	CINCINNATI	16-13	W	+3		
9/15/19	SEATTLE	28-26	W	+2		
9/20/20	DENVER	26-21	W	+5		
10/25/20	at Tennessee	27-24	W	+3		
11/1/20	at Baltimore	28-24	W	+4		
11/8/20	at Dallas	24-19	W	+5		
12/2/20	BALTIMORE	19-14	W	+5		
12/7/20	WASHINGTON	23-17	L	-6		
12/27/20	INDIANAPOLIS	28-24	W	+4		
	Post-Season Record i	n Games Decided	By Six Points or	Less — 6-4		
1/15/05	N.Y. JETS * #	20-17	W	+3		
1/15/06	at Indianapolis #	21-18	W	+3		
1/5/08	JACKSONVILLE#	31-29	L	-2		
2/1/09	vs. Arizona #	27-23	W	+4		

Post-Season Record in Games Decided By Six Points or Less — 6-4				
1/15/05	N.Y. JETS * #	20-17	W	+3
1/15/06	at Indianapolis #	21-18	W	+3
1/5/08	JACKSONVILLE#	31-29	L	-2
2/1/09	vs. Arizona #	27-23	W	+4
1/23/11	N.Y. JETS #	24-19	W	+5
2/6/11	vs. Green Bay #	31-25	L	-6
1/8/12	at Denver #	29-23 (OT)	L	-6
1/9/16	at Cincinnati #	18-16	W	+2
1/15/17	at Kansas City #	18-16	W	+2
1/14/18	JACKSONVILLE#	45-42	L	-3

*Overtime

y @Steelers
 y @SteelersPRDept
 f /Steelers
 Q @Steelers
 ♣ @Steelers



BEN ROETHLISBERGER'S CAREER RUSHING TDS **REGULAR-SEASON: 19** Date **Opponent Play** Result 10/10/04 CLEVELAND Roethlisberger 6-yd. run W, 34-23 10/10/05 at San Diego Roethlisberger 7-yd. run W, 24-22 12/18/05 at Minnesota Roethlisberger 3-yd. run W, 18-3 1/1/06 **DETROIT** Roethlisberger 7-yd. run W, 35-21 12/7/06 CLEVELAND Roethlisberger 2-yd. run W, 27-7 12/17/06 at Carolina Roethlisberger 1-yd. run W, 37-3 11/11/07 CLEVELAND Roethlisberger 30-yd. run W, 31-28 12/2/07 W, 24-10 CINCINNATI Roethlisberger 6-yd. run 11/3/08 at Washington Roethlisberger 1-yd. run W, 23-6 11/20/08 W, 27-10 CINCINNATI Roethlisberger 8-yd. run 9/20/09 Roethlisberger 2-yd. run L, 17-14 at Chicago 9/27/09 Roethlisberger 1-yd. run L, 23-20 at Cincinnati 11/21/10 OAKLAND Roethlisberger 16-yd. run W, 35-3 12/23/10 CAROLINA Roethlisberger 1-yd. run W, 27-3 12/22/13 at Green Bay Roethlisberger 13-yd. run W, 38-31 11/6/16 Roethlisberger 4-yd. run L, 21-14 at Baltimore 9/16/18 KANSAS CITY Roethlisberger 3-yd. run L, 42-37 11/4/18 Roethlisberger 1-yd. run at Baltimore W, 23-16 Roethlisberger 1-yd. run 11/18/18 W, 20-16 at Jacksonville POSTSEASON – 3 Date **Opponent** Play Result Roethlisberger 4-yd. run 1/2/06 at Denver W, 34-17 2/5/06 Roethlisberger 1-yd. run W, 21-10 vs. Seattle 1/23/11 N.Y. JETS Roethlisberger 2-yd. run W, 24-19

Ben Roethlisberger's Career Touchdown Passes (By Target): (430 Total) REGULAR SEASON — 396

Antonio Brown (74); Heath Miller (41); Hines Ward (40); Mike Wallace (29); JuJu Smith-Schuster (25); Santonio Holmes (18); Martavis Bryant (14); Jerricho Cotchery (12); Emmanuel Sanders (11); Nate Washington (11); Jesse James (9); Chase Claypool (8); Diontae Johnson (7); Le'Veon Bell (7); Matt Spaeth (7); Markus Wheaton (7); Plaxico Burress (6); James Washington (6); Vance McDonald (5); Eric Ebron (5); Mewelde Moore (4); Willie Parker (4); Eli Rogers (4); Jerame Tuman (4); Najeh Davenport (3); Xavier Grimble (3); Antwaan Randle El (3); Jaylen Samuels (3); Sammie Coates (2); Darrius Heyward-Bey (2); Will Johnson (2); Rashard Mendenhall (2); Leonard Pope (2); Isaac Redman (2); Jay Riemersma (2); James Conner (1); Ladarius Green (1); Cobi Hamilton (1); Verron Haynes (1); Justin Hunter (1); David Johnson (1); Dan Kreider (1); Lance Moore (1); Quincy Morgan (1); Derek Moye (1); Roosevelt Nix (1); Michael Palmer (1); Weslye Saunders (1); Ryan Switzer (1); DeAngelo Williams (1); Cedrick Wilson (1).

POSTSEASON - 34

Hines Ward (6); Antonio Brown (4); Heath Miller (4); Martavis Bryant (3); Santonio Holmes (3); Cedrick Wilson (2); Chase Claypool (2); JuJu Smith–Schuster (1); Eric Ebron (1); Le'Veon Bell (1); Plaxico Burress (1); Jerricho Cotchery (1); Cobi Hamilton (1); Willie Parker (1); Antwaan Randle El (1); JuJu Smith–Schuster (1); Mike Wallace (1).



PLAYER STATS BREAKDOWN

	1.5.64	DL TYS					
Date	Opponent 1.5 SA	CKS OR MO	Sacks	Yds. L		Result	
12/31/17	CLEVELAND		2.0	1 us. L	.031	W	
12/3//17	CEETEETHO	K CHRI					
	50±V\I	RD FIELD GO					
Date	Opponent	Length	1	guiai 30	ason (2)		
10/18/15	ARIZONA	51	W				
12/6/15	INDIANAPOLIS	51	W				
11/16/17	TENNESSEE	50	W				
11/26/17	GREEN BAY	53	W				
12/10/17	BALTIMORE	52	W				
12/17/17	NEW ENGLAND	51	L				
11/8/18	CAROLINA	50	W				
11/3/19	INDIANAPOLIS	51	W				
11/8/20	DALLAS	59	W				
	-WINNING FGS (1 I	1		/Overti	 me)	nular Saa	son (5)
Date	Opponent	Length	Clock	, over ti	inc) ne	yalal Jea	(ح) 1106
11/18/15	OAKLAND	18	0:02				
11/12/17	at Indianapolis	33	0:00				
11/26/17	GREEN BAY	53	0:00				
12/4/17	at Cincinnati	38	0:00				
12/10/17	BALTIMORE	46	0:42				
	ME-WINNING FGS (⊥ on/Ωvei	rtime) _	Postspaso	n (1)
Date	Opponent	Length	Clock	JII/ OVCI	line)	1 03130430	
1/9/16	at Cincinnati	35	0:14				
17 57 10	at ciricinilati		VIN B	пен			
	10 OP I	MORE TACK			ocon (3)		
Date	Opponent	Tackles	U	A	Result		
9/8/19	at New England	11	7	4	Nesuit		
9/22/19	at San Francisco	10	7	3	ı		
12/29/19	at Baltimore	12	11	1	ı		
12/23/13				1) [
		VR CHAS					
D-4-	1	RD RECEPTI		Resul	-		
Date	Opponent		Lg OAT	W	It		
9/20/20	DENVER		84T	1			
1/3/21	at Cleveland	AMEC /DEC	41 EIVING)	Dogula	Caa	(1)	
D-4-	100-YARD (Yds -			1	Dande
Date	Opponent PHILADELPHIA	Rec 7		Avg	Lg	TD	Result
10/11/20	1	1.	110 DTIONS	15.7	35T	3	VV
D-4-	SEVEN OR I		1			1	Dande
Date	Opponent	Rec	Yds	Avg	Lg	TD	Result
11/8/20	DALLAS	8	69	8.6	14	0	W
10/11/20	PHILADELPHIA	7	110	15.7	35T	3	W
	1	JCHDOWN (1		1	1	
Date	Opponent	Rec	Yds	Avg	Lg	TD	Result
10/11/20	PHILADELPHIA	7	110	15.7	35T	4 (3 rec)	W
11/15/20	CINCINNATI	4	56	14.0	15	2 (2 rec)	W
	1	OUCHDOWN	1	1	1	1	
Date	Opponent	Rec	Yds	Avg	Lg	TD	Result
1/10/21	CLEVELAND	5	59	11.8	29T	2 (2 rec)	

		- · · ·	1450 0			
			MES C			
	100-YARD	1			r Seaso	n (9)
Date	Opponent	Att.	Yds.	Avg.	TDs	Result
9/9/18	at Cleveland	31	135	4.4	2	T
10/7/18	ATLANTA	21	110	5.2	2	W
10/14/18	at Cincinnati	19	111	5.8	2	W
10/28/18	CLEVELAND	24	146	6.1	2	W
11/4/18	at Baltimore	24	107	4.5	0	W
10/28/19	MIAMI	23	145	6.3	1	W
9/20/20	DENVER	16	106	6.6	1	W
9/27/20	HOUSTON	18	109	6.1	1	W
10/18/20	CLEVELAND	20	101	5.1	1	W
	MULTI-TOL	JCHDOWI	N GAMES -	- Regula	r Seasor	ı (5)
Date	Opponent	Att.	Yds.	Avg.	TDs	Result
9/9/18	at Cleveland	31	135	4.4	2	T
10/7/18	ATLANTA	21	110	5.2	2	W
10/14/18	at Cincinnati	19	111	5.8	2	W
10/28/18	CLEVELAND	24	146	6.1	2	W
12/2/18	L.A. CHARGERS	15	60	4.0	2	L
10/13/19	at L.A. Chargers	16	41	2.6	2	W
		LB B	UD DUI	PREE		
	1.5 SA	CKS OR N	10RE – Reg	gular Sea	son (5)	
Date	Opponent		Sacks	Yds. I	Lost	Result
12/11/16	at Buffalo		2.5	11.0		W
11/3/19	INDIANAPOLIS		2.0	15.0		W
12/1/19	CLEVELAND		1.5	7		W
	1	1				

1.5

2.0

13

9/27/20

HOUSTON

10/18/20 CLEVELAND

W

W



	100-YARD G	AMES (REC	EIVING)	– Regul	ar Seaso	on (1)	
Date	Opponent	Rec	Yds	Avg	Lg	TD	Result
10/4/18	at New England	9	105	11.7	28	2	L
	SEVEN O	R MORE RE	CEPTION	S — Post	season	(1)	
Date	Opponent	Rec	Yds	Avg	Lg	TD	Result
1/10/21	CLEVELAND	7	62	8.9	17T	1	L
	SEVEN OR I	MORE RECE	PTIONS -	- Regula	r Seaso	n (6)	
Date	Opponent	Rec	Yds	Avg	Lg	TD	Result
10/30/16	at Houston	7	79	11.3	34	0	L
11/6/16	at Dallas	8	93	11.6	21	0	L
12/26/16	at Minnesota	7	92	13.1	23	0	W
12/10/17	at Tampa Bay	10	94	9.4	21	0	W
10/4/18	at New England	9	105	11.7	28	2	L
12/2/18	at Jacksonville	10	81	8.1	20	0	L
12/2/20	BALTIMORE	7	54	7.7	27	0	W
		JCHDOWN (n (3)	'
Date	Opponent	Rec	Yds	Avg	Lg	TD	Result
10/4/18	at New England	9	105	11.7	28	2	L
11/11/18	MIAMI	5	45	9.0	14	2	W
11/25/18	JACKSONVILLE	3	69	23.0	53	2	W
	40+ YA	RD RECEPTI	ONS — R	egular S	eason (6)	
Date	Opponent		Lg	Resu			
11/20/16	JACKSONVILLE		61	W			
10/25/15	MINNESOTA		55	T _L			
11/11/18	JACKSONVILLE		53	W			
9/29/19	OAKLAND		48	1	-		
12/21/15	at New Orleans		45	W			
10/29/17	PITTSBURGH		44	1			
10/27/17		TERRE			ne		
		MORE TACK				\	
Date	Opponent	Tackles	U NE	A A	Resu		
9/15/19	SEATTLE	11	8	3	L		
9/22/19	at San Francisco	10	7	3	I		
12/15/19	BUFFALO	11	10	1	ı		
12/13/17		INTERCEP		Regular	Season	(1)	
Date	Opponent		INTs	Yds.	Resu		
11/22/20	at Jacksonville		2	11	W		
,,,,,,,,,,,,,,,,,,,,,,,,,,,,,,,,,,,,,,,		MINKAH	FIT7				
		INTERCEP				(1)	
Date	Opponent	INTENCEP	INTs	Yds.	Resu		
10/28/19	MIAMI		2	6	W	it.	
10/20/19	IVII/AIVII	CD I			VV		
			DE HA			,	
_		MORE TACK	T	1			
Date	Opponent	Tackles		A	Resu	lt	
9/14/14	NEW ORLEANS	10	6	4	W		
11/16/14	HOUSTON	13	10	3	L		
12/16/18	NEW ENGLAND	12	8	4	W		1

	1	E INTERCEP		T	1			
Date	Opponent		INTs	Yds.	Result			
11/17/13	at Cincinnati		2	44	L			
9/18/16	BALTIMORE		2	9	L			
12/8/19	at Arizona		2	4	W			
		CB MI	KE HIL	TON.				
	1.5 SA	CKS OR MO	RE – Reg	ular Sea	son (1)			
Date	Opponent		Sacks	Yds. I	Lost	Resul	t	
12/25/17	at Houston		3.0	28		W		
	DT	CAME	RON HI	YW.	ARD			
		CKS OR MO						
Date	Opponent	ICRO OR MO	Sacks	Yds. I		Resul	t	
12/21/14	KANSAS CITY		1.5	10.0	.030	W		
10/2/16	KANSAS CITY		3.0	16.0		W		
10/2/10	at Baltimore		2.0	14.0		W		
11/16/17	TENNESSEE		2.0	23.0		W		
11/26/17	GREEN BAY		2.0	7.0		W		
12/25/17	at Houston		2.0	3.0		W		
10/7/18	ATLANTA		1.5	8.5		W		
11/8/18	CAROLINA		2.0	15.0		W		
12/30/18	CINCINNATI		2.0	15.0			W	
9/30/19	CINCINNATI		2.5	23.0		W		
	10 OR	MORE TACK	LES – Red		ason (1)			
Date	Opponent	Tackles	U	Α	Result			
12/8/13	MIAMI	12	8	4	L			
	W	R DION'	TAE J	OHNS	N			
		GAMES (REC				(2)		
Date	Opponent	Rec	Yds	Avg	Lg	TD	Result	
11/15/20	CINCINNATI	6	116	19.3	46	1	W	
11/22/20	at Jacksonville	12	111	9.3	23	0	W	
11/22/20		D GAMES (R		1	1	1		
Date	Opponent	Rec	Yds	Avg	Lg	TD	Result	
1/10/21	CLEVELAND	11	117	10.6	19	0	l	
17 10/21		MORE RECE					-	
Date	Opponent	Rec	Yds	Avg	Lg	TD	Result	
12/22/19	at N.Y. Jets	8	81	10.1	29T	1	1	
9/20/20	DENVER	8	92	11.5	28T	1	W	
10/25/20	at Tennessee	9	80	8.9	14	2	W	
11/22/20	at Jacksonville	12	111	9.3	23	0	W	
12/2/20	BALTIMORE	8	46	5.8	11	0	W	
12/7/30	WASHINGTON	8	71	8.9	17	1	L	
12/21/20	at Cincinnati	8	59	7.4	23T	1	L	
12/27/20	INDIANAPOLIS	8	75	9.4	39T	1	W	
	SEVEN O	R MORE REC	CEPTIONS	– Posts	1)		
	Opponent	Rec	Yds	Avg	Lg	TD	Result	
Date		11	117	10.6	19	0	L	
	CLEVELAND	111			-	(4)		
		UCHDOWN (GAMES –	Regulai	r Season	(1)		
1/10/21			SAMES –	Regular Avg.	1	(1) TD	Result	
Date 1/10/21 Date 12/8/19	MULTI-TO	UCHDOWN (Lg.		Result	
1/10/21	MULTI-TO	Rec.	Yds.	Avg.	Lg.	TD		



PLAYER STATS BREAKDOWN

Date	Opponent		TIONS — R	Resu		<u>, </u>	
	+			W	ıt		
10/29/19	MIAMI		45T 43	W			
9/30/19	CINCINNATI at Dallac				1		
11/8/20	at Dallas		42		W		
11/17/20	CINCINNATI		46	W			
1/3/21	at Cleveland		47	L			
1/3/21	at Cleveland	INIT DETII	41	L	. (4)		
			RNS OF 20		<u> </u>		
Date	Opponent	Yds	Ketur	ned to			uing Driv
12/8/19	at Arizona	85T				Touchdo	wn
	Т	E VAN	ICE MC	DONA	LD		
	100-	YARD GAN	ЛES — Reg	ular Seas	son (1)		
Date	Opponent	Yds	Rec	Avg	Lg	TD	Result
9/24/18	at Tampa Bay	112	4	28.0	75T	1	W
	5 OR MO	RE RECEI	PTIONS — F	Regular S	eason (7)	
Date	Opponent	Yds	Rec	Avg	Lg	TD	Result
11/29/15	ARIZONA	6	71	11.8	20	1	L
12/27/15	at Detroit	5	61	12.2	26	1	L
10/1/18	BALTIMORE	5	62	12.4	33	0	L
10/14/18	at Cincinnati	7	68	9.7	26	0	W
9/15/19	SEATTLE	7	38	5.4	8	0	L
11/3/19	INDIANAPOLIS	5	30	6.0	13	1	W
1/3/21	at Cleveland	5	33	6.6	15	0	L
	40+ YA	RD RECEP	TIONS — R	egular S	eason (2	2)	
Date	Opponent		Lg	Resu	lt		
9/24/18	at Tampa Bay		75T	W			
12/23/18	at New Orleans		49	L			
	Ŗ	B JAY	LEN SA	MUE	LS		
	100-YARD					n (1)	
Date	Opponent	Att.	Yds.	Avg.	TDs	Resu	lt
12/16/18	NEW ENGLAND	19	142	7.5	0	W	
12/ 10/ 10			SMITH-				
Data	100-YARD G						Dogula
Date	Opponent at Datroit	Yds	Rec 7	Avg	Lg 97T	TD	Result
10/29/17	at Detroit NEW ENGLAND	193	6	27.6	_	1	W
12/17/17	+	114	-	19.0	69	0	W
12/31/17	CLEVELAND at Claveland	143	9 5	15.9	46	0	T
9/9/18	at Cleveland KANSAS CITY		13	23.8 9.3	67	_	L:
9/16/18		121	9	_	21	0	W.
9/24/18 10/14/18	at Tampa Bay at Cincinnati	116	7	12.9	43 29	0	W
11/18/18	at Cincinnati at Jacksonville	104	8	13.0	35	0	W
1125/18	at Dacksonville at Denver	189	13	14.5	97T	1	L
12/9/18	at Oakland	130	8	16.3	43	2	L
12/9/18	at New Orleans	115	11	10.5	23	0	L
11/28/19	MIAMI	103	5	20.6	34	1	W
11/20/17			!> (RECEIVIN				VV
		Yds	Rec	Avg	Lg	TD	Result
Date	Opponent	Vac	KOC				

	SEVEN OR I	MORE RECI	EPTIONS -	- Regulai	Seasor	n (14)	
Date	Opponent	Yds	Rec	Avg	Lg	TD	Result
10/29/17	at Detroit	7	193	27.6	97T	1	W
12/31/17	CLEVELAND	9	143	15.9	46	1	W
9/16/18	KANSAS CITY	13	121	9.3	21	1	L
9/24/18	at Tampa Bay 9		116	12.9	43	0	W
10/14/18	at Cincinnati	7	111	15.9	29	0	W
11/4/18	at Baltimore	7	78	11.1	22	0	W
11/18/18	at Jacksonville	8	104	13.0	35	0	W
1125/18	at Denver	13	189	14.5	97T	1	L
12/9/18	at Oakland	8	130	16.3	43	2	L
12/23/18	at New Orleans	11	115	10.5	23	0	L
10/6/19	BALTIMORE	7	75	10.7	35	1	L
9/20/20	DENVER	7	48	6.9	18	0	W
10/25/20	at Tennessee	9	85	8.9	28	0	W
11/1/20	at Baltimore	7	67	9.6	24	0	W
11/15/20	CINCINNATI	9	77	8.6	24	1	W
12/2/20	BALTIMORE	8	37	4.6	11	1	W
12/27/20	INDIANAPOLIS	9	96	10.7	25T	1	W
	SEVEN O	R MORE R	ECEPTION	S – Posts	season ((1)	
Date	Opponent	Yds	Rec	Avg	Lg	TD	Result
1/10/21	CLEVELAND	13	157	12.1	33	1	1
.,,	MULTI-TO					າ (3)	
Date	Opponent	Rec.	Yds.	Avg.	Lg.	TD	Result
12/31/17	CLEVELAND	9	143	15.9	46	*2	W
12/9/18	at Oakland	8	130	16.3	43	2	L
9/14/20	at N.Y. Giants	6	69	11.5	17	2	W
*KRTD	actum ciants		- 07	1.1.5	.,		
	40+ YAF	RD RECEPT	IONS — Re	egular Se	ason (1	3)	
Date	Opponent		Lg	Resu			
10/20/17			97T	W			
10/73/1/	at Detroit			ļ ···			
10/29/17			_	H			
11/25/18	at Denver		97T	L			
11/25/18 11/8/18	at Denver CAROLINA		97T 75T	L			
11/25/18 11/8/18 12/17/17	at Denver CAROLINA NEW ENGLAND		97T 75T 69	L W L			
11/25/18 11/8/18 12/17/17 9/9/18	at Denver CAROLINA NEW ENGLAND at Cleveland		97T 75T 69 67	L W L			
11/25/18 11/8/18 12/17/17 9/9/18 10/29/17	at Denver CAROLINA NEW ENGLAND at Cleveland at Detroit		97T 75T 69 67 41	L W L T			
11/25/18 11/8/18 12/17/17 9/9/18 10/29/17 11/12/17	at Denver CAROLINA NEW ENGLAND at Cleveland at Detroit at Indianapolis		97T 75T 69 67 41 44	L W L T W W			
11/25/18 11/8/18 12/17/17 9/9/18 10/29/17 11/12/17 12/25/17	at Denver CAROLINA NEW ENGLAND at Cleveland at Detroit at Indianapolis at Houston		97T 75T 69 67 41 44 49	L W L T W W W			
11/25/18 11/8/18 12/17/17 9/9/18 10/29/17 11/12/17 12/25/17 12/31/17	at Denver CAROLINA NEW ENGLAND at Cleveland at Detroit at Indianapolis at Houston CLEVELAND		97T 75T 69 67 41 44 49 46	L W L T W W W W			
11/25/18 11/8/18 12/17/17 9/9/18 10/29/17 11/12/17 12/25/17 12/31/17 9/24/18	at Denver CAROLINA NEW ENGLAND at Cleveland at Detroit at Indianapolis at Houston CLEVELAND at Tampa Bay		97T 75T 69 67 41 44 49 46	L W L T W W W W W W			
11/25/18 11/8/18 12/17/17 9/9/18 10/29/17 11/12/17 12/25/17 12/31/17 9/24/18 12/9/18	at Denver CAROLINA NEW ENGLAND at Cleveland at Detroit at Indianapolis at Houston CLEVELAND at Tampa Bay at Oakland		97T 75T 69 67 41 44 49 46 43	L W L T W W W W L T U W U U U U U U U U U U U U U U U U U			
11/25/18 11/8/18 12/17/17 9/9/18 10/29/17 11/12/17 12/25/17 12/31/17 9/24/18	at Denver CAROLINA NEW ENGLAND at Cleveland at Detroit at Indianapolis at Houston CLEVELAND at Tampa Bay		97T 75T 69 67 41 44 49 46	L W L T W W W W W W			

76T KICKOFF RETURNS OF 30+ YARDS (1) Date Opponent Vdc Daturned to Decult of Encuing Driv

9/22/19

at San Francisco

vate	upponent	Yas	keturnea to	Result of Ensuing Drive
12/31/17	CLEVELAND	96T		Touchdown (0-0; 0:12)

RB BENNY SNELL JR.

100-YARD GAMES (RUSHING) — Regular Season (1)

Date	Opponent	Att.	Yds.	Avg.	TDs	Result	
9/14/20	at N.Y. Giants	19	113	5.9	0	W	

www.steelers.com

	1	DE STEI	PHON T	TUIT'	Γ		
	1.5 SA	CKS OR MO	RE – Reg	ular Sea	son (4)		
Date	Opponent		Sacks	Yds. I	Lost	Result	
9/20/15	SAN FRANCISCO		1.5	7.0		W	
1/3/16	at Cleveland		2.0	16.0		W	
11/20/16	at Cleveland		2.0	14.0		W	
9/15/19	SEATTLE		2.5	15.0		L	
10/11/20	PHILADELPHIA		1.5	8.0		W	
11/1/20	at Baltimore		2.0	15.0		W	
	10 OR I	MORE TACK	LES – Reg	jular Se	ason (1)		
Date	Opponent	Tackles	U	Α	Result		
10/1/15	BALTIMORE	10	10	0	L		
	WR	JAME	S WAS	HING'	TON		
		/ARD GAME					
Date	Opponent	Yds	Rec	Avg	Lg	TD	Result
12/1/19	CLEVELAND	111	4	27.8	44T	1	W
12/1/12		RE RECEPT				ļ	1 * *
Date	Opponent	Rec	Yds	Ť	Avg Lg		Result
11/10/19	L.A. RAMS	6	90	15.0	34	TD	W
12/15/19	BUFFALO	5	83	16.6	34	0	L
12/22/19	at N.Y. Jets	5	41	8.2	13	0	I
9/27/20	HOUSTON	5	36	7.2	15	0	W
7121120		MORE RECEI	1			0	V V
Date	Opponent	Rec	Yds	Avg	Lg	TD	Result
1/10/21	CLEVELAND	5	72	14.4	27	0	nesuit
1/10/21	CLLVLL/IIID		.J. WA		21	U	L
					(2)		
	1	CKS OR MO		1			
Date	Opponent		Sacks	Yds. I	Lost	Result	
9/10/17	at Cleveland		2.0	11		W	
9/9/18	at Cleveland		3.0	16		T	
10/7/18	ATLANTA		3.0	25		W	
11/18/18	at Jacksonville		2.0	11		W	
9/30/19	CINCINNATI		1.5	9		W	
10/28/19	MIAMI		2.0	16.0		W	
11/3/19	INDIANAPOLIS		1.5	13.0		W	
11/10/19	L.A. RAMS		2.0	15		W	
9/20/20	DENVER		2.5	20		W	
11/5/20	CINCINNATI		2.0	15		W	
12/2/20	BALTIMORE		2.0	12		W	
12/27/20	INDIANAPOLIS		2.0	13		W	
	1	MORE TACK	1	_	1		
Date	Opponent	Tackles	U	A	Result		
9/9/18	at Cleveland	11	8	3	T		

	LB VINCE WILLIAMS									
1.5 SACKS OR MORE — Regular Season (1)										
Date	Opponent		Sacks	Yds. L	.ost	Result				
10/15/17	at Kansas City		2.0	15.0		W				
10 OR MORE TACKLES — Regular Season (4)										
Date	Opponent	Tackles	U	A Result						
9/29/13	vs. Minnesota (London)	10	6	4	L					
10/2/16	KANSAS CITY	15	13	2	W					
9/9/18	at Cleveland	12	4	8	T					
11/18/18	at Jacksonville	10	6	4	W					
10/25/20	at Tennessee	10	9	1	W					
	10 OR	MORE TAC	KLES — Po	ostseas	on (1)					
Date	Opponent	Tackles	U	Α	Result					
1/14/18	JACKSONVILLE	10	6	4	L					



	GIVEAWAYS (18)							
Date	Opponent	Total	Type (Player) - Result					
Sept. 14	at New York Giants	1	Fumble (Diontae Johnson) – Field Goal					
Sept. 20	Denver Broncos	2	Interception (Ben Roethlisberger) - Field Goal					
			Fumble (Benny Snell Jr.) – Touchdown					
Sept. 27	Houston Texans							
Oct. 4	BYE							
Oct. 11	Philadelphia Eagles	1	Fumble (Eric Ebron) - Missed Field Goal					
Oct. 18	Cleveland Browns	-	-					
Oct. 25	t. 25 at Tennessee Titans	3	Interception (Ben Roethlisberger) - End of Quarter					
			Interception (Ben Roethlisberger) - Field Goal					
			Interception (Ben Roethlisberger) - Missed Field Goal					
Nov. 1	at Baltimore Ravens	1	Fumble (Chase Claypool) - Turnover					
Nov. 22	at Jacksonville Jaguars	1	Interception (Ben Roethlisberger) - End of Quarter					
Dec. 2	Baltimore Ravens	2	Interception (Ben Roethlisberger) - Interception					
			Fumble (Ray-Ray McCloud) –Touchdown					
Dec. 7	Washington Football Team	1	Interception (Ben Roethlisberger) - Field Goal					
Dec. 13	at Buffalo Bills	2	Interception (Ben Roethlisberger) - Touchdown					
			Interception (Ben Roethlisberger) - End of Game					
Dec. 21	at Cincinnati Bengals	3	Fumble (Ben Roethlisberger) - Field Goal					
			Fumble (JuJu Smith-Schuster) – Touchdown					
			Interception (Ben Roethlisberger) - Touchdown					
Jan. 3	at Cleveland Browns	1	Interception (Mason Rudolph)-Touchdown					



2020 TURNOVER CHART

			TAKEAWAYS (27)
Date	Opponent	Total	Type (Player) - Result
Sept. 14	at New York Giants	2	Interception (T.J. Watt) – Touchdown
			Interception (Cam Heyward) - Field Goal
Sept. 20	Denver Broncos	2	Fumble Recovery (Mike Hilton; Forced Fumble- Bud Dupree) - Touchdown
			Interception (Joe Haden) - Field Goal
Sept. 27	Houston Texans	1	Interception (Mike Hilton) – Touchdown
Oct. 4	BYE		
Oct. 11	Philadelphia Eagles	2	Interception (Steven Nelson) – Touchdown
			Interception (Steven Nelson) – End of Game
Oct. 18	Cleveland Browns	2	Interception (Minkah Fitzpatrick) - Touchdown
			Interception (Cameron Sutton) - Touchdown
Oct. 25	at Tennessee Titans	-	-
Nov. 1	at Baltimore Ravens	4	Interception Returned for a TD (Alex Highsmith)
			Fumble Recovery (Vince Williams; Forced Fumble - Bud Dupree) - Punt
			Interception (Alex Highsmith) - Touchdown
			Fumble Recovery (Robert Spillane; Forced Fumble - Minkah Fitzpatrick) - Punt
Nov. 8	at Dallas Cowboys	2	Fumble Recovery (Minkah Fitzpatrick; Forced Fumble – Cam Sutton) – Field Goal
			Interception (Minkah Fitzpatrick) – Field Goal
Nov. 15	Cincinnati Bengals	2	Fumble Recovery (Benny Snell; Forced Fumble - Ola Adeniyi) - Field Goal
			Fumble Recovery (Steven Nelson; Forced Fumble - Cam Sutton) - Punt
Nov. 22	at Jacksonville Jaguars	4	Interception (Minkah Fitzpatrick) – Touchdown
			Interception (Terrell Edmunds) - Interception
			Interception (Terrell Edmunds) - Touchdown
			Interception (Minkah Fitzpatrick) - Punt
Dec. 2	Baltimore Ravens	2	Fumble Recovery (Vince Williams) - Interception
			Interception (Joe Haden) - Touchdown
Dec. 13	at Buffalo Bills	2	Interception (Mike Hilton) – Punt
Dec. 27	vs. Indianapolis Colts	2	Fumble Recovery (Mike Hilton; Forced Fumble - T.J. Watt) - Touchdown
			Interception (Mike Hilton) – Punt





2020 TURNOVER CHART

	DEFENSE				OFFENSE			ANEOUS			
		Takeaways			Giveaways		Fum./	Game	Season	AFC	NFL
Opponent (Date)	Int.	Fum.	Tot.	Int.	Fum.	Tot.	Rec.	Net	Net	Rank	Rank
at N.Y. Giants (Sept. 14)	2	0	2	0	1	1	0/0	+1	+1	t-5	t-8
DENVER (Sept. 20)	1	1	2	1	1	2	2/1	0	+1	t-5	t-9
HOUSTON (Sept. 27)	1	0	1	0	0	0	0/0	+1	+2	t-5	t-9
PHILADELPHIA (Oct. 11)	2	0	2	0	1	1	1/0	+1	+3	t-6	t-7
CLEVELAND (Oct. 18)	2	0	2	0	0	0	0/0	+2	+5	t-3	t-4
at Tennessee (Oct. 25)	0	0	0	3	0	0	2/0	-3	+2	t-6	t-9
at Baltimore (Nov. 1)	2	2	4	0	1	1	4/2	+3	+5	t-3	t-4
at Dallas (Nov. 8)	1	1	2	0	0	0	0/1	+2	+7	3	3
CINCINNATI (Nov. 15)	0	2	2	0	0	0	0/2	+2	+9	2	2
at Jacksonville (Nov. 22)	4	0	4	1	0	1	0/0	+3	+12	1	1
BALTIMORE (Dec.2)	1	1	2	1	1	2	1/1	0	+12	1	1
WASHINGTON (Dec. 6)	0	0	0	1	0	1	0/0	-1	+11	t-1	t-1
at Buffalo (Dec. 13)	1	1	2	2	0	2	1/1	0	+11	1	1
at Cincinnati (Dec. 21)	0	0	0	1	2	3	3/0	-3	+8	t-5	t-5
INDIANAPOLIS (Dec. 27)	1	1	2	0	0	0	1/0	+2	+10	t-3	t-3
at Cleveland (Jan. 3)	0	0	0	1	0	0	0/0	-1	+9	t-3	t-3





2020 STAT RANKINGS

			OI	FENSE		_			DI	EFENSE		
		AFC Ranki	ngs		NFL Ranki	ngs		AFC Ranki	ngs		NFL Ranki	ings
Week	Total	Rush	Pass	Total	Rush	Pass	Total	Rush	Pass	Total	Rush	Pass
1	10	4	8	21	8	t21	4	1	13	7	1	24
2	7	9	4	14	15	10	2T	1	7	2T	1	15
3	8	6	7	14	10	17	2	1	7	2	1	12
4							BYE WEEK					
5	8	4	10	16	8	19	2	1	6	3	2	15
6	10	6	11	21	9	24	1	1	3	2	2	8
7	10	6	11	21	11	23	1	1	3	1	2	6
8	13	8	11	25	16	24	2	2	3	5	5	7
9	13	9	10	25	19	22	2	3	2	6	9	5
10	12	11	7	24	24	18	2	3	2	6	9	5
11	10	10	7	21	21	18	2	2	1	4	7	3
12	10	12	6	22	25	16	1	2	1	3	8	1
13	9	14	6	21	29	14	1	1	1	3	6	2
14	11	15	7	26	31	16	1	2	1	3	6	2
15	12	15	7	27	31	17	1	2	1	2	8	2
16	12	14	7	25	32	16	1	2	1	2	8	2
17	12	16	7	24t	32	15	1	4	1	3	11	3

OVERTIME GAME WON

By Steelers – Pittsburgh 27, Cleveland 24, 1/1/17 By Opponent – Chicago 23, Pittsburgh 17, 9/24/17

Tie Game

Home – Pittsburgh 34, Atlanta 34, 11/10/02 Away - Pittsburgh 21, at Cleveland 21, 9/9/18

Shutout

By Steelers - Pittsburgh 27, St. Louis 0, 12/24/11 By Opponent – Jacksonville 9, Pittsburgh 0, 9/18/06

Kickoff Returned for a TD

By Steelers – JuJu Smith Schuster (96 yards) vs. Cleveland, 12/31/17 By Opponent - Jacoby Jones (108 yards) vs. Baltimore, 11/2/14

Punt Returned for a TD

By Steelers - Diontae Johnson (85 yards) vs. Arizona, 12/8/19 By Opponent – Desmond King II (73 yards) vs. LA Chargers, 12/2/18

Intercepted Pass Returned for a TD

By Steelers – Joe Haden (14 yards) vs. Baltimore Ravens, 12/2/20 By Opponent – Taron Johnson (51 yards) at Buffalo Bills, 12/13/20

Fumble Returned for a TD

By Steelers – Minkah Fitzpatrick (43 yards) vs. Los Angeles Rams, 11/10/19 By Opponent – Jordan Richards (O yards) at Baltimore Ravens, 12/31/19

Blocked Punt

By Steelers - Roosevelt Nix vs. Atlanta, 10/7/18 **By Opponent –** Javorius Allen at Baltimore, 11/6/16

Blocked Punt for a TD

By Steelers – Tyler Matakevich (0-yard recovered by Anthony Chickillo) at Cleveland, 9/10/17 By Opponent – Chris Moore (14 yards) at Baltimore, 11/6/16

Blocked Field Goal

By Steelers - J.J. Fort at New Orleans, 12/23/18 By Opponent – Justin Simmons at Denver, 11/25/18

Blocked Field Goal for a TD

By Steelers - Bob O'Neill (73 yards) vs. Chicago Cards, 10/13/57 **By Opponent –** Chris Moore (14 yards) at Baltimore, 11/6/16

Blocked PAT

By Steelers – Cameron Heyward vs. Indianapolis, 11/3/19 By Opponent - Tyrone Crawford at Dallas, 11/8/20

Safety Scored

By Steelers – 9/20/20 vs. Denver Broncos (Sam Martin tackled in endzone by Derek Watt) By Opponent – 12/31/19 at Baltimore Ravens (Devlin Hodges called for intentional grounding in the endzone)

Two 100-Yard Rushers in Same Game

By Steelers – 9/21/14 at Carolina (Le'Veon Bell 147, LeGarrette Blount 118) By Opponent - None

200 Yards Rushing

By Steelers – Le'Veon Bell (236 yards) at Buffalo, 12/11/16 By Opponent – Jay Ajayi (204 yards) at Miami, 10/16/16

300 Yards Passing

By Steelers – Mason Rudolph (315 yards) at Cleveland, 1/4/21 By Opponent – Drew Brees (326 yards) at New Orleans, 12/23/18

400 Yards Passing

By Steelers – Ben Roethlisberger (402 yards) at Denver, 11/25/18 By Opponent – Ryan Fitzpatrick (411 yards) at Tampa Bay, 9/24/18

500 Yards Passing

By Steelers – Ben Roethlisberger (506 yards) vs. Baltimore, 12/10/17 By Opponent – None

200 Yards Receiving

By Steelers – Markus Wheaton (201 yards) at Seattle, 11/29/15 By Opponent – A.J. Green (224 yards) at Cincinnati, 12/7/14

Four TD Passes

By Steelers – Ben Roethlisberger vs. Cincinnati, 11/15/20 By Opponent - Derek Carr vs. Oakland, 11/8/15

Five TD Passes

By Steelers - Ben Roethlisberger vs. Carolina, 11/8/18 **By Opponent –** Russell Wilson at Seattle, 11/29/15

Six TD Passes

By Steelers - Ben Roethlisberger vs. Baltimore, 11/2/14 By Opponent – Patrick Mahomes vs. Kansas City, 9/16/18

Three TD Receptions

By Steelers – Chase Claypool vs. Philadelphia, 10/11/20 By Opponent - Doug Baldwin at Seattle, 11/29/15

Four TD Receptions

By Steelers – Roy Jefferson vs. Atlanta, 11/3/68 By Opponent – Don Beebe at Buffalo, 9/8/91

Three TDs Rushing

By Steelers – Le'Veon Bell at Buffalo, 12/11/16 By Opponent - Arlen Harris vs. St. Louis, 10/26/03

Four Field Goals

By Steelers - Chris Boswell vs. Indianapolis, 11/3/19 By Opponent – Justin Tucker at Baltimore, 12/31/1

Five Field Goals

By Steelers - Chris Boswell at Cincinnati, 10/22/17 By Opponent – Matt Prater at Detroit, 10/29/17

Six Field Goals

By Steelers - Chris Boswell at Cincinnati, 12/18/16 By Opponent - Todd Peterson vs. Seattle, 9/26/99

Three Interceptions

By Steelers - Darren Perry at Cleveland, 9/11/94 By Opponent – Jake Luton (4) at Jacksonville, 11/22/20

Four Interceptions

By Steelers – Jack Butler vs. Washington, 12/13/53 By Opponent – Jake Luton at Jacksonville, 11/22/20

Three Sacks

By Steelers - T.J. Watt vs. Atlanta, 10/17/18 **By Opponent –** Terrell Suggs at Baltimore, 9/11/11

Four Sacks

By Steelers – Joey Porter at Tampa Bay, 10/21/01 By Opponent – Alfred Williams vs. Cincinnati, 10/16/94







Five Sacks

By Steelers – Joe Greene at Houston, 12/10/72

By Opponent - None

Gained 500 Yards of Total Offense

By Steelers – 527 (75 rushing, 452 passing) at Denver, 11/25/18

By Opponent – 610 (197 rushing, 413 passing) at New England, 11/3/13

Limited Team to Under 100 Yards of Total Offense

By Steelers – 98 (81 rushing, 17 passing), 10/29/06 at Oakland

By Opponent – 53 (36 rushing, 17 passing), 9/10/89 vs. Cleveland

Three Interceptions (TEAM)

By Steelers – at Jacksonville (4), 11/22/20

By Opponent – at. Tennessee, 10/25/20

Four Interceptions (TEAM)

By Steelers - at Jacksonville, 11/22/20

By Opponent – vs. Buffalo, 12/15/19

Five Interceptions (TEAM)

By Steelers – vs. New England, 12/5/93

By Opponent – vs. Jacksonville, 10/8/17

Five Takeaways (TEAM)

By Steelers – (5) at San Francisco, 9/22/19, (2 INT, 3 FUM)

By Opponent – (5) vs. Buffalo, 12/15/19 (4 INT, 1 FUM)

Six Takeaways (TEAM)

By Steelers – (7) at Tennessee, 9/19/10, (3 INT, 4 FUM)

By Opponent – (6) at Cleveland, 9/9/18 (4 INT, 2 FUM)

Two 100-Yard Receivers in Same Game

By Steelers – at New Orleans (Brown 185, Smith-Schuster 115), 12/23/18

By Opponent – vs. Kansas City (Kelce 109, Watkins 100), 9/16/18

100 Yards Rushing

By Steelers – at Jacksonville (27–106), 11/22/20

By Opponent – vs. Indianapolis (28-127), 12/27/20

200 Yards Rushing

By Steelers – at Buffalo (42-240), 12/11/16

By Opponent – at Baltimore (47-265), 11/1/20

100-Yard Rusher and 100-Yard Receiver

By Steelers – vs. Miami (Conner 145, Smith-Schuster 103), 11/28/19

By Opponent – at Baltimore (Dobbins 113, Snead 106, 11/1/20

100-Yard Rusher and Two 100-Yard Receivers

By Steelers – at Cincinnati (Conner 111, Smith-Schuster 111, Brown 105), 10/7/18

By Opponent – at New England (Ridley 115, Gronkowski 143, Dobson 130), 11/3/13

100-Yard Rusher, 300-Yard Passer and 100-Yard Receiver

By Steelers – at Cleveland (Conner 135, Roethlisberger 335, Smith–Schuster 119), 9/9/18

By Opponent – vs. Dallas (Elliott 114, Prescott 319, Bryant 116), 11/13/16

100-Yard Rusher, 300-Yard Passer and Two 100-Yard Receivers

By Steelers – at Cincinnati (Conner 111, Smith-Schuster 111, Brown 105, Roethlisberger 369),

By Opponent – at New England (Ridley 115, Brady 432, Gronkowski 143, Dobson 130), 11/3/13

100-Yard Rusher and 300-Yard Passer

By Steelers – vs. Indianapolis (D. Williams 134, Roethlisberger 364), 12/6/15

By Opponent – at New England (Ridley 115, Brady 432), 11/3/13

100-Yard Receiver and 300-Yard Passer

By Steelers – vs. Cincinnati (Johnson 116, Roethlisberger 333), 11/15/20

By Opponent – at Los Angeles Chargers (Henry 100, Rivers 320), 10/13/19

Two 100-Yard Receivers and 300-Yard Passer

By Steelers – at New Orleans (Brown 185, Smith-Schuster 115, Roethlisberger 462), 12/23/18

By Opponent – vs. Kansas City (Kelce 109, Watkins 100, Mahomes 326), 9/16/18

100-Yard Rusher, 100-Yard Receiver, 200-Yard Receiver and 400-**Yard Passer**

By Steelers – vs. Atlanta (Zereoue 123, Burress 253, Ward 139, Maddox 473), 11/10/02

By Opponent - None

100-Yard Rusher, Two 100-Yard Receivers and 400-Yard Passer

By Steelers – vs. Atlanta (Zereoue 123, Burress 253, Ward 139, Maddox 473), 11/10/02

By Opponent – at New England (Ridley 115, Gronkowski 143, Dobson 130, Brady 432), 11/3/13

Three 100-Yard Receivers and 300-Yard Passer

By Steelers – vs. Chicago Cardinals (Orr 205, McClairen 139, Tracy 106, Layne 409), 12/13/58

By Opponent – at St. Louis (D. Williams 114, Conrad 133, Smith 105, Hart 353), 11/10/68

Three Rushing Touchdowns

By Steelers – at Buffalo (Bell 3), 12/11/16

By Opponent – at New Orleans (Kamara 2, Ingram 1), 12/23/18

Four Rushing Touchdowns

By Steelers – vs. Detroit (Bettis 3, Roethlisberger 1), 1/1/06

By Opponent – at San Diego (McGee 2, Anderson 1, Spencer 1), 12/8/85

Five Rushing Touchdowns

By Steelers – at Kansas City (Bettis 2, Stewart 2, Pegram 1), 11/3/96

By Opponent – at Cleveland (Hanulak 3, Morrison 1, Reynolds 1), 12/12/54

Three Touchdown Passes

By Steelers – vs. Indianapolis (Roethlisberger 3), 12/27/20

By Opponent – at Tampa Bay (Fitzpatrick 3), 9/29/18

Four Touchdown Passes

By Steelers – vs. Cincinnati (Roethlisberger 4), 11/15/19

By Opponent – at Seattle (Wilson 5), 11/29/15

Five Touchdown Passes

By Steelers – vs. Carolina (Roethlisberger 5), 11/8/18

By Opponent – vs. Kansas City (Mahomes 6), 9/16/18

Six Touchdown Passes

By Steelers – vs. Baltimore (Roethlisberger 6), 11/2/14

By Opponent – vs. Kansas City (Mahomes 6), 9/16/18

Six Sacks

By Steelers – at Jacksonville (6-40), 11/18/18

By Opponent – vs. Baltimore (6-34), 11/20/05

Seven or more Sacks

By Steelers – vs. Denver Broncos (7-61), 9/20/20

By Opponent – at Cleveland (8-60), 12/20/09

Two Opponent Fumble Recoveries

By Steelers – vs. Cincinnati (B. Snell 1, S. Nelson 1), 11/15/20

By Opponent – at New Orleans (Okafor 1, Davis 1), 12/23/18

Three Opponent Fumble Recoveries

By Steelers – at San Francisco (D. Bush 2, T. Watt 1), 9/22/19

By Opponent – at Cleveland (Schobert 2, Peppers 1), 9/9/18







THE LAST TIME

Shutout on Road

By Steelers – at Cleveland (41-0), 12/24/05 **By Opponent –** at Baltimore (0-27), 11/26/06

Shutout at Home

By Steelers – vs. St. Louis (27-0), 12/24/11 **By Opponent –** vs. Baltimore (0-16), 9/3/00

Overtime Win away from Pittsburgh

By Steelers – at Buffalo (19–16), 11/28/10 **By Opponent –** at Dallas (27–24), 12/16/12

Overtime Win in Pittsburgh

By Steelers – vs. Cleveland (27-24), 1/1/17 **By Opponent –** vs. Baltimore (23–20), 10/1/15

40 Points

By Steelers – vs. Atlanta (41-17), 10/17/18 **By Opponent –** vs. Kansas City (42–37), 9/16/18

50 Points

By Steelers – vs. Carolina (52-21), 11/8/18 **By Opponent –** at New England (55–31), 11/3/13

Two-Point Conversion

By Steelers —at Buffalo (Roethlisberger –Ebron pass), 12/13/20 **By Opponent –** vs. Denver (Driskel-Fant pass), 9/20/20

Missed Point-After-Touchdown Attempt

By Steelers – vs. Baltimore (Chris Boswell missed kick), 12/2/20 By Opponent – at Buffalo (Tyler Bass missed wide right), 12/13/20



2020 Final Postseason

Statistics

- ♦ Statistics (Off./Def./Spec. Teams)
- **♦ Starting Lineups, Player Participation**
- Individual Highs
- Drive Engineering, Scoring Drives
- Third/Fourth Down Conversions





2020 POSTSEASON STATISTICS

1/10/2021		L		3	37 - 48 Cleveland Browns						
		Ditte	burgh	,)pponen						
Total First Downs		34	Durgii		/ pp onen						
Rushing		5		8							
Passing		29			12						
Penalty		0		0							
3rd Down: Made/Att		8/15			/14						
3rd Down Pct.		53.3%	, 1		2.9%						
4th Down: Made/Att		3/3			/0						
4th Down Pct.		100.0	%		1.0						
Possession Avg.		32:46			7:14						
Total Net Yards		553			90						
Avg. Per Game		553.0			90.0						
Total Plays		84			5						
Avg. Per Play		6.6			.0						
Net Yards Rushing		52			27						
Avg. Per Game		52.0			27.0						
Total Rushes		16			1						
Net Yards Passing		501		2	63						
Avg. Per Game		501.0		2	63.0						
Sacked/Yards Lost		0/0		0	/0						
Gross Yards		501			63						
Attempts/Completion	IS	68/47		3	4/21						
Completion Pct.		69.1%	,	6	1.8%						
Had Intercepted		4		0	1						
Punts/Average		3/41.7	7	5	/39.6						
Net Punting Avg.		32.3		3	6.4						
Penalties/Yards		4/25		3	/20						
Fumbles/Ball Lost		1/1		0	/0						
Touchdowns		5		6							
Rushing		1		2							
Passing		4		3							
Returns		0		1							
Score By Periods	Q1	Q2	Q3	Q4	OT	Pts					
Team	0	10	13	14	0	37					
Opponents	28	7	0	13	0	48					
Scoring	TD	Ru	Pa	Rt	PAT	FG	2Pt	Pts			
C.Claypool	2	0	2	0	0/0	0/0	0	12			
J.Conner	1	0	0	0/0	0/0	1	8				
J.Smith-Schuster	1	0	1	0	0/0	0/0	0	6			
E.Ebron	1	0	1	0	0/0	0/0	0	6			
C.Boswell	0	0	0	0	2/2	1/1	0	5			
Team 5 1			4	0	2/2	1/1	1	37			
Opponents	6	2	3	1	6/6	2/2	0	48			

Rushing	No.	Yds	Avg	Lor	ıg	TD				
J.Conner	11	37	3.4	9		1				
B.Snell	2	13	6.5	11		0				
D.Watt	2	2	1.0	2		0				
B.Roethlisberger	1	0	0.0	0		0				
Team	16	52	3.3	11		1				
Opponents .	31	127	4.1	20		2				
Receiving	No.	Yds	Avg	Lor	ıg	TD				
J.Smith-Schuster	13	157	12.1	33		1				
D.Johnson	11	117	10.6	19		0				
E.Ebron	7	62	8.9	17t		1				
J.Washington	5	72	14.4	27		0				
C.Claypool	5	59	11.8	29t		2				
J.Conner	5	30	6.0	9		0				
B.Snell	1	4	4.0	4		0				
V.McDonald	0	0	0.0	0		0				
Team	47	501	10.7			4				
	21	263	12.5			3				
Opponents Interceptions Opponents	No. 4	Yds	Avg	Lor	ng	TD 0				
Interceptions Opponents	No.	Yds 56	Avg 14.0	Lor 30		0	la		<u> </u>	
Interceptions Opponents Punting	No. 4	Yds 56 Yds	Avg 14.0 Avg	Lor 30 Net	TB	0 In	Lg	B		
Interceptions Opponents Punting J.Berry	No. 4 No. 3	Yds 56 Yds 125	Avg 14.0 Avg 41.7	Lor) 30 Net	TB	0	59	0		
Interceptions Opponents Punting	No. 4	Yds 56 Yds	Avg 14.0 Avg	Lor 30 Net	TB	0 In			1	
Interceptions Opponents Punting J.Berry Team Opponents	No. 4 No 3 3 5	Yds 56 Yds 125 125 198	Avg 14.0 41.7 41.7 39.6	Lor) 30 Net 32.3 32.3 36.4	TB 1 1 0	0 In 1 2	59 59 46	0	1	
Interceptions Opponents Punting J.Berry Team	No. 4 No 3	Yds 56 Yds 125 125 198 FC	Avg 14.0 Avg 41.7 41.7	Lor) 30 Net 32.3 32.3	TB 1 1 0	0	59 59	0	1	
Interceptions Opponents Punting J.Berry Team Opponents Punt Returns	No. 4 No 3 3 5	Yds 56 Yds 125 125 198	Avg 14.0 41.7 41.7 39.6 Yds	Lor 30 30 Net 32.3 32.3 36.4	TB 1 1 0	0 In 1 2 Long	59 59 46 TD	0	1	
Interceptions Opponents Punting J.Berry Team Opponents Punt Returns R.McCloud Team	No. 4 No 3 3 5 Ret 2	Yds 56 Yds 125 125 198 FC	Avg 14.0 Avg 41.7 41.7 39.6	Net 32.3 32.3 36.4 Avg 8.0 8.0	TB 1 0	In 1 2 2 Long 11	59 59 46 TD	0	1	
Interceptions Opponents Punting J.Berry Team Opponents Punt Returns R.McCloud	No. 4 No 3 3 5 Ret 2 2	Yds 56 Yds 125 125 198 FC 2	Avg 14.0 Avg 41.7 41.7 39.6 Yds 16 16	Loi 30 Net 32.3 32.3 36.4 Avg 8.0	TB 1 0	In 1 2 Long 11 11	59 59 46 TD 0	0	1	
Interceptions Opponents Punting J.Berry Team Opponents Punt Returns R.McCloud Team Opponents Kickoff Returns	No. 4 No 3 3 5 Ret 2 2	Yds 56 Yds 125 125 198 FC 2	Avg 14.0 41.7 41.7 39.6 Yds 16 16 8	Net 32.3 32.3 36.4 Avg 8.0 8.0	TB 1 1 0 0	In 1 2 Long 11 11	59 59 46 TD 0	0	1	
Interceptions Opponents Punting J.Berry Team Opponents Punt Returns R.McCloud Team Opponents	No. 4 No 3 3 5 Ret 2 2	Yds 56 Yds 125 125 198 FC 2 2	Avg 14.0 41.7 41.7 39.6 Yds 16 16	Net 32.3 32.3 36.4 Avg 8.0 8.0	TB 1 1 0 0	0 In 1 2 2 Long 11 11 8	59 59 46 TD 0	0	1	
Interceptions Opponents Punting J.Berry Team Opponents Punt Returns R.McCloud Team Opponents Kickoff Returns	No. 4 No 3 3 5 Ret 2 2 1	Yds 56 Yds 125 125 198 FC 2 2 0	Avg 14.0 41.7 41.7 39.6 Yds 16 16 8	Loi Net 32.3 32.3 36.4 Avg 8.0 8.0 Loi	TB 1 1 0 0	0 In 1 2 2 Long 11 11 8 TD	59 59 46 TD 0	0	1	
Interceptions Opponents Punting J.Berry Team Opponents Punt Returns R.McCloud Team Opponents Kickoff Returns R.McCloud	No. 4 No 3 3 5 Ret 2 2 1 No. 6	Yds 56 Yds 125 125 198 FC 2 2 0	Avg 14.0 41.7 41.7 39.6 Yds 16 16 8 Avg 24.3	Loi 30 30 Net 32.3 32.3 36.4 Avg 8.0 8.0 8.0 Loi 28	TB 1 1 0 0	In 1 2 Long 11 11 8 TD 0	59 59 46 TD 0	0	1	
Interceptions Opponents Punting J.Berry Team Opponents Punt Returns R.McCloud Team Opponents Kickoff Returns R.McCloud Team	No. 4 No 3 3 5 Ret 2 2 1 No. 6	Yds 56 Yds 125 125 198 FC 2 2 0 Yds 146 146	Avg 14.0 41.7 41.7 39.6 Yds 16 16 8 Avg 24.3 24.3	Loi 30 30 30 Net 32.3 32.3 36.4 Avy 8.0 8.0 8.0 28 28 33	TB 1 1 0 0 0 0 0 0 0 0 0 0 0 0 0 0 0 0 0	In 1 2 Long 11 11 8 TD 0 0	59 59 46 TD 0	0	1	
Interceptions Opponents Punting J.Berry Team Opponents Punt Returns R.McCloud Team Opponents Kickoff Returns R.McCloud Team Opponents	No. 4 No 3 3 5 Ret 2 2 1 No. 6 6 6 3	Yds 56 Yds 125 125 198 FC 2 2 0 Yds 146 146 83	Avg 41.7 41.7 39.6 Yds 16 16 8 Avg 24.3 24.3	Loi 30 30 30 Net 32.3 32.3 36.4 Avy 8.0 8.0 8.0 28 28 33	TB 1 1 0 0 1 1 1 1 1 1 1 1 1 1 1 1 1 1 1	In 1 2 2 Long 11 11 8 8 TD 0 0 0	59 59 46 TD 0	0	1	

Fumbles Lost: M.Pouncey 1 Total: 1 Opponent Fumble Recoveries: Total: 0

2-Pt. Conversions: Team 1/3, Opponents: 0/0 Sacks: Team: 0.0, Opponents: 0.0

Passing	Att	Cmp	Yds	Cmp%	Yds/Att	TD	TD%	Int	Int%	Long	Sack	Lost	Rating
B.Roethlisberger	68	47	501	69.1%	7.4	4	5.9%	4	5.9%	33	0/	0	85.5
Team	68	47	501	69.1%	7.4	4	5.9%	4	5.9%	33	0/	0	85.5
Opponents	34	21	263	61.8%	7.7	3	8.8%	0	0.0%	40t	0/	0	115.2



2020 POSTSEASON STATISTICS

												Spe	cial Te	ams			Mis	cellan	eous		Rush	/Pass S	plits			
Player	Tkl	Ast	Comb	Sack	Sk Yds	TFL	QH	Int	PD	FF	FR	Tkl	Ast	FF	FR	BL	Tkl	Ast	FF	FR	TKLr	TKLp	ASTr	ASTp	TFLr	TFLp
Robert Spillane	6	3	9	-	-	-	-	-	-	-	-	-	-	-	-	-	-	-	-	-	1	5	3	-	-	-
Vince Williams	5	2	7	-	-	-	-	-	-	-	-	-	-	-	-	-	-	-	-	-	3	2	2	-	-	-
Steven Nelson	5	1	6	-	-	-	-	-	-	-	-	-	-	-	-	-	-	-	-	-	1	4	1	-	-	-
Stephon Tuitt	4	2	6	-	-	-	-	-	-	-	-	-	-	-	-	-	-	-	-	-	4	-	2	-	-	-
Minkah Fitzpatrick	4	2	6	-	-	-	-	-	-	-	-	-	-	-	-	-	-	-	-	-	3	1	2	-	-	-
Terrell Edmunds	3	3	6	-	-	1	-	-	1	-	-	-	-	-	-	-	-	-	-	-	2	1	3	-	1	-
T.J. Watt	2	1	3	-	-	1	-	-	1	-	-	-	-	-	-	-	-	-	-	-	2	-	1	-	1	-
Tyson Alualu	2	1	3	-	-	-	-	-	-	-	-	-	-	-	-	-	-	-	-	-	2	-	1	-	-	-
Cameron Sutton	2	0	2	-	-	-	-	-	1	-	-	-	-	-	-	-	-	-	-	-	-	2	-	-	-	-
Mike Hilton	2	0	2	-	-	-	-	-	-	-	-	-	-	-	-	-	-	-	-	-	1	1	-	-	-	-
Cassius Marsh	1	1	2	-	-	-	-	-	-	-	-	-	-	-	-	-	-	-	-	-	-	1	1	-	-	-
Alex Highsmith	1	1	2	-	-	-	-	-	-	-	-	-	-	-	-	-	-	-	-	-	1	-	-	1	-	-
Cameron Heyward	1	0	1	-	-	-	-	-	1	-	-	-	-	-	-	-	-	-	-	-	1	-	-	-	-	-
James Pierre	0	0	0	-	-	-	-	-	1	-	-	2	-	-	-	-	-	-	-	-	-	-	-	-	-	-
Olasunkanmi Adeniyi	0	0	0	-	-	-	-	-	1	-	-	1	-	-	-	-	-	-	-	-	-	-	-	-	-	-
Derek Watt	0	0	0	-	-	-	-	-	-	-	-	1	-	-	-	-	-	-	-	-	-	-	-	-	-	-
Maurkice Pouncey	0	0	0	-	-	-	-	-	-	-	-	-	-	-	-	-	1	1	-	-	-	-	-	-	-	-
Alejandro Villanueva	0	0	0	-	-	-	-	-	-	-	-	-	-	-	-	-	1	-	-	-	-	-	-	-	-	-
Vance McDonald	0	0	0	-	-	-	-	-	-	-	-	-	-	-	-	-	1	-	-	-	-	-	-	-	-	-
Matt Feiler	0	0	0	-	-	-	-	-	-	-	-	-	-	-	-	-	-	1	-	-	-	-	-	-	-	-
Team Totals	38	17	55	-	-	2	-	-	6	-	-	4	-	-	-	-	3	2	-	-	21	17	16	1	2	-
Opponent Totals	51	15	66	-	-	1	4	4	7	-	1	5	6	-	-	-	-	-	-		9	42	12	3	-	1





2020 POSTSEASON GAME-BY-GAME STARTERS

					ا	DFFENSE	:				
Opponent (Date)	WR	LT	LG	C	RG	RT	TE	WR	QB	RB	FB
vs. Cleveland (Jan. 10)	Johnson	Villanueva	Feiler	Pouncey	DeCastro	Okorafor	McDonald	Smith-Schuster	Roethlisberger	Conner	Claypool (WR)
					1	DEFENSI	3				
Opponent (Date)	DT	NT	RE	LOLB	LILB	RILB	ROLB	LCB	RCB	SS	FS
vs. Cleveland (Jan. 10)	Heyward	Alualu	Tuitt	Watt	Spillane	Williams	Highsmith	Sutton	Nelson	Te. Edmunds	Fitzpatrick

y @Steelers
 y @Steelers
 Q @Steelers
 Q @Steelers



2020 POSTSEASON PARTICIPATION

GAMES	WC			
	CLE	GP	GS	IN
Olasunkanmi Adeniyi	Р	1	0	0
Marcus Allen	Р	1	0	0
Tyson Alualu	DE	1	1	0
Zach Banner	IR	0	0	0
John Battle	PS	0	0	0
Jordan Berry	Р	1	0	0
Chris Boswell	Р	1	0	0
Antoine Brooks Jr.	SI	0	0	1
Isaiah Buggs	SI	0	0	1
Devin Bush	IR	0	0	0
Deon Cain	PS	0	0	0
Kameron Canaday	Р	1	0	0
Chase Claypool	WR	1	1	0
James Conner	RB	1	1	0
Anthony Coyle	PS	0	0	0
Jordan Dangerfield	Р	1	0	0
Carlos Davis	Р	1	0	0
Sean Davis	Р	1	0	0
David DeCastro	G	1	1	0
Joshua Dobbs	SI	0	0	1
Kevin Dotson	Р	1	0	0
Bud Dupree	IR	0	0	0
Eric Ebron	Р	1	0	0
Terrell Edmunds	S	1	1	0
Trey Edmunds	PS	0	0	0
Jayrone Elliott	SI	0	0	1
Matt Feiler	ОТ	1	1	0
Minkah Fitzpatrick	S	1	1	0
Zach Gentry	IR	0	0	0
Ulysees Gilbert	IR	0	0	0
Joe Haden	COVID	0	0	0
J.C. Hassenauer	Р	1	0	0
Jerald Hawkins	Р	1	0	0
Cameron Heyward	DT	1	1	0
Alex Highsmith	LB	1	1	0

GAMES	WC			
	CLE	GP	GS	IN
Mike Hilton	Р	1	0	0
Devlin Hodges	PS	0	0	0
Danny Isidora	SI	0	0	1
Diontae Johnson	WR	1	1	0
Jarron Jones	PS	0	0	0
Justin Layne	Р	1	0	0
Cassius Marsh	Р	1	0	0
Vance McDonald	TE	1	1	0
Anthony McFarland	SI	0	0	1
Henry Mondeaux	Р	1	0	0
Steven Nelson	СВ	1	1	0
Chukwuma Okorafor	0L	1	1	0
James Pierre	Р	1	0	0
Maurkice Pouncey	C	1	1	0
Kevin Rader	Р	1	0	0
Ben Roethlisberger	QB	1	1	0
Mason Rudolph	DNP	0	0	0
Jaylen Samuels	Р	1	0	0
Tegray Scales	SI	0	0	0
Wendell Smallwood	PS	0	0	0
JuJu Smith-Schuster	WR	1	1	0
Benny Snell Jr.	Р	1	0	0
Robert Spillane	LB	1	1	0
Cameron Sutton	СВ	1	1	0
Stephon Tuitt	DE	1	1	0
Alejandro Villanueva	ОТ	1	1	0
Corliss Waitman	PS	0	0	0
Brandon Walton	PS	0	0	0
James Washington	Р	1	0	0
Derek Watt	Р	1	0	0
T.J. Watt	LB	1	1	0
Cody White	PS	0	0	0
Avery Williamson	Р	1	0	0
Vince Williams	LB	1	1	0
Chris Wormley	Р	1	0	0

Bold denote	es starter and p	position	PUP	_	Reserve/PUP List	RS	_	Reserve/Suspended By Commissioner
Р	_	Played	APUP	_	Active PUP List	*	_	Has not signed franchise tender
DNP	_	Did Not Play	SUS	_	Reserve/Suspended	COVID	_	Reserve/COVID-19 List
SI	_	Sunday Inactive	IR	_	Reserve/Injured List			
PS	_	Practice Squad	DFR	_	Reserve/Injured; Designated For Return			



2020 POSTSEASON INDIVIDUAL GAME-HIGHS

No.	Player	0 (0.1)
	1 layer	Opponent (Date)
11	James Conner	CLEVELAND (Jan. 10)
37	James Conner	CLEVELAND (Jan. 10)
11	James Conner	CLEVELAND (Jan. 10)
1	James Conner	CLEVELAND (Jan. 10)
13	JuJu Smith-Schuster	CLEVELAND (Jan. 10)
157	JuJu Smith-Schuster	CLEVELAND (Jan. 10)
33	JuJu Smith-Schuster	CLEVELAND (Jan. 10)
2	Chase Claypool	CLEVELAND (Jan. 10)
68	Ben Roethlisberger	CLEVELAND (Jan. 10)
47	Ben Roethlisberger	CLEVELAND (Jan. 10)
501	Ben Roethlisberger	CLEVELAND (Jan. 10)
33	Ben Roethlisberger	CLEVELAND (Jan. 10)
4	Ben Roethlisberger	CLEVELAND (Jan. 10)
4	Ben Roethlisberger	CLEVELAND (Jan. 10)
,		
2	Ray-Ray McCloud	CLEVELAND (Jan. 10)
16	Ray-Ray McCloud	CLEVELAND (Jan. 10)
11	Ray-Ray McCloud	CLEVELAND (Jan. 10)
-	-	-
6	Ray-Ray McCloud	CLEVELAND (Jan. 10)
146	Ray-Ray McCloud	CLEVELAND (Jan. 10)
28	Ray-Ray McCloud	CLEVELAND (Jan. 10)
-	-	-
No.	Player	Opponent (Date)
3	Jordan Berry	CLEVELAND (Jan. 10)
125	Jordan Berry	CLEVELAND (Jan. 10)
41.7	Jordan Berry	CLEVELAND (Jan. 10)
32.3	Jordan Berry	CLEVELAND (Jan. 10)
59	Jordan Berry	CLEVELAND (Jan. 10)
1	Jordan Berry	CLEVELAND (Jan. 10)
1	Jordan Berry	CLEVELAND (Jan. 10)
-	-	-
-	-	-
-	-	-
9	Robert Spillane	CLEVELAND (Jan. 10)
6	Robert Spillane	CLEVELAND (Jan. 10)
3	Robert Spillane	CLEVELAND (Jan. 10)
3	Terrell Edmunds	CLEVELAND (Jan. 10)
1	Terrell Edmunds	CLEVELAND (Jan. 10)
1	T.J. Watt	CLEVELAND (Jan. 10)
-	-	-
	13 13 157 33 2 68 47 501 33 4 4 4 4 2 16 11 - No. 3 125 41.7 32.3 59 1 1 1	13 JuJu Smith-Schuster 157 JuJu Smith-Schuster 157 JuJu Smith-Schuster 2 Chase Claypool 68 Ben Roethlisberger 47 Ben Roethlisberger 501 Ben Roethlisberger 33 Ben Roethlisberger 4 Ben Roethlisberger 4 Ben Roethlisberger 4 Ben Roethlisberger 501 Ray-Ray McCloud 16 Ray-Ray McCloud 16 Ray-Ray McCloud 17 Ray-Ray McCloud 18 Ray-Ray McCloud 19 Ray-Ray McCloud 19 Ray-Ray McCloud 10 Ray-Ray McCloud 11 Ray-Ray McCloud 11 Ray-Ray McCloud 12 Ray-Ray McCloud 13 Jordan Berry 14 Jordan Berry 15 Jordan Berry 16 Jordan Berry 17 Jordan Berry 18 Jordan Berry 19 Jordan Berry 10 Jordan Berry 11 Jordan Berry 11 Jordan Berry 12 Jordan Berry 13 Jordan Berry 14 Jordan Berry 15 Jordan Berry 16 Robert Spillane 17 Jordan Berry 17 Jordan Berry 18 Jordan Berry 19 Jordan Berry 10 Jordan Berry 11 Jordan Berry 11 Jordan Berry 12 Jordan Berry 13 Jordan Berry 14 Jordan Berry 15 Jordan Berry 16 Robert Spillane 17 Jordan Berry 17 Jordan Berry 18 Jordan Berry 19 Jordan Berry 10 Jordan Berry 10 Jordan Berry 11 Jordan Berry 11 Jordan Berry 12 Jordan Berry 13 Jordan Berry 14 Jordan Berry 15 Jordan Berry 16 Robert Spillane 17 Jordan Berry 17 Jordan Berry 18 Jordan Berry 19 Jordan Berry 10 Jordan Berry 10 Jordan Berry 11 Jordan Berry 11 Jordan Berry 12 Jordan Berry 13 Jordan Berry 14 Jordan Berry 15 Jordan Berry 16 Robert Spillane 17 Jordan Berry 17 Jordan Berry 18 Jordan Berry 19 Jordan Berry 10 Jordan Berry 10 Jordan Berry 11 Jordan Berry 11 Jordan Berry 12 Jordan Berry 13 Jordan Berry 14 Jordan Berry 15 Jordan Berry 16 Jordan Berry 17 Jordan Berry 17 Jordan Berry 18 Jordan Berry 19 Jordan Berry 10 Jordan Berry 10 Jordan Berry 10 Jordan Berry 10 Jordan Berry 11 Jordan Berry 11 Jordan Berry 12 Jordan Berry 13 Jordan Berry 14 Jordan Berry 15 Jordan Berry 16 Jordan Berry 17 Jordan Berry 17 Jordan Berry 18 Jordan Berry 18 Jordan Berry 19 Jordan Berry 10 Jordan Berry 10 Jordan Berry 10 Jordan Berry 10 Jordan Berry 11 Jordan Berry 11 Jordan Berry 12 Jordan Berry 13 Jordan Berry 14 Jordan Berry 15 Jordan Berry 16 Jordan Berry 17 Jordan Berry 18 Jordan Berry

		OPPONENTS	
Rushing	No.	Player	Opponent (Date)
Rushes	18	Nick Chubb	CLEVELAND (Jan. 10)
Yards	76	Nick Chubb	CLEVELAND (Jan. 10)
Long	20	Nick Chubb	CLEVELAND (Jan. 10)
TDs	2	Kareem Hunt	CLEVELAND (Jan. 10)
Receiving	· ·		
Receptions	7	Austin Hooper	CLEVELAND (Jan. 10)
Yards	92	Jarvis Landry	CLEVELAND (Jan. 10)
Long	40	Jarvis Landry	CLEVELAND (Jan. 10)
	40	Nick Chubb	CLEVELAND (Jan. 10)
TDs	1	Jarvis Landry	CLEVELAND (Jan. 10)
	1	Nick Chubb	CLEVELAND (Jan. 10)
	1	Austin Hooper	CLEVELAND (Jan. 10)
Passing		,	
Attempts	34	Baker Mayfield	CLEVELAND (Jan. 10)
Completions	21	Baker Mayfield	CLEVELAND (Jan. 10)
Yards	263	Baker Mayfield	CLEVELAND (Jan. 10)
Long	40	Baker Mayfield	CLEVELAND (Jan. 10)
	40	Baker Mayfield	CLEVELAND (Jan. 10)
TDs	3	Baker Mayfield	CLEVELAND (Jan. 10)
INTs	-	_	-
Punt Returns	_		
Returns	1	Donovan Peoples-Jones	CLEVELAND (Jan. 10)
Yards	8	Donovan Peoples-Jones	CLEVELAND (Jan. 10)
Long	8	Donovan Peoples-Jones	CLEVELAND (Jan. 10)
TDs	-	-	-
Kickoff Returns			
Returns	3	D'Ernest Johnson	CLEVELAND (Jan. 10)
Yards	83	D'Ernest Johnson	CLEVELAND (Jan. 10)
Long	33	D'Ernest Johnson	CLEVELAND (Jan. 10)
TDs	-	-	-
Punts			
Punts	5	Jamie Gillan	CLEVELAND (Jan. 10)
Yards	198	Jamie Gillan	CLEVELAND (Jan. 10)
Avg.	39.6	Jamie Gillan	CLEVELAND (Jan. 10)
Net	36.4	Jamie Gillan	CLEVELAND (Jan. 10)
Long	46	Jamie Gillan	CLEVELAND (Jan. 10)
In 20	2	Jamie Gillan	CLEVELAND (Jan. 10)
Touchbacks	-	-	-
Interceptions	No.	Player	Opponent (Date)
Interceptions	1	Sheldrick Redwine	CLEVELAND (Jan. 10)
пистесрионз	1	Sione Takitaki	CLEVELAND (Jan. 10)
	1	M.J. Stewart Jr.	CLEVELAND (Jan. 10)
	1	Porter Gustin	CLEVELAND (Jan. 10)
ong Return	30	Sheldrick Redwine	CLEVELAND (Jan. 10)
TDs			
Tackles	-	-	-
	10	R I Goodson	CLEVELAND (Inc. 10)
Total	10	B.J. Goodson	CLEVELAND (Jan. 10)
Solo	9	M.J. Stewart Jr.	CLEVELAND (Jan. 10)
Assisted	3	Larry Ogunjobi	CLEVELAND (Jan. 10)
TFLs	1	M.J. Stewart Jr.	CLEVELAND (Jan. 10)
Sacks	-	-	1-













2020 POSTSEASON DRIVE CHART

	STEELERS														
Opponent (Date)	Drives	TD	FG	Missed FG	Blkd. FG	Punt	Blkd. Punt	Downs	Fum.	Int.	Safety	Time	Pts.	Scoring Effic.	1st Drive
vs. Cleveland (Jan. 10)	14	5	1	0	0	3	0	0	1	4	0	32:46	37	42.9 %	Punt
						01	PPONENT	S							
Opponent (Date)	Drives	TD	FG	Missed FG	Blkd. FG	Punt	Blkd. Punt	Downs	Fum.	Int.	Safety	Time	Pts.	Scoring Effic.	1st Drive
vs. Cleveland (Jan. 10)	13	5	2	0	0	5	0	0	0	0	0	27:14	48	53.8%	Punt

www.steelers.com



2020 POSTSEASON SCORING DRIVES

			STEEL	ERS					
Opponent	Obtained	Scoring Play	Plays	Yards	Drive Time	Score	Score	Qtr	Time Remaining
CLEVELAND	Punt	J.Conner 1 yd. run	13	89	5:36	TD	7-28	2	1:44
CLEVELAND	Kickoff	C.Boswell 49 yd. Field Goal	5	37	0:34	FG	10-35	2	0:00
CLEVELAND	Punt	E.Ebron 17 yd. pass from B.Roethlisberger	8	84	3:45	TD	16-35	3	7:22
CLEVELAND	Punt	J.Smith-Schuster 5 yd. pass from B.Roethlisberger	12	68	3:25	TD	23-35	3	2:57
CLEVELAND	Kickoff	C.Claypool 29 yd. pass from B.Roethlisberger	4	76	1:24	TD	29-42	4	11:08
CLEVELAND	Kickoff	C.Claypool 7 yd. pass from B.Roethlisberger	8	77	1:42	TD	37-48	4	1:09

			OPPONE	ENTS					
Opponent	Obtained	Scoring Play	Plays	Yards	Drive Time	Score	Score	Qtr	Time Remaining
CLEVELAND	Fumble	K.Joseph fumble recovery in end zone	-	-	-	TD	7-0	1	1:46
CLEVELAND	Interception	J.Landry 40 yd. pass from B.Mayfield	3	46	0:58	TD	14-0	1	9:46
CLEVELAND	Punt	K.Hunt 11 yd. run	6	65	3:00	TD	21-0	1	4:40
CLEVELAND	Interception	K.Hunt 8 yd. run	3	15	1:22	TD	28-0	1	1:56
CLEVELAND	Kickoff	A.Hooper 7 yd. pass from B.Mayfield	9	64	1:10	TD	35-7	2	0:34
CLEVELAND	Punt	N.Chubb 40 yd. pass from B.Mayfield	6	90	2:20	TD	42-23	4	12:32
CLEVELAND	Kickoff	C.Parkey 24 yd. Field Goal	13	59	6:40	FG	45-29	4	4:28
CLEVELAND	Interception	C.Parkey 37 yd. Field Goal	4	6	0:25	FG	48-29	4	2:51

2020 POSTSEASON THIRD/FOURTH DOWN CONVERSIONS 2020 SEASON IN-REVIEW | 200

			THIRD DOWN			FOURTH DOWN	
Date	Opponent	Made	Att.	Pct.	Made	Att.	Pct.
Jan. 10	STEELERS	8	15	53.3%	3	3	100.0%
	vs. Cleveland	6	14	42.9%	0	0	0.0%









2020 Final Postseason

Miscellaneous Statistics

- → Steelers/Opponents Long Plays
- ♦ Quarterback Sacks/Hurries/Pressures
- ♦ Opposing Quarterbacks vs. Steelers
- ★ Steelers vs. League (Differential)
- → Game-By-Game Offense/Defense
- **♦ Steelers/Opponents Big Games**
- Opening Drives By-The-Half
- ✦ Player Stats Breakdown
- Forced Turnovers-Results/Game-By-Game
- Weekly Rankings





			BIG PLAYS	
MIN	I. PASSI	NG/KIC	KOFF RETURNS 25 YARDS; RUNS/PUNT F	RETURNS 15 YARDS
Yards	Туре	TD	Player(s)	Opponent
33	Pass	No	Ben Roethlisberger to JuJu Smith-Schuster	CLEVELAND (1/10)
29	Pass	Yes	Ben Roethlisberger to Chase Claypool	CLEVELAND (1/10)
27	Pass	No	Ben Roethlisberger to James Washington	CLEVELAND (1/10)
27	Pass	No	Ben Roethlisberger to JuJu Smith-Schuster	CLEVELAND (1/10)
28	KR	No	Ray-Ray McCloud	CLEVELAND (1/10)
26	KR	No	Ray-Ray McCloud	CLEVELAND (1/10)
25	Pass	No	Ben Roethlisberger to JuJu Smith-Schuster	CLEVELAND (1/10)
25	KR	No	Ray-Ray McCloud	CLEVELAND (1/10)
			BIG RUN PLAYS	
			MIN. 15 YARDS	
Yards	Туре	TD	Player(s)	Opponent
			BIG PASS PLAYS	
			MIN. 25 YARDS	
Yards	Туре	TD	Player(s)	Opponent
33	Pass	No	Ben Roethlisberger to JuJu Smith-Schuster	CLEVELAND (1/10)
29	Pass	Yes	Ben Roethlisberger to Chase Claypool	CLEVELAND (1/10)
27	Pass	No	Ben Roethlisberger to James Washington	CLEVELAND (1/10)
27	Pass	No	Ben Roethlisberger to JuJu Smith-Schuster	CLEVELAND (1/10)
25	Pass	No	Ben Roethlisberger to JuJu Smith-Schuster	CLEVELAND (1/10)
			BIG PUNT RETURN PLAYS	
			MIN. 15 YARDS	
Yards	Туре	TD	Player(s)	Opponent
		I	BIG KICKOFF RETURN PLAY	S
			MIN. 25 YARDS	
	Ι		DI(-)	1
Yards	Type	TD	Player(s)	Opponent
Yards 28	Type KR	No	Ray-Ray McCloud	CLEVELAND (1/10)

			OPPONENT BIG PLAYS	
	Ι	T	KOFF RETURNS 25 YARDS; RUNS/PU	
Yards	Type	TD	Player(s)	Opponent
40	Pass	Yes	Baker Mayfield to Jarvis Landry	CLEVELAND (1/10)
40	Pass	Yes	Baker Mayfield to Nick Chubb	CLEVELAND (1/10)
33	KR	No	D'Ernest Johnson	CLEVELAND (1/10)
30	KR	No	D'Ernest Johnson	CLEVELAND (1/10)
20	Run	No	Nick Chubb	CLEVELAND (1/10)
17	Run	No	Nick Chubb	CLEVELAND (1/10)
			OPPONENT BIG RUN PLA	YS
		,	MIN. 15 YARDS	
Yards	Туре	TD	Player(s)	Opponent
20	Run	No	Nick Chubb	CLEVELAND (1/10)
17	Run	No	Nick Chubb	CLEVELAND (1/10)
			OPPONENT BIG PASS PLA	AYS
			MIN. 25 YARDS	ļ.
Yards	Туре	TD	Player(s)	Opponent
40	Pass	Yes	Baker Mayfield to Jarvis Landry	CLEVELAND (1/10)
40	Pass	Yes	Baker Mayfield to Nick Chubb	CLEVELAND (1/10)
			BIG PUNT RETURN PLA	YS
			MIN. 15 YARDS	
Yards	Туре	TD	Player(s)	Opponent
	01	PPON	ENT BIG KICKOFF RETUI	RN PLAYS
			MIN. 25 YARDS	
Yards	Туре	TD	Player(s)	Opponent
33	KR	No	D'Ernest Johnson	CLEVELAND (1/10)
30	KR	No	D'Ernest Johnson	CLEVELAND (1/10)

26

25

KR

KR

No

Ray-Ray McCloud

Ray-Ray McCloud

CLEVELAND (1/10)

CLEVELAND (1/10)



2020 POSTSEASON MISCELLANEOUS STATS

		QUARTERBACK SACKS (0-0)
Opponent (Date)	Total Sacks-Yards	Player (sack-yards)
CLEVELAND (Jan. 10)	-	-
		QUARTERBACK HITS (0)
Opponent (Date)	Total Hits	Player (number)
CLEVELAND (Jan. 10)	-	-
		PASSES DEFENSED (6)
Opponent (Date)	Total Passes Defensed	Player (number)
CLEVELAND (Jan. 10)	6	Terrell Edmunds (1), T.J. Watt (1), Cameron Sutton (1), Cam Heyward (1), James Pierre (1), Ola Adeniyi (1)

y @Steelers
 y @Steelers
 Q @Steelers
 Q @Steelers



QUA	RTERBACK SACKS	QU.	ARTERBACK HITS	PASS	ES DEFENSED
Player	Total	Player	Total	Player	Total
-	-	-	-	Terrell Edmunds	1
				T.J. Watt	1
				Cameron Sutton	1
				Cameron Heyward	1
				James Pierre	1
				Ola Adeniyi	1







2020 POSTSEASON MISCELLANEOUS STATS 2020 SEASON IN-REVIEW | 205

OPPOSING QUARTERBACKS VS. STEELERS											
Opponent (Date)	Quarterback	Att.	Cpm.	Pct.	Yds.	Yds./Att.	TD	Int.	Sck.	Yds.	Rtg.
CLEVELAND (Jan. 10)	Baker Mayfield	34	21	61.8	263	7.7	3	0	0	0	115.2

www.steelers.com



2020 POSTSEASON MISCELLANEOUS STATS

	OFFENSE		
Team	Pittsburgh	NFL	Difference
Yards / Game	553.0	359.2	193.8
Yards / Play	6.58	5.56	1.02
Rushing Yards / Game	52.0	117.8	-65.8
Rushing Yards / Play	3.25	4.38	-1.13
Passing Yards / Game	501.0	241.4	259.6
Passing Yards / Play	7.37	6.73	0.64
Interception Rate	5.88%	1.95%	3.93%
Sacks / Pass Attempt	0.00%	5.02%	-5.02%
First Downs / Game	34.0	20.9	13.1
Punt Return Avg	8.0	9.8	-1.8
Kickoff Return Avg	24.3	24.6	-0.3
Field Goals Made	100.00%	81.40%	18.60%
3rd Down Pct	53.33%	42.26%	11.07%
4th Down Pct	100.00%	54.17%	45.83%
Red Zone Pct	100.00%	55.07%	44.93%
Goal to Go%	100.00%	68.57%	31.43%
Avg Possession Time	32:46		
Points / Game	37.0	23.1	13.9

	DEFENSE		
Team	Pittsburgh	NFL	Difference
Yards / Game	390.0	359.2	30.8
Yards / Play	6.00	5.56	0.44
Rushing Yards / Game	127.0	117.8	9.2
Rushing Yards / Play	4.10	4.38	-0.28
Passing Yards / Game	263.0	241.4	21.6
Passing Yards / Play	7.74	6.73	1.01
Interception Rate	0.00%	1.95%	-1.95%
Sacks / Pass Attempt	0.00%	5.02%	-5.02%
First Downs / Game	20.0	20.9	-0.9
Punt Return Avg	8.0	9.8	-1.8
Kickoff Return Avg	27.7	24.6	3.1
3rd Down Pct	42.86%	42.26%	0.60%
4th Down Pct	0	54.17%	-54.17%
Red Zone Pct	60.00%	55.07%	4.93%
Goal to Go%	0.00%	68.57%	-68.57%
Points / Game	48.0	23.1	24.9

							NFL	RANKING	S (OF)	ENSE]						
Total	l Yards	Rushin	g Yards	Passin	g Yards				Retur	n Avg.			Pct.				
/Game	/Play	/Game	/Play	/Game	/Play	Interception Rate	Sacks / Pass Attempt	First Downs / Game	Punting	Kickoff	Field Goals Made	3rd Down	4th Down	Red Zone	Goal to Go%	Avg. Poss. Time	Points / Game
553.0 (1)	6.58 (3)	52.0 (12)	3.25 (12)	501.0 (1)	7.37 (4)	5.88% (14)	0.00% (1t)	34.0 (1)	8.0 (7t)	24.3 (5)	100.00% (1t)	53.33% (3)	100.00% (1t)	100.00% (1t)	100.00% (1t)	32:46 (5)	37.0
							AFC	RANKING	S (OF	ENSE							
Tota	Yards	Rushin	g Yards	Passin	g Yards				Retur	n Avg.			Pct.				
/Game	/Play	/Game	/Play	/Game	/Play	Interception Rate	Sacks / Pass Attempt	First Downs / Game	Punting	Kickoff	Field Goals Made	3rd Down	4th Down	Red Zone	Goal to Go%	Avg. Poss. Time	Points / Game
553.0 (1)	6.58 (2)	52.0 (6)	3.25 (6)	501.0 (1)	7.37 (2)	5.88% (7)	0.00% (1t)	34.0 (1)	8.0 (2t)	24.3 (1)	100.00% (1t)	53.33% (1)	100.00% (1t)	100.00%	100.00% (1t)	32:46 (3)	37.0
							NFL	RANKING	S (DE	FENSE)						
Tota	Yards	Rushin	g Yards	Passin	g Yards				Retur	n Avg.			Pct.			Diff/	Game
/Game	/Play	/Game	/Play	/Game	/Play	Interception Rate	Sacks / Pass Attempt	First Downs / Game	Punting	Kickoff	3rd Down	4th Down	Red Zone	Goal to Go%	Points / Game	Points	Yards
390.0 (9)	6.00 (10)	127.0 (9)	4.10 (6)	263.0 (11)	7.74 (12)	0.00% (8t)	0.00% (14)	20.0 (6)	8.0 (7t)	27.7 (10)	42.86% (7t)	0.00% (1t)	60.00% (7)	0.00%	48.0	-11.0 (13)	163.0 (2)
		<u>'</u>		'	<u>'</u>		AFC I	RANKING	S (DE)	ENSE)			'	,		
Tota	Yards	Rushin	g Yards	Passin	g Yards				Retur	n Avg.			Pct.			Diff/	Game
/Game	/Play	/Game	/Play	/Game	/Play	Interception Rate	Sacks / Pass Attempt	First Downs / Game	Punting	Kickoff	3rd Down	4th Down	Red Zone	Goal to Go%	Points / Game	Points	Yards
390.0 (3)	6.00 (4)	127.0 (5)	4.10 (2)	263.0 (5)	7.74 (6)	0.00% (6t)	0.00% (7)	20.0 (2)	8.0 (5t)	27.7 (7)	42.86% (3)	0.00% (1t)	60.00% (4)	0.00%	48.0	-11.0 (7)	163.0 (1)



2020 POSTSEASON GAME-BY-GAME STATS

Game	CLE
Points	37
1st Qtr	0
2nd Qtr	10
3rd Qtr	13
4th Qtr	14
Overtime	0
TDs (Ru-P-Ret)	1-4-0
PATs (M/A)	2-2
2PT Convs (M/A)	1-3
FGs (M/A)	1-1
Safeties	0
First Downs	34
Rushing	5
Passing	29
Penalty	0
3rd Down Conv (M/A)	8-15
3rd Down Conv Pct	53.33%
4th Down Conv (M/A)	3-3
4th Down Conv Pct	100.00%
Red Zone Conv (M/A)	4-4
Red Zone Conv Pct	100.00%
Goal to Go Conv (M/A)	3-3
Goal to Go Conv Pct	100.00%
Total Net Yards	553
Total Off. Plays	84
Avg. Gain Per Play	6.6
Net Yards Rushing	52
Total Rushing Plays	16
Avg. Gain Per Rush	3.3
Net Yards Passing	501
Times Sacked	0
Yards Lost on Sacks	0
Gross Yards Passing	501
Pass Attempts	68
Pass Completions	47
Completion Pct	69.12%
Avg. Gain Per Pass	7.4
Interceptions	4
Fumbles / Fum. Lost	1-1
Penalties	4
PenaltyYards	25
Punts	3
Gross Punting Average	41.7
Touchbacks	1
Inside20	1
Punts Blocked	0
Net Punting Average	32.3
Punt Returns	2
Punt Return Yards	16
Punt Return Avg.	8.0
Fair Catches	2
Kickoff Returns	6
Kickoff Return Yards	146
Kickoff Return Avg.	24.3
	32:46

Game	CLE
Points	48
1st Qtr	28
2nd Qtr	7
3rd Qtr	0
4th Qtr	13
Overtime	0
TDs (Ru-P-Ret)	2-3-1
PATs (M/A)	6-6
2PT Convs (M/A)	0-0
FGs (M/A)	2-2
Safeties	0
First Downs	20
Rushing	8
Passing	12
Penalty	0
3rd Down Conv (M/A)	6-14
3rd Down Conv Pct	42.86%
4th Down Conv (M/A)	0-0
4th Down Conv Pct	0.00%
Red Zone Conv (M/A)	3-5
Red Zone Conv Pct	60.00%
Goal to Go Conv (M/A)	0-1
Goal to Go Conv Pct	0.00%
Total Net Yards	390
	65
Total Off. Plays	-
Avg. Gain Per Play	6.0
Net Yards Rushing	127 31
Total Rushing Plays	-
Avg. Gain Per Rush	4.1
Net Yards Passing	263
Times Sacked	0
Yards Lost on Sacks	0
Gross Yards Passing	263
Pass Attempts	34
Pass Completions	21
Completion Pct	61.76%
Avg. Gain Per Pass	7.7
Interceptions	0
Fumbles / Fum. Lost	0-0
Penalties	3
Penalty Yards	20
Punts	5
Gross Punting Average	39.6
Touchbacks	0
Inside20	2
Punts Blocked	0
Net Punting Average	36.4
Punt Returns	1
Punt Return Yards	8
Punt Return Avg.	8.0
Fair Catches	0
Kickoff Returns	3
Kickoff Return Yards	83
Kickoff Return Avg.	27.7
Time of Possession	27:14



Jan. 10 Cleveland Browns

	STEELE	RS 100-YARI	RUS	HING	GAME	S	ı
Date	Opponent	Player	No.	Yds.	Avg.	Lg.	TD
	STEELER	S 100-YARD	RECE	IVING	GAM	ES	
Date	Opponent	Player	No.	Yds.	Avg.	Lg.	TD
Jan. 10	Cleveland Browns	JuJu Smith-Schuster	13	157	12.1	33	1
Jan. 10	Cleveland Browns	Diontae Johnson	11	117	10.6	19	0
	STEELE	RS 300-YAR	D PAS	SING	GAME	S	
Date	Opponent	Player	Att.	Cpm.	Yds.	TD-Int.	Rtg.

Ben Roethlisberger 68

501

85.5

	OPPONENT 100-YARD RUSHING GAMES										
Date	Opponent	Player	No.	Yds.	Avg.	Lg.	TD				
	ODDONEN	T 100 WARR	D HOH		0434	T.O.					
	UPPUNEN	Γ 100-YARD	KELE	IAINP	bAM.	£5					
Date	Opponent	Player	No.	Yds.	Avg.	Lg.	TD				
	OPPONEN	IT 300-YARI	D PAS	SING (GAME	S					
Date	Opponent	Player	Att.	Cpm.	Yds.	TD-Int.	Rtg.				











2020 SEASON IN-REVIEW | 209



2020 POSTSEASON OPENING DRIVES

	FIRST HALF				SECOND HALF			
Steelers (Date)	Points	1st Downs	Yards	Points	1st Downs	Yards		
CLEVELAND (Jan. 10)	0	0	0	7	6	84		
	FIRST HA	llF		SECOND HALF				
Opponent (Date)	Points	1st Downs	Yards	Points	1st Downs	Yards		
CLEVELAND (Jan. 10)	7	1	46	0	2	32		

y @Steelers
 y @Steelers
 Q @Steelers
 Q @Steelers



2020 POSTSEASON TURNOVER CHART

	GIVEAWAYS (5)										
Date	Opponent	Total	Type (Player) - Result								
Jan. 10	CLEVELAND	5	Fumble (Maurkice Pouncey) – Touchdown								
			Interception (Ben Roethlisberger) - Touchdown								
			Interception (Ben Roethlisberger) - Touchdown								
			Interception (Ben Roethlisberger) - Punt								
			Interception (Ben Roethlisberger) -Field Goal								
			TAKEAWAYS (O)								
Date	Opponent	Total	Type (Player) - Result								
Jan. 10	CLEVELAND	-	-								

y @Steelers
 y @Steelers
 Q @Steelers
 Q @Steelers



2020 SEASON IN-REVIEW | 211



2020 POSTSEASON TURNOVER CHART

DEFENSE			OFFENSE			MISCELLANEOUS					
		Takeaways			Giveaways			Game	Season	AFC	NFL
Opponent (Date)	Int.	Fum.	Tot.	Int.	Fum.	Tot.	Rec.	Net	Net	Rank	Rank
CLEVELAND (Jan. 10)	0	0	0	4	1	5	0/0	-5	-5	7	7

www.steelers.com







2020 POSTSEASON STAT RANKINGS 2020 SEASON IN-REVIEW | 212

	OFFENSE					DEFENSE						
	AFC Rankings NFL Rankings			i .	AFC Rankings			NFL Rankings		S		
Week	Total	Rush	Pass	Total	Rush	Pass	Total	Rush	Pass	Total	Rush	Pass
WC	1	6	1	1	12	1	3	5	5	9	9	11

www.steelers.com











2020 Steelers

Postseason History

- ♦ Steelers In the Postseason
- **♦ Steelers Postseason Experience**
- ♦ Steelers Postseason Game Summaries
- ★ Steelers Postseason Records





STEELERS IN THE POSTSEASON

DE TYSON	ALUALU						
Date	Opponent	Tot.	Solo	Ast.	Sack	TFL	FF/FR
1/14/2018	vs. Jacksonville	1	1	0	0.0-0	0	0/0
1/10/2021	vs. Cleveland	3	2	1	0.0-0	0	0/0
TOTALS	0-2	4	3	1	0.0-0	0	0/0
P JORDAN	BERRY						
Date	Opponent	Punt	Yds	Avg.	Net Avg.	120	Lg.
1/9/2016	at Cincinnati	7	293	41.9	37.0	3	47
1/17/2016	at Denver	6	238	39.7	29.3	1	52
1/8/2017	vs. Miami	2	79	39.5	35.0	0	42
1/15/2017	at Kansas City	1	35	35.0	35.0	0	35
1/22/2017	at New England	4	154	38.5	33.5	2	47
1/14/2018	vs. Jacksonville	2	79	39.5	29.5	0	40
1/10/2021	vs. Cleveland	3	125	41.7	32.3	1	59
TOTALS	3-4	25	1003	40.1	33.2	7	52
K CHRIS E	BOSWELL						
Date	Opponent	FGM	FGA	Lg.	XPM	XPA	Pts
1/9/2016	at Cincinnati	4	4	39	0	0	12
1/17/2016	at Denver	3	3	47	1	1	10
1/8/2017	vs. Miami	1	1	34	3	4	6
1/15/2017	at Kansas City	6	6	45	0	0	18
1/22/2017	at New England	1	1	23	0	1	3
1/14/2018	vs. Jacksonville	0	0	0	6	6	6
1/10/2021	vs. Cleveland	1	1	49	2	2	5
TOTALS	3-4	16	16	49	12	14	60
WR CHAS	E CLAYPOOL						
Date	Opponent	Tgt.	Rec.	Yds.	Avg.	Lg.	TD
1/10/2021	vs. Cleveland	7	5	59	11.8	T29	2
TOTALS	0-1	7	5	59	11.8	T29	2
RB JAME							
Date	Opponent	Att.	Yds.	Avg.	Lg.	TD	FD
1/10/2021	vs. Cleveland	11	37	3.4	9	1	2
TOTALS	0-1	11	37	3.4	9	1	2
Date	Opponent	Tgt.	Rec.	Yds.	Avg.	Lg.	TD
1/10/2021	vs. Cleveland	5	5	30	6.0	9	0
TOTALS	0-1	5	5	30	6.0	9	0
S SEAN D							
Date	Opponent	Tot.	Solo	Ast.	Int.	PD	Sack
1/8/2017	vs. Miami	4	3	1	0-0	0	0.0-0
1/15/2017	at Kansas City	3	1	2	0-0	0	0.0-0
1/22/2017	at New England	9	5	4	0-0	0	1.0-0
1/14/2018	vs. Jacksonville	12	9	3	0-0	0	0.0-0
TOTALS	2-2	28	18	10	0-0	0	1.0-0
TE ERIC I							
Date	Opponent	Tgt.	Rec.	Yds.	Avg.	Lg.	TD
1/4/2015	at Dallas	3	3	21	7.0	8	0
1/7/2017	at Seattle	6	2	23	11.5	12	0
1/5/2019	at Houston	6	3	26	8.7	15	1
1/12/2019	at Kansas City	9	5	51	10.0	21	0
1/10/2021	vs. Cleveland	11	7	62	8.9	T17	1
TOTALS	1-4	35	20	183	9.2	21	2

S MINKA	I FITZPATRICE	(
Date	Opponent	Tot.	Solo	Ast.	Int.	PD	FF/FR
1/10/2021	vs. Cleveland	6	4	2	0-0	0	0/0
TOTALS	0-1	6	4	2	0-0	0	0/0
CB JOE HA	ADEN						
Date	Opponent	Tot.	Solo	Ast.	Int.	PD	FF/FR
1/14/2018	vs. Jacksonville	4	4	0	0-0	1	0/0
TOTALS	0-1	4	4	0	0-0	1	0/0
DT CAME	RON HEYWARI						
Date	Opponent	Tot.	Solo	Ast.	Sack	TFL	FF/FR
1/8/2012	at Denver	4	3	1	0.0-0	0	0/0
1/3/2015	vs. Baltimore	2	2	0	0.0-0	0	0/0
1/9/2016	at Cincinnati	1	1	0	1.0-11	0	1/0
1/17/2016	at Denver	0	0	0	0.0-0	0	0/0
1/14/2018	vs. Jacksonville	1	1	0	0.0-0	1	0/0
1/10/2021	vs. Cleveland	1	0	1	0.0-0	0	0/0
TOTALS	1-5	9	7	2	1.0-11	1	1/0
	HIGHSMITH						
Date	Opponent	Tot.	Solo	Ast.	Sack	TFL	FF/FR
1/10/2021	vs. Cleveland	2	1	1	0.0-0	0	0/0
TOTALS	0-1	2	1	1	0.0-0	0	0/0
CB MIKE							
Date	Opponent	Tot.	Solo	Ast.	Int.	PD	FF/FR
1/14/2018	vs. Jacksonville	2	1	1	0-0	0	0/0
1/10/2021	vs. Cleveland	2	2	0	0-0	0	0/0
TOTALS	0-2	4	3	1	0-0	0	0/0
	TAE JOHNSON	Total	Des	V-I-	A	1	TD
Date 1/10/2021	Opponent	Tgt.	Rec.	Yds.	Avg.	Lg.	TD
TOTALS	vs. Cleveland 0-1	16 16	11 11	117 117	10.6	19 19	0
	JS MARSH	10	11	117	10.0	17	U
Date	Opponent	Tot.	Solo	Ast.	Sack	TFL	FF/FR
1/10/2016	at Minnesota	1	1	0	0.0-0	0	0/0
1/17/2016	at Carolina	1	0	1	0.0-0	0	0/0
1/7/2017	vs. Detroit	0	0	0	0.0-0	0	0/0
1/14/2017	at Atlanta	1	0	1	0.0-0	0	0/0
1/10/2021	vs. Cleveland	2	1	1	0.0-0	0	0/0
TOTALS	2-3	5	2	3	0.0-0	0	0/0
WR RAY-	RAY MCCLOUD						
Date	Opponent	PR	Yds.	Avg.	FC	Lg.	TD
1/10/2021	vs. Cleveland	2	16	8.0	2	11	0
1/ 10/ 2021	V3. CICVCIUITU						
TOTALS	0-1	2	16	8.0	2	11	0
			16 Yds.	8.0 Avg.	2 FC	11 Lg.	0 TD
TOTALS Date 1/10/2021	0-1	2	Yds. 146	Avg. 24.3		Lg. 28	-
TOTALS Date 1/10/2021 TOTALS	O-1 Opponent vs. Cleveland O-1	2 KR	Yds.	Avg.	FC	Lg.	TD
TOTALS Date 1/10/2021 TOTALS TE VANCE	O-1 Opponent vs. Cleveland O-1 EMCDONALD	2 KR 6	Yds. 146 146	Avg. 24.3 24.3	FC 0 0	28 28	TD 0
Date 1/10/2021 TOTALS TE VANCE Date	0-1 Opponent vs. Cleveland 0-1 MCDONALD Opponent	2 KR 6	Yds. 146	Avg. 24.3 24.3 Yds.	FC 0 0 Avg.	Lg. 28	TD 0
TOTALS Date 1/10/2021 TOTALS TE VANCE Date 1/5/2014	0-1 Opponent vs. Cleveland 0-1 MCDONALD Opponent at Green Bay	2 KR 6 6 6 Tgt. 0	Yds. 146 146 Rec. 0	Avg. 24.3 24.3 Yds. 0	FC 0 0 Avg. 0.0	28 28 28 Lg.	TD 0 0 TD 0
TOTALS Date 1/10/2021 TOTALS TE VANCE Date 1/5/2014 1/12/2014	o-1 Opponent vs. Cleveland o-1 MCDONALD Opponent at Green Bay at Carolina	2 KR 6 6 6 Tgt. 0	Yds. 146 146 Rec. 0 0	Avg. 24.3 24.3 Yds. 0 0	FC 0 0 0 0 0 0 0 0 0 0 0 0 0 0 0 0 0 0 0	Lg. 28 28 Lg. 0 0	TD 0 0 TD 0 0
TOTALS Date 1/10/2021 TOTALS TE VANCE Date 1/5/2014 1/12/2014 1/19/2014	o-1 Opponent vs. Cleveland o-1 MCDONALD Opponent at Green Bay at Carolina at Seattle	2 KR 6 6 Tgt. 0 0	Yds. 146 146 Rec. 0 0 1	24.3 24.3 Yds. 0 0 13	Avg. 0.0 0.0 13.0	Lg. 28 28 Lg. 0 0 0 13	TD 0 0 0 0 0 0 0 0
TOTALS Date 1/10/2021 TOTALS TE VANCE Date 1/5/2014 1/12/2014 1/19/2014 1/14/2018	o-1 Opponent vs. Cleveland o-1 MCDONALD Opponent at Green Bay at Carolina at Seattle vs. Jacksonville	2 KR 6 6 6 Tgt. 0 0 1 1 16	Yds. 146 146 146 Rec. 0 0 1 10	Avg. 24.3 24.3 Yds. 0 0 13 112	Avg. 0.0 0.0 13.0 11.2	Lg. 28 28 28	TD 0 0 0 0 0 0 0 0 0 0 0 0 0 0 0 0 0 0 0
TOTALS Date 1/10/2021 TOTALS TE VANCE Date 1/5/2014 1/12/2014 1/19/2014	o-1 Opponent vs. Cleveland o-1 MCDONALD Opponent at Green Bay at Carolina at Seattle	2 KR 6 6 Tgt. 0 0	Yds. 146 146 Rec. 0 0 1	24.3 24.3 Yds. 0 0 13	Avg. 0.0 0.0 13.0	Lg. 28 28 Lg. 0 0 0 13	TD 0 0 0 0 0 0 0 0



CB STEVE	N NELSON						
Date	Opponent	Tot.	Solo	Ast.	Int.	PD	FF/FR
1/9/2016	at Houston	0	0	0	0-0	1	0/0
1/16/2016	at New England	0	0	0	0-0	0	0/0
1/15/2017	vs. Pittsburgh	5	4	1	0-0	0	0/0
1/6/2018	vs. Tennessee	3	2	1	0-0	1	0/0
1/12/2019	vs. Indianapolis	2	2	0	0-0	1	0/0
1/20/2019	vs. New England	3	3	0	0-0	1	0/0
1/10/2021	vs. Cleveland	6	5	1	0-0	0	0/0
TOTALS	2-5	19	16	3	0-0	4	0/0
CB JAMES	PIERRE						
Date	Opponent	Tot.	Solo	Ast.	Int.	PD	FF/FR
1/10/2021	vs. Cleveland	2	2	0	0-0	1	0/0
TOTALS	0-1	2	2	0	0-0	1	0/0
	OETHLISBERGE	R					
Date	Opponent	A-C	Pct.	Yds.	TD-Int	Lg.	Rat.
1/15/2005	vs. N.Y. Jets	30-17	56.67	181	1-2	21	57.8
1/23/2005	vs. New England	24-14	58.33	226	2-3	34	78.1
1/8/2006	at Cincinnati	19-14	73.68	208	3-0	54	148.7
1/15/2006	at Indianapolis	24-14	58.33	197	2-1	45	95.3
1/22/2006	at Denver	29-21	72.41	275	2-0	30	124.9
2/5/2006	vs. Seattle	21-9	42.86	123	0-2	37	22.6
1/5/2008	vs. Jacksonville	42-29	69.05	337	2-3	T37	79.2
1/11/2009	vs. San Diego	26-17	65.38	181	1-0	41	98.4
1/18/2009	vs. Baltimore	33-16	48.48	255	1-0	T65	84.8
2/1/2009	vs. Arizona	30-21	70.00	256	1-1	40	93.2
1/15/2011	vs. Baltimore	32-19	59.38	226	2-0	58	101.8
1/23/2011	vs. N.Y. Jets	19-10	52.63	133	0-2	24	35.5
2/6/2011	vs. Green Bay	40-25	62.50	263	2-2	37	77.4
1/8/2012	at Denver	40-22	55.00	289	1-1	33	75.9
1/3/2015	vs. Baltimore	45-31	68.89	334	1-2	44	79.3
1/9/2016	at Cincinnati	31-18	58.06	229	1-0	60	92.0
1/17/2016	at Denver	37-24	64.86	339	0-0	58	94.3
1/8/2017	vs. Miami	18-13	72.22	197	2-2	T62	105.3
1/15/2017	at Kansas City	31-20	64.52	224	0-1	52	72.5
1/22/2017	at New England	47-31	65.96	314	1-1	T30	83.1
1/14/2018	vs. Jacksonville	58-37	63.79	469	5-1	T43	110.5
1/10/2021	vs. Cleveland	68-47	69.1	501	4-4	33	85.5
TOTALS	13-9	744-469	63.0	5,757	34-28	T65	86.4
	SMITH-SCHUS						
Date	Opponent	Tgt.	Rec.	Yds.	Avg.	Lg.	TD
1/14/2018	vs. Jacksonville	5	3	5	1.7	4	1
1/10/2021	vs. Cleveland	19	13	157	12.1	33	1
TOTALS	0-2	24	16	162	10.1	33	2
	SNELL JR						
Date	Opponent	Att.	Yds.	Avg.	Lg.	TD	FD
1/10/2021	vs. Cleveland	2	13	6.5	11	0	1
TOTALS	0-1	2	13	6.5	11	0	1
Date	Opponent	Tgt.	Rec.	Yds.	Avg.	Lg.	TD
1/10/2021	vs. Cleveland	2	1	4	4.0	4	0
TOTALS	0-1	2	1	4	4.0	4	0
·VIALS	J 1	1-	<u>'</u>		1.0	1 7	

LB ROBER'	T SPILLANE						
Date	Opponent	Tot.	Solo	Ast.	Sack	TFL	FF/FR
1/10/2021	vs. Cleveland	9	6	3	0.0-0	0	0/0
TOTALS	0-1	9	6	3	0.0-0	0	0/0
CB CAMER	ON SUTTON						
Date	Opponent	Tot.	Solo	Ast.	Int.	PD	FF/FR
1/14/2018	vs. Jacksonville	0	0	0	0-0	0	0/0
1/10/2021	vs. Cleveland	2	2	0	0-0	1	0/0
TOTALS	0-2	2	2	0	0-0	1	0/0
DE STEPHO	TTIUT NC						
Date	Opponent	Tot.	Solo	Ast.	Sack	TFL	FF/FR
1/3/2015	vs. Baltimore	2	2	0	0.0-0	0	0/1
1/9/2016	at Cincinnati	3	1	2	0.0-0	0	0/0
1/17/2016	at Denver	4	2	2	0.0-0	1	0/0
1/8/2017	vs. Miami	4	2	2	0.0-0	0	0/1
1/15/2017	at Kansas City	1	1	0	0.0-0	0	0/0
1/22/2017	at New England	1	1	0	0.0-0	1	0/0
1/14/2018	vs. Jacksonville	3	2	1	0.0-0	0	0/0
1/10/2021	vs. Cleveland	6	4	2	0.0-0	0	0/0
TOTALS	3-5	39	27	12	0.0-0.0	2	0/2
WR JAME	S WASHINGTO	N					
Date	Opponent	Tgt.	Rec.	Yds.	Avg.	Lg.	TD
1/10/2021	vs. Cleveland	6	5	72	14.4	27	0
TOTALS	0-1	6	5	72	14.4	27	0
FB DEREK	WATT						
Date	Opponent	Att.	Yds.	Avg.	Lg.	TD	FD
1/6/2019	at Baltimore	0	0	0.0	0	0	0
1/10/2021	vs. Cleveland	2	2	1.0	2	0	1
TOTALS	1-1	2	2	1.0	2	0	1
Date	Opponent	Tgt.	Rec.	Yds.	Avg.	Lg.	TD
1/6/2019	at Baltimore	1	1	1	1.0	1	0
1/10/2021	vs. Cleveland	0	0	0	0.0	0	0
TOTALS	1-1	1	1	1	1.0	1	0
LB T.J. W							
Date	Opponent	Tot.	Solo	Ast.	Sack		FF/FR
1/14/2018	vs. Jacksonville	2	1	1	0.0-0	0	0/0
1/10/2021	vs. Cleveland	3	2	1	0.0-0	1	0/0
TOTALS	0-2	5	3	2	0.0-0	1	0/0
	WILLIAMS						
Date	Opponent	Tot.	Solo	Ast.	Sack	TFL	FF/FR
1/3/2015	vs. Baltimore	2	1	1	0.0-0	1	0/0
1/9/2016	at Cincinnati	1	1	0	0.0-0	0	0/0
1/17/2016	at Denver	0	0	0	0.0-0	0	0/0
1/8/2017	vs. Miami	0	0	0	0.0-0	0	0/0
1/15/2017	at Kansas City	0	0	0	0.0-0	0	0/0
1/22/2017	at New England	0	0	0	0.0-0	0	0/0
1/14/2018	vs. Jacksonville	10	6	4	0.0-0	0	0/0
1/10/2021	vs. Cleveland	7	5	2	0.0-0	0	0/0

20

TOTALS

3-5

13



0.0-0

0/0



Games Player(s) Name 22 1 08 Ben Roethlisberger 8 4 G David DeCastro C Maurkice Pouncey DE Stephon Tuitt LB Vince Williams 7 3 P Jordan Berry K Chris Boswell OT Alejandro Villanueva 6 1 DE Cameron Heyward 5 1 S Sean Davis 4 1 S Jordan Dangerfield 2 7 DE Tyson Alualu LS Kameron Canaday CB Mike Hilton TE Vance McDonald WR Julu Smith-Schuster GB Cameron Sutton LB T.J. Watt 1 30 GB Joe Haden Olasunkanmi Adeniyi Marcus Allen Chase Claypool James Conner Carlos Davis Kevin Dotson Eric Ebron Terrell Edmunds Matt Feiler Minkah Fitzpatrick J. C. Hassenauer Jerald Hawkins Alex Highsmith Diontae Johnson Justin Layne Cassius Marsh Henry Mondeaux Steven Nelson Chukwuma Okorafor James Pierre Kevin Rader Jaylen Samuels Julu Smith-Schuster GRossius Henry Mondeaux Steven Nelson Chukwuma Okorafor James Pierre Kevin Rader Jaylen Samuels Julu Smith-Schuster Benny Snell Jr Robert Spillane James Washington Derek Watt Avery Williamson Chris Wormley	PO	ISTSEASON EXP	ERIENCE AS STEELERS (48)
22 1 QB Ben Roethlisberger 8 4 G David DeCastro C Maurkice Pouncey DE Stephon Tuitt LB Vince Williams 7 3 P Jordan Berry K Chris Boswell OT Alejandro Villanueva 6 1 DE Cameron Heyward 5 1 S Sean Davis 4 1 S Jordan Dangerfield 2 7 DE Tyson Alualu LS Kameron Canaday C B Mike Hilton TE Vance McDonald WR JuJu Smith-Schuster G B Cameron Sutton LB TJ. Watt 1 30 CB Joe Haden Olasunkammi Adeniyi Marcus Allen Chase Claypool James Conner Carlos Davis Kevin Dotson Eric Ebron Terrell Edmunds Matt Feiler Minkah Fitzpatrick J. C. Hassenauer Jerald Hawkins Alex Highsmith Diontae Johnson Justin Layne Cassius Marsh Henry Mondeaux Steven Nelson Chukwuma Okorafor James Pierre Kevin Rader Jaylen Samuels JuJu Smith-Schuster Benny Snell Jr Robert Spillane James Washington Derek Watt Avery Williamson	Games	Plaver(s)	Name
8 4 G David DeCastro C Maurkice Pouncey DE Stephon Tuitt LB Vince Williams 7 3 P Jordan Berry K Chris Boswell OT Alejandro Villanueva 6 1 DE Cameron Heyward 5 1 S Sean Davis 4 1 S Jordan Dangerfield 2 7 DE Tyson Alualu LS Kameron Canaday CB Mike Hilton TE Vance McDonald WR Julu Smith - Schuster CB Cameron Sutton LB TJ, Watt 1 30 CB Joe Haden Olasunkanmi Adeniyi Marcus Allen Chase Claypool James Conner Carlos Davis Kevin Dotson Firic Ebron Ferrell Edmunds Matt Feller Minkah Fitzpatrick J.C. Hassenauer Jerald Hawkins Alex Highsmith Diontae Johnson Justin Layne Cassius Marsh Henry Mondeaux Steven Nelson Chukwuma Okorafor James Pierre Kevin Rader Jaylen Samuels Julu Smith-Schuster Benny Snell Jr. Robert Spillane James Washington Derek Watt Avery Williamson			
C Maurkice Pouncey DE Stephon Tuitt LB Vince Williams 7 3 P Jordan Berry K Chris Boswell OT Alejandro Villanueva 6 1 DE Cameron Heyward 5 1 S Sean Davis 4 1 S Jordan Dangerfield 2 7 DE Tyson Alualu LS Kameron Canaday CB Mike Hilton TE Vance McDonald WR Julu Smith-Schuster CB Cameron Sutton LB TJ, Watt 1 30 CB Joe Haden Olasunkanmi Adeniyi Marcus Allen Chase Claypool James Conner Carlos Davis Kevin Dotson Eric Ebron Terrell Edmunds Matt Feiler Minkah Fitzpatrick J.C. Hassenauer Jerald Hawkins Alex Highsmith Diontae Johnson Justin Layne Cassius Marsh Henry Mondeaux Steven Nelson Chukwuma Okorafor James Pierre Kevin Rader Jaylen Samuels July Smith-Schuster Benny Snell Jr. Robert Spillane James Washington Derek Watt Avery Williamson	8	4	
DE Stephon Tuitt LB Vince Williams 7 3 P Jordan Berry K Chris Boswell OT Alejandro Villanueva 6 1 DE Cameron Heyward 5 1 Sean Davis 4 1 S Jordan Dangerfield 2 7 DE Tyson Alualu LS Kameron Canaday CB Mike Hilton TE Vance McDonald WR Julu Smith-Schuster CB Cameron Sutton LB TJ, Watt 1 30 CB Joe Haden Olasunkanmi Adeniyi Marcus Allen Chase Claypool James Conner Carlos Davis Kevin Dotson Eric Ebron Terrell Edmunds Matt Feiler Minkah Fitzpatrick J.C. Hassenauer Jerald Hawkins Alex Highsmith Diontae Johnson Justin Layne Cassius Marsh Henry Mondeaux Steven Nelson Chukwuma Okorafor James Pierre Kevin Rader Jaylen Samuels Julu Smith-Schuster Kevin Robotson Derek Watt Avery Williamson Derek Watt Avery Williamson			
LB Vince Williams 7 3 P Jordan Berry K Chris Boswell OT Alejandro Vilanueva 6 1 DE Cameron Heyward 5 1 S Sean Davis 4 1 S Jordan Dangerfield 2 7 DE Tyson Alualu LS Kameron Canaday CB Mike Hilton TE Vance McDonald WR Julu Smith-Schuster CB Cameron Sutton LB T.J. Watt 1 30 CB Joe Haden Olasunkanmi Adeniyi Marcus Allen Chase Claypool James Conner Carlos Davis Kevin Dotson Eric Ebron Terrell Edmunds Matt Feiler Minkah Fitzpatrick J.C. Hassenauer Jerald Hawkins Alex Highsmith Diontae Johnson Justin Layne Cassius Marsh Henry Mondeaux Steven Nelson Chukwuma Okorafor James Pierre Kevin Rader Jaylen Samuels Julu Smith-Schuster Benny Snell Jr. Robert Spillane James Washington Derek Watt Avery Williamson			
7 3 P Jordan Berry K Chris Boswell OT Alejandro Villanueva 6 1 DE Cameron Heyward 5 1 S Sean Davis 4 1 S Jordan Dangerfield 2 7 DE Tyson Alualu LS Kameron Canaday CB Mike Hilton TE Vance McDonald WR Julu Smith-Schuster CB Cameron Sutton LB TJ, Watt 1 30 CB Joe Haden Olasunkanmi Adeniyi Marcus Allen Chase Claypool James Conner Carlos Davis Kevin Dotson Eric Ebron Terrell Edmunds Matt Feiler Minkah Fitzpatrick J.C. Hassenauer Jerald Hawkins Alex Highsmith Diontae Johnson Justin Layne Cassius Marsh Henry Mondeaux Steven Nelson Chukwuma Okorafor James Pierre Kevin Robert Kevin Roder Jaylen Samuels Julu Smith-Schuster Benny Snell Jr. Robert Spillane James Washington Derek Watt Avery Williamson			
K Chris Boswell OT Alejandro Villanueva 6 1 DE Cameron Heyward 5 1 S Sean Davis 4 1 S Jordan Dangerfield 2 7 DE Tyson Alualu LS Kameron Canaday CB Mike Hilton TE Vance McDonald WR Julu Smith-Schuster CB Cameron Sutton LB TJ. Watt 1 30 CB Joe Haden Olasunkanmi Adeniyi Marcus Allen Chase Claypool James Conner Carlos Davis Kevin Dotson Eric Ebron Terrell Edmunds Matt Feiler Minkah Fitzpatrick J.C. Hassenauer Jerald Hawkins Alex Highsmith Diontae Johnson Justin Layne Cassius Marsh Henry Mondeaux Steven Nelson Chukwuma Okorafor James Pierre Kevin Rader Jaylen Samuels Julu Smith-Schuster Benny Snell Jr. Robert Spillane James Washington Derek Watt Avery Williamson	7	3	
6 1 DE Cameron Heyward 5 1 S Sean Davis 4 1 S Jordan Dangerfield 2 7 DE Tyson Alualu LS Kameron Canaday CB Mike Hilton TE Vance McDonald WR JuJu Smith-Schuster CB Cameron Sutton LB T.J. Watt 1 30 CB Joe Haden Olasunkanmi Adeniyi Marcus Allen Chase Claypool James Conner Carlos Davis Kevin Dotson Eric Ebron Terrell Edmunds Matt Feiler Minkah Fitzpatrick J.C. Hassenauer Jerald Hawkins Alex Highsmith Diontae Johnson Justin Layne Cassius Marsh Henry Mondeaux Steven Nelson Chukwuma Okorafor James Pierre Kevin Rader Jaylen Samuels Julu Smith-Schuster Benny Snell Jr. Robert Spillane James Washington Derek Watt Avery Williamson			
6 1 DE Cameron Heyward 5 1 S Sean Davis 4 1 S Jordan Dangerfield 2 7 DE Tyson Alualu LS Kameron Canaday CB Mike Hilton TE Vance McDonald WR JuJu Smith-Schuster CB Cameron Sutton LB T.J. Watt 1 30 CB Joe Haden Olasunkanmi Adeniyi Marcus Allen Chase Claypool James Conner Carlos Davis Kevin Dotson Eric Ebron Terrell Edmunds Matt Feiler Minkah Fitzpatrick J.C. Hassenauer Jerald Hawkins Alex Highsmith Diontae Johnson Justin Layne Cassius Marsh Henry Mondeaux Steven Nelson Chukwuma Okorafor James Pierre Kevin Rader Jaylen Samuels Julu Smith-Schuster Benny Snell Jr. Robert Spillane James Washington Derek Watt Avery Williamson			OT Alejandro Villanueva
5 1 S Sean Davis 4 1 S Jordan Dangerfield 2 7 DE Tyson Alualu LS Kameron Canaday CB Mike Hilton TE Vance McDonald WR JuJu Smith-Schuster CB Cameron Sutton LBT.J. Watt 1 30 CB Joe Haden Olasunkanmi Adeniyi Marcus Allen Chase Claypool James Conner Carlos Davis Kevin Dotson Eric Ebron Terrell Edmunds Matt Feiler Minkah Fitzpatrick J.C. Hassenauer Jerald Hawkins Alex Highsmith Diontae Johnson Justin Layne Cassius Marsh Henry Mondeaux Steven Nelson Chukwuma Okorafor James Pierre Kevin Rader Jaylen Samuels JuJu Smith-Schuster Benny Snell Jr. Robert Spillane James Washington Derek Watt Avery Williamson	6	1	
2 7 DE Tyson Alualu LS Kameron Canaday CB Mike Hilton TE Vance McDonald WR Julu Smith-Schuster CB Cameron Sutton LBT.J. Watt 1 30 CB Joe Haden Olasunkanmi Adeniyi Marcus Allen Chase Claypool James Conner Carlos Davis Kevin Dotson Eric Ebron Terrell Edmunds Matt Feiler Minkah Fitzpatrick J.C. Hassenauer Jerald Hawkins Alex Highsmith Diontae Johnson Justin Layne Cassius Marsh Henry Mondeaux Steven Nelson Chukwuma Okorafor James Pierre Kevin Rader Jaylen Samuels July Smith-Schuster Benny Snell Jr. Robert Spillane James Washington Derek Watt	5	1	
2 7 DE Tyson Alualu LS Kameron Canaday CB Mike Hilton TE Vance McDonald WR Julu Smith-Schuster CB Cameron Sutton LBT.J. Watt 1 30 CB Joe Haden Olasunkanmi Adeniyi Marcus Allen Chase Claypool James Conner Carlos Davis Kevin Dotson Eric Ebron Terrell Edmunds Matt Feiler Minkah Fitzpatrick J.C. Hassenauer Jerald Hawkins Alex Highsmith Diontae Johnson Justin Layne Cassius Marsh Henry Mondeaux Steven Nelson Chukwuma Okorafor James Pierre Kevin Rader Jaylen Samuels July Smith-Schuster Benny Snell Jr. Robert Spillane James Washington Derek Watt	4	1	S Jordan Dangerfield
LS Kameron Canaday CB Mike Hilton TE Vance McDonald WR Julu Smith-Schuster CB Cameron Sutton LB T.J. Watt 1 30 CB Joe Haden Olasunkanmi Adeniyi Marcus Allen Chase Claypool James Conner Carlos Davis Kevin Dotson Eric Ebron Terrell Edmunds Matt Feiler Minkah Fitzpatrick J.C. Hassenauer Jerald Hawkins Alex Highsmith Diontae Johnson Justin Layne Cassius Marsh Henry Mondeaux Steven Nelson Chukwuma Okorafor James Pierre Kevin Rader Jaylen Samuels Julu Smith-Schuster Benny Snell Jr. Robert Spillane James Washington Derek Watt	2	7	
CB Mike Hilton TE Vance McDonald WR JuJu Smith-Schuster CB Cameron Sutton LB T.J. Watt 1 30 CB Joe Haden Olasunkanmi Adeniyi Marcus Allen Chase Claypool James Conner Carlos Davis Kevin Dotson Eric Ebron Terrell Edmunds Matt Feiler Minkah Fitzpatrick J.C. Hassenauer Jerald Hawkins Alex Highsmith Diontae Johnson Justin Layne Cassius Marsh Henry Mondeaux Steven Nelson Chukwuma Okorafor James Pierre Kevin Rader Jaylen Samuels JuJu Smith-Schuster Benny Snell Jr. Robert Spillane James Washington Derek Watt Avery Williamson			
WR JuJu Smith-Schuster CB Cameron Sutton LBT.J. Watt 1 30 CB Joe Haden Olasunkanmi Adeniyi Marcus Allen Chase Claypool James Conner Carlos Davis Kevin Dotson Eric Ebron Terrell Edmunds Matt Feiler Minkah Fitzpatrick J.C. Hassenauer Jerald Hawkins Alex Highsmith Diontae Johnson Justin Layne Cassius Marsh Henry Mondeaux Steven Nelson Chukwuma Okorafor James Pierre Kevin Rader Jaylen Samuels JuJu Smith-Schuster Benny Snell Jr. Robert Spillane James Washington Derek Watt Avery Williamson			
CB Cameron Sutton LB T.J. Watt 1 30 CB Joe Haden Olasunkanmi Adeniyi Marcus Allen Chase Claypool James Conner Carlos Davis Kevin Dotson Eric Ebron Terrell Edmunds Matt Feiler Minkah Fitzpatrick J.C. Hassenauer Jerald Hawkins Alex Highsmith Diontae Johnson Justin Layne Cassius Marsh Henry Mondeaux Steven Nelson Chukwuma Okorafor James Pierre Kevin Rader Jaylen Samuels JuJu Smith-Schuster Benny Snell Jr. Robert Spillane James Washington Derek Watt			TE Vance McDonald
LBT.J. Watt 1 30 CB Joe Haden Olasunkanmi Adeniyi Marcus Allen Chase Claypool James Conner Carlos Davis Kevin Dotson Eric Ebron Terrell Edmunds Matt Feiler Minkah Fitzpatrick J.C. Hassenauer Jerald Hawkins Alex Highsmith Diontae Johnson Justin Layne Cassius Marsh Henry Mondeaux Steven Nelson Chukwuma Okorafor James Pierre Kevin Rader Jaylen Samuels JuJu Smith-Schuster Benny Snell Jr. Robert Spillane James Washington Derek Watt			
LBT.J. Watt 1 30 CB Joe Haden Olasunkanmi Adeniyi Marcus Allen Chase Claypool James Conner Carlos Davis Kevin Dotson Eric Ebron Terrell Edmunds Matt Feiler Minkah Fitzpatrick J.C. Hassenauer Jerald Hawkins Alex Highsmith Diontae Johnson Justin Layne Cassius Marsh Henry Mondeaux Steven Nelson Chukwuma Okorafor James Pierre Kevin Rader Jaylen Samuels JuJu Smith-Schuster Benny Snell Jr. Robert Spillane James Washington Derek Watt			CB Cameron Sutton
Olasunkanmi Adeniyi Marcus Allen Chase Claypool James Conner Carlos Davis Kevin Dotson Eric Ebron Terrell Edmunds Matt Feiler Minkah Fitzpatrick J.C. Hassenauer Jerald Hawkins Alex Highsmith Diontae Johnson Justin Layne Cassius Marsh Henry Mondeaux Steven Nelson Chukwuma Okorafor James Pierre Kevin Rader Jaylen Samuels July Smith–Schuster Benny Snell Jr. Robert Spillane James Washington Derek Watt Avery Williamson			
Marcus Allen Chase Claypool James Conner Carlos Davis Kevin Dotson Eric Ebron Terrell Edmunds Matt Feiler Minkah Fitzpatrick J.C. Hassenauer Jerald Hawkins Alex Highsmith Diontae Johnson Justin Layne Cassius Marsh Henry Mondeaux Steven Nelson Chukwuma Okorafor James Pierre Kevin Rader Jaylen Samuels Julu Smith-Schuster Benny Snell Jr. Robert Spillane James Washington Derek Watt Avery Williamson	1	30	CB Joe Haden
Marcus Allen Chase Claypool James Conner Carlos Davis Kevin Dotson Eric Ebron Terrell Edmunds Matt Feiler Minkah Fitzpatrick J.C. Hassenauer Jerald Hawkins Alex Highsmith Diontae Johnson Justin Layne Cassius Marsh Henry Mondeaux Steven Nelson Chukwuma Okorafor James Pierre Kevin Rader Jaylen Samuels Julu Smith-Schuster Benny Snell Jr. Robert Spillane James Washington Derek Watt Avery Williamson			
Chase Claypool James Conner Carlos Davis Kevin Dotson Eric Ebron Terrell Edmunds Matt Feiler Minkah Fitzpatrick J.C. Hassenauer Jerald Hawkins Alex Highsmith Diontae Johnson Justin Layne Cassius Marsh Henry Mondeaux Steven Nelson Chukwuma Okorafor James Pierre Kevin Rader Jaylen Samuels JuJu Smith-Schuster Benny Snell Jr. Robert Spillane James Washington Derek Watt			,
James Conner Carlos Davis Kevin Dotson Eric Ebron Terrell Edmunds Matt Feiler Minkah Fitzpatrick J.C. Hassenauer Jerald Hawkins Alex Highsmith Diontae Johnson Justin Layne Cassius Marsh Henry Mondeaux Steven Nelson Chukwuma Okorafor James Pierre Kevin Rader Jaylen Samuels JuJu Smith-Schuster Benny Snell Jr. Robert Spillane James Washington Derek Watt Avery Williamson			
Kevin Dotson Eric Ebron Terrell Edmunds Matt Feiler Minkah Fitzpatrick J.C. Hassenauer Jerald Hawkins Alex Highsmith Diontae Johnson Justin Layne Cassius Marsh Henry Mondeaux Steven Nelson Chukwuma Okorafor James Pierre Kevin Rader Jaylen Samuels JuJu Smith-Schuster Benny Snell Jr. Robert Spillane James Washington Derek Watt Avery Williamson			
Kevin Dotson Eric Ebron Terrell Edmunds Matt Feiler Minkah Fitzpatrick J.C. Hassenauer Jerald Hawkins Alex Highsmith Diontae Johnson Justin Layne Cassius Marsh Henry Mondeaux Steven Nelson Chukwuma Okorafor James Pierre Kevin Rader Jaylen Samuels JuJu Smith-Schuster Benny Snell Jr. Robert Spillane James Washington Derek Watt Avery Williamson			Carlos Davis
Terrell Edmunds Matt Feiler Minkah Fitzpatrick J.C. Hassenauer Jerald Hawkins Alex Highsmith Diontae Johnson Justin Layne Cassius Marsh Henry Mondeaux Steven Nelson Chukwuma Okorafor James Pierre Kevin Rader Jaylen Samuels JuJu Smith-Schuster Benny Snell Jr. Robert Spillane James Washington Derek Watt Avery Williamson			
Matt Feiler Minkah Fitzpatrick J.C. Hassenauer Jerald Hawkins Alex Highsmith Diontae Johnson Justin Layne Cassius Marsh Henry Mondeaux Steven Nelson Chukwuma Okorafor James Pierre Kevin Rader Jaylen Samuels JuJu Smith–Schuster Benny Snell Jr. Robert Spillane James Washington Derek Watt Avery Williamson			Eric Ebron
Minkah Fitzpatrick J.C. Hassenauer Jerald Hawkins Alex Highsmith Diontae Johnson Justin Layne Cassius Marsh Henry Mondeaux Steven Nelson Chukwuma Okorafor James Pierre Kevin Rader Jaylen Samuels JuJu Smith-Schuster Benny Snell Jr. Robert Spillane James Washington Derek Watt Avery Williamson			Terrell Edmunds
J.C. Hassenauer Jerald Hawkins Alex Highsmith Diontae Johnson Justin Layne Cassius Marsh Henry Mondeaux Steven Nelson Chukwuma Okorafor James Pierre Kevin Rader Jaylen Samuels JuJu Smith-Schuster Benny Snell Jr. Robert Spillane James Washington Derek Watt Avery Williamson			Matt Feiler
J.C. Hassenauer Jerald Hawkins Alex Highsmith Diontae Johnson Justin Layne Cassius Marsh Henry Mondeaux Steven Nelson Chukwuma Okorafor James Pierre Kevin Rader Jaylen Samuels JuJu Smith-Schuster Benny Snell Jr. Robert Spillane James Washington Derek Watt Avery Williamson			Minkah Fitzpatrick
Jerald Hawkins Alex Highsmith Diontae Johnson Justin Layne Cassius Marsh Henry Mondeaux Steven Nelson Chukwuma Okorafor James Pierre Kevin Rader Jaylen Samuels JuJu Smith-Schuster Benny Snell Jr. Robert Spillane James Washington Derek Watt Avery Williamson			
Diontae Johnson Justin Layne Cassius Marsh Henry Mondeaux Steven Nelson Chukwuma Okorafor James Pierre Kevin Rader Jaylen Samuels JuJu Smith-Schuster Benny Snell Jr. Robert Spillane James Washington Derek Watt Avery Williamson			
Diontae Johnson Justin Layne Cassius Marsh Henry Mondeaux Steven Nelson Chukwuma Okorafor James Pierre Kevin Rader Jaylen Samuels JuJu Smith-Schuster Benny Snell Jr. Robert Spillane James Washington Derek Watt Avery Williamson			Alex Highsmith
Justin Layne Cassius Marsh Henry Mondeaux Steven Nelson Chukwuma Okorafor James Pierre Kevin Rader Jaylen Samuels JuJu Smith-Schuster Benny Snell Jr. Robert Spillane James Washington Derek Watt Avery Williamson			
Cassius Marsh Henry Mondeaux Steven Nelson Chukwuma Okorafor James Pierre Kevin Rader Jaylen Samuels JuJu Smith-Schuster Benny Snell Jr. Robert Spillane James Washington Derek Watt Avery Williamson			
Steven Nelson Chukwuma Okorafor James Pierre Kevin Rader Jaylen Samuels JuJu Smith-Schuster Benny Snell Jr. Robert Spillane James Washington Derek Watt Avery Williamson			
Steven Nelson Chukwuma Okorafor James Pierre Kevin Rader Jaylen Samuels JuJu Smith-Schuster Benny Snell Jr. Robert Spillane James Washington Derek Watt Avery Williamson			Henry Mondeaux
Chukwuma Okorafor James Pierre Kevin Rader Jaylen Samuels JuJu Smith-Schuster Benny Snell Jr. Robert Spillane James Washington Derek Watt Avery Williamson			_ '
James Pierre Kevin Rader Jaylen Samuels JuJu Smith-Schuster Benny Snell Jr. Robert Spillane James Washington Derek Watt Avery Williamson			
Kevin Rader Jaylen Samuels JuJu Smith-Schuster Benny Snell Jr. Robert Spillane James Washington Derek Watt Avery Williamson			James Pierre
Jaylen Samuels JuJu Smith-Schuster Benny Snell Jr. Robert Spillane James Washington Derek Watt Avery Williamson			
JuJu Smith-Schuster Benny Snell Jr. Robert Spillane James Washington Derek Watt Avery Williamson			
Benny Snell Jr. Robert Spillane James Washington Derek Watt Avery Williamson			
Robert Spillane James Washington Derek Watt Avery Williamson			
James Washington Derek Watt Avery Williamson			<u> </u>
Derek Watt Avery Williamson			
Avery Williamson			,

NOTES

- C Maurkice Pouncey (ankle) missed Super Bowl XLV and the 2011 AFC Wild Card Game, and he was on the team's Reserve/Injured List for the 2015 postseason (leg).
- OT **Jerald Hawkins** (shoulder) was on the team's Reserve/Injured List for the 2016
- DE **Cameron Heyward** (pectoral) was on the team's Reserve/Injured List for the 2016
- RB **James Conner** was inactive for the 2017 postseason game against the Jaguars.
- S **Jordan Dangerfield** was on the practice squad for the 2017 postseason.

POSTSE.	ASON EXPERIENCE ON O'	THER NFL TEAMS (7)
Games	Player(s)	Name
6	1	CB Steven Nelson (Kansas City)
4	3	TE Eric Ebron (Indianapolis, Detroit)
		LB Jayrone Elliott (Green Bay)
		LB Cassius Marsh (Seattle)
3	2	TE Vance McDonald (San Francisco)
		DL Chris Wormley (Baltimore)
2	2	FB Derek Watt (L.A. Chargers)
		LB Avery Williamson (Tennessee)

NO POSTSEASON EXPERIENCE (5)

S Antoine Brooks Jr., DL Isaiah Buggs, QB Joshua Dobbs, RB Anthony McFarland Jr., QB Mason Rudolph SUPER BOWL EXPERIENCE (1)

Name

Games

Player(s)

3	1	QB Ben Roethlisberger
PL	AYOFF BERTHS SINCE 19	70 AFL-NFL MERGER
Rank	Team	Berths
1.	Pittsburgh Steelers	31
2.	Dallas Cowboys	29
3.	Minnesota Vikings	28
4.	New England Patriots	26
5.	San Francisco 49ers	25
6.	Baltimore/Indianapolis Colts	24
7.	Miami Dolphins	23
	Philadelphia Eagles	23
9.	Green Bay Packers	22
	St. Louis/L.A. Rams	22
	Denver Broncos	22

DI	VISION TITLES SINCE 197	O AFL-NFL MERGER
Rank	Team	Titles
1.	Pittsburgh Steelers	24
2.	New England Patriots	20
	San Francisco 49ers	20
4.	Dallas Cowboys	19
5.	Minnesota Vikings	18
6.	Green Bay Packers	16
7.	Baltimore/Indianapolis Colts	15
	Denver Broncos	15
9.	Miami Dolphins	14
10.	Oakland/L.A./Las Vegas Raiders	13

POS	STSEASON WINS SINCE 19	70 AFL-NFL MERGER
Rank	Team	Wins
1.	Pittsburgh Steelers	36
	New England Patriots	36
3.	Dallas Cowboys	34
4.	San Francisco 49ers	32
5.	Green Bay Packers	24
6.	Denver Broncos	23
7.	Oakland/L.A./Las Vegas Raiders	22
8.	Miami Dolphins	20
	New York Giants	20
	Washington Football Team	20



				STEELERS IN 7	THE POSTSEASON	T (36-26)		
Year	Record	Game	Date	Opponent	Attendance	Steelers	Opponent	Result
1947	8-4	Eastern Division Playoff	12/21/47	Philadelphia	35,729	0	21	L
1962	9-5	Playoff Bowl	1/6/63	Detroit	36,284	10	17	L
1972*	11-3	AFC Divisional Playoff	12/23/72	Oakland	50,327	13	7	W
		AFC Championship	12/31/72	Miami	50,845	17	21	L
1973	10-4	AFC Divisional Playoff	12/22/73	at Oakland	52,646	14	33	1
1974*+	10-3-1	AFC Divisional Playoff	12/22/74	Buffalo	49,841	32	14	W
		AFC Championship	12/29/74	at Oakland	53,800	24	13	W
		Super Bowl IX	1/12/75	Minnesota	80,997	16	6	W
1975*+	12-2	AFC Divisional Playoff	12/27/75	Baltimore	49,557	28	10	W
		AFC Championship	1/4/76	Oakland	50,609	16	10	W
		Super Bowl X	1/18/76	Dallas	80,187	21	17	W
1976*	10-4	AFC Divisional Playoff	12/19/76	at Baltimore	59,296	40	14	W
.,,,	10.	AFC Championship	12/26/76	at Oakland	53,821	7	24	1
1977*	9-5	AFC Divisional Playoff	12/24/77	at Denver	75,059	21	34	
1978*+	14-2	AFC Divisional Playoff	12/30/78	Denver	50,230	33	10	W
1270 1	1112	AFC Championship	1/7/79	Houston	50,725	34	5	W
		Super Bowl XIII	1/21/79	Dallas	79,484	35	31	W
1979*+	12-4	AFC Divisional Playoff	12/30/79	Miami	50,214	34	14	W
17/7 T	12-4	AFC Championship	1/6/80	Houston	50,475	27	13	W
		Super Bowl XIV	1/20/80	L.A. Rams	103,985	31	19	W
1982	6-3	AFC Wild Card	1/9/83	San Diego	53,546	28	31	I
1983*	10-6	AFC Divisional Playoff	1/1/84	at L.A. Raiders	90,380	10	38	L
1984*	9-7	AFC Divisional Playoff	12/30/84	at Denver	74,981	24	17	W
1704	9-7	AFC Championship	1/6/85	at Miami	+		45	VV
1000	9-7	· · · · · · · · · · · · · · · · · · ·			76,029	28		L W OT
1989	9-7	AFC Wild Card Game	12/31/89	at Houston	58,306	26	23	W, OT
1002¥	11 5	AFC Divisional Playoff	1/7/90	at Denver	75,868	23	24	L
1992*	11-5	AFC Divisional Playoff	1/9/93	Buffalo	60,407	3	24	L
1993	9-7	AFC Wild Card Game	1/8/94	at Kansas City	75,868	24	27	L, OT
1994*	12-4	AFC Divisional Playoff	1/7/95	Cleveland	58,185	29	9	W
10057	44.5	AFC Championship	1/15/95	San Diego	61,545	13	17	L.
1995*+	11-5	AFC Divisional Playoff	1/6/96	Buffalo	50,072	40	21	W
		AFC Championship	1/14/96	Indianapolis	61,062	20	16	W
		Super Bowl XXX	1/28/96	Dallas	76,347	17	27	L
1996*	10-6	AFC Wild Card Game	12/29/96	Indianapolis	58,078	42	14	W
		AFC Divisional Playoff	1/5/97	at New England	60,188	3	28	L
1997*	11-5	AFC Divisional Playoff	1/3/98	New England	61,228	7	6	W
		AFC Championship	1/11/98	Denver	61,382	21	24	L
2001*	13-3	AFC Divisional Playoff	1/20/02	Baltimore	63,976	27	10	W
		AFC Championship	1/27/02	New England	64,704	17	24	L
2002#	10-5-1	AFC Wild Card Game	1/5/03	Cleveland	62,595	36	33	W
		AFC Divisional Playoff	1/11/03	at Tennessee	68,809	31	34	L, OT
2004#	15-1	AFC Divisional Playoff	1/15/05	N.Y. Jets	64,915	20	17	W, OT
		AFC Championship	1/23/05	New England	65,242	27	41	L
2005+	11-5	AFC Wild Card Game	1/8/06	at Cincinnati	65,870	31	17	W
		AFC Divisional Playoff	1/15/06	at Indianapolis	57,449	21	18	W
		AFC Championship Game	1/22/06	at Denver	76,174	34	17	W
		Super Bowl XL	2/5/06	Seattle	68,206	21	10	W
2007#	10-6	AFC Wild Card Game	1/5/08	Jacksonville	63,629	29	31	L
2008#+	12-4	AFC Divisional Playoff	1/11/09	San Diego	63,899	35	24	W
		AFC Championship Game	1/18/09	Baltimore	65,350	23	14	W
		Super Bowl XLIII	2/1/09	Arizona	70,774	27	23	W













ar	Record	Game	Date	Opponent	Attendance	Steelers	Opponent	Result
2010#	12-4	AFC Divisional Playoff	1/15/11	Baltimore	64,879	31	24	W
		AFC Championship Game	1/23/11	New York Jets	66,662	24	19	W
		Super Bowl XLV	2/6/11	Green Bay	103,219	25	31	L
2011	12-4	AFC Wild Card Game	1/8/12	at Denver	75,970	23	29	L, OT
2014#	11-5	AFC Wild Card Game	1/3/15	Baltimore	62,780	17	30	L
2015	10-6	AFC Wild Card Game	1/9/16	at Cincinnati	63,257	18	16	W
		AFC Divisional Playoff	1/17/16	at Denver	79,956	16	23	L
2016#	11-5	AFC Wild Card Game	1/8/17	Miami	66,726	30	12	W
		AFC Divisional Playoff	1/15/17	at Kansas City	75,678	18	16	W
		AFC Championship Game	1/22/17	at New England	66,829	36	17	L
2017#	13-3	AFC Divisional Playoff	1/14/18	Jacksonville	64,524	42	45	L
2020#	12-4	AFC Wild Card Game	1/10/21	Cleveland	0	37	48	L

y @Steelers
 y @Steelers
 Q @Steelers
 Q @Steelers







Pittsburgh 0 Philadelphia 21

NFL DIVISIONAL (DEC. 21, 1947)



PHILADELPHIA — The Eagles of coach Earle (Greasy) Neale were on the rise, destined to play the next three NFL title games, whereas Jock Sutherland's Steelers—the last of the Single-Wing offenses to make the playoffs—would have only one winning season in the next decade and that is how each played.

The Eagles capitalized early on a Pittsburgh error. Pete Pihos blocked a punt by Bob Cifers, and the Eagles gained possession at the Steelers' 14. Two plays later, Tommy Thompson threw a 15-yard touchdown pass to Steve Van Buren. The next period, Thompson went to the air again and found Jack Ferrante for 28 yards and a score that made it 14-0.

In the third guarter, the punting game again got the Steelers into trouble. Cifers outkicked his coverage and Bosh Pritchard wound his way through the Pittsburgh defense, going 79 yards

Going into the game the Steelers were torn by controversy. The players demanded an extra paycheck for the playoff. Although they got their money, they outraged their coach Jock Sutherland, who proceeded to hold his pre-game practices outdoors in the snow and ice.

GAME SUMM	ARY				
	1	2	3	4	F
STEELERS	0	0	0	0	0
Eagles	7	7	7	0	21

TEAN	N Q	PLAY	SCORE
PHI	1	Van Buren 15 pass from Thompson (Patton kick)	0-7
PHI	2	Ferrante 28 pass from Thompson (Patton kick)	0-14
PHI	3	Pritchard 79 punt return (Patton kick)	0-21



Pittsburgh 10 **Detroit 17**

PLAYOFF BOWL (JAN. 6, 1963)



MIAMI — The Steelers and Lions met in the third game of what was known as the Playoff Bowl. From 1960-66, the Playoff Bowl was played in Miami, Fla., consisting of the runners-up in each division. Detroit won its third consecutive Playoff Bowl, a 17-10 victory over the Steelers.

In what was a very physical game, the Steelers lost three key starters throughout the game. Halfback Willie Daniel sustained a concussion and a broken jaw, eventual Hall-of-Fame fullback John Henry Johnson left the game with a concussion, and tackle Dan James fractured his leg.

The Lions had the only scoring opportunity of the first quarter, however, a Wayne Walker 27-yard field goal attempt was wide left. He had a second chance in the second guarter and connected to give the Lions a 3-0 lead. The Steelers answered with a five-yard touchdown run by Dick Hoak, giving them a 7-3 lead. Detroit scored on their following drive thanks to a 20-yard pass from Milt Plum to Ken Webb, to give the Lions a 10-7 lead at halftime.

The Steelers tied the game halfway through the third quarter when Lou Michaels kicked a 40-yard field goal.

Detroit clinched the game with an 80-yard, four-play drive. Plum hit Dan Lewis for a gain of 73 yards. Then Ken Webb clinched the victory for the Lions with a three-yard touchdown run.

Bobby Layne replaced Ed Brown at quarterback with 7:46 remaining in the game and almost completed a Steelers' comeback. However, his effort fell short. Layne did complete 4-of-8 passes for 69 yards and one interception.

GAME SUMMA	RY				
	1	2	3	4	F
STEELERS	0	7	3	0	10
Lions	0	10	7	0	17

TEAN	ΛQ	PLAY	SCORE
DET	2	Walker 27 FG	0-3
PIT	2	Hoak 5 run (Michaels kick)	7-3
DET	2	Webb 20 pass from Plum (Walker kick)	7-10
PIT	3	Michaels 40 FG	10-10
DET	3	Webb 2 run (Walker kick)	10-17









0akland 7 Pittsburgh 13



1972 AFC DIVISIONAL PLAYOFF (DEC. 23, 1972)

PITTSBURGH — Two unusual plays, one perhaps the oddest—and certainly the most controversial—in the long history of professional football, provided most of the offense in the final two minutes of what had been a tension-filled defensive struggle.

Field goals of 18 and 20 yards by Roy Gerela had given Pittsburgh a 6-0 lead. QB Ken Stabler erased it as he scrambled 30 yards on a broken play to put Oakland in front with one minute and 13 seconds remaining.

Down to their last play, the Steelers were 60 yards from the Oakland goal when rookie Franco Harris made an incredible shoe-top catch off a ricocheted pass and ran 42 yards for the TD.

The dispute on the game-winning play centered on whether the flight of the ball was altered by the contact of Oakland's Jack Tatum or the Steelers' John "Frenchy" Fuqua.

GAME SUMM	MARY				
	1	2	3	4	F
Oakland	0	0	0	7	7
STEELERS	0	0	3	10	13


TEAN	1 Q	PLAY	DRIVE	SCORE
PIT	3	Gerela 18 FG	12-78, 5:08	3-0
PIT	4	Gerela 29 FG	5-13, 2:15	6-0
OAK	4	Stabler 30 run (Blanda kick)	12-80, 2:29	6-7
PIT	4	Harris 60 pass from Bradshaw (Gerela kick)	6-80, 1:13	13-7

INDIVIDUAL S	STATISTICS
RUSHING	PIT – Harris 18–64; Fuqua 16–25; Bradshaw 2–19. OAK – Hubbard 14–44; Smith 14–57; Davis 2–7; Stabler 1–30, 1 TD.
PASSING	PIT – Bradshaw 25–11–1, 175 1 TD OAK – Lamonica 18–6–2, 45; Stabler 12–6–0, 57
RECEIVING	PIT – Shanklin 3-55; Harris 5-96, 1 TD; McMakin 1-9; Young 1-4; Fuqua 1-11. OAK - Hubbard 1-2; Biletnikoff 3-28; Smith 2-8; Chester 3-40; Otto 1-5; Banaszak 1-12; Siani 1-7.

TEAM STAT	ristics	
	Raiders	Steelers
First Downs	13 (9-4-0)	13 (7-6-0)
Third Downs	5-16 (31%)	6-18 (33%)
Total Net Yards	216	252
Plays-Avg.	65-3.5	64-4.0
Rushing Yards	138	108
AttAvg.	31-4.5	36-3.0
Passing Yards	78	144
Sacked by Opp.	4-24	3-31
AttCompInt.	30-12-2	25-11-1
Punts-Avg.	7-45.1	7-48.2
Penalties	2-15	1-5
Fumbles-Lost	3-2	0-0



Miami 21 Pittsburgh 17





Bob Griese rallied the unbeaten Miami Dolphins. Actually, the outcome may have been determined on a trick play. With the Steelers leading

7-0 by virtue of a TD the first time they had the ball, Larry Seiple ran 37 yards on a fake punt deep into Pittsburgh territory. The play took away the Steelers' early momentum and led to the Dolphins tying score. After a

field goal early in the third quarter gave Pittsburgh its last lead, Griese took over from Earl Morrall and drove his team 80 yards for the go-ahead TD.

A blocked field goal attempt paved the way for Miami's third TD. Terry Bradshaw made it necessary as he returned to the game after suffering a first quarter head injury. He completed four straight passes for 71 yards to pull his team within four points, but two interceptions ended Pittsburgh's Cinderella season.

GAME SUMM	IARY				
	1	2	3	4	F
Dolphins	0	7	7	7	21
STEELERS	7	0	3	7	17

TEAM	l Q	PLAY	DRIVE	SCORE
PIT	1	Mullins recovered Bradshaw fumble in end zone (Ger	rela kick) 11–48, 6:44	7-0
MIA	2	Csonka 9 pass from Morrall (Yepremian kick)	6-54, 3:03	7-7
PIT	3	Gerela 14 FG	9-73, 4:00	10-7
MIA	3	Kiick 2 run (Yepremian kick)	12-80, 6:29	10-14
MIA	4	Kiick 3 run (Yepremian kick)	11-49, 5:22	10-21
PIT	4	Young 12 pass from Bradshaw (Gerela kick)	4-71, 2:04	17-21

INDIVIDUAL	STATISTICS
RUSHING	MIA — Morris 16-76; Csonka 24-68; Seiple 1-37; Kiick 8-12, 2 TD. PIT — Harris 16-76; Fuqua 8-47; Bradshaw 2-5.
PASSING	MIA — Morrall 11-7-1, 51, 1TD; Griese 5-3-0, 70. PIT — Bradshaw 10-5-2, 80, 1TD; Hanratty 10-5-0, 57.
RECEIVING	MIA — Fleming 5-50; Warfield 2-63; Csonka 1-9, 1TD; Mandich 1-5; Morris 1-(-6). PIT - Young 4-54, 1TD; Shanklin 2-49; Harris 2-3; McMakin 1-22; Brown 1-9.

TEAM STAT	TISTICS	
	Dolphins	Steelers
First Downs	19 (11-6-2)	13 (6-6-1)
Third Downs	9-20 (45%)	5-12 (42%)
Total Net Yards	314	250
Plays-Avg.	65-4.8	46-5.4
Rushing Yards	193	128
AttAvg.	49-3.9	26-4.9
Passing Yards	121	122
AttCompInt.	16-10-1	20-10-2
Punts-Avg.	4-35.5	4-51.3
Penalties-Yds.	2-19	4-30
Fumbles-Lost	0-0	2-0







Pittsburgh 14 **Oakland 33**

1973 AFC WILD CARD (DEC. 22, 1973)

OAKLAND — The Raiders got a full measure of revenge for three straight losses to the Steelers, including one on the opening round of the AFC playoffs in 1972.

Oakland drove 80 yards for a touchdown the first time they had the ball and quarterback Ken Stabler mixed a strong inside running game with accurate short passes, a pattern he was to follow all afternoon.

A Steelers' touchdown late in the second quarter narrowed the halftime score to 10-7.

The Raiders added field goals on their first two third-quarter possessions. Two plays after the second one Willie Brown picked off a Terry Bradshaw pass in the flat and returned it 54 yards to put the game out of reach.

A fourth George Blanda field goal preceded Bradshaw's second touchdown pass—a 26-yarder to Frank Lewis.

GAME SUMM	ARY				
	1	2	3	4	F
STEELERS	0	7	0	7	14
Raiders	7	3	13	10	33

Q	PLAY	SCORE
1	Hubbard 1 run (Blanda kick)	0-7
2	Blanda 25 FG	0-10
2	Pearson 4 pass from Bradshaw (Gerela kick)	7-10
3	Blanda 31 FG	7-13
3	Blanda 22 FG	7-16
3	Brown 54 Interception return (Blanda kick)	7-23
4	Blanda 10 FG	7-26
4	Lewis 26 pass from Bradshaw (Gerela kick)	14-26
4	Hubbard 1 run (Blanda kick)	14-33
	1 2 2 3 3 3 4 4	1 Hubbard 1 run (Blanda kick) 2 Blanda 25 FG 2 Pearson 4 pass from Bradshaw (Gerela kick) 3 Blanda 31 FG 3 Blanda 22 FG 3 Brown 54 Interception return (Blanda kick) 4 Blanda 10 FG 4 Lewis 26 pass from Bradshaw (Gerela kick)

UAN 4	HUDDAIU TTUII (DIAIIUA KICK)
INDIVIDUAL	STATISTICS
RUSHING	PIT — Harris 10-29; Pearson 4-14; Fuqua 3-13; Bradshaw 3-9. OAK — Hubbard 20-91, 2TD; Smith 17-73; Davis 12-48; Banaszak 5-17; Moore 1-3.
PASSING	PIT – Bradshaw 12-25-3, 167, 2 TD. OAK – Stabler 14-17-0, 142.
RECEIVING	PIT – Lewis 4-70, 1TD, Fuqua 4-52; B. Pearson 2-7 1TD; P. Pearson 1-24; Williams 1-14. OAK - Siani 5-68; Moore 3-26; Smith 2-10; Hubbard 1-17; Biletnikoff 1-8; Branch 1-8; Banaszak 1-5.

TEAM STAT	ristics	
	Steelers	Raiders
First Downs	15 (2-10-3)	24 (14-8-2)
Third Downs	5-11 (45%)	10-17 (59%)
Total Net Yards	223	361
Plays-Avg.	46-4.8	74-4.8
Rushing Yards	65	232
AttAvg.	20-3.2	55-4.2
Passing Yards	158	129
AttCompInt.	25-12-3	17-14-0
Punts-Avg.	5-41.6	2-39.0
Penalties-Yds.	4-60	9-75



Buffalo 14 Pittsburgh 32

1974 AFC DIVISIONAL PLAYOFF (DEC. 22, 1974



PITTSBURGH — The Steelers' offense took the pressure off their defensive teammates early by exploding for four second-quarter touchdowns as Terry Bradshaw played one of the finest games of his pro career.

Trailing 7–3 after young Joe Ferguson led the Bills on a well-executed 56-yard drive, the Steelers went ahead for good when Bradshaw connected with Rocky Bleier for a 27-yard scoring toss. Before the halftime intermission, Franco Harris ripped off three touchdown runs in less than five minutes to tie an NFL record and put the game out of Buffalo's reach.

Harris' middle score was set up by Lynn Swann's sensational diving catch on the Buffalo fouryard line that was the game's biggest play and probably the turning point.

The game's most crucial turnover, a Jim Braxton fumble after he had run 30 yards into Steelers' territory, preceded that Pittsburgh series.

The big halftime margin forced the Bills out of their normal ball-control offense and Ferguson was greatly handicapped as he threw 15 times in the second half against a stacked defense. While Buffalo played catch-up, the Steelers were content to run the ball. Bradshaw threw just five times in the final half.

GAME SUMM	ARY				
	1	2	3	4	F
Bills	7	0	7	0	14
STEELERS	3	26	0	3	32

Q	PLAY	SCORE
1	Gerela 21 FG	0-3
1	Seymour 22 pass from Ferguson (Leypoldt kick)	7-3
2	Bleier 27 pass from Bradshaw (kick failed)	7-9
2	Harris 1 run (Gerela kick)	7-16
2	Harris 4 run (kick failed)	7-22
2	Harris 1 run (Gerela kick)	7-29
3	Simpson 3 pass from Ferguson (Leypoldt kick)	14-29
4	Gerela 22 FG	14-32
	1 1 2 2 2 2 2 2 3 4	1 Gerela 21 FG 1 Seymour 22 pass from Ferguson (Leypoldt kick) 2 Bleier 27 pass from Bradshaw (kick failed) 2 Harris 1 run (Gerela kick) 2 Harris 4 run (kick failed) 2 Harris 1 run (Gerela kick) 3 Simpson 3 pass from Ferguson (Leypoldt kick)

INDIVIDUAL	STATISTICS	TEAM STA	TISTICS	
RUSHING	BUF – Simpson 15-49; Braxton 5-48; Ferguson 1-3. PIT — Harris 24-74, 2 TD; Bradshaw 5-48; Bleier	First Downs Third Downs Total Net Yards	Steelers 29 (18-9-2) 7-14 (50%) 438	
	14-45; Davis 5-32; Swann 2-24; Gilliam 1-12.	Plays-Avg.	47-5.6	72-6.1
PASSING	BUF — Ferguson 26-11-0, 164, 2 TD. PIT — Bradshaw 19-12-0 203, 1 TD; Gilliam 2-0-0.	Rushing Yards AttAvg. Passing Yards AttCompInt.	100 21-4.8 164 26-11-0	235 51-4.6 203 21-12-0
RECEIVING	BUF — Hill 4-59; Simpson 3-37; Seymour 2-35; Rasha 1-25; Braxton 1-8. PIT - Swann 3-60; Bleier 3-54, 1TD; Lewis 2-18; Brown 1-29; McMakin 1-22; Shanklin 1-15; Harris 1-5.	Punts-Avg. Penalties-Yds.	5-39.4 3-15	3-38.7 2-10







Pittsburgh 24 **Oakland 13**

1973 AFC CHAMPIONSHIP (DEC. 29, 1974)



OAKLAND — The Steelers combined the power running of Franco Harris and Rocky Bleier with a defense that held the Raiders to an incredible 29 yards rushing and intercepted three Ken Stabler passes en route to a 24–13 victory.

The Steelers took command of the game after Stabler combined with Cliff Branch on a 38-yard touchdown pass to give the Raiders a 10-3 lead in the third quarter.

The teams had traded first half field goals. Taking the kickoff following Branch's score, the Steelers grinded out 61 yards in nine plays with Harris blasting up the middle for eight yards and the touchdown on the first play of the fourth quarter. Jack Ham's second interception of the day paved the way to the Steelers' winning score. He returned it 24 yards to the Oakland nine.

Terry Bradshaw, who played another outstanding game, hit Lynn Swann in the end zone for the touchdown. The Raiders added a second field goal but it was the end of the line for them as the Steeler defense totally dominated the line of scrimmage.

J.T. Thomas' interception with just over a minute to play ended any Oakland comeback hopes. Harris followed with a 21-yard touchdown run.

GAME SUMMARY							
	1	2	3	4	F		
STEELERS	0	3	0	21	24		
Raiders	3	0	7	3	13		

TEAM	I Q	PLAY	DRIVE	SCORE
OAK	1	Blanda 40 FG	7-41, 2:45	0-3
PIT	2	Gerela 23 FG	9-50, 5:12	3-3
OAK	3	Branch 38 pass from Stabler (Blanda kick)	8-80, 4:10	3-10
PIT	4	Harris 8 run (Gerela kick)	9-61, 4:59	10-10
PIT	4	Swann 6 pass from Bradshaw (Gerela kick)	4-9, 1:23	17-10
OAK	4	Blanda 24 FG	9-85, 4:00	17-13
PIT	4	Harris 21 run (Gerela kick)	2-24, 0:13	24-13

INDIVIDUAL	STATISTICS
RUSHING	PIT – Harris 29-111, 2TD; Bleier 18-98; Bradshaw 3-15. OAK — Davis 10-16; Banaszak 3-7; Hubbard 7-6 Stabler 1-0.
PASSING	PIT — Bradshaw 17–8–1, 95, 1 TD. OAK — Stabler 36–19–3 271, 1 TD.
RECEIVING	PIT — Brown 2-37; Bleier 2-25; Swann 2-17, 1TD; Stallworth. OAK - Branch 9-186, 1TD; Moore 4-32; Biletnikoff 3-45; Davis 2-8; Banaszak 1-0.

TEAM STATISTICS							
	Steelers	Raiders					
First Downs	20 (11-7-2)	15 (0-13-2)					
Third Downs	9-16 (56%)	4-13 (31%)					
Total Net Yards	305	278					
Plays-Avg.	67-4.6	57-4.8					
Rushing Yards	224	29					
AttAvg.	50-4.5	21-1.4					
Passing Yards	81	249					
AttCompInt.	17-8-1	36-19-3					
Punts-Avg.	4-41.0	5-43.4					
Penalties-Yds.	4-30	5-60					
Fumbles-Lost	3-2	0-0					



Baltimore 10 Pittsburgh 28



1975 AFC DIVISIONAL PLAYOFF (DEC. 27, 1975

PITTSBURGH — Franco Harris ran for an AFC playoff record 153 yards but it was Mel Blount's interception late in the third quarter that provided the Steelers with the impetus to overcome a 10-7 Baltimore lead, propelling the Steelers to a 28-10 victory.

Following Jack Ham's interception, the Steelers put together a 61-yard, four-play drive, highlighted by Frank Lewis' sensational one-handed 34-yard catch, to take a 7-0 lead late in the first quarter.

Playing without regular quarterback Bert Jones, the Colts used a Lloyd Mumphord interception to tie the game on Marty Domres' pass to Glenn Doughty.

Another turnover, one of four by the Steelers, a fumble by Harris at his own 19, gave the Colts a field goal and their only lead of the game. Three minutes later Blount made his steal and Bleier scored standing up on the first play.

The Pittsburgh defense stiffened, holding the Colts without a first down on their next three possessions. The Steelers put it out of reach with Terry Bradshaw's gutty two-yard touchdown run which capped a 39-yard drive.

GAME SUMMARY							
	1	2	3	4	F		
Colts	0	7	3	0	10		
STEELERS	7	0	7	14	28		

TEAN	ΛQ	PLAY	DRIVE	SCORE
PIT	1	Harris 8 run (Gerela kick)	4-61, 1:30	7-0
BAL	1	Doughty 5 pass from Domres (Linhart kick)	5-19, 2:33	7-7
BAL	3	Linhart 24 FG	7-15, 2:54	7-10
PIT	3	Bleier 7 run (Gerela kick)	1-7, 0:05	14-10
PIT	4	Bradshaw 2 run (Gerela kick)	7-39, 2:21	21-10
PIT	4	Russell 93 fumble return (Gerela kick)	_	28-10

INDIVIDUAL	STATISTICS
RUSHING	BLT — Mitchell 26-63; Domres 4-17; Jones 2-6; Olds 5-6; McCauley 3-3; Carr 1-(-13). PIT — Harris 27-153, 1TD; Bleier 12-28, 1TD; Bradshaw 3-22; Collier 1-8.
PASSING	BLT – Jones 11-6-0, 91; Domres 11-2-2, 9, 1 TD. PIT – Bradshaw 13-8-2, 103.
RECEIVING	BLT — Mitchell 4-20; Doughty 2-63; McCauley 1-9; Kennedy 1-8. PIT - Lewis 3-65; Swann 2-15;

Bleier 2-14; Brown 1-9.

TEAM STAT	FISTICS	
	Colts	Steelers
First Downs	10 (4-4-2)	16 (13-3-0
Third Downs	6-21 (28%)	4-12 (33%
Total Net Yards	154	287
Plays-Avg.	68-2.3	59-4.9
Rushing Yards	82	211
AttAvg.	41-2.3	43-4.9
Passing Yards	72	76
AttCompInt.	22-8-2	13-8-2
Punts-Avg.	9-40.1	4-39.8
Fumbles-Lost	2-1	3-3
Penalties-Yds.	6-53	5-45

www.steelers.com





Oakland 10 Pittsburgh 16

1975 AFC CHAMPIONSHIP (JAN. 4, 1976)



PITTSBURGH — In a game that was not decided until the final play, the Steelers overcame eight turnovers, including a lost onside kick, which gave the Raiders a final opportunity to win, for a 16-10 victory.

The game was played on an icy field with temperatures in the teens and strong, gusty winds. Oakland intercepted two passes in the first quarter but the best they could get out of them was a missed 38-yard field goal. The Steelers took advantage of the initial Raider turnover, the first of Mike Wagner's two interceptions and a 20-yard return, to get on the board with a field goal.

The Steelers missed two field-goal attempts, 44- and 48-yard tries, in a third quarter in which the Raiders committed three turnovers to the Steelers' one.

Franco Harris completed a 70-yard drive when he found the middle jammed and swung around his left side for 25 yards scoring the game's first TD on the second play of the final quarter. Ken Stabler responded with a 60-yard, six-pass drive to reduce the Steeler lead to three again.

Another Oakland fumble, which Jack Lambert grabbed for his third recovery of the game on the Oakland 25, set up the final Steelers score. While the Steelers were running out the clock, Harris fumbled and the Raiders quickly moved into position for a 41-yard field goal. The Steelers committed their third fumble in the final five minutes of the game on the ensuing onside kickoff but time ran out on the Raiders.

GAME SUMMARY							
	1	2	3	4	F		
Raiders	0	0	0	10	10		
STEELERS	0	3	0	13	16		

TEAN	1 Q	PLAY	DRIVE	SCORE
PIT	2	Gerela 36 FG	5-31, 2:29	3-0
PIT	4	Harris 25 run (Gerela kick)	5-70, 2:15	10-0
OAK	4	Siani 14 pass from Stabler (Blanda kick)	6-60, 1:45	10-7
PIT	4	Stallworth 20 pass from Bradshaw (snap fumbled)	3-25, 1:18	16-7
OAK	4	Blanda 41 FG	6-41, 1:14	16-10

INDIVIDUAL STATISTICS					
RUSHING	PIT – Banaszak 8-33; Hubbard 10-30; C. Davis 13-29; J. Phillips 1-1. OAK – Harris 27-79; Bradshaw 2-22; Bleier 10-16.				
PASSING	PIT — Stabler 42-18-2, 246, 1TD. OAK — Bradshaw 25-15-3, 215, 1TD.				
RECEIVING	PIT – Siani 5-80, 1 TD; Casper 5-67; Branch 2-56; Banaszak 2-12; Moore 2-12; Hart 1-16; C. Davis 1-3. OAK - Harris 5-58; Grossman 4-36; Swann 2-45; Stallworth 2-30, 1 TD; Lewis 1-33; Brown 1-13.				

TEAM STAT	TISTICS	
	Raiders	Steelers
First Downs	18 (3-13-2)	16 (5-10-1)
Third Downs	7-18 (39%)	5-13 (38%)
Total Net Yards	321	332
Plays-Avg.	76-4.2	64-5.2
Rushing Yards	93	117
AttAvg.	32-2.9	39-3.0
Passing Yards	228	215
AttCompInt.	42-18-2	25-15-3
Punts-Avg.	8-37.8	4-38.5
Fumbles-Lost	4-3	5-5
Penalties-Yds.	4-40	3-32



Baltimore 14 Pittsburgh 40

1976 AFC DIVISIONAL PLAYOFF (DEC. 19, 1976



PITTSBURGH — The Steelers struck quick with a 76-yard touchdown pass from Terry Bradshaw to Frank Lewis on the game's third play en route to setting league marks for total yardage and a then-team postseason record for points, with a 40-14 win.

Terry Bradshaw played the finest game of his career, setting then-personal highs by completing 78 percent of his passes for three touchdowns.

The Steelers scored five of the first six times they had the ball and their 17-point second guarter sealed the victory.

First-half interceptions by Mike Wagner and Glen Edwards and five quarterback sacks, two by Andy Russell on successive plays, paced the defense.

However, the victory was a very costly one, which would take its toll one week later.

Both Franco Harris and Rocky Bleier suffered injuries which sidelined them for the AFC title game. Harris was hurt early in the third quarter after rushing for 132 yards. Frenchy Fugua and Reggie Harrison picked up the slack, making large contributions rushing and receiving.

GAME SUMM	IARY					
	1	2	3	4	F	
STEELERS	9	17	0	14	40	
Colts	7	0	0	7	14	

TEAN	ΛQ	PLAY	DRIVE	SCORE
PIT	1	Lewis 76 pass from Bradshaw (kick failed)	3-78, 1:28	6-0
PIT	1	Gerela 45 FG	8-50, 4:06	9-0
BAL	1	Carr 17 pass from Jones (Linhart kick)	9-69, 5:04	9-7
PIT	2	Harrison 1 run (Gerela kick)	6-32, 3:00	16-7
PIT	2	Swann 29 pass from Bradshaw (Gerela kick)	5-54, 1:45	23-7
PIT	2	Gerela 25 FG	5-39, 0:36	26-7
PIT	4	Swann 11 pass from Bradshaw (Gerela kick)	9-68, 4:34	33-7
BAL	4	Leaks 1 run (Linhart kick)	9-65, 3:17	33-14
PIT	4	Harrison 10 run (Mansfield kick)	5-50, 3:04	40-14

INDIVIDUAL	STATISTICS
RUSHING	PIT — Harris 18-132; Fuqua 11-54; Harrison 10-40, 2 TD; Bleier 1-(-1). BLT — Mitchell 16-55; Leaks 4-12, 1 TD; McCauley 1-1; Jones 2-3.
PASSING	PIT — Bradshaw 18-14-0, 264, 3 TD; Kruczek 6-5-0, 44. BLT — Jones 25-11-2, 144, 1 TD.
RECEIVING	PIT – Swann 5-77, 2 TD; Harrison 4-37; Harris 3-24; Lewis 2-103, 1 TD; Fuqua 2-34; Bell 2-25; Stallworth 1-8. BLT - Mitchell 5-42, Chester 3-42; Carr 2-35; Doughty 1-25

Steelers	Colts
29 (12-15-2)	16 (4-8-4)
9-10 (90%)	4-9 (44%)
526	170
65-8.1	53-3.2
225	71
40-5.6	23-3.1
301	99
24-19-0	25-11-2
1-33	4-40.5
2-1	0-0
12-8	7-59
	29 (12-15-2) 9-10 (90%) 526 65-8.1 225 40-5.6 301 24-19-0 1-33 2-1





Pittsburgh 7 0akland 24

1976 AFC CHAMPIONSHIP (DEC. 26, 1976)

OAKLAND — The Steelers and Raiders met for a fifth straight year in the playoffs and third season in a row for the AFC title.

The Raiders ended the Steelers seven-game postseason winning streak with a surprisingly strong running game and the timely passing of Ken Stabler, which they parlayed with a tenacious defense onto a 24-7 victory.

Oakland grabbed a 10-point lead on a pair of Steelers' errors. A partially blocked punt led to a field goal and an interception on a deflection that was returned to the one yard-line set up a touchdown.

Forced to throw because of injuries to Franco Harris and Rocky Bleier, neither of whom played, the Steelers fought back and on their next possession and went 75 yards with all but 16 coming through the air. However, the Raiders matched it by storming 69 yards to score with 23 seconds left in the half.

After their 63-yard scoring drive in the third quarter, the Raiders were content to play conservatively while the desperate Steelers were forced to play catch-up, something they were unable to do this day.

GAME SUMMARY								
	1	2	3	4	F			
STEELERS	0	7	0	0	7			
Raiders	3	14	7	0	24			

TEAN	1 Q	PLAY	DRIVE	SCORE
OAK	1	Mann 39 FG	7-38, 3:20	0-3
OAK	2	Davis 1 run (Mann kick)	3-1, 5:30	0-10
PIT	2	Harrison 3 run (Mansfield kick)	8-75, 5:00	7-10
OAK	2	Bankston 4 pass from Stabler (Mann kick)	14-69, 4:04	7-17
OAK	3	Banaszak 5 pass from Stabler (Mann kick)	12-63, 6:47	7-24

INDIVIDUAL!	STATISTICS
RUSHING	PIT – Harrison 11-44, 1 TD; Fuqua 8-24; Bradshaw 1-4; Cunningham 1-0. OAK – Van Eeghen 22-66; Davis 11-54, 1 TD; Banaszak 15-46; Garrett 2-4; Casper 1-(-13).
PASSING	PIT – Bradshaw 35-14-1, 176. OAK – Stabler 16-10-0, 88, 2TD; Rae 0-0-0, 0.
RECEIVING	PIT — Cunningham 4-36; Swann 3-58; Fuqua 2-11; Harrison 2-10; Brown 1-32; Stallworth 1-18; Lewis 1-11. OAK - Branch 3-46; Bankston 2-11, 1 TD; Davis 2-7; Van Eeghen 1-14; Banaszak 1-5, 1TD; Casper 1-5.

IEAM SIA	1151165	
	Steelers	Raiders
First Downs	13 (3-8-2)	15 (7-7-1)
Third Downs	4-14 (28%)	7-18 (39%)
Total Net Yards	237	220
Plays-Avg.	59-4.0	68-3.3
Rushing Yards	72	157
AttAvg.	21-3.4	51-3.1
Passing Yards	165	63
AttCompInt.	35-14-1	16-10-0
Punts-Avg.	7-37.3	7-44
Fumbles-Lost	1-0	2-0
Penalties-Yds.	5-29	7-34



Pittsburgh 21 **Denver 34**

1977 AFC DIVISIONAL PLAYOFF (DEC. 24, 197)



DENVER — Making the same mistakes that typified their play during the regular season, the Steelers were eliminated in the opening round of the playoffs for the first time since 1973, losing to Denver 34-21.

Pittsburgh lost the football on four turnovers plus a blocked punt, which accounted for 24 of Denver's points. The blocked punt and a Franco Harris fumble set up short scoring drives of 17 and 10 yards which kept the Broncos in the game in the first half when the Steelers held a 183-44 edge in offensive yardage. Both Steelers touchdowns came on long, time-consuming drives in the second quarter as Harris ran for 82 yards in the first half with 60 of them coming during the two scoring efforts.

In the second half, the Steelers deserted their productive running game and rushed the ball just nine times with Harris getting it five times after carrying on 23 occasions in the initial 30 minutes. They were out-gained by Denver, 214-121.

After stopping the Broncos four times from inside the two-yard line in the third quarter, the Steelers could not get out of the hole that led to Denver's third score, a first down pass for 30 yards.

The Steelers had one more comeback attempt left as they came from behind for the third time to even the score on a 60-yard, four-play march with all but one of the yards coming through the air.

After that, Pittsburgh got just one first down on its final three possessions and turned the ball over twice on interceptions to set up Denver's last 10 points.

The lone positive note for the Steelers was Harris becoming the first pro player to gain 1,000 yards in postseason play, pushing his total to 1,050.

GAME SUMMARY							
	1	2	3	4	F		
STEELERS	0	14	0	7	21		
Broncos	7	7	7	13	34		

TEAM	l Q	PLAY	DRIVE	SCORE
DEN	1	Lytle 7 run (Turner kick)	4-17, 1:18	0-7
PIT	2	Bradshaw 1 run (Gerela kick)	11-56, 5:10	7-7
DEN	2	Armstrong 10 run (Turner kick)	1-10, 0:43	7-14
PIT	2	Harris 1 run (Gerela kick)	9-65, 2:23	14-14
DEN	3	Odoms 30 pass from Morton (Turner kick)	4-41, 0:51	14-21
PIT	4	Brown 1 pass from Bradshaw (Gerela kick)	4-61, 1:42	21-21
DEN	4	Turner 44 FG	7-39, 2:29	21-24
DEN	4	Turner 35 FG	4-2, 0:36	21-27
DEN	4	Dolbin 34 pass from Morton (Turner kick)	2-33, 0:13	21-34

INDIVIDUAL	STATISTICS
RUSHING	PIT — Harris 28-92, 1TD; Bleier 7-14; Bradshaw 4-21, 1TD. DEN — Lytle 12-26, 1 TD; Keyworth 5-20; Jensen 4-13; Armstrong 11-44, 1 TD; Morton 5-0.
PASSING	PIT — Bradshaw 37-19-3, 177, 1TD. DEN — Morton 23-11-0, 164, 1TD.
RECEIVING	PIT – Harris 4–20; Cunningham 3–42; Swann 1–6; Stallworth 4–80; Bleier 2–10; Brown 1–1, 1TD; Maxson 3–11; Grossman 1–7. DEN – Jensen 2–33; Odoms 5–43, 1TD; Moses 2–45; Armstrong 1–9;

Dolbin 1-34, 1TD.

TEAM STAT	ISTICS	
	Steelers	Broncos
First Downs	18 (10-8-0)	15 (5-9-1)
Third Downs	11-22 (50%)	4-13 (31%)
Total Net Yards	304	258
Plays-Avg.	76-4.0	61-4.2
Rushing Yards	127	103
AttAvg.	39-3.3	37-2.8
Passing Yards	177	155
AttCompInt.	37-19-3	23-11-0
Punts-Avg.	6-34.0	5-37.6
Fumbles-Lost	2-1	3-1
Penalties-Yds.	10-67	3-20







Denver 10 Pittsburgh 33

1978 AFC DIVISIONAL PLAYOFF (DEC. 30, 1978)



PITTSBURGH — Playing their first playoff game at home in three years, the Steelers advanced to the AFC Championship game for the fourth time in six years with one of their best overall performances ever in postseason play, defeating Denver, 33-10.

After falling behind 3-0, the Steelers scored touchdowns on back-to-back possessions to assume a commanding lead and were never seriously threatened thereafter.

The offense gained 425 yards, while Terry Bradshaw had a postseason career-high of 272 yards passing and was aided by the great touchdown receptions of John Stallworth and Lynn Swann, both of whom took balls away from Denver defenders in the end zone. Stallworth set a then-NFL Divisional Playoff record with his 10 catches. Franco Harris added to four NFL postseason records he already held. He increased his totals to 1,155 yards, 282 rushing attempts, five 100yard games and 12 touchdowns.

The Pittsburgh defense was no less than devastating, completely shutting down the Broncos' running game and marking the sixth straight game in which it did not allow 100 yards rushing. This forced Denver to go to a passing game and resulted in six guarterback sacks.

Joe Greene took away the Broncos early second-half momentum when he blocked a field goal attempt. Then Stallworth and Swann settled the issue with two big catches in a 32-second span of the fourth quarter. Sandwiched between those two plays was Rick Upchurch's fumble on the kickoff following Stallworth's big play, which Dennis Winston recovered.

GAME SUMM	IARY				
	1	2	3	4	F
Broncos	3	7	0	0	10
STFFL FRS	6	13	0	14	33

TEAM	Q	PLAY	DRIVE	SCORE
DEN	1	Turner 37 FG	5-6, 3:41	0-3
PIT	1	Harris 1 run (kick failed)	8-66, 3:14	6-3
PIT	2	Harris 18 run (Gerela kick)	4-43, 2:05	13-3
PIT	2	Gerela 24 FG	8-38, 2:20	16-3
DEN	2	Preston 3 run (Turner kick)	4-49, 1:00	16-10
PIT	2	Gerela 27 FG	7-45, 1:42	19-10
PIT	4	Stallworth 48 pass from Bradshaw (Gerela kick)	4-71, 2:14	26-10
PIT	4	Swann 38 pass from Bradshaw (Gerela kick)	2-29, 0:39	33-10

INDIVIDUAL STATISTICS					
RUSHING	PIT — Keyworth 6–12; Lytle 5–6; Canada 1–3; Perrin 6–6; Preston 4–14, 1 TD; Weese 4–43; Armstrong 1–3. DEN — Harris 24–105, 2 TD; Bleier 8–26; Bradshaw 2–4; Thornton 2–4; Moser 2–6; Smith 1–4; Deloplaine 1–4.				
PASSING	PIT – Morton 5-3-0, 34; Weese 16-8-0, 118; Dilts 1-1-0, 16. DEN – Bradshaw 29-16-1, 272, 2TD.				
RECEIVING	PIT — Moses 2-33; Dolbin 4-77; Lytle 1-(-1); Perrin 2-16; Odoms 1-24; Preston 2-19. DEN - Stallworth 10- 156, 1TD; Grossman 4-64; Swann 2-52, 1TD.				

TEAM STATISTICS							
	Broncos	Steelers					
First Downs	15 (5-8-2)	24 (9-11-4)					
Third Downs	3-14 (21%)	6-14 (43%)					
Total Net Yards	218	425					
Plays-Avg.	55-3.9	69-6.1					
Rushing Yards	87	153					
AttAvg.	27-3.2	40-3.8					
Passing Yards	131	272					
AttCompInt.	22-12-0	29-16-1					
Punts-Avg.	6-34	2-36					
Fumbles-Lost	2-2	4-1					
Penalties-Yds.	8-104	11-88					



Houston 5 Pittsburgh 34

AFC CHAMPIONSHIP (JAN 7 1979)



PITTSBURGH — The Steelers won their third AFC Championship in five years with an awesome offensive and defensive display, defeating the Houston Oilers, 34-5.

The game was played in a cold, steady rain which contributed to an NFL postseason record of 12 fumbles.

The Steelers built a 14–3 lead on touchdown runs by Franco Harris (seven yards) and Rocky Bleier (17 yards). They broke the game open with a 17-point burst in the last 52 seconds of the first half by capitalizing on three Houston fumbles. Both touchdowns in this span came on Terry Bradshaw passes to John Stallworth and Lynn Swann.

The Steelers quarterback was spectacular in completing 11-of-19 attempts for 200 yards while Dan Pastorini, his counterpart, was harassed by the Pittsburgh defense and the weather. He was intercepted five times and sacked on four occasions, and the tremendous Steelers pass rush forced him to throw most of the time under severe pressure.

Rookie Earl Campbell, the NFL's leading rusher, was limited to 26 yards on 15 carries in the first half and finished the game with just 62 yards on 22 attempts.

The Steelers' dominance was best exhibited by the first half yardage totals of 287 to 54. All-Pro linebacker Jack Ham was a standout with an interception, two fumble recoveries and a sack. The Steelers enjoyed great field position most of the game that was aided by 90 yards in interception returns and 91 yards on Theo Bell's six punt returns.

GAME SUMN	MARY				
	1	2	3	4	F
Oilers	0	3	2	0	5
STFFL FRS	14	17	3	0	34

TEAN	1 Q	PLAY	DRIVE	SCORE
PIT	1	Harris 7 run (Gerela kick)	5-57, 1:14	7-0
PIT	1	Bleier 17 run (Gerela kick)	2-17, 0:38	14-0
HOU	2	Fritsch 19 FG	5-16, 1:18	14-3
PIT	2	Swann 29 pass from Bradshaw (Gerela kick)	4-69, 0:25	21-3
PIT	2	Stallworth 17 pass from Bradshaw (Gerela kick)	2-17, 0:13	28-3
PIT	2	Gerela 37 FG	3-5, 0:14	31-3
PIT	3	Gerela 22 FG	6-9, 2:32	34-3
HOU	3	Washington tackled Bleier for safety		34-5

INDIVIDUAL	STATISTICS
RUSHING	HOU – Campbell 22-62; Woods 1-9; Coleman 1-(- 5); Wilson 2-6. PIT – Harris 20-51, 1 TD; Bleier 10-45, 1 TD; Bradshaw 7-29; Deloplaine 3-28; Thornton 3-22; Moser 3-7; Kruczek 1-(-3).
PASSING	HOU — Pastorini 26-12-5, 96. PIT — Bradshaw 19-11-2, 200, 2 TD; Kruczek 0-0-0, 0.
RECEIVING	HOU — Caster 5-44; Wilson 5-33; Coleman 1-15; Campbell 1-4. PIT - Swann 4-98, 1 TD; Grossman 2-43; Bleier 4-42; Stallworth 1-17. 1 TD

	Oilers	Steelers
First Downs	10 (5-3-2)	21 (8-11-2)
Third Downs	1-11 (9%)	1-9 (11%)
Total Net Yards	142	379
Plays-Avg.	56-3.0	66-5.7
Rushing Yards	72	179
AttAvg.	26-2.8	47-3.8
Passing Yards	70	200
AttCompInt.	26-12-5	19-11-2
Punts-Avg.	6-39.5	1-53
Fumbles-Lost	6-4	6-3
Penalties-Yds.	5-48	4-32





Miami 14 Pittsburgh 34

1979 AFC DIVISIONAL PLAYOFF (DEC. 30, 1979)



PITTSBURGH — The Steelers were flawless in the first quarter, controlling the football for more than 13 minutes and scoring touchdowns the first three times they had the ball en route to a 34–14 victory. Miami was able to run just seven plays for a net of two yards.

Pittsburgh converted four of four third-down plays in the opening period and was successful on 11-of-14 the entire game. In directing the three early drives, Terry Bradshaw completed 7-of-9 passes.

With a big cushion, the defense never gave Miami a chance, stopping the Dolphins without a score twice in the second quarter when they had first downs inside the Pittsburgh 10-yard line. Dennis Winston's interception ended one drive and a great goal-line stand the other.

At halftime the Steelers held a 229-35 edge in yardage and a 15-4 margin in first downs. For the game, the Dolphins, a ball-control team, rushed for 25 yards on 22 carries with 21 of those yards coming in the final quarter.

It was the fourth straight postseason game in which the Steelers had scored over 30 points. Bradshaw set a personal postseason record with 21 completions, and Franco Harris was the leading rusher for the 12th time in 15 postseason games increasing his all-time lead total to 1,357 yards and scored his 15th touchdown, another postseason record. The victory was the Steelers' 15th straight at home and sixth postseason win in a row at Three Rivers Stadium.

GAME SUMM	ARY				
	1	2	3	4	F
Dolphins	0	0	7	7	14
STEELERS	20	0	7	7	34

TEAN	1 Q	PLAY	DRIVE	SCORE
PIT	1	Thornton 1 run (Bahr kick)	13-62, 6:53	7-0
PIT	1	Stallworth 17 pass from Bradshaw (kick blocked)	9-62, 1:55	13-0
PIT	1	Swann 20 pass from Bradshaw (Bahr kick)	6-56, 2:28	20-0
MIA	3	Harris 7 pass from Griese (Von Schamann kick)	2-11, 0:49	20-7
PIT	3	Bleier 1 run (Bahr kick)	12-69, 3:53	27-7
PIT	4	Harris 5 run (Bahr kick)	9-43, 5:08	34-7
MIA	4	Csonka 1 run (Von Schamann kick)	13-76, 5:48	34-14

INDIVIDUAL STATISTICS				
RUSHING	MIA — Csonka 10-20, 1TD; Williams 8-1; Davis 2-12; Griese 1-1; Roberts 1-(-9). PIT — Harris 21-83, 1TD; Thornton 12-52, 1TD; Bleier 4-13, 1TD; Hawthorne 2-15; Anderson 1-(-4).			
PASSING	MIA – Griese 26-14-1, 118, 1TD; Strock 14-8-1, 125. PIT – Bradshaw 31-21-0, 230, 2TD.			
RECEIVING	MIA — Williams 6-26; Moore 5-93; Harris 3-61, 1 TD; Nathan 3-27; Davis 2-24; Hardy 2-12. PIT - Stallworth 6-86, 1 TD; Smith 4-41; Harris 5-32; Swann 3-37, 1 TD; Thornton			

3-34.

TEAM STAT	ISTICS	
	Dolphins	Steelers
First Downs	16 (2-11-3)	27 (14-12-1)
Third Downs	7-19 (36%)	11-14 (78%)
Total Net Yards	249	379
Plays-Avg.	65-3.8	72-5.3
Rushing Yards	25	159
AttAvg.	65-3.8	72-5.3
Passing Yards	224	220
AttCompInt.	40-22-2	31-21-0
Punts-Avg.	4-36.3	2-29.5
Fumbles-Lost	0-0	3-3
Penalties-Yds.	4-35	8-41



Houston 13 Pittsburgh 27

AFC CHAMPIONSHIP (JAN. 6, 1980)



PITTSBURGH — The Steelers won their fourth AFC Championship in six years in a hardfought, physical game over the Houston Oilers that was much closer than the 27-13 final score indicates, typifying the rivalry that exists between the AFC Central rivals.

Even though the statistics favored the Steelers, their last touchdown came in the final minute and the final score was their largest margin of the game.

Terry Bradshaw continued his spectacular postseason play, converting 13-of-19 third-down opportunities, and the defense did not allow a touchdown, holding the Oilers to just 24 yards rushing and Earl Campbell to 15 yards on 17 attempts.

Houston jumped in front when Vernon Perry stopped a promising drive with an interception which he returned 75 yards for a score. The teams traded field goals on back-to-back possessions.

Bradshaw guided his team to touchdowns on their next two chances which gave the Steelers a lead they never surrendered although it was seriously threatened late in the third quarter when the officials ruled Mike Renfro did not have possession on what appeared to be a tying touchdown pass. The Oilers settled for a field goal which the Steelers soon matched.

A fumble led to Pittsburgh's last score.

Bradshaw's two touchdown passes gave him a postseason career total of 26, an NFL record, increasing his yardage record to 3,199. Franco Harris was the leading rusher for the 13th time in 16 postseason games and increased his rushing yardage to 1,442, another NFL mark. The win was the Steelers 16th straight at home and seventh playoff win in a row at Three Rivers Stadium.

GAME SUMMARY					
	1	2	3	4	F
Oilers	7	3	0	3	13
STEELERS	3	14	0	10	27

TEAN	TEAM Q PLAY		DRIVE	SCORE	
HOU	1	Perry 75 interception return (Fritsch kick)	_	0-7	
PIT	1	Bahr 21 FG	7-36, 3:06	3-7	
HOU	2	Fritsch 27 FG	8-72, 4:33	3-10	
PIT	2	Cunningham 16 pass from Bradshaw (Bahr kick)	10-67, 4:31	10-10	
PIT	2	Stallworth 20 pass from Bradshaw (Bahr kick)	6-49, 3:22	17-10	
HOU	4	Fritsch 23 FG	12-81, 6:42	17-13	
PIT	4	Bahr 39 FG	11-55, 4:55	20-13	
PIT	4	Bleier 4 run (Bahr kick)	9-45, 4:52	27-13	

PII 4 Bleier 4 run (Banr Kick)			
INDIVIDUAL	STATISTICS		
RUSHING	HOU — Campbell 17-15; Wilson 4-9; Caster 1-0. PIT — Harris 21-85; Bleier 13-52, 1 TD; Bradshaw 1-25; Thornton 1-(-1).		
PASSING	HOU — Pastorini 28–19–1, 203, 1 TD; Nielsen 1–1–0, 9. PIT — Bradshaw 30–18–1, 219, 2 TD.		
RECEIVING	HOU – Wilson 7-60; Carpenter 5-23; Renfro 3-52; Coleman 2-46; Merkens 1-12; Campbell 1-11; Barber 1-8. PIT - Harris 6-50, Swann 4-64; Stallworth 3-52, 1 TD; Bleier 3-39; Cunningham		

2-14, 1 TD.

TEAM STAT	ristics -	
	Oilers	Steelers
First Downs	11 (2-7-2)	22 (9-13-0)
Third Downs	3-11 (27%)	13-19 (68%)
Total Net Yards	227	358
Plays-Avg.	52-4.4	69-5.2
Rushing Yards	24	161
AttAvg.	22-1.1	36-4.5
Passing Yards	203	197
AttCompInt.	29-20-1	30-18-1
Punts-Avg.	4-30	3-51
Fumbles-Lost	4-2	1-1
Penalties-Yds.	2-10	5-34







San Diego 31 Pittsburgh 28

AFC WILD CARD (JAN. 9, 1983)

PITTSBURGH — The Steelers ended their 50th season with one of their most bitter losses ever, a 31-28 defeat to the San Diego Chargers.

Dan Fouts threw two short touchdown passes to Kellen Winslow in the final nine minutes after the Steelers had taken an 11-point lead early in the fourth quarter.

Terry Bradshaw played one of the greatest games of his career, completing 25 of his first 28 passes, including 15 in a row, but threw two interceptions, which knocked the Steelers out of the playoffs.

The initial interception came on a first down play from the San Diego 29-yard line on the first play after the two-minute warning in the second guarter with the Steelers leading, 14-10. Bruce Laird returned the interception 35 yards and the Chargers drove 64 yards to take their first lead, 17-14.

The last and most costly interception came with 11 minutes to play and the Steelers holding a 28-17 margin. This one was returned by Jeff Allen to the Pittsburgh 29-yard line from where the Chargers scored on five plays plus an important holding penalty which nullified a Mel Blount interception.

After two Steelers first downs on the next series, John Goodson's 20-yard punt gave San Diego decent field position and they capitalized on the winning score.

The game started on a bizarre note when rookie Guy Ruff recovered James Brooks' fumble off the opening kickoff in the end zone to set an NFL record for the quickest score at the start of the game.

GAME SUMMARY 1 2 3 4 F Chargers 14 0 14 31 **STEELERS** 14 0 28

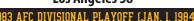
TEAM	Q	PLAY	DRIVE	SCORE
PIT	1	Ruff recovered Brooks fumble in end zone (Anderson kick)	_	7-0
SD	1	Benirschke 25 FG	11-91, 4:21	7-3
PIT	1	Bradshaw 1 run (Anderson kick)	9-71, 5:06	14-3
SD	2	Brooks 18 run (Benirschke kick)	11-80, 4:53	14-10
SD	2	Sievers 10 pass from Fouts (Benirschke kick)	7-64, 1:18	14-17
PIT	3	Cunningham 2 pass from Bradshaw (Anderson kick)	8-74, 4:40	21-17
PIT	4	Stallworth 9 pass from Bradshaw (Anderson kick)	10-86, 6:37	28-17
SD	4	Winslow 8 pass from Fouts (Benirschke kick)	5-29, 2:19	28-24
SD	4	Winslow 2 pass from Fouts (Benirschke kick)	8-64, 2:59	28-31

INDIVIDUAL STATISTICS					
RUSHING	SD – Muncie 25-126; Brooks 3-20, 1TD; Cappelletti 1-0. PIT – Harris 10-35; Pollard 9-47; Hawthorne 2-3; Bradshaw 2-12, 1TD.				
PASSING	SD – Fouts 42-27-0, 333, 3 TD. PIT – Bradshaw 39-28-2, 325, 2 TD.				
RECEIVING	SD – Chandler 9-124; Winslow 7-102, 2 TD; Joiner 5-68; Sievers 2-17, 1 TD; Muncie 1-12; Fitzkee 1-8; Brooks 1-4; Cappelletti 1-(-2). PIT - Harris 11-71; Stallworth 8-116, 1 TD; Cunningham 5-55, 1 TD; Pollard 2-29; Smith 1-40; Swann 1-14.				

TEAM STATISTICS					
IEAM SIA	1151105				
	Chargers	Steelers			
First Downs	29 (6-19-4)	26 (6-19-1)			
Third Downs	9-14 (64%)	6-12 (50%)			
Total Net Yards	479	422			
Plays-Avg.	71-6.7	62-6.8			
Rushing Yards	146	97			
AttAvg.	29-5.0	23-4.2			
Passing Yards	333	325			
AttCompInt.	42-21-0	39-28-2			
Punts-Avg.	1-48	2-32.5			
Fumbles-Lost	3-2	1-0			
Penalties-Yds.	6-51	6-54			



Pittsburgh 10 Los Angeles 38





LOS ANGELES — For the second straight year, the Steelers were eliminated in the first round of the playoffs, losing 38-10, to the Los Angeles Raiders. The defeat was their fifth in the last six games and their sixth straight to the Raiders.

After taking the lead on an impressive 78-yard drive, which produced three first downs, the Pittsburgh offense struggled for the balance of the game.

On their first scoring series, the Steelers elected to kick a field goal rather than try for a touchdown inches from the Raider goal line. The march was highlighted by a spectacular 44-yard reception by Wayne Capers. The Raiders took the lead the next time the Steelers had the ball when Lester Hayes stepped in front of a Cliff Stoudt to Calvin Sweeney sideline pass. Los Angeles scored on its next possession and added a field goal with six seconds remaining in the first half.

The Raiders scored the first three times they had the ball in the second half with drives of 72, 58, and 65 yards, while the Steelers settled for a 58-yard scoring pass from Stoudt to John Stallworth.

It was a record-tying 10th touchdown reception for Stallworth and the eighth straight playoff game in which he had scored to extend his own NFL mark.

The attendance of 90,334 was the largest postseason crowd in NFL history other than a Super Bowl and the second largest to ever see the Steelers play.

GAME SUMM	ARY					
	1	2	3	4	F	
STEELERS	3	0	1	0	10	
Raiders	7	10	21	0	38	

TEAN	N Q	PLAY	DRIVE	SCORE
PIT	1	Anderson 17 FG	8-78, 3:29	3-0
LA	1	Hayes 18 interception return (Bahr kick)	_	3-7
LA	2	Allen 4 run (Bahr kick)	9-80, 4:23	3-14
LA	2	Bahr 45 FG	7-43, 0:57	3-17
LA	3	King 9 run (Bahr kick)	9-72, 4:55	3-24
LA	3	Allen 49 run (Bahr kick)	2-58, 0:48	3-31
PIT	3	Stallworth 58 pass from Stoudt (Anderson kick)	4-75, 1:19	10-31
LA	3	Hawkins 2 run (Bahr kick)	10-65, 4:41	10-38

INDIVIDUAL	STATISTICS		
RUSHING	PIT – Stoudt 9-50; Pollard 9-37; Abercrombie 6-36; F. Harris 6-33; Odom 1-4; T. Harris 1-2. LAR – Allen 13-121, 2TD; Hawkins 10-25, 1TD; King 6-20, 1 TD; Plunkett 2-23; Guy 1-2; Wilson 1-(-3).		
PASSING	PIT – Stoudt 20-10-1, 187, 1TD; Malone 7-3-0, 22. LAR – Plunkett 34-21-0, 232.		
RECEIVING	PIT – F. Harris 4-31; Capers 2-54; Cunningham 2-32; Sweeney 2-24; Stallworth 1-58, 1 TD; Odom 1-6; Abercrombie 1-4. LAR - Christensen 7-88; Branch		

3-30.

6-76; Allen 5-38; Barnwell

	101100	
	Steelers	Raiders
First Downs	17 (9-8-0	24 (13-9-2)
Third Downs	4-14 (29%)	5-13 (38%)
Total Net Yards	331	413
Plays-Avg.	64-5.2	68-6.1
Rushing Yards	162	188
AttAvg.	32-5.1	33-5.7
Passing Yards	169	225
AttCompInt.	27-13-1	34-21-0
Punts-Avg.	8-40.9	6-41.3
Fumbles-Lost	2-1	2-0
Penalties-Yds.	4-30	2-15





Pittsburgh 24 **Denver 17**

84 AFC DIVISIONAL PLAYOFF (DEC. 30.



DENVER — The Steelers overcame a near-disastrous start, a blocked punt and three missed field goals to earn their first postseason win since Super Bowl XIV, a 24-17 victory over Denver.

Eric Williams' interception and 28-yard return to the two-yard line with three and a half minutes to go set up the winning touchdown, scored on a gutty two-yard plunge by Frank Pollard. Twice the Steelers came back from seven point deficits and their three scoring drives prior to the final TD averaged almost 70 yards while the Broncos, meanwhile, never traveled more than 46 yards for their 17 points.

The game opened with Mark Malone losing two fumbles in Pittsburgh's first two possessions. However, Malone rebounded from his early miscues to complete six-of-eight passes on the Steelers' two scoring drives that gave them a halftime lead, 10-7.

A blocked punt on Pittsburgh's first second half possession gave Denver the ball on the four-yard line but for the second time inside their own 10, the Steeler defense stiffened and the Broncos had to settle for a field goal. The next time the Broncos had the ball they broke the 10-10 tie with their most impressive offensive series of the game with the touchdown coming on a John Elway bullet to Steve Watson, the Denver offensive hero with 11 receptions. After a 10-yard touchdown reception by Louis Lipps on which he broke several tackles, the Broncos managed only two first downs the rest of the game.

Two plays after a Gary Anderson missed field goal attempt, Williams turned the game around again with his big interception. Pollard with 99 yards and Abercrombie with 75 had postseason career highs rushing while Gary Dunn had his first career interception in the second quarter to end a Denver threat on the four-yard line.

GAME SUMMARY							
	1	2	3	4	F		
STEELERS	0	10	7	7	24		
Broncos	7	0	10	0	17		

TEAN	1 Q	PLAY	DRIVE	SCORE
DEN	1	Wright 9 pass from Elway (Karlis kick)	5-22, 8:30	0-7
PIT	2	Anderson 28 FG	12-62, 0:04	3-7
PIT	2	Pollard 1 run (Anderson kick)	8-78, 13:46	10-7
DEN	3	Karlis 21 FG	4-0, 2:50	10-10
DEN	3	Watson 20 pass from Elway (Karlis kick)	6-46, 7:45	10-17
PIT	3	Lipps 10 pass from Malone (Anderson kick)	7-66, 11:41	17-17
PIT	4	Pollard 2 run (Anderson kick)	3-2, 13:01	17-24

INDIVIDUAL	STATISTICS
RUSHING	PIT — Pollard 16-99, 2 TD; Abercrombie 17-75; Veals 1-1; Lipps 1-0; Malone 5-(- 6). DEN — Winder 15-37; Elway 4-16; Willhite 1-1; Parros 1-0; Watson 1-(-3).
PASSING	PIT – Malone 28-17-0, 224 1 TD. DEN – Elway 37-19-2, 184 2 TD; Willhite 1-1-0, 52.
RECEIVING	PIT – Lipps 5-86, 1TD; Pollard 4-48; Stallworth 3-38; Abercrombie 3-18; Cunningham 1-19; Thompson 1-15. DEN - Watson 11-177, 1 TD; Winder 4-22; Wright 2-16, 1TD; Willhite 2-12; Alexander 1-9.

TEAM STATISTICS						
	Broncos	Steelers				
First Downs	15 (4-11-0)	25 (12-13-0)				
Third Downs	4-13 (31%)	5-13 (39%)				
Total Net Yards	250	381				
Plays-Avg.	64-3.9	70-5.4				
Rushing Yards	51	169				
AttAvg.	22-2.3	40-4.2				
Passing Yards	199	212				
AttCompInt.	38-20-2	28-17-0				
Punts-Avg.	4-42.3	3-28.3				
Fumbles-Lost	2-0	3-2				
Penalties-Yds.	1-5	4-30				



Pittsburgh 28 Miami 45

84 AFC CHAMPIONSHIP (JAN. 6, 1985)



MIAMI — Dan Marino set AFC Championship game records with 421 yards passing and four touchdowns to lead the Dolphins to a 45-28 victory over Pittsburgh.

Eleven of Marino's 21 completions were for 20 yards or more and three were at least 40 yards, as the Steelers secondary could not contain the ultra-quick Dolphin receivers and three of their touchdown drives took less than two minutes to complete.

The Steelers controlled the ball on the ground most of the first half but after they had taken a 14-10 lead on John Stallworth's NFL record 11th touchdown reception in postseason, the Dolphins scored two touchdowns in the last 2:52 of the half and added another one on their first possession of the second half.

Following the scoring barrage, the Steelers were forced to open up their offense and stray away from their ball-control game which was very effective in the first 30 minutes and had accounted for 123 yards rushing and a four-minute edge in possession time. If there was a turning point, it came with a minute and a half left in the first half and Miami holding a 17-14 lead when Mark Malone suffered his third interception which the Dolphins quickly converted into a touchdown and a 10-point margin.

From the end of the first half to their first series of the fourth quarter, the Dolphins scored on five straight possessions. The 1,024 total yards by both teams was an AFC title game record as was the 50 first downs. Stallworth added to his touchdown reception mark with a tumbling third-quarter touchdown reception that brought the Steelers to within 10 points. Marino answered with 80 and 66-yard drives to put the game out of reach. Malone had career-highs with 20 completions and 312 yards passing.

GAME SUMMARY						
	1	2	3	4	F	
STEELERS	7	7	7	7	28	
Dolphins	7	17	14	7	45	

TEAN	1 Q	PLAY	DRIVE	SCORE
MIA	1	Clayton 40 pass from Marino (von Schamann kick)	4-67, 7:15	0-7
PIT	1	Erenberg 7 run (Anderson kick)	7-66, 11:30	7-7
MIA	2	von Schamann 26 FG	8-55, 5:56	7-10
PIT	2	Stallworth 65 pass from Malone (Anderson kick)	3-71, 12:08	14-10
MIA	2	Duper 41 pass from Marino (von Schamann kick)	5-77, 13:30	14-17
MIA	2	Nathan 2 run (von Schamann kick)	5-35, 14:24	14-24
MIA	3	Duper 36 pass from Marino (von Schamann kick)	4-78, 1:48	14-31
PIT	3	Stallworth 19 pass from Malone (Anderson kick)	9-72, 7:05	21-31
MIA	3	Bennett 1 run (von Schamann kick)	10-80, 13:20	21-38
MIA	4	Moore 6 pass from Marino (von Schamann kick)	9-66, 3:55	21-45
PIT	4	Capers 29 pass from Malone (Anderson kick)	5-84, 14:35	28-45

III T	capers 27 pass from Maioric (All
INDIVIDUA	L STATISTICS
RUSHING	PIT – Abercrombie 15-68; Pollard 11-48; Erenberg 6-27, 1TD. MIA – Nathan 19-64, 1TD; Bennett 8-33, 1TD; Johnson 10-39; Strock 1-(-2).
PASSING	PIT – Malone 36-20-3, 312, 3 TD. MIA – Marino 32-21-1, 421, 4 TD; Nathan 1-1-0, 9.
RECEIVING	PIT – Stallworth 4-111, 2 TD; Erenberg 5-59; Lipps 3-45; Sweeney 3-42; Pollard 3-13; Capers 1-29; Abercrombie 1-13. MIA - Nathan 8-114; Duper 5-148, 2 TD; Clayton 4-95 1 TD; Moore 2-34, 1 TD; Hardy

2-16; Rose 1-28.

TEAM STAT	TISTICS	
	Dolphins	Steelers
First Downs	28 (10-18-0)	22 (8-14-0)
Third Downs	4-11 (36%)	6-11 (54%)
Total Net Yards	569	455
Plays-Avg.	71-8.0	68-6.7
Rushing Yards	134	143
AttAvg.	38-3.5	32-4.5
Passing Yards	435	312
AttCompInt.	33-22-1	36-20-3
Punts-Avg.	2-42.5	3-43.7
Fumbles-Lost	1-1	2-1
Penalties-Yds.	3-25	3-30









Pittsburgh 26 Houston 23 (ot)

9 AFC WILD CARD (DEC. 31, 19



HOUSTON — Houston attempted and missed a 55-yard field goal on their first possession and had a punt blocked by linebacker Jerry Olsavsky on their second to set up running back Tim Worley's nine-yard touchdown run which came on a fourth-and-one situation to set the tone for a 26-23 overtime win.

Both teams then added three field goals each before the Oilers staged a fourth-quarter comeback.

Quarterback Warren Moon hit wide receiver Ernest Givins with touchdown passes of 19 and nine yards to put Houston ahead 23-16 with 6:02 left in the game. The Steelers then marched 82 yards on 11 plays, including a 22-yard reverse by wide receiver Dwight Stone, to tie the score at 23-23 with 46 seconds remaining.

In overtime, Pittsburgh got the ball first but was forced to punt after three plays, giving Houston possession at their own 45-yard line. On the Oilers' first play, running back Lorenzo White ran left and fumbled when hit by cornerback Rod Woodson, who recovered the ball at the Houston 46. Five plays later, Gary Anderson booted a 50-yard field goal to end the game at 3:26 of overtime.

Anderson's field goal broke two Steelers postseason records, for most in a game (four) and longest. Running back Merril Hoge became the second Steelers running back to rush for 100 yards in a postseason game, while the Oilers' Givins finished with 11 receptions for 136 yards and two touchdowns.

GAME SUMMARY							
	1	2	3	4	OT	F	
STEELERS	7	3	3	10	3	26	
Oilers	0	6	3	14	0	23	

TEAM	l Q	PLAY	DRIVE	SCORE
PIT	1	Worley 9 run (Anderson kick)	5-32, 12:07	7-0
HOU	2	Zendejas 26 FG	18-87, 5:53	7-3
HOU	2	Zendejas 35 FG	5-24, 8:50	7-6
PIT	2	Anderson 25 FG	8-78, 13:03	10-6
HOU	3	Zendejas 26 FG	4-6, 3:30	10-9
PIT	3	Anderson 30 FG	7-30, 11:55	13-9
PIT	4	Anderson 48 FG	9-33, 0:30	16-9
HOU	4	Givins 18 pass from Moon (Zendejas kick)	10-80, 5:46	16-16
HOU	4	Givins 9 pass from Moon (Zendejas kick)	5-38, 8:58	16-23
PIT	4	Hoge 1 run (Anderson kick)	11-82, 14:14	23-23
PIT	5	Anderson 50 FG	5-14, 3:26	26-23

INDIVIDUAL S	STATISTICS
RUSHING	PIT – Hoge 17–100, 1 TD; Worley 11–54, 1 TD; Stone 1–22; Brister 1–1. HOU – Pinkett 8–26; White 7–13; Rozier 5–12; Moon 3–12; Highsmith 2–2.
PASSING	PIT – Brister 33-15-0 127. HOU – Moon 48-29-0 315, 2 TD.
RECEIVING	PIT – Worley 4-23; Mularkey 3-40; Hoge 3-26; Lipps 3-24; Hill 1-7; Stock 1-7. HOU - Givins 11-136 2 TD; Hill 6-98; Pinkett 3-24; Highsmith 3-21; Jeffires 3-16; Duncan 2-15; Rozier 1-5.

TEAM STAT	TISTICS .	
	Steelers	Oilers
First Downs	17 (8-9-0)	22 (2-18-2)
Third Downs	3-14 (21%)	8-18 (44%)
Total Net Yards	289	380
Plays-Avg.	64-4.5	73-5.2
Rushing Yards	177	65
AttAvg.	30-5.9	25-2.6
Passing Yards	112	315
AttCompInt.	33-15-0	48-29-0
Punts-Avg.	6-25.3	4-33.0
Fumbles-Lost	1-1	3-2
Penalties-Yds.	5-40	8-45



Pittsburgh 23 **Denver 24**

IVISIONAL PLAYOFF (JAN. 7, 1990)



DENVER — The Steelers dominated Denver throughout the game before falling behind by one point with 2:27 remaining, and suffered a 24-23 loss. A fumbled snap from shotgun formation on third down led to the defeat and eliminated them from advancing to the AFC Championship game.

The Steelers produced a season-high 404 offensive yards including 180 total yards by running back Merril Hoge, but Denver marched 71 yards in nine plays on a fourth-guarter drive for the winning touchdown.

The Steelers had a lead throughout the game, opening with the first of Gary Anderson's three field goals. In the second guarter, Hoge swept left end untouched for a seven-yard touchdown run that extended the Steelers' lead to 10-0 and capped a 93-yard drive that began with a 45-yard run by Hoge.

The Broncos responded with a 12-play, 75-yard drive with running back Melvin Bratton scoring the first of his two one-yard touchdown runs.

Wide receiver Louis Lipps gave Pittsburgh a 10-point lead again with a nine-yard touchdown catch from Bubby Brister, but the Broncos tied the score at 17-17 on wide receiver Vance Johnson's 37-yard reception. Anderson's 35- and 32-yard field goals extended the Steelers' lead to six before Bratton's touchdown and the PAT put Denver ahead, 24–23.

Hoge became the first Steelers player to have consecutive 100-yard rushing games in postseason as he ran 10 times for 100 yards in the first half. Anderson set a team record with his seventh consecutive field goal in postseason, while Brister's 65.5 percent completion rate (19 of 29) was the fourth highest in team history for a game.

GAME SUMMARY						
	1	2	3	4	F	
STEELERS	3	14	3	3	23	
Broncos	0	10	7	7	24	

l Q	PLAY	DRIVE	SCORE
1	Anderson 32 FG	13-65	3-0
2	Hoge 7 run (Anderson kick)	5-93	10-0
2	Bratton 1 run (Treadwell kick)	12-75	10-7
2	Lipps 9 pass from Brister (Anderson kick)	12-77	17-7
2	Treadwell 43 FG	3-41	17-10
3	Johnson 37 pass from Elway (Treadwell kick)	1-37	17-17
3	Anderson 35 FG	10-62	20-17
4	Anderson 32 FG	10-34	23-17
4	Bratton 1 run (Treadwell kick)	9-71	23-24
	1 2 2 2 2 2 3 3 4	1 Anderson 32 FG 2 Hoge 7 run (Anderson kick) 2 Bratton 1 run (Treadwell kick) 2 Lipps 9 pass from Brister (Anderson kick) 2 Treadwell 43 FG 3 Johnson 37 pass from Elway (Treadwell kick) 3 Anderson 35 FG 4 Anderson 32 FG	1 Anderson 32 FG 13-65 2 Hoge 7 run (Anderson kick) 5-93 2 Bratton 1 run (Treadwell kick) 12-75 2 Lipps 9 pass from Brister (Anderson kick) 12-77 2 Treadwell 43 FG 3-41 3 Johnson 37 pass from Elway (Treadwell kick) 1-37 3 Anderson 35 FG 10-62 4 Anderson 32 FG 10-34

DLIN 4	Diattori i full (fleauwell kick)
INDIVIDUA	L STATISTICS
RUSHING	PIT – Hoge 16-120, 1 TD; Worley 13-50; Brister 2-4; Lipps 1-1. DEN – Humphrey 18-85; Elway 7-44; Sewell 1-6; Bratton 4-3, 2 TD; Winder 1-0.
PASSING	PIT – Brister 29-19-0 229, 1 TD. DEN – Elway 20-12-1 239, 1 TD.
RECEIVING	PIT – Hoge 8-60; Lipps 3-29, 1TD; Stone 3-18, Mularkey 2-36; Worley 1-33; Stock 1-30; Thompson 1-23. DEN - Jackson 5-111; Johnson 3-85, 1TD; Young 2-22; Nattiel 1-15; Humphrey 1-6.

TEAM STAT	ristics	
	Steelers	Broncos
First Downs	19 (7-12-0)	19 (8-9-2)
Third Downs	9-15 (60%)	6-10 (60%)
Total Net Yards	404	364
Plays-Avg.	61-6.6	52-7.0
Rushing Yards	175	138
AttAvg.	32-5.5	31-4.5
Passing Yards	229	226
AttCompInt.	29-19-0	20-12-1
Punts-Avg.	2-43.0	4-37.5
Fumbles-Lost	2-2	1-0
Penalties-Yds.	8-50	2-19







Buffalo 24 Pittsburgh 3

92 AFC DIVISIONAL PLAYOFF (JAN. 9, 1993)



HOUSTON — Ten years to the day since their last home playoff game, the Steelers fell victim to turnovers and a tough Buffalo defense in front of a then-Three Rivers Stadium-record crowd of 60,407, for a 24-3 loss.

Gary Anderson's 38-yard field goal on their first drive was the extent of Pittsburgh's scoring as Neil O'Donnell threw two interceptions, fumbled once and was sacked seven times in his first action since December 6.

The Bills' first touchdown came on a one-yard pass from Frank Reich to offensive lineman Mitch Frerotte while the Steelers lost two interceptions and a fumble in the first half to fall behind 7-3. Buffalo scored on their first three possessions of the second half while the Steelers punted twice, failed to convert a fourth-down attempt and gave the ball up on downs following an aborted field goal try on their four second-half drives.

A turning point in the game came in the middle of the third quarter when left cornerback Richard Shelton stepped in front of Don Beebe but was unable to make the interception with an open field in front of him. James Lofton caught a 17-yard scoring pass on the next play to give the Bills a 14-3 lead.

The Steelers got inside the Buffalo 20 only twice and got a field goal, but Buffalo capitalized with three touchdowns on three trips inside the Pittsburgh 20.

Thurman Thomas was held to 54 yards rushing although Kenneth Davis gained 104 yards on 10 carries. Barry Foster countered with 104 yards on 20 carries in his first postseason game.

GAME SUMMARY						
	1	2	3	4	F	
Bills	0	7	7	10	24	
STEELERS	3	0	0	0	3	

TEAN	1 Q	PLAY	DRIVE	SCORE
PIT	1	Anderson 38 FG	9-33, 4:32	3-0
BUF	2	Frerotte 1 pass from Reich (Christie kick)	9-59, 4:31	3-7
BUF	3	Lofton 17 pass from Reich (Christie kick)	13-80, 6:44	3-14
BUF	4	Christie 43 FG (Christie kick)	10-44, 5:49	3-17
BUF	4	Gardner 1 run (Christie kick)	8-86, 5:20	3-24

INDIVIDUAL	STATISTICS		
RUSHING	PIT – Foster 20-104; O'Donnell 4-26; Thompson1-3; Stone 1(-4); Royals 1-0. BUF – Thomas 19-54; Gardner 7-22, 1 TD; Davis 10-104; Reed 1-(-8); Reich 2-(-3).		
PASSING	PIT — O'Donnell 29-15-2, 163. BUF — Reich 23-16-0, 160, 2 TD.		
RECEIVING	PIT – Mills 8-93; Davenport 3-54; Stone 1-9; Foster 3-7. BUF - Metzelaars 2-11; Beebe 6-72; Thomas 3-25; Frerotte1-1, 1TD; Lofton 2-29 1TD; McKeller 2-22.		

TEAM STATISTICS							
	Bills	Steelers					
First Downs	19 (7-11-1)	18 (7-10-1)					
Third Downs	8-14 (57%)	6-12 (50%)					
Total Net Yards	325	240					
Plays-Avg.	63-5.2	63-3.8					
Rushing Yards	169	129					
AttAvg.	39-4.3	27-4.8					
Passing Yards	156	111					
AttCompInt.	23-16-0	29-15-2					
Punts-Avg.	4-42.3	3-37.3					
Fumbles-Lost	0-0	4-1					
Penalties-Yds.	4-33	2-23					



Pittsburgh 24 Kansas City 27 (ot)

WILD CARD (JAN. 8, 1994)



KANSAS CITY — The Steelers never trailed until Nick Lowery's 32-yard field goal 11:03 into overtime clinched the 27-24 Kansas City win.

Scoring on their first drive, Pittsburgh held a 10-point lead at halftime before the Chiefs came back with 17 second-half points, tying the Steelers at 17-17 in the fourth quarter and at 24-24 with 1:43 left in the game.

The final tying touchdown was set up on a blocked punt by the Chiefs' Keith Cash, which was returned 31 yards by Fred Jones to the Pittsburgh nine-yard line.

From there, on fourth-and-goal, Joe Montana found Tim Barnett in the back of the end zone with his only touchdown pass.

The Steelers were then forced to punt again, and the Chiefs drove to the Pittsburgh 25 with an opportunity to take the lead, but Lowery's 43-yard field goal try was wide right with 12 seconds remaining.

In overtime, both teams punted on their first possession before Kansas City marched 66 yards in 11 plays to the Pittsburgh 14, setting up Lowery's game-winner.

Neil O'Donnell threw three touchdown passes, one each to tight ends Adrian Cooper and Eric Green as well as wide receiver Ernie Mills, while completing 23-of-42 attempts for 286 yards. Despite throwing incomplete on his first seven passes, Montana completed 28 of 42 for 276 yards and was sacked four times, three by Gerald Williams.

The Steelers converted nine of 19 third-down plays with a good mix of runs and passes, and had a possession advantage of 32:08 to 27:52 in regulation, but the Chiefs held the ball for 8:13 in overtime and limited the Steelers to just 2:50.

GAME SUMMARY							
	1	2	3	4	OT.	F	
STEELERS	7	10	0	7	0	24	
Chiefs	7	0	3	14	3	27	

TEA/	M Q	PLAY	DRIVE	SCORE
PIT	1	Cooper 10 pass from O'Donnell (Anderson kick)	9-66, 5:00	7-0
KC	1	Birden 23 pass from Krieg (Lowry kick)	7-75, 2:21	7-7
PIT	2	Anderson 30 FG	15-63, 7:05	10-7
PIT	2	Mills 26 from O'Donnell (Anderson kick)	6-51, 0:37	17-7
KC	3	Lowery 23 FG	11-49, 5:11	17-10
KC	4	Allen 2 run (Lowery kick)	9-80, 5:18	17-17
PIT	4	Green 22 pass from O'Donnell (Anderson kick)	9-74, 4:47	24-17
KC	4	Barnett 7 pass from Montana (Lowery kick)	4-9, 0:46	24-24
KC	5	Lowery 32 FG	11-66, 5:59	24-27

INDIVIDUAL STATISTICS				
RUSHING	PIT – Thompson 25-60; Hoge 6-27; Stone 3-11; O'Donnell 1-(-1). KC – Allen 21-67 1TD; Anders 5-27; Montana4-13; McNair 2-9; Jones 1-9.			
PASSING	PIT – O'Donnell 42-23-0, 286 3 TD. KC – Montana 43-28-0, 276 1 TD; Krieg 1-1-0, 23 1 TD.			
RECEIVING	PIT – Graham 7–96; Mills 4–60, 1TD; Hoge 3–43; Stone 3–36; Thompson 3–4; Green 2–37, 1TD; Cooper 1–10, 1 TD. KC - Cash 7–56; Birden 6–72, 1TD; Allen 4–29; Anders 3–30; Barnett 3–30, TD; Davis 2–47; Hayes 2–11; Hughes 1–15; McNair 1–9.			

TEAM STAT	ristics	
ILAM JIA	Steelers	Chiefs
First Downs	21 (5-15-1)	28 (7-19-2)
Third Downs	9-19 (47%)	4-13 (31%)
Total Net Yards	369	401
Plays-Avg.	80-4.6	81-5.0
Rushing Yards	97	125
AttAvg.	35-2.8	33-3.8
Passing Yards	272	276
AttCompInt.	42-23-0	44-29-0
Punts-Avg.	7-38.3	6-44.8
Fumbles-Lost	1-0	0-0
Penalties-Yds.	5-40	5-25

@Steelers







Cleveland 9 Pittsburgh 29

994 AFC DIVISIONAL PLAYOFF (JAN. 7. 1995)



PITTSBURGH — Pittsburgh scored on its first three possessions on drives of 65, 53 and 74 yards en route to a 29-9 victory at Three Rivers Stadium.

The Browns made it 17–3 with a 22-yard Matt Stover field goal. Pittsburgh got one more opportunity when Tim McKyer intercepted Vinny Testaverde on the Cleveland 27 yard-line and returned it to the six, with 46 seconds remaining in the half. Three plays later, Pittsburgh took a 24-3 halftime lead when Neil O'Donnell hit Yancey Thigpen for a nine-yard grab.

The Steelers added a 40-yard Anderson field goal in the third guarter and a safety by Carnell Lake in the fourth quarter.

Cleveland drove into Pittsburgh territory just three times in 12 possessions. The Steelers out-gained Cleveland 424 yards to 186, 23 first downs to 10 and had 42:27 to 17:33 advantage in time of possession.

The victory was Pittsburgh's first playoff win in five years.

GAME SUMM	ARY				
	1	2	3	4	F
Browns	0	3	0	6	9
STEELERS	3	21	3	2	29

TEAM	Q	PLAY	DRIVE	SCORE
PIT	1	Anderson 29 FG	13-65, 7:20	3-0
PIT	2	Green 2 pass from O'Donnell (Anderson kick)	8-53, 4:37	10-0
PIT	2	Williams 26 run (Anderson kick)	6-74, 3:10	17-0
CLE	2	Stover 22 FG	6-25, 2:27	17-3
PIT	2	Thigpen 9 pass from O'Donnell (Anderson kick)	3-6, 0:20	24-3
PIT	3	Anderson 40 FG	14-72, 7:52	27-3
CLE	4	McCardell 20 pass from Testaverde (pass failed)	3-73, 0:43	27-9
PIT	4	Testaverde sacked by Lake for a safety	_	29-9

INDIVIDUAL	STATISTICS
RUSHING	CLE — Byner 9-43; Hoard 3-8; Metcalf 5-4. PIT — Foster 24-133; Morris 22-60; Williams 2-43, 1 TD; Tomczak 3-2.
PASSING	CLE — Testaverde 31-13-2, 144, 1TD. PIT — O'Donnell 23-16-0, 186, 2TD.
RECEIVING	CLE — Jackson 3-47; McCardell 3-47, 1TD; Metcalf 2-18; Carrier 2-8; Byner 1-14; Hoard 1-5; Kinchen 1-5. PIT - Mills 5-117; Williams 4-20; Green 3-21, 1TD; Hastings 2-18; Thigpen 2-10, 1TD.

TEAM STAT	FISTICS	
	Browns	Steelers
First Downs	10 (3-6-1)	23 (14-9-0)
Third Downs	2-11 (18%)	8-15 (53%)
Fourth Downs	1-2 (50%)	0-0 (0%)
Total Net Yards	186	424
Plays-Avg.	50-3.7	75-5.7
Rushing Yards	55	238
AttAvg.	17-3.2	51-4.7
Passing Yards	131	186
Sacked by Opp.	2-13	0-0
AttCompInt.	31-13-2	23-16-0
Punts-Avg.	5-38	5-38.2
Penalties	2-17	4-50
Fumbles-Lost	0-0	2-1
Time of Poss.	17:33	42:27



Cleveland 9 Pittsburgh 29

AFC CHAMPIONSHIP (JAN. 15, 1995)



PITTSBURGH — The Chargers used a goal-line stand in the final two minutes to deal Pittsburgh a heart-breaking 17-13 loss before a record crowd of 61,545 at Three Rivers Stadium.

Pittsburgh opened the game with a 13-play, 67-yard drive to take a 7-0 lead. Twice the Steelers advanced inside San Diego's 20-yard line but only came away with two Gary Anderson field goals.

Pittsburgh led 13-3 until midway through the third quarter when Chargers' quarterback Stan Humphries connected with Alfred Pupunu for a 43-yard score.

The Steelers, who nearly doubled San Diego's offensive output in all categories, didn't fall behind until there were less than six minutes remaining in the game. A San Diego false start penalty on Harry Swayne nullified a third-down defensive stand to give the Chargers one more chance. On third-down and in need of 14 yards, Humphries hit Tony Martin with a 43-yard score with Tim McKeyer in coverage to give the Chargers a 17-13 lead.

The Steelers began their final drive at their 17 yard-line to the Chargers' three. On fourth down and three yards, San Diego linebacker Dennis Gibson batted down the scoring strike intended for Barry Foster. San Diego controlled the clock for the game's final minute.

GAME SUMMARY							
	1	2	3	4	F		
Chargers	0	3	7	7	17		
STEELERS	7	3	3	0	13		

TEAN	N Q	PLAY	DRIVE	SCORE
PIT	1	Williams 16 run (Anderson kick)	13-67, 7:32	7-0
SD	2	Carney 20 FG	6-77, 3:11	7-3
PIT	2	Anderson 39 FG	12-51, 3:32	10-3
PIT	3	Anderson 23 FG	9-50, 3:22	13-3
SD	3	Pupunu 43 pass from Humphries (Carney kick)	5-64, 2:34	13-10
SD	4	Martin 43 pass from Humphries (Carney kick)	8-80, 4:44	13-17

INDIVIDUAL	STATISTICS
RUSHING	SD – Means 20-69; Humphries 4-(-3). PIT – Foster 20-47; Williams 3-16; Morris 2-2; O'Donnell 1-1.
PASSING	SD – Humphries 22-11-1, 165, 2TD. PIT – O'Donnell 54-32-0, 349, 1TD.
RECEIVING	SD – Pupunu 4-76, 1TD; Means 2-19; Jefferson 2-16; Martin 1-43, 1TD; Mitchell 1-19; 1-(-8). PIT - Mills 8-106; Williams 7-45, 1TD; Hastings 5-55; Green 4-80; Thigpen 3-35; Foster 3-12; Hayes 1-16; Morris 1-0.

TEAM STAT	TISTICS	
	Chargers	Steelers
First Downs	13 (4-8-1)	22 (4-17-1)
Third Downs	3-11 (27%)	11-20 (55%
Fourth Downs	0-0 (0%)	2-3 (67%)
Total Net Yards	226	415
Plays-Avg.	47-4.8	80-5.2
Rushing Yards	66	66
AttAvg.	24-2.8	26-2.5
Passing Yards	160	349
Sacked by Opp.	1-5	0-0
AttCompInt.	22-11-1	54-32-0
Punts-Avg.	5-38.4	5-44.4
Penalties	3-15	8-111
Fumbles-Lost	0-0	3-1
Time of Poss.	22:47	37:13





Buffalo 6 Pittsburgh 40

995 AFC DIVISIONAL PLAYOFF (JAN. 6. 19



PITTSBURGH — The Pittsburgh Steelers dealt the Buffalo Bills their worst postseason loss in non-Super Bowl play with a 40-21 defeat in Three Rivers Stadium.

Pittsburgh scored on five of their seven first-half possessions, including touchdowns by John L. Williams and Ernie Mills on their first two drives. Buffalo added a Thurman Thomas touchdown at 49 seconds before the half, but Pittsburgh closed the half with Norm Johnson's third field goal to take a 23-7 halftime lead.

It seemed the game might turn into a rout when Pittsburgh marched to the Bills' four yard-line on the first possession of the second half, but the drive ended with a Greg Evans interception.

The Steelers added a record (tied) fourth field goal by Norm Johnson in the third quarter to take a 19-point lead.

Buffalo battled back with a touchdown pass from Jim Kelly to Thurman Thomas to cut the lead to less than a touchdown with over 11 minutes remaining in the game. Pittsburgh responded with a 76-yard drive that included key third-down receptions by Yancey Thigpen for 21 yards and Andre Hastings for 17 yards. Bam Morris finished off the drive with a 13-yard touchdown run.

Interceptions by Jerry Olsavsky and Levon Kirkland ended the Bills' next two drives, the latter at the Bills' 17 yard-line. Four plays later, the Steelers added a second Bam Morris touchdown and gained a 40-21 advantage at the two-minute warning.

The 40 points scored tied a then Steelers postseason game high (40, Dec. 19, 1976 at Baltimore). The offense ran 78 plays, second most all-time postseason, and the line allowed no sacks for the 12th time in postseason history.

GAME SUMMA	ARY				
	1	2	3	4	F
Bills	0	7	7	7	21
STEELERS	7	16	3	14	40

TEAN	1 Q	PLAY	DRIVE	SCORE
PIT	1	Williams 1 run (Johnson kick)	9-76, 5:31	7-0
PIT	2	Mills 10 pass from O'Donnell (Johnson kick)	10-58, 5:23	14-0
PIT	2	Johnson 45 FG	5-16, 1:14	17-0
PIT	2	Johnson 38 FG	4-8, 1:43	20-0
BUF	2	Thomas 1 run (Christie kick)	4-49, 0:55	20-7
PIT	2	Johnson 34 FG	5-53, 0:38	23-7
PIT	3	Johnson 39 FG	4-4, 0:56	26-7
BUF	3	Cline 2 pass from Van Pelt (Christie kick)	4-42, 2:00	26-14
BUF	4	Thomas 9 pass from Kelly (Christie kick)	6-36, 2:46	26-21
PIT	4	Morris 13 run (Johnson kick)	9-76, 5:07	33-21
PIT	4	Morris 2 run (Johnson kick)	4-23, 1:48	40-21

INDIVIDUAL	STATISTICS	1
RUSHING	BUF — Thomas 13–46, 1TD; Tasker 1–40; Holmes 4–14; Van Pelt 2–8; Mohr 1–(–14). PIT — Morris 25–106, 2 TD; Pegram 8–33; Stewart 1–5; Williams 4–3, 1 TD; Mills 1–3; O'Donnell 4–(–3).	Fi Th Fo To Pl
PASSING	BUF — Kelly 29-14-3, 135, 1TD; Van Pelt 10-4-1, 27, 1TD. PIT — O'Donnell 35-19-2, 262, 1TD.	Ri Ai Pa Sa Ai
RECEIVING	BUF – Johnson 5-28; Cline 3-36, 1TD; Brooks 3-28; Thomas 3-12, 1TD; Tasker 2-38; Reed 2-20. PIT - Mills 5-66, 1TD; Thigpen 3-77; Hastings 3-39; Stewart 2-27; Pegram 2-21; Morris 2-7; Hayes 1-17; Williams 1-8.	Pr Pr Fu Ti

TTAM OTTA	TIOTIOO	
TEAM STAT	HSTICS	
	Bills	Steelers
First Downs	18 (6-11-1)	23 (8-15-15)
Third Downs	3-12 (25%)	5-16 (31%)
Fourth Downs	0-0 (0%)	0-0 (0%)
Total Net Yards	250	409
Plays-Avg.	62-4.0	78-5.2
Rushing Yards	94	147
AttAvg.	21-4.5	43-3.4
Passing Yards	156	262
Sacked by Opp.	2-6	0-0
AttCompInt.	39-18-3	35-19-2
Punts-Avg.	5-39.8	5-32.8
Penalties	5-25	5-41
Fumbles-Lost	3-1	1-0
Time of Poss.	21:56	38:04



Indianapolis 16 Pittsburgh 20

AFC CHAMPIONSHIP (JAN. 14.



PITTSBURGH — The Pittsburgh Steelers exorcised the demons of the 1994 AFC Championship game with a 20-16 heart-stopper over the Indianapolis Colts to advance to the Super Bowl.

For the second straight year it was a pass on the game's final play that determined Pittsburgh's Super Bowl future. A Hail Mary pass by Colts' quarterback Jim Harbaugh to Aaron Bailey was batted away by DB Randy Fuller to send the Steelers to Arizona.

The game was reminiscent of the 1995 AFC Championship game. The Steelers had a 10-6 advantage at halftime with a five-yard touchdown pass from Neil O'Donnell to Kordell Stewart in the closing seconds of the half and a first quarter Norm Johnson field goal.

The Colts's coring came from the foot of kicker Cary Blanchard. Indianapolis added a third field goal on their opening drive in the third quarter to pull within one point.

The Steelers countered with a second Norm Johnson field goal, but found themselves behind 16-13 after Jim Harbaugh hit Floyd Turner for a 47-yard touchdown strike with 8:46 remaining in the game.

The Steelers and the Colts traded punts as the clock slipped to 3:03 and Pittsburgh took over the ball at their own 33 yard-line. After a fourth-down reception by Andre Hastings, O'Donnell hit Ernie Mills along the right sideline for a 37-yard gain to advance to the Colts' one-yard line. Two plays later, Bam Morris punched in the go-ahead touchdown.

However, the Colts weren't ready to be corralled. Starting at his own 16-yard line, Jim Harbaugh led Indianapolis to the Pittsburgh 29-yard line before throwing the "Hail Mary" pass with just five seconds left in the game.

GAME SUMMARY					
	1	2	3	4	F
Colts	3	3	3	7	16
STEELERS	3	7	3	7	20

TEAN	1 Q	PLAY	DRIVE	SCORE
IND	1	Blanchard 34 FG	4-7, 1:58	0-3
PIT	1	Johnson 31 FG	11-40, 5:53	3-3
IND	2	Blanchard 36 FG	17-80, 7:27	3-6
PIT	2	Stewart 5 pass from O'Donnell (Johnson kick)	10-61, 5:03	10-6
IND	3	Blanchard 37 FG	10-61, 5:03	10-9
PIT	3	Johnson 36 FG	7-44, 3:17	13-9
IND	4	Turner 47 pass from Harbaugh (Blanchard kick)	4-70, 2:11	13-16
PIT	4	Morris 1 run (Johnson kick)	8-67, 1:29	20-16

INDIVIDUAL S	TATISTICS
RUSHING	IND – Warren 15-53; Harbaugh 6-29; Crockett 1-2; Humphrey 1-(-1). PIT – Pegram 10-46; Stewart 4-12; Morris 7-9; Williams 1-6; Mills 1-5; O'Donnell 1-2.
PASSING	IND – Harbaugh 33-21, 267, 1TD; Warren 1-0-0. PIT – O'Donnell 41-25-1, 205, 1TD.
RECEIVING	IND – Dawkins 7-96; Warren 7-37; Turner 3-73; Crockett 2-22; Dilger 1-30; Bailey 1-9. PIT - Thigpen 6-65; Williams 4-21; Morris 4-11; Mills 3-52; Hastings 3-21; Stewart 2-18; Holliday 1-8; Bruener 1-6; Pegram 1-3.

TEAM STAT	ristics	
121111 0111	Colts	Steelers
First Downs	16 (4-12-0)	21 (6-12-3)
Third Downs	5-15 (33%)	6-14 (43%)
Fourth Downs	1-1 (100%)	1-1 (100%)
Total Net Yards	186	285
Plays-Avg.	50-3.7	66-4.3
Rushing Yards	83	80
AttAvg.	23-3.6	24-4.3
Passing Yards	245	205
Sacked by Opp.	3-22	1-0
AttCompInt.	34-21-0	41-25-1
Punts-Avg.	4-50	4-38.8
Penalties	5-57	4-25
Fumbles-Lost	1-0	0-0
Time of Poss.	30:36	29:24

@SteelersPRDept

/Steelers

@@Steelers

@Steelers

www.steelers.com





Indianapolis 14 Pittsburgh 42

AFC WILD CARD (DEC. 29,



PITTSBURGH — The Steelers overcame two first-half turnovers to score the most points in Steelers playoff history and the team's most decisive postseason win in 18 years with a 42-14 victory against Indianapolis.

The team scored the game's first 13 points and final 29 with a ground attack that ranked fourth in Steelers postseason history.

The Steelers took a 10-0 lead with Norm Johnson field goal and Kordell Stewart's one-yard touchdown scamper that was set up by a Jahine Arnold 31-yard punt return. Pittsburgh added a 50-yard Johnson field goal to start the second quarter.

Indianapolis responded with 14 unanswered points for a 14-13 halftime lead.

Pittsburgh regained the momentum on the opening drive of the second half. Starting from their own nine-yard line, the Steelers marched 91 yards in 16 plays while running 9:30 off the clock. The drive ended with a Jerome Bettis touchdown and a Stewart to John Farquhar twopoint conversion.

The Steelers offense churned out 228 yards in the second half, while the defense held the Colts to 22 second-half yards and two first downs. Included in the Steelers three fourth-quarter touchdowns was Witman's 31-yard rushing touchdown which was his first NFL touchdown and second-longest postseason touchdown run in Steelers' history.

Five rushing touchdowns was a single-game postseason record. It was the fourth time in a Steeler playoff history they had a 100-yard rusher and 100-yard receiver in a game. The Steelers' 42 points was their highest point total in the postseason.

GAME SUMMARY					
	1	2	3	4	F
Colts	0	14	0	0	14
STEFLERS	10	3	8	21	42

TEAN	ΛQ	PLAY	DRIVE	SCORE
PIT	1	Johnson 29 FG	8-51, 3:26	3-0
PIT	1	Stewart 1 run (Johnson kick)	4-31, 1:39	10-0
PIT	2	Johnson 50 FG	7-26, 2:25	13-0
IND	2	Daniels 59 interception return (Blanchard kick)	-	13-7
IND	2	Bailey 9 pass from Harbaugh (Blanchard kick)	4-60, 1:50	13-14
PIT	3	Bettis 1 run (Stewart pass to Farquhar)	16-91, 9:30	21-14
PIT	4	Bettis 1 run (Johnson kick)	5-18, 2:13	28-14
PIT	4	Witman 31 run (Johnson kick)	5-71, 2:39	34-14
PIT	4	Stewart 3 run (Johnson kick)	7-40, 3:14	42-14

INDIVIDUAL S	STATISTICS
RUSHING	IND — Faulk 9-25; Groce 2-11; Harbaugh 3-6; Warren 1-(-1). PIT — Bettis 25-102, 2TD; Stewart 9-48, 2TD; Witman 7-48; 1TD; McAfee 5-21; Hastings 2-7; Mills 1-4; Lester 1-2; Tomczak 1-(-1).
PASSING	IND — Harbaugh 32-12-1, 134, 1TD; Justin 1-1-0, 6. PIT — Tomczak 21-13-2, 176; Stewart 1-1-0, 0.
RECEIVING	IND — Harrison 3-71; Stablein 3-28; Faulk 3-10; Dawkins 2-18; Baily 1-9, 1TD; Dilger 1-4. PIT - Johnson 5-109; Hastings 3-30; Botkin 2-26; Lester 2-7; Bettis 1-4; McAfee 1-0

'ISTICS	
Colts	Steelers
8 (0-7-1)	24 (16-7-1)
5-15 (33%)	6-12 (50%)
0-1 (0%)	0-0 (0%)
146	407
52-2.8	73-5.6
41	231
15-2.7	51-4.5
105	176
4-35	0-0
33-13-1	22-14-2
8-42.4	2-41.5
6-30	3-19
1-1	2-1
22:24	37:36
	8 (0-7-1) 5-15 (33%) 0-1 (0%) 146 52-2.8 41 15-2.7 105 4-35 33-13-1 8-42.4 6-30 1-1



Pittsburgh 3 **New England 28**

1996 AFC DIVISIONAL PLAYOFF (JAN. 5, 1997



FOXBORO — The Steelers playoff hopes ended on a fog enshrouded field in Foxboro and a 28-3 defeat.

It was a game of big plays from the opening drive. Unfortunately, the Patriots made them and scored on three of their first four possessions.

Quarterback Drew Bledsoe hit Terry Glenn for a 53-yard gain against Rod Woodson on New England's first play from scrimmage. One play later, Curtis Martin made the score, 7-0.

The Steelers second possession ended with their second punt. New England used a short field to gain a 14-0 lead with a Bledsoe to Keith Byars 34-yard touchdown reception.

New England added an exclamation point when Martin broke a 78-yard touchdown run to open the second quarter. Pittsburgh's struggling offense gained just 29 yards in 13 plays in three first-quarter possessions. They fared no better in the second quarter, converting just one of seven third-down plays.

Jerome Bettis, despite two pulled groin muscles, tried to carry the ground attack. The Steelers turned a Chad Brown interception into a Norm Johnson field goal, giving them their only points of the day. But two second-half interceptions, including one that led to a third Martin touchdown, kept the Steelers from making a rally.

GAME SUMMARY					
	1	2	3	4	F
STEELERS	0	0	3	0	3
Patriots	14	7	0	7	28

TEAM (PLAY		DRIVE	SCORE
NE	Martin 2 rui	n (Vinatieri kick)	2-55, 0:51	0-7
NE	Byars 34 pa	ss from Bledsoe (Vinatieri kick)	4-59, 1:59	0-14
NE :	Martin 78 ru	un (Vinatieri kick)	1-78, 0:12	0-21
PIT :	Johnson 29	FG	5-26, 2:50	3-21
NE 4	Martin 23 ru	un (Vinatieri kick)	6-61, 3:49	3-28
			,	

INDIVIDUAL STATISTICS					
RUSHING	PIT — Bettis 13–43; McAfee 5–30; Tomczak 2–20; Stewart 4–19; Witman 3–11. NE — Martin 19–166, 3 TD; Meggett 2–18; Byars 2–8; Greier 5–7; Zolak 3–(–4); Bledsoe 1(–2).				
PASSING	PIT – Tomczak 29-16-2, 110; Stewart 10-0-0. NE – Bledsoe 24-14-2, 164, 1TD; Zolak 2-1-0, 3.				
RECEIVING	PIT – Hastings 5-35; Botkin 2-20; Arnold 2-16; Mills 2-15; McAfee 2-7; Bettis 2-(-1); Witman 1-(- 2). NE - Byars 4-53, 1TD; Glenn 3-69; Coates 3-18; Jefferson 3-18; Martin 2-9.				

TEAM STAT	ISTICS	
	Steelers	Patriots
First Downs	12 (7-5-0)	17 (9-6-2)
Third Downs	3-18 (17%)	5-13 (38%)
Fourth Downs	2-4 (50%)	0-1 (0%)
Total Net Yards	213	346
Plays-Avg.	69-3.1	60-5.8
Rushing Yards	123	194
AttAvg.	27-4.6	32-6.1
Passing Yards	90	152
Sacked by Opp.	3-20	2-15
AttCompInt.	39-16-2	26-15-2
Punts-Avg.	9-42	7-43.6
Penalties	3-15	2-21
Fumbles-Lost	0-0	0-0
Time of Poss.	28:39	31:21





New England 6 Pittsburgh 7

197 AFC DIVISIONAL PLAYOFF (JAN. 3, 19



PITTSBURGH — The Steelers defeated the New England Patriots for the second time in three weeks, 7-6, in the AFC Divisional Playoff.

Pittsburgh forced four turnovers, including two in the final 1:44 of the game, and advanced to the AFC Championship for the third time in four years.

The Steelers struck early when Kordell Stewart scampered around left end and raced 40 yards for a touchdown on the team's opening possession with 9:49 left in the first quarter. The drive began when rookie cornerback Chad Scott intercepted quarterback Drew Bledsoe and returned it 27 yards to the Steelers 38.

New England was limited to a pair of short field goals by Adam Vinatieri and fell two games short of a return to the Super Bowl.

Linebacker Jason Gildon recovered a pair of fumbles for the Steelers. The second recovery came after backup left end Mike Vrabel stripped Bledsoe of the ball, and Gildon pounced on it at the Pittsburgh 34 with 1:44 to play.

The Patriots got back the ball in the final seconds before linebacker Levon Kirkland intercepted a long pass by Bledsoe to seal the win.

GAME SUMMARY							
	1	2	3	4	F		
Patriots	0	3	0	3	6		
STEELERS	7	0	0	0	7		

TEAN	ΛQ	PLAY	DRIVE	SCORE
PIT	1	Stewart 40 run (Johnson kick)	8-62, 3:41	7-0
NE	2	Vinatieri 31 FG	10-65, 3:37	7-3
NF	4	Vinatieri 46 FG	10-52, 4:44	7-6

INDIVIDUAL STATISTICS				
RUSHING	PIT – Stewart 11-68 1 TD; Bettis 25-67; McAfee 1-10. NE – Shaw 10-22; Cullors 7-18; Bledsoe 2(-4).			
PASSING	PIT – Stewart 31-14-1, 134. NE – Bledsoe 44-23-2, 264.			
RECEIVING	PIT – Hawkins 4–28; Thigpen 3–54; Johnson 3–28; Lester 2–3; Blackwell 1–14; Bettis 1–7. NE – Jefferson 9–104; Glenn 5–96; Brisby 3–37; Byars 2–1; Shaw 1–13; Brown 1–6; Gash 1–6; Cullors 1–1.			

TEAM STATISTICS						
	Patriots	Steelers				
First Downs	15 (1-14-0)	16 (6-8-2)				
Third Downs	6-15 (40%)	8-18 (44%)				
Fourth Downs	0-0 (0%)	0-1 (0%)				
Total Net Yards	280	279				
Plays-Avg.	65-4.3	70-4.0				
Rushing Yards	36	145				
AttAvg.	19-1.9	37-3.9				
Passing Yards	244	134				
Sacked by Opp.	2-20	2-0				
AttCompInt.	44-23-2	31-14-1				
Punts-Avg.	7-42	9-32.7				
Penalties	7-68	5-41				
Fumbles-Lost	2-2	0-0				
Time of Poss.	24:23	35:37				



Denver 24 Pittsburgh 21

AFC CHAMPIONSHIP (JAN. 11,



PITTSBURGH — John Elway passed for two touchdowns in the final 1:47 of the first half to help Denver build a 24–14 lead, while the Broncos defense forced four turnovers by Pittsburgh quarterback Kordell Stewart to propel Denver to a 24-21 victory against the Steelers in the AFC Championship Game.

The Steelers, who were hosting the AFC Championship for the third time in four years under coach Bill Cowher, had a 14-7 lead after a Kordell Stewart 33-yard touchdown run in the first quarter.

Stewart was 6-of-17 for 69 yards with two interceptions in the first half. He finished 18-of-36 for 201 yards with three interceptions and a fumble.

The only score of the second half was a 15-yard touchdown pass from Stewart to Charles Johnson that pulled the Steelers within 24–21 with 2:46 left in the fourth quarter. The touchdown capped a 10-play, 79-yard drive in just 2:57.

Because Pittsburgh had all three timeouts left, Cowher opted not to attempt an on-side kick. But just after the two-minute warning on a third-and-six play, Elway drilled an 18-yard pass to tight end Shannon Sharpe to the Denver 33 with Jason Gildon in coverage. On the next play, Elway rolled right and flipped a 10-yard pass to Ed McCaffrey. Davis then broke off a 19-yard run with less than 50 seconds remaining to seal the win.

GAME SUMMARY						
	1	2	3	4	F	
Broncos	7	17	0	0	24	
STEELERS	7	7	0	7	21	

TEAN	1 Q	PLAY	DRIVE	SCORE
DEN	1	Davis 8 run (Elam kick)	6-72, 3:15	0-7
PIT	1	Stewart 33 run (Johnson kick)	6-65, 3:02	7-7
PIT	2	Bettis 1 run (Johnson kick)	11-68, 4:46	14-7
DEN	2	Elam 43 FG	11-45, 4:22	14-10
DEN	2	Griffith 15 pass from Elway (Elam kick)	5-80, 2:53	14-17
DEN	2	McCaffrey 1 pass from Elway (Elam kick)	4-54, 0:30	14-24
PIT	4	C. Johnson 14 pass from Stewart (Johnson kick)	10-79, 2:57	21-24

INDIVIDUAL	INDIVIDUAL STATISTICS				
RUSHING	PIT – Bettis 23-104, 1 TD; Stewart 3-44, 1TD; McAfee 1-12. DEN – Davis 26-139, 1TD; Elway 2-9; Hebron 2-2.				
PASSING	PIT – Stewart 36-18-3, 201, 1TD. DEN – Elway 31-18-1, 210, 3 TD.				
RECEIVING	PIT – Thigpen 6-92; Hawkins 4-30; Johnson 3-34; Blackwell 2-19; Bruener 1-16; Lester 1-7; Bettis 1-3. DEN - JeffSmith 6-87; McCaffery 5-37, 1 TD; Sharpe 3-49; Griffith 2-26, 1 TD; Hebron 1-9; Davis 1-2.				

TEAM STAT	TISTICS	
	Broncos	Steelers
First Downs	23 (6-15-2)	23 (8-13-2)
Third Downs	8-14 (57%)	6-11 (55%)
Fourth Downs	0-0 (0%)	0- (0%)
Total Net Yards	345	354
Plays-Avg.	63-5.5	66-5.4
Rushing Yards	150	161
AttAvg.	30-5.0	27-6.0
Passing Yards	195	193
Sacked by Opp.	2-15	3-8
AttCompInt.	31-18-1	36-18-3
Punts-Avg.	5-31.4	4-42
Penalties	4-21	4-71
Fumbles-Lost	2-1	1-1
Time of Poss.	30:01	29:59





Baltimore 10 Pittsburgh 27

OOI AFC DIVISIONAL PLAYOFF (JAN. 20. 200



PITTSBURGH — The Steelers advanced to the AFC Championship Game by dominating the Baltimore Ravens during a 27-10 victory at Heinz Field.

Starting running back Jerome Bettis missed the game due to an adverse reaction to pain medication that he received prior to the game.

However, the Steelers' defense dominated the game, limiting Baltimore to only 22 yards rushing and 150 yards total, while intercepting Ravens quarterback Elvis Grbac three times, including two interceptions in the end zone by free safety Brent Alexander.

Steelers' cornerback Chad Scott intercepted Grbac's first pass of the game to set up Kris Brown's 21-yard field goal that gave Pittsburgh a 3-0 first guarter lead.

Pittsburgh extended their lead to 10-0 later in the quarter when running back Amos Zereoue capped a 51-yard drive with a one-yard touchdown run.

Zereoue's second touchdown, also from one yard out, increased the Steelers' lead to 17-0 midway through the second quarter. Brown's 46-yard field goal on Pittsburgh's next drive gave the Steelers a 20-0 advantage with 3:46 left in the first half.

A 26-yard field goal by Baltimore kicker Matt Stover made the score 20-3 at halftime. Jermaine Lewis' 88-yard punt return for a touchdown in the third quarter pulled the Ravens to within 20-10.

Pittsburgh made the final score 27-10 when quarterback Kordell Stewart completed a 32-yard touchdown pass to wide receiver Plaxico Burress early in the fourth quarter.

GAME SUMMARY						
	1	2	3	4	F	
Ravens	0	3	7	0	10	
STEELERS	10	10	0	7	27	

TEAM	Q	TIME	PLAY	DRIVE	SCORE
PIT	1	9:07	Brown 21 FG	7-40; 4:16	7-0
PIT	1	3:49	Zereoue 1 run (Brown kick)	7-51; 3:13	10-0
PIT	2	5:43	Zereoue 1 run (Brown kick)	6-43; 3:27	17-0
PIT	2	3:46	Brown 46 FG	4-6; 1:33	20-0
BAL	2	0:51	Stover 26 FG	11-57; 2:55	20-3
BAL	3	7:18	J. Lewis 88 punt return (Stover kick)	—;—	20-10
PIT	4	14:11	Burress 32 pass from Stewart (Brown kick)	12-83; 5:54	27-10

INDIVIDUAL S	STATISTICS
RUSHING	BAL – Allen 4-11; Brookins 4-6; Williams 3-5. PIT – Zereoue 24-63, 2 TD; Fuamatu-Ma'afala 12-30; Stewart 10-30; Edwards 1-23; Ward 1-6; Witman 1-2.
PASSING	BAL — Grbac 37-18-3, 153. Pit. — Stewart 22-12-1, 154, 1TD. PIT — Elway 31-18-1, 210, 3 TD.
RECEIVING	BAL – Sharpe 5-56; Taylor 4-27; Williams 4-24; Allen 3-11; Stokley 1-27; Ismail 1-8. PIT - Burress 5-84, 1TD; Ward 3-37; Zereoue 2-13; Shaw 1-14; Edwards 1-6.

TEAM STAT	FISTICS	
	Ravens	Steelers
1st Downs	7 (0-6-1)	21 (11-8-2)
3rd Downs	1-12 (8%)	7-16 (44%)
4th Downs	1-1 (100%)	0-0 (0%)
Total Net Yards	150	297
Plays-Avg.	51-2.9	73-4.1
Rushing Yards	22	154
AttAvg.	11-2.0	49-3.1
Passing Yards	128	143
Sacked by Opp.	3-25	2-11
AttCompInt.	37-18-3	22-12-1
Punts-Avg.	8-37.4	5-41.6
Penalties	6-70	6-40.3
Fumbles-Lost	1-1	3-0
Time of Poss.	19:15	40:45



New England 24 Pittsburah 17

AFC CHAMPIONSHIP (1.27.2002)



PITTSBURGH — After trailing 21-3 in the third quarter, a Steelers' comeback fell short as Pittsburgh was defeated by the Patriots, 24-17, ending their Super Bowl hopes.

Despite the anticipated return of running back Jerome Bettis, the Steelers ground game never got rolling against a Patriots defense that held Pittsburgh's league leading rushing attack to a season-low 58 yards.

New England jumped out to a 7-0 lead after a penalty nullified a 64-yard Josh Miller punt and Troy Brown returned the second kick 55 yards for a touchdown in the first quarter. The Steelers responded with a 10-play, 65-yard drive that ended with Kris Brown booting a 30-yard field goal to cut the Patriots' lead to 7-3.

With two minutes left in the first half, New England quarterback Tom Brady was forced out of the game with an ankle injury after completing a 28-yard pass to Troy Brown on a key third-down play. Drew Bledsoe came in and moved the offense 40-yards in four plays, capped by an 11-yard touchdown pass to David Patten, giving the Patriots to take a 14-3 halftime lead.

Things continued to look glum for Pittsburgh when Kris Brown's 34-yard field goal attempt was blocked by defensive lineman Brian Mitchell and recovered by Troy Brown who lateraled the ball to Antwan Harris for a 49-yard return for a touchdown to give New England a 21-3 advantage.

The Steelers offense then found their rhythm, scoring on the next two possessions with touchdown runs (1, 11) by Jerome Bettis and Amos Zereoue, respectively, pulling Pittsburgh within 21-17 through three quarters.

New England kicker Adam Vinatieri's 44-yard field goal early in the fourth guarter put the Patriots up 24-17 with 11:12 left. The Steelers were forced to punt on the ensuing drive and Kordell Stewart was intercepted in their final two possessions.

GAME SUMMARY							
	1	2	3	4	F		
Patriots	7	7	7	3	24		
STEELERS	0	3	14	0	17		

TEAM	Q	TIME	PLAY	DRIVE	SCORE
N.E.	1	3:42	T. Brown 55 punt return	—;—	7-0
PIT	2	13:33	K. Brown 30 FG	10-65; 5:09	7-3
N.E.	2	0:58	Patten 11 pass from Bledsoe (Vinatieri kick)	7-70; 1:44	14-3
N.E.	3	8:51	Harris 49 return of blocked FG (Vinatieri kick)	—;—	21-3
PIT	3	5:11	Bettis 1 run (Brown kick)	8-79; 3:40	21-10
PIT	3	1:29	Zereoue 11 run (Brown kick)	5-32; 1:41	21-17
N.E.	4	11:12	Vinatieri 44 FG	11-45; 5:17	24-17

INDIVIDUAL	STATISTICS
RUSHING	NE – Smith 15-47; Redmond 3-13; Brady 2-3; Edwards 1-3; Bledsoe 4-1. PIT – Stewart 8-41; Zereoue 4-11, 1TD; Bettis 9-8, 1TD; Ward 1-(-2).
PASSING	NE – Bledsoe 21-10-0, 102, 1TD; Brady 18-12-0, 115. PIT – Stewart 42-24-3, 255.
RECEIVING	NE – Brown 8-121; Patten 4-39, 1TD; Edwards 4-26; Johnson 2-22; Wiggins 2-7; Redmond 2-2. PIT - Ward 6-64; Burress 5-67; Zereoue 4-50; Bettis 2-23; Edwards 2-16; Kreider 2-13; Cushing

1-10; Shaw 1-9; Tuman 1-3

TEAM STAT	'ISTICS	
	Patriots	Steelers
1st Downs	15 (4-11-0)	23 (4-14-5)
3rd Downs	6-17 (35%)	4-14 (29%)
4th Downs	0-1 (0%)	0-0 (0%)
Total Net Yards	259	306
Plays-Avg.	68-3.8	67-4.6
Rushing Yards	67	58
AttAvg.	25-2.7	22-2.6
Passing Yards	192	248
Sacked by Opp.	4-25	3-7
AttCompInt.	39-22-0	42-24-3
Punts-Avg.	7-39.1	6-43.0
Penalties	12-87	3-25
Fumbles-Lost	0-0	2-1
Time of Poss.	30:55	29:05







Cleveland 33 Pittsburgh 36

2002 AFC WILD CARD (JAN. 5, 2003)



The Steelers overcame three early turnovers and several big plays by Cleveland to register the comefrom-behind victory. Pittsburgh trailed 24-7 in the third quarter and 33-21 in the fourth before scoring two touchdowns in the final 3:06 to win.

Browns, 36-33, in one of the most thrilling games in team history.

The Browns led 14-0 after a touchdown run by RB William Green and a 32-yard TD pass by QB Kelly Holcomb to WR Dennis Northcutt.

Steelers' rookie WR Antwaan Randle El muffed a punt earlier that set up a Browns' score, but he rebounded to return his next punt 66 yards for a touchdown to make the score, 14-7. It was the longest postseason punt return in Steelers' history and the first punt return for a touchdown in the postseason by a Steeler.

The Browns increased their lead to 24-7 on a 31-yard field goal by K Phil Dawson and a 15-yard touchdown pass.

Steelers QB Tommy Maddox, who threw for a team postseason-record 367 yards and three touchdowns, connected with WR Plaxico Burress for a six-yard touchdown pass with 3:50 left in the third guarter to close the score to 24-14.

A 22-yard touchdown pass by Holcomb increased Cleveland's lead to 33-21 after a failed two-point

Maddox led Pittsburgh on a 10-play, 77-yard drive, capped off by a five-yard TD pass to WR Hines Ward to pull within five, 33-28.

Pittsburgh forced the Browns to punt and then drove 61 yards in 1:41, culminating with a three-yard touchdown run by RB Chris Fuamatu-Ma'afala. Randle El then completed a pass to Tuman for the two-point conversion to give the Steelers a 36-33 lead.

GAME SUMMARY							
	1	2	3	4	F		
Browns	7	10	7	9	33		
STFFL FRS	0	7	7	22	36		

TEAM	Q	TIME	PLAY	DRIVE	SCORE
CLE	1	13:44	Green 1 run (Dawson kick)	1:16	0-7
CLE	2	14:38	Northcutt 32 pass from Holcomb (Dawson kick)	1-32; 0:06	0-14
PIT	2	9:35	Randle El 66 punt return (Reed kick)	—;—	7-14
CLE	2	0:49	Dawson 31 FG	10-45; 4:24	7-17
CLE	3	12:11	Northcutt 15 pass from Holcomb (Dawson kick)	3-14; 0:49	7-24
PIT	3	3:50	Burress 6 pass from Maddox (Reed kick)	10-71; 3:45	14-24
CLE	4	14:52	Dawson 24 FG	8-64; 3:58	14-27
PIT	4	12:28	Tuman 3 pass from Maddox (Reed kick)	6-65; 2-24	21-27
CLE	4	10:17	Andre Davis 22 pass from Holcomb (pass failed)	5-61; 2:11	21-33
PIT	4	3:06	Ward 5 pass from Maddox (Reed kick)	10-77; 2:24	28-33
PIT	4	0:54	Fuamatu-Ma'afala 3 run (Randle El-Tuman pass)	6-61; 1:41	36-33

INDIVIDUAL	CT A TICTICC	TEAM OTA	PICTICC
INDIVIDUAL	51 A 1 151 IL5	TEAM STAT	1151165
RUSHING	CLE — Green 25-30, 1TD; Northcutt 1-5; Holcomb 2-3. PIT — Zereoue 13-73; Maddox 2-7; Fuamatu-Ma'afala 2-4, 1 TD; Ward 1-4; Randle El 1-3; Bettis 1- (-2).	1st Downs 3rd Downs 4th Downs Total Net Yards	Browns 21 (2-18-1) 8-17 (47%) 0-0 (0%) 447
PASSING	CLE — Holcomb 43-26-1, 429, 3 TD; Johnson 0-0-0, 0. PIT — Maddox 48-30-2, 367, 3 TD.	Plays-Avg. Rushing Yards AttAvg. Passing Yards	73-6.1 38 28-1.4 409
RECEIVING	CLE — Northcutt 6-92, 2 TD; White 5-45; Johnson 4-140; Campbell 3-31; Andre Davis 2-65, 1 TD; Morgan 2-30; Green 2-8; King 1-16; Sanders 1-2. PIT - Ward 11-104, 1 TD; Burress 6-100, 1 TD; Randle El 5-85; Mathis 3-40; Tuman 3-18, 1 TD; Fuamatu-Ma'afala 2-20.	Sacked by Opp. AttCompInt. Punts-Avg. Penalties Fumbles-Lost Time of Poss.	2-20 43-26-1 7-38.6 9-75 0-0 33:02



Pittsburgh 31 Tennessee 34 (ot)

2002 AFC DIVISIONAL PLAYOFF (1.11.2003)



NASHVILLE — The Steelers lost a hard-fought game against the Tennessee Titans in overtime, 34–31. The Titans jumped out to a 14-0 first-quarter lead, but the Steelers scored 20 straight points by early in the third quarter.

QB Tommy Maddox led Pittsburgh on an eight-play, 61-yard drive at the end of the second guarter and Reed's 39-yard field goal made the score 14-13 at the half.

On Tennessee's first play from scrimmage in the second half, Steelers NT Casey Hampton tackled George for a two-yard loss, forcing a fumble that was recovered by DE Aaron Smith. George received a concussion and did not return to the game.

Pittsburgh capitalized on the fumble when RB Amos Zereoue broke several tackles and raced 31 yards for a touchdown on the first play, which put it ahead 20-14.

Two Tennessee scores made it 28-20 before Maddox connected with Ward for a 21-yard touchdown pass in the fourth quarter to make the score 28-26. Ward tied the game with a pass to Plaxico Burress for the two-point conversion.

Reed's 40-yard field goal and a 42-yard kick by Tennessee K Joe Nedney made the score 31-31 in the fourth quarter. Nedney missed a 48-yard attempt at the end of regulation.

Tennessee got the ball in overtime and McNair completed two passes to WR Justin McCareins to put the Titans in field-goal position. Nedney missed a 31-yard attempt, but Steelers CB Dewayne Washington was flagged for running into the kicker. Nedney then converted a 26-yarder to give the Titans a 34-31 victory.

GAME SUMMARY							
	1	2	3	4	OT.	F	
STEELERS	0	13	7	11	0	31	
Titans	14	0	14	3	3	34	

TEAM	Q	TIME	PLAY	DRIVE	SCORE
TEN	1	11:01	McNair 8 run (Nedney kick)	7-52; 3:19	0-7
TEN	1	0:17	George 1 run (Nedney kick)	16-76; 9:03	0-14
PIT	2	9:29	Ward 8 pass from Maddox (Reed kick)	2-8; 9:03	7-14
PIT	2	6:47	Reed 30 FG	5-47; 1:53	10-14
PIT	2	0:00	Reed 39 FG	8-61; 1:35	13-14
PIT	3	14:37	Zereoue 31 run (Reed kick)	1-31: 0:08	20-14
TEN	3	9:37	Wycheck 7 pass from McNair (Nedney kick)	8-63; 5:00	20-21
TEN	3	4:38	Kinney 2 pass from McNair (Nedney kick)	8-58; 4:04	20-28
PIT	4	10:09	Ward 21 pass from Maddox (Ward-Burress pass)	6-65; 2:07	28-28
PIT	4	8:30	Reed 40 FG	5-35; 1:24	31-28
TEN	4	5:40	Nedney 42 FG	7-34; 2:50	31-31
TEN	OT	12:45	Nedney 26 FG	5-61; 2:15	31-34

INDIVIDUAL S	TATISTICS
RUSHING	PIT – Zereoue 14-49, 1TD; Randle El 1-11; Bettis 3-6; Ward 2-1. TEN – George 15-33, 1TD; McNair 8-29, 1 TD; Mason 2-20; Holcombe 11-17.
PASSING	PIT – Maddox 41-21-1, 266, 2TD; Randle El 1-0-0, 0. TEN – McNair 44-27-2, 338, 2TD; O'Donnell 1-0-0, 0.
RECEIVING	PIT – Ward 7-82, 2TD; Randle El 4-53, Mathis 3-40; Burress 2-62; Kreider 2-14; Zereoue 2-10; Fuamatu- Ma'afala 1-5. TEN - Wycheck 10-123, 1TD; Bennett 7-85; Mason 5-47; McCareins 2-53; Kinney 2-20; Holcombe 1-10.

	TIOTICO.	
TEAM STAT	TISTICS	
	Steelers	Titans
1st Downs	21 (4-12-5)	29 (10-18-1)
3rd Downs	4-14 (29%)	12-18 (67%)
4th Downs	0-0 (0%)	1-1 (100%)
Total Net Yards	324	430
Plays-Avg.	63-5.1	82-5.2
Rushing Yards	67	99
AttAvg.	20-3.4	36-2.8
Passing Yards	257	331
Sacked by Opp.	1-9	1-7
AttCompInt.	42-21-1	45-27-2
Punts-Avg.	6-31.8	4-28.8
Penalties	6-41	8-92
Fumbles-Lost	0-0	2-2
Time of Poss.	24:33	37:32

@SteelersPRDept

/Steelers

@@Steelers

@Steelers

Steelers 30 (3-24-3) 3-10 (30%) 0-0 (0%) 432 71-6.1 89 20-4.5 343 3-24 48-30-2 6-35.3 4-35 1-1 26:58





New York Jets 17 Pittsburgh 20 (ot)

2004 AFC DIVISIONAL PLAYOFF (JAN. 15, 2005)



PITTSBURGH — A 33-yard field goal by K Jeff Reed allowed the Steelers to pull out a thrilling, 20-17, overtime victory against the New York Jets at Heinz Field.

The Steelers nearly saw their Super Bowl dreams end twice in the fourth guarter, but Jets K Doug Brien missed field goals of 47 and 43 yards in the final 2:02, sending the game into overtime tied at 17-17.

Pittsburgh took a 3-0 lead in the first quarter on a 45-yard field goal by Reed. Steelers' SS Troy Polamalu intercepted Pennington's next pass and returned it 14 yards to the Jets 25-yard line, setting up a three-yard touchdown run by RB Jerome Bettis for a 10-0 Pittsburgh lead.

The Jets tied the game in the second quarter on a field goal (42) by Brien and a 75-yard punt return by Santana Moss.

The game remained tied until late in the third quarter when Steelers QB Ben Roethlisberger was intercepted by Jets SS Reggie Tongue, who returned the ball 86 yards for a touchdown and a 17-10 New York lead.

The Jets held the lead until Roethlisberger completed a four-yard shovel pass to WR Hines Ward, tying the game at 17–17, with six minutes left in regulation.

Brien missed a 47-yard field-goal attempt with 2:02 left in regulation, but Roethlisberger was intercepted by Jets CB David Barrett, who returned it 24 yards to the Pittsburgh 37. Brien, however, missed a 43-yard attempt at the end of regulation to send the game into overtime.

After the Jets were forced to punt on their first drive in overtime, Pittsburgh regained possession at their own 13-yard line and moved the ball 72 yards on 13 plays, to the New York 15-yard line. After a New York timeout, Reed booted his 33-yard field goal to win the game.

GAME SUMMARY								
	1	2	3	4	OT	F		
Jets	0	10	7	0	0	17		
STEEL ERS	10	0	0	7	3	20		

TEAM	Q	PLAY	DRIVE	SCORE	
PIT	1	5:18	Reed 45 FG	7-37; 3:20	3-0
PIT	1	1:58	Bettis 3 run (Reed kick)	5-25; 2:18	10-0
NYJ	2	10:33	Brien 42 FG	11-38; 6:25	10-3
NYJ	2	3:00	Moss 75 punt return (Brien kick)	;	10-10
NYJ	3	3:52	Tongue 86 interception return (Brien kick)	—;—	10-17
PIT	4	6:00	Ward 4 pass from Roethlisberger (Reed kick)	12-66; 6:41	17-17
PIT	5	3:56	Reed 33 FG	14-72; 8:19	20-17

INDIVIDUAL STATISTICS						
RUSHING	NYJ – Martin 19-77; Jordan 5-30; Pennington 2-3; Cotchery 1-0. PIT – Bettis 27-101, 1TD; Staley 11-54; Roethlisberger 4-30; Haynes 1-8.					
PASSING	NYJ – Pennington 33-21- 1, 182. PIT – Roethlisberger 30- 17-2, 181, 1 TD.					
RECEIVING	NYJ – McCareins 5-82; Moss 4-31; Martin 4-29; Sowell 3-11; Becht 2-15; Baker 2-8; Jordan 1-6. PIT - Ward 10-105, 1 TD; Burress 2-28; Mays 2-19; Bettis 1-21; Randle El 1-6; Haynes 1-2.					

TEAM STAT	FISTICS	
	Jets	Steelers
1st Downs	17 (4-11-2)	23 (10-13-0)
3rd Downs	3-12 (25%)	8-15 (53%)
4th Downs	0-0 (0%)	0-0 (0%)
Total Net Yards	275	364
Plays-Avg.	63-4.4	74-4.9
Rushing Yards	110	193
AttAvg.	27-4.1	43-4.5
Passing Yards	165	171
Sacked by Opp.	3-17	1-10
AttCompInt.	33-21-1	30-17-2
Punts-Avg.	6-38.5	5-39.6
Penalties	4-35	6-45
Fumbles-Lost	0-0	1-1
Time of Poss.	31:22	39:42



New England 41 Pittsburgh 27



AFC CHAMPIONSHIP (JAN. 23, 2005

PITTSBURGH — The Steelers dreams of advancing to the Super Bowl ended as they lost a disappointing 41-27 loss to New England in the AFC Championship Game at Heinz Field.

Three first-half Steelers' turnovers were converted into 17 New England points as the Patriots jumped out to a 24-3 lead at halftime, despite controlling the ball for only 10:19.

Steelers rookie QB Ben Roethlisberger suffered his first career loss as a starter. His first pass of the game was intercepted by New England, setting up a 48-yard Adam Vinatieri field goal.

New England capitalized on its next possession when QB Tom Brady hit WR Deion Branch for a 60-yard touchdown score.

Pittsburgh cut the lead to 10-3 on a 43-yard field goal by K Jeff Reed. The Patriots extended their lead to 17-3 on a nine-yard TD pass to WR David Givens.

The Steelers were ready to answer on their next drive, moving the ball to the New England 19. But Roethlisberger's pass was picked off by S Rodney Harrison and returned 87 yards for a touchdown.

Steelers RB Jerome Bettis scored on a five-yard touchdown run to bring Pittsburgh within 24-10 in the third. On the next drive, though, the Patriots increased the lead to 31-10 on a 25-yard touchdown run by Corey Dillon.

A 30-yard touchdown pass to WR Hines Ward and a 20-yard field goal by Jeff Reed trimmed the lead

Vinatieri's 31-yard field goal and a 23-yard touchdown pass to Branch extended the Patriots lead to 41-20. Pittsburgh scored its final touchdown on a seven-yard pass to Burress, but New England ran out the clock for the victory.

GAME SUMMARY							
	1	2	3	4	F		
Patriots	10	14	7	10	41		
STEELERS	3	0	14	10	27		

TEAM	Q	PLAY	DRIVE	SCORE	
NE	1	11:20	Vinatieri 48 FG	5-18; 2:13	0-3
NE	1	6:49	Branch 60 pass from Brady (Vinatieri kick)	1-60; 0:09	0-10
PIT	1	1:22	Reed 43 FG	5-23; 2:10	3-10
NE	2	7:08	Givens 9 pass Brady (Vinatieri kick)	5-70; 2:52	3-17
NE	2	2:14	Harrison 87 interception return	—;—	3-24
PIT	3	10:54	Bettis 5 run (Reed kick)	5-56; 2:39	10-24
NE	3	7:27	Dillon 25 run (Vinatieri kick)	7-69; 3:27	10-31
PIT	3	2:35	Ward 30 pass from Roethlisberger (Reed kick)	10-60; 4:52	17-31
PIT	4	13:29	Reed 20 FG	6-53; 2:14	20-31
NE	4	8:03	Vinatieri 31 FG	10-49; 5:26	20-34
NE	4	2:23	Branch 23 run (Vinatieri kick)	10-55; 5:06	20-41
PIT	4	0:52	Burress 7 pass from Roethlisberger (Reed kick)	6-61; 1:31	27-41

INDIVIDUAL S	STATISTICS
RUSHING	NE – Dillon 24-73, 1TD; Branch 2-37, 1TD; Faulk 3-20, 1TD; Brady 2-(-2); Givens 1-(-2). PIT – Bettis 17-64, 1TD; Roethlisberger 5-45; Haynes 5-28; Staley 10-26.
PASSING	NE – Brady 21-14-0, 207, 2TD. PIT – Roethlisberger 24-14-3, 226, 2TD.
RECEIVING	NE — Givens 5-59, 1TD; Branch 4-116, 1TD; Brown 1-11; Fauria 1-9; Patten 1-8; Dillon 1-5; Graham 1-(-1). PIT - Ward 5-109, 1 TD; Randle El 3-52; Burress 3-37; Haynes 1-14; Tuman 1-8; Rasby 1-6.

TEAM STAT	TISTICS	
	Patriots	Steelers
1st Downs	18 (7-9-2)	19 (8-11-0)
3rd Downs	5-12 (42%)	4-12 (33%)
4th Downs	1-1 (100%)	1-2 (50%)
Total Net Yards	322	388
Plays-Avg.	55-5.9	62-6.3
Rushing Yards	126	163
AttAvg.	32-3.9	37-4.4
Passing Yards	196	225
Sacked by Opp.	2-11	1-1
AttCompInt.	21-14-0	24-14-3
Punts-Avg.	4-40.3	3-43.0
Penalties	1-5	2-20
Fumbles-Lost	1-0	2-1
Time of Poss.	28:29	31:31

www.steelers.com





Pittsburgh 31 Cincinnati 17

2005 AFC WILD CARD (JAN. 8, 2006)



CINCINNATI — Pittsburgh scored 24 unanswered points to turn a 17-7 deficit into a 31-17 victory over Cincinnati in the AFC Wild Card Game at Paul Brown Stadium. The win marked the first road playoff victory for head coach Bill Cowher.

The Pittsburgh offense compiled 346 total yards led by QB Ben Roethlisberger, who tossed three touchdowns and finished with a QB rating of 148.7. RB Jerome Bettis ran for 52 yards on 10 carries (5.2 avg.) and one touchdown. WR Cedrick Wilson caught three passes for 104 yards (34.7 avg.), with one touchdown.

The Steelers defense recorded four sacks and two interceptions while holding the Bengals to just 84 yards rushing.

Cincinnati was dealt an early blow when starting QB Carson Palmer suffered a torn ACL on the first offensive play of the game. The Bengals jumped out to a 10-0 lead with a 23-yard field goal by K Shayne Graham and a 20-yard touchdown run by RB Rudi Johnson.

Pittsburgh got on the board when RB Willie Parker took a screen pass 19 yards for a touchdown, the first postseason touchdown catch by a Steelers' running back since Rocky Bleier in Super Bowl XIII (Jan. 21, 1979).

Backup QB Jon Kitna gave the Bengals another 10-point lead after he hit WR T.J. Houshmandzadeh for a seven-yard score.

Pittsburgh responded with four straight scores. Roethlisberger completed a five-yard touchdown pass to WR Hines Ward for the final score of the first half. Ward extended his streak to five consecutive postseason games with at least one touchdown and the Steelers trailed, 17-14, at halftime.

The Steelers scored on their opening drive of the second half with a five-yard touchdown run by Bettis to give Pittsburgh its first lead at 21-17. Pittsburgh extended its lead with a trick play. WR Antwaan Randle El took a direct snap and ran to his right. He stopped and threw the ball across the field to Roethlisberger, who then threw a 43-yard touchdown strike to Wilson.

James Farrior ended the next Bengals' possession by intercepting a Kitna pass. The turnover led to a 21-yard field goal by K Jeff Reed to complete the scoring. SS Troy Polamalu also intercepted a Kitna pass.

GAME SUMMARY								
	1	2	3	4	F			
STEELERS	0	14	14	3	31			
Bengals	10	7	0	0	17			

TEAM	Q	PLAY	DRIVE	SCORE	
CIN	1	6:54	Graham 23 FG	9-84; 4:25	0-3
CIN	1	1:09	Johnson 20 run (Graham kick)	7-76; 3:26	0-10
PIT	2	13:11	Parker 19 pass from Roethlisberger (Reed kick)	8-60; 2:58	7-10
CIN	2	6:13	Houshmandzadeh 7 pass from Kitna (Graham kick)	14-57; 6:58	7-17
PIT	2	3:48	Ward 5 pass from Roethlisberger (Reed kick)	6-76; 2:25	14-17
PIT	3	5:12	Bettis 5 run (Reed kick)	8-66; 4:39	21-17
PIT	3	1:13	Wilson 43 pass from Roethlisberger (Reed kick)	3-50; 1:25	28-17
PIT	4	10:29	Reed 21 FG	6-37; 2:56	31-17

INDIVIDUAL	STATISTICS
RUSHING	PIT – Bettis 10–52, 1TD; Haynes 3–46; Parker 16–38; Randle El 1–5; Roethlisberger 4–3. CIN – Johnson 13–56, 1TD; Kitna 4–25; Perry 2–3; Larson 1–0.
PASSING	PIT — Roethlisberger 19-14-0, 208, 3 TD; Bettis 1-0-0, 0; Randle 1-0-0, 0. CIN — Kitna 40-24-2, 197, 1 TD; Palmer 1-1-0, 66.
RECEIVING	PIT – Wilson 3-104, 1 TD; Parker 3-41, 1 TD; Miller 2-15; Randle El 2-15; Ward 2-10, 1 TD; Haynes 1-14; Tuman 1-9. CIN - Perry 6-11; Walter 5-73; C. Johnson 4-59; Houshmandzadeh 4-25, 1 TD; R. Johnson 2-14; Schobel 2-11; Henry 1-66; Kelly 1-4.

TEAM STAT	TISTICS	
	Steelers	Bengals
1st Downs	19 (9-8-2)	19 (4-13-2)
3rd Downs	6-11 (55%)	9-16 (56%)
4th Downs	0-0 (0%)	0-1 (0%)
Total Net Yards	346	327
Plays-Avg.	56-6.2	65-5.0
Rushing Yards	144	84
Rush AttAvg.	34-4.2	20-4.2
Passing Yards	202	243
Sacks	4-20	1-6
AttCompInt.	21-14-0	41-25-2
Punts-Avg.	3-47.0	3-43.7
Penalties	6-39	7-90
Fumbles-Lost	0-0	2-0
Time of Poss.	28:57	31:03



Pittsburgh 21 **Indianapolis 18**

2005 AFC DIVISIONAL PLAYOFF (JAN. 15, 200



INDIANAPOLIS — Pittsburgh advanced to its second straight AFC Championship Game with a dramatic 21-18 victory over the Indianapolis Colts at the RCA Dome. The win propelled the Steelers to their sixth appearance in the conference title game during Bill Cowher's 14 seasons as head coach for Pittsburgh and it also marked the first time a six seed advanced to the conference championship in league history.

Avenging an earlier-season setback to the Colts, Pittsburgh came out of the gates on fire by scoring on a 10-play, 84-yard drive to open the game that culminated with a six-yard touchdown pass from QB Ben Roethlisberger to WR Antwaan Randle El.

The Steelers upped their lead to 14-0 in the first quarter after Roethlisberger connected with rookie TE Heath Miller on a seven-vard score.

Pittsburgh's defense, which kept the high-scoring Indianapolis offense in check for most of the game, allowed just a field goal in the first half as they entered the half with a 14-3 advantage.

The Steelers stretched the lead to 21-3 with under two minutes remaining in the third guarter as RB Jerome Bettis dove in from one yard out. It was his eighth career postseason rushing touchdown and the fourth straight game with a rushing score.

Indianapolis finally posted a touchdown as Peyton Manning hit Dallas Clark for a 50-yard strike early in the fourth guarter, pulling the Colts to within 21-10.

Pittsburgh took over with eight minutes off the clock but came up empty on their next offensive drive. Indianapolis then used a three-yard rushing touchdown by Edgerrin James and a successful two-point conversion to make the game 21-18 with 4:24 remaining.

After punting the ball back to the Colts with 2:31 left in the game, Pittsburgh's defense appeared to have sealed the victory by pressuring Indianapolis to minus-16 yards while giving the ball back to its' offense on the two-yard line.

However, on the first play Bettis uncharacteristically fumbled and Nick Harper picked up the ball and darted to the Colts' 42-yard line before Roethlisberger made a shoestring tackle. Five plays later, Mike Vanderjagt's potential game-tying 46-yard field goal sailed wide right with 21 seconds remaining.

Pittsburgh posted five sacks on the day, including 2.5 by LB James Farrior. It limited the Colts to just 58 yards rushing.

Roethlisberger became the first quarterback in NFL history to reach the conference championship game in each of his first two seasons as he finished 14-of-24 for 197 yards and two touchdowns and one interception.

GAME SUMM	ARY				
	1	2	3	4	F
STEELERS	14	0	7	0	21
Colts	0	3	0	15	18

TEAM	Q	PLAY	DRIVE	SCORE	
PIT	1	9:25	Randle El 6 pass from Roethlisberger (Reed kick)	10-84; 5:35	7-0
PIT	1	3:12	Miller 7 pass from Roethlisberger (Reed kick)	7-72; 2:53	14-0
IND	2	1:20	Vanderjagt 20 FG	15-96; 9:39	14-3
PIT	3	1:26	Bettis 1 run (Reed kick)	6-30; 3:21	21-3
IND	4	14:09	Clark 50 pass from Manning (Vanderjagt kick)	6-72; 2:17	21-10
IND	4	4:24	James 3 run (Manning to Wayne pass)	6-80; 1:39	21-18

INDIVIDUAL	STATISTICS
RUSHING	PIT – Parker 17–59; Bettis 17–46, 1 TD; Haynes 2–8; Kreider 1–2; Roethlisberger 5–(–3). IND – James 13–56, 1 TD; Rhodes 1–2.
PASSING	PIT — Roethlisberger 24-14-1, 197, 2TD. IND — Manning 38-22-1, 290, 1TD.
RECEIVING	PIT – Ward 3-68; Miller 3-61, 1TD; Randle El 3-30, 1 TD; Parker 3-19; Tuman 1-19; Haynes 1-0. IND - Wayne 7-97; James 5-26; Clark 4-84, 1TD; Harrison 3-52; Fletcher 2-18; Stokley 1-13.

TEAM STAT	'ISTICS	
	Steelers	Colts
1st Downs	21 (10-8-3)	15 (4-11-0)
3rd Downs	6-14 (43%)	3-13 (23%)
4th Downs	2-2 (100%)	1-2 (50%)
Total Net Yards	295	305
Plays-Avg.	68-4.3	57-5.4
Rushing Yards	112	58
Rush AttAvg.	42-2.7	14-4.1
Passing Yards	183	247
Sacks	5-43	2-14
AttCompInt.	24-14-1	38-22-0
Punts-Avg.	5-41.6	6-45.3
Penalties	2-8	9-67
Fumbles-Lost	1-1	1-0
Time of Poss.	34:52	25:08









San Diego 24 Pittsburgh 35



PITTSBURGH — The Steelers advanced to their fourth AFC Championship Game in eight seasons as they defeated the San Diego Chargers 35-24 in an AFC Divisional contest at Heinz Field. Pittsburgh advanced to its 14th career AFC Championship Game with the win.

San Diego struck first on the opening possession of the game, covering 75 yards in only four plays, taking barely two minutes off the game clock. WR Vincent Jackson got behind Steelers' CB Ike Taylor and hauled in a 41-yard touchdown reception to give the Chargers a 7-0 lead.

Steelers' WR Santonio Holmes evened the score when he returned a punt 67 yards for a score. San Diego retook the lead, 10-7, courtesy of a 42-yard field goal by K Nate Kaeding.

RB Willie Parker gave the Steelers a 14-10 lead that they would never relinquish with 40 seconds remaining in the first half when he ran into the end zone around left end on a three-yard touchdown scamper.

The Steelers stretched that lead to 21–10 as they drove 77 yards in 13 plays, taking 7:56 off the clock with their opening possession of the third quarter. QB Ben Roethlisberger found TE Heath Miller on an eight-yard touchdown reception to cap the drive.

RB Gary Russell swelled the lead to 28-10 when he plunged across the goal-line from one-yard out in the beginning of the fourth quarter.

San Diego scored two touchdowns, a four-yard reception by WR Legedu Naanee and a 62-yard reception by RB Darren Sproles, sandwiched around a 16-yard touchdown run by Parker, his second score of the evening, to conclude the scoring in favor of the Steelers, 35-24.

Roethlisberger had a very efficient game, completing 17-of-26 passes for 181 yards with one touchdown and a passer rating of 98.4. He improved to 6-2 (.750 pct.) in the playoffs. Parker recorded his first career 100-yard rushing performance in the postseason with 146 yards on 27 attempts (5.4 avg.) with two touchdowns. WR Hines Ward had another big postseason performance with four receptions for 70 yards (17.5 avg.), including a long reception of 41 yards.

Defensively, the Steelers sacked Rivers four times, with LB LaMarr Woodley leading the charge with two sacks. LB James Harrison and DE Brett Keisel had the other two Steelers' sacks. LB Larry Foote had a third-quarter interception, the second of his postseason career.

GAME SUMM	ARY					
	1	2	3	4	F	
Chargers	7	3	0	14	24	
STEELERS	7	7	7	14	35	

TEAM	Q	TIME	PLAY	DRIVE	SCORE
SD	1	12:59	Jackson 41 pass from Rivers (Kaeding kick)	4-75; 2:01	0-7
PIT	1	7:41	Holmes 67 punt return (Reed kick)	—;—	7-7
SD	2	1:56	Kaeding 42 FG	7-20; 3:09	7-10
PIT	2	0:40	Parker 3 run (Reed kick)	7-66; 1:16	14-10
PIT	3	7:04	Miller 8 pass from Roethlisberger (Reed kick)	13-77; 7:56	21-10
PIT	4	12:52	Russell 1 run (Reed kick)	2-49; 0:49	28-10
SD	4	9:09	Naanee 4 pass from Rivers (Kaeding kick)	10-73; 3:43	28-17
PIT	4	4:11	Parker 16 run (Reed kick)	9-73; 4:58	35-17
SD	4	1:53	Sproles 62 pass from Rivers (Kaeding kick)	4-79; 0:50	35-24

INDIVIDUAL S	STATISTICS	TEAM STAT	ristics	
RUSHING	SD – Sproles 11–15; Bennett 1-0. PIT – Parker 27–146, 2 TD; Moore 3–13; Holmes 2–7; Russell 4–5, 1 TD; Davis 1–0; Leftwich 4–(–2); Clark 1–(–4).	1st Downs 3rd Downs 4th Downs Total Net Yards	Chargers 15 (1-13-1) 5-12 (42%) 0-0 (0%) 290	Steelers 22 (12-8-2) 6-14 (43%) 0-2 (0%) 342
PASSING	SD – Rivers 35-21-1, 308, 3 TD. PIT – Roethlisberger 26-17-0, 181, 1 TD; Leftwich 1-0-0, 0.	Plays-Avg. Rushing Yards Rush AttAvg.	51-5.7 15 12-1.3	70-4.9 165 42-3.9
RECEIVING	SD – Sproles 5-91, 1 TD; Gates 5-59; Chambers 4-72; Jackson 2-49, 1 TD; Hester 2-13; Manumaleuna 1-14; Bennett 1-6; Naanee 1-4, 1 TD. PIT - Bell 5-28; Smith 4-61; Putzier 4-55; Anderson 3-11; Lelie 2-68, 1 TD.	Passing Yards AttCompInt. Sacks By Punts-Avg. Penalties Fumbles-Lost Time of Poss.	275 35-21-1 1-4 6-47.2 8-104 1-1 23:30	177 27-17-0 4-33 5-43.4 7-44 0-0 36:30



Baltimore 14 Pittsburgh 23

2008 AFC CHAMPIONSHIP (JAN. 18, 2009)



PITTSBURGH — The Steelers put themselves in position to become the first NFL franchise to win six Vince Lombardi Trophies when they face the Arizona Cardinals in Super Bowl XLIII on February 1. Pittsburgh earned their second trip to the Super Bowl in four seasons by defeating the Baltimore Ravens 23-14 in the AFC Championship Game at Heinz Field.

Pittsburgh struck first following the opening kickoff, covering 50 yards in seven plays, the key play being a 45-yard pass from QB Ben Roethlisberger to WR Hines Ward. K Jeff Reed connected from 34 yards out to make it 3-0 in favor of Pittsburgh.

Reed would increase the Pittsburgh lead to 6-0 when he nailed his second field goal, this time a 42-yarder, following an interception by Steelers' CB Deshea Townsend.

The Steelers faced a third-and-nine situation from their own 36-yard line barely a minute into the second quarter when Roethlisberger and WR Santonio Holmes teamed up on a 65-yard scoring strike that put the Steelers ahead 13-0.

Baltimore got on the scoreboard with 2:40 remaining in the first half when RB Willis McGahee ran into the end zone from three yards out to cut the Pittsburgh lead to 13-7.

Reed converted his third field goal of the afternoon, a 46-yarder, with 3:38 left to play in the third quarter to increase the Steelers' lead to 16-7. McGahee's one-yard run with 9:29 to play in regulation allowed Baltimore to creep within two points of the lead, 16-14.

Steelers' S Troy Polamalu ended any thoughts Baltimore had of completing the comeback when he intercepted a QB Joe Flacco pass and took it 40 yard into the end zone to clinch a 23-14 Steelers' victory.

Roethlisberger led the Steelers offensively, completing 16-of-33 passes for 255 yards with one touchdown for a passer rating of 84.8. RB Willie Parker rushed 24 times for 47 yards (2.0 avg.). Holmes caught two passes for 70 yards (35.0 avg.) and one touchdown.

Defensively, the Steelers sacked Flacco three times, including two by LB LaMarr Woodley, his third consecutive postseason game with two-sacks, and one by DE Aaron Smith. Along with Polamalu and Townsend, S Tyrone Carter had the Steelers' other interception. S Ryan Clark forced a fumble near the end of regulation which was recovered by LB Lawrence Timmons.

GAME SUMN	MARY				
	1	2	3	4	F
Ravens	0	7	0	7	14
STEELERS	6	7	3	7	23

Q	TIME	PLAY	DRIVE	SCORE
1	11:22	Reed 34 FG	7-50; 3:38	3-0
1	6:11	Reed 42 FG	7-11; 1:19	6-0
2	13:58	Holmes 65 pass from Roethlisberger (Reed kick)	3-66; 1:37	13-0
2	2:40	McGahee 3 run (Stover kick)	3-17; 0:57	13-7
3	3:38	Reed 46 FG	11-51; 5:29	16-7
4	9:29	McGahee 1 run (Stover kick)	6-58; 3:09	16-14
4	4:24	Polamalu 40 interception return (Reed kick)	—;—	23-14
	1 2 2 3	1 11:22 1 6:11 2 13:58 2 2:40 3 3:38 4 9:29	1 11:22 Reed 34 FG 1 6:11 Reed 42 FG 2 13:58 Holmes 65 pass from Roethlisberger (Reed kick) 2 2:40 McGahee 3 run (Stover kick) 3 3:38 Reed 46 FG 4 9:29 McGahee 1 run (Stover kick)	1 11:22 Reed 34 FG 7-50; 3:38 1 6:11 Reed 42 FG 7-11; 1:19 2 13:58 Holmes 65 pass from Roethlisberger (Reed kick) 3-66; 1:37 2 2:40 McGahee 3 run (Stover kick) 3-17; 0:57 3 3:38 Reed 46 FG 11-51; 5:29 4 9:29 McGahee 1 run (Stover kick) 6-58; 3:09

INDIVIDUAL S	STATISTICS
RUSHING	BAL — McGahee 20-60, 2 TD; Clayton 1-16; McClain 1-3; Rice 1-2; Flacco 2-(-8). PIT — Parker 24-47; Moore 1-6; Washington 1-1; Roethlisberger 2-(-2).
PASSING	BAL – Flacco 30-13-3, 141. PIT – Roethlisberger 33-16-0, 255, 1 TD.
RECEIVING	BAL – Rice 3-43; Mason 3-41; Heap 3-26; Clayton 2-18; McGahee 2-13. PIT - Miller 3-62; Ward 3-55; Washington 3-21; Holmes 2-70, 1TD; Sweed 2-20; Davis 1-20; Moore 1-9; Parker 1-(-2).

TEAM STAT	'ISTICS	
	Ravens	Steelers
1st Downs	13 (5-6-2)	11 (1-9-1)
3rd Downs	3-13 (23%)	7-18 (39%)
4th Downs	0-1 (0%)	0-0 (0%)
Total Net Yards	198	275
Plays-Avg.	58-3.4	65-4.2
Rushing Yards	73	52
Rush AttAvg.	25-2.9	28-1.9
Passing Yards	125	223
AttCompInt.	30-13-3	33-16-0
Sacks By	4-32	3-16
Punts-Avg.	7-40.9	7-37.7
Penalties	6-53	6-67
Fumbles-Lost	3-1	2-1
Time of Poss.	26:51	33:09







Baltimore 24 Pittsburgh 31

2010 AFC DIVISIONAL PLAYOFF (JAN. 15, 2011)



PITTSBURGH — Down 14 points at halftime, the Steelers rallied to score 24 second-half points to beat the Baltimore Ravens in the AFC Divisional Playoff Game. With the victory, Pittsburgh improved to 3-0 all-time against the Ravens in the postseason. The Steelers advanced to their 15th AFC Championship game since 1970 and for the fifth time since 2001.

The Steelers got off to a hot start as RB Rashard Mendenhall scored from one-yard out on the Steelers' first drive of the game. It was Mendenhall's first career postseason rushing touchdown. The Ravens responded with a 10-play drive that was capped off with a 14-yard touchdown run by RB Ray Rice.

The Ravens went up 14-7 when DE Cory Redding returned QB Ben Roethlisberger's fumble 13 yards for a touchdown. And following another Steelers' turnover, QB Joe Flacco found TE Todd Heap for a four-yard touchdown and a 21-7 Ravens' lead at halftime.

Early in the third quarter the Steelers defense took over the game, forcing turnovers on three consecutive Ravens' possessions. After a fumble by Rice, Roethlisberger found TE Heath Miller for a nine-yard score to cut the lead 21–14. S Ryan Clark then posted his first career postseason interception, picking off Flacco to set the Steelers up in Ravens' territory. Roethlisberger then found WR Hines Ward for an eight-yard touchdown and the game was tied 21–21. Roethlisberger finished the game with 226 yards passing with two touchdowns and no interceptions.

Another Ravens fumble led to K Shaun Suisham's 35-yard field goal, which gave the Steelers a 24-21 lead. But the Ravens tied the game on K Billy Cundiff's 24-yard field goal late in the fourth guarter. The Steelers took over with less than four minutes left in the game, and they faced a third-and-19 from their own 38-yard line. Roethlisberger found rookie WR Antonio Brown streaking down the sideline for a 58yard completion to set up Mendenhall's game-winning one-yard touchdown run, his second of the game.

The Steelers defense limited the Ravens to just 126 yards, the second-lowest total in team postseason history. The defense had five sacks, including three by LB James Harrison, forced three turnovers and held the Ravens to just 28 yards in the second half.

GAME SUMN	MARY				
	1	2	3	4	F
Ravens	14	7	0	3	24
STFFL FRS	7	0	14	10	31

TEAM	Q	TIME	PLAY	DRIVE	SCORE
PIT	1	6:18	Mendenhall 1 run (Suisham kick)	10-80; 6:04	7-0
BAL	1	1:20	Rice 14 run (Cundiff kick)	10-69: 4:58	7-7
BAL	1	0:53	Redding 13 fumble return (Cundiff kick)	—;—	7-14
BAL	2	5:43	Heap 4 pass from Flacco (Cundiff kick)	6-16; 3:02	7-21
PIT	3	9:11	Miller 9 pass from Roethlisberger (Suisham kick)	2-23; 0:53	14-21
PIT	3	1:21	Ward 8 pass from Roethlisberger (Suisham kick)	4-25; 2:17	21-21
PIT	4	12:15	Suisham 35 FG	8-6; 3:49	24-21
BAL	4	3:54	Cundiff 24 FG	5-23; 2:01	24-24
PIT	4	1:33	Mendenhall 2 run (Suisham kick)	11-65; 2:21	31-24

INDIVIDUAL S	TATISTICS
RUSHING	BAL – Rice 12-32, 1 TD; McGahee 4-4; Flacco 2-(-1). PIT – Mendenhall 20-46, 2TD; Moore 2-12; Roethlisberger 6-11; Redman 1-4; Wallce 2-(-2).
PASSING	BAL – Flacco 30-16-1, 125, 1TD. PIT – Roethlisberger 32-19- 0, 226, 2TD.
RECEIVING	BAL – Rice 7-32; Heap 3-43, 1 TD; Houshmandzadeh 3-38; McGahee 2-14; Boldin 1-(-2). PIT - Miller 5-39, 1 TD; Sanders 4-54; Brown 3-75; Ward 3-25, 1 TD; Wallace 3-20; Mendenhall 1-13.

TEAM STAT	TEAM STATISTICS							
	Ravens	Steelers						
1st Downs	12 (2-8-2)	21 (7-11-3)						
3rd Downs	5-12 (42%)	7-14 (50%)						
4th Downs	0-1 (0%)	1-1 (100%)						
Total Net Yards	126	263						
Plays-Avg.	53-2.4	69-3.8						
Rushing Yards	35	71						
Rush AttAvg.	18-1.9	31-2.3						
Passing Yards	91	192						
AttCompInt.	30-16-1	32-19-0						
Sacks By	6-34	5-34						
Punts-Avg.	4-53.8	4-48.5						
Penalties	6-74	9-93						
Fumbles-Lost	2-2	2-2						
Time of Poss.	25:32	34:28						



New York Jets 19 Pittsburgh 24

2010 AFC CHAMPIONSHIP (JAN. 23, 2011)



PITTSBURGH — The Pittsburgh Steelers advanced to their eighth Super Bowl with a 24–19 victory over the New York Jets in the AFC Championship at Heinz Field. The eight trips to the Super Bowl are tied for the most in NFL history with the Dallas Cowboys, and the Steelers' eight wins in an AFC Championship Game are the most in conference history.

The Steelers grabbed a 7-0 lead on the opening drive of the game as RB Rashard Mendenhall capped off the 15-play drive with a one-yard rushing touchdown. Mendenhall finished with a game-high 121 yards rushing, which is the sixth-most in team postseason history.

K Shaun Suisham added to the Steelers' lead with his 20-yard field goal in the second quarter to make it 10-0, and with two minutes left in the half, QB Ben Roethlisberger scored on a two-yard touchdown run to give the Steelers a 17-0 lead. It was Roethlisberger's third career postseason rushing touchdown.

On the Jets' ensuing drive, CB lke Taylor posted a sack and forced fumble, both career firsts in the postseason, and CB William Gay returned the fumble 19 yards to make it 24-0. It was Gay's first career postseason touchdown and the first defensive touchdown for Pittsburgh in the postseason since LB James Harrison's 100-yard interception return for touchdown in Super Bowl XLIII.

The Jets got on the board just prior to halftime when K Nick Folk connected from 42 yards out to trim the lead to 24-3. On the Jets' first drive of the second half, QB Mark Sanchez found WR Santonio Holmes for a 45-yard touchdown pass to cut the lead to 24-10. Following a goal-line stand by the Steelers' defense, Roethlisberger fumbled the first snap and was tackled in the end zone for a safety.

On the Jets' next drive, Sanchez found WR Jericho Cotchery for a four-yard touchdown to make it 24-19 with three minutes left in the game. The Steelers converted on two key third-downs on their ensuing drive, including the game-winning first down reception by WR Antonio Brown to seal their second AFC Championship in the last three seasons.

Pittsburgh improved to 5-1 in the postseason under Head Coach Mike Tomlin with the victory. Tomlin joined Hall of Famer Joe Gibbs as the only head coaches to reach two Super Bowls in their first four seasons as a head coach.

Rookie LB LaMarr Woodley posted a team-high two sacks as the Steelers held Jacksonville to just 239 yards of total offense.

GAME SUMM	GAME SUMMARY								
	1	2	3	4	F				
Jets	0	3	7	9	19				
STEELERS	7	17	0	0	24				

Q	TIME	PLAY	DRIVE	SCORE
1	5:54	Mendenhall 1 run (Suisham kick)	15-66; 9:06	7-0
2	6:51	Suisham 20 FG	8-60; 3:41	10-0
2	2:00	Roethlisberger 2 run (Suisham kick)	7-66; 3:57	17-0
2	1:13	Gay 19 fumble return (Suisham kick)	—;—	24-0
2	0:09	Folk 42 FG	7-44; 1:04	24-3
3	12:13	Holmes 45 pass from Sanchez (Folk kick)	5-90; 2:47	24-10
4	7:38	Safety (Roethlisberger tackled in end zone)	—;—	24-12
4	3:06	Cotchery 4 pass from Sanchez (Folk kick)	10-58; 4:32	24-19
	1 2 2 2 2 2 3 4	1 5:54 2 6:51 2 2:00 2 1:13 2 0:09 3 12:13 4 7:38	1 5:54 Mendenhall 1 run (Suisham kick) 2 6:51 Suisham 20 FG 2 2:00 Roethlisberger 2 run (Suisham kick) 2 1:13 Gay 19 fumble return (Suisham kick) 2 0:09 Folk 42 FG 3 12:13 Holmes 45 pass from Sanchez (Folk kick) 4 7:38 Safety (Roethlisberger tackled in end zone)	1 5:54 Mendenhall 1 run (Suisham kick) 15-66; 9:06 2 6:51 Suisham 20 FG 8-60; 3:41 2 2:00 Roethlisberger 2 run (Suisham kick) 7-66; 3:57 2 1:13 Gay 19 fumble return (Suisham kick) —; — 2 0:09 Folk 42 FG 7-44; 1:04 3 12:13 Holmes 45 pass from Sanchez (Folk kick) 5-90; 2:47 4 7:38 Safety (Roethlisberger tackled in end zone) —; —

INDIVIDUAL	STATISTICS	TEAM STA	TISTICS .	
RUSHING	NYJ — Greene 9-52; Tomlinson 9-16; Sanchez 3-6; Cotchery 1-(-4). PIT — Mendenhall 27-121, 1TD; Redman 4-27; Roethlisberger 11-21, 1TD; Moore 1-(-3).	1st Downs 3rd Downs 4th Downs Total Net Yards	Jets 17 (2-12-3) 5-14 (36%) 2-3 (67%) 289	Steelers 23 (10-9-4) 6-11 (55%) 0-1 (0%) 287
PASSING	NYJ – Sanchez 33–20-0, 233, 2 TD. PIT – Roethlisberger 19-10-2, 133.	Plays-Avg. Rushing Yards Rush AttAvg. Passing Yards	57-5.1 70 22-3.2 219	64-4.5 166 43-3.9 121
RECEIVING	NYJ – Keller 8-64; Cotchery 5-33, 1 TD; Edwards 3-50; Holmes 2-61, 1 TD; Smith 2-25. PIT - Miller 2-38; Mendenhall 2-32; Ward 2-14; Sanders 1-20; Brown 1-14; Moore 1-9; Wallace 1-6.	AttCompInt. Sacks By Punts-Avg. Penalties Fumbles-Lost Time of Poss.	33-20-0 2-12 4-36.5 6-50 2-1 25:19	19-10-2 2-14 1-38.0 4-25 3-0 34:41









Pittsburgh 23 Denver 29 (ot)

2011 AFC WILD CARD (JAN. 8, 2012)



DENVER — QB Tim Tebow and WR Demaryius Thomas connected on an 80-yard touchdown on the first play in overtime to beat the Pittsburgh Steelers 29-23 in the AFC Wild Card Game. It was the fasted ending in NFL history for any overtime game.

The Steelers got off to a fast start, moving the football into Denver territory on their first two possessions. But they had to settle for two field goals. K Shaun Suisham connected on a 45-yarder to give the Steelers a 3-0 lead, and with less than a minute remaining in the first quarter, Suisham connected on a 38-yard field goal to put the Steelers up 6-0.

But the Broncos would score 20 unanswered points. Tebow found WR Eddie Royal for a 30-yard touchdown to give the Broncos a 7-6 lead. Tebow then scored on an eight-yard run less than three minutes later to give the Broncos a 14-6 lead. K Matt Prater connected on two field goals of 20 and 28 yards before halftime to give the Broncos a 20-6 lead going into the break.

The Steelers though would mount a comeback. WR Mike Wallace scored on a one-yard run midway through the third quarter to cut the lead 20-13. Prater added a 35-yard field goal to give the Broncos a 23-13 lead but the Steelers answered with another Suisham field goal.

Trailing 23–16, the Steelers defense forced RB Willis McGahee to fumble, giving QB Ben Roethlisberger a short field. Roethlisberger found WR Jerricho Cotchery for a 31-yard touchdown to tie the game 23-23.

The Steelers had a chance to win the game in regulation, but Roethlisberger was sacked on two of the team's final three plays, forcing overtime. After Suisham's kickoff sailed through the uprights, the Broncos took over at their own 20-yard line. Tebow threw the touchdown to Thomas on the very next play.

Despite the loss, the Steelers held each Bronco running back to less than 100 yards rushing. The Steelers have not allowed a single running back to rush for more than 100 yards in 18-consecutive postseason games, the longest current streak in the NFL.

Roethlisberger became just the second player in team history to throw for more than 3,000 yards in the postseason.

GAME SUMMARY									
	1	2	3	4	OT.	F			
STEELERS	6	0	7	10	0	23			
Broncos	0	20	0	3	6	29			

TEAM	Q	TIME	PLAY	DRIVE	SCORE
PIT	1	11:14	Suisham 45 yd. FG	8-53; 3:46	3-0
PIT	1	0:23	Suisham 38 yd. FG	12-47; 5:50	6-0
DEN	2	13:24	Royal 30 yd. pass from Tebow (Prater kick)	5-80; 1:59	6-7
DEN	2	10:36	Tebow 8 yd. run (Prater kick)	4-73; 2:18	6-14
DEN	2	7:30	Prater 20 yd. FG	4-16; 1:44	6-17
DEN	2	1:05	Prater 28 yd. FG	8-59; 4:04	6-20
PIT	3	4:29	Wallace 1 yd. run (Suisham kick)	11-87; 5:56	13-20
DEN	4	13:10	Prater 35 yd. FG	12-63; 6:19	13-23
PIT	4	9:59	Suisham 37 yd. FG	7-61; 3:11	16-23
PIT	4	3:48	Cotchery 31 yd. pass from Roethlisberger (Suish	am kick)7-55; 3:47	23-23
DEN	5	14:49	Thomas 80 yd. pass from Tebow	1-80; 0:11	23-29

INDIVIDUAL	STATISTICS	TEAM STA
RUSHING	PIT — Redman 17–121; Brown 1–18; Roethlisberger 3–15; Clay 1–1; Wallace 1–1, 1 TD. DEN — McGahee 19–61; Tebow 10–50, 1 TD; Ball 4–11; Decker 1–9.	1st Downs 3rd Downs 4th Downs Total Net Yards
PASSING	PIT — Roethlisberger 40-22-1, 289, 1TD. DEN — Tebow 21-10-0, 316, 2 TD.	Plays-Avg. Rushing Yards Rush AttAvg. Passing Yards
RECEIVING	PIT — Sanders 6-81; Brown 5-70; Miller 5-60; Wallace 3-26; Redman 2-21; Cotchery 1-31, 1 TD. DEN - Thomas 4-204; 1 TD; Royal 3-49, 1 TD; Fells 2-57; Ball 1-6.	Sacks AttCompInt. Punts-Avg. Penalties Fumbles-Lost

TEAM STAT	ISTICS	
	Steelers	Broncos
1st Downs	21 (9-11-1)	18 (6-9-3)
3rd Downs	7-16 (44%)	3-10 (30%)
4th Downs	0-1 (0%)	0-0 (0%)
Total Net Yards	400	447
Plays-Avg.	68-5.9	55-8.1
Rushing Yards	156	131
Rush AttAvg.	23-6.8	34-3.9
Passing Yards	289	316
Sacks	0-0	5-45
AttCompInt.	40-22-1	21-10-0
Punts-Avg.	4-46.0	4-41.0
Penalties	6-61	5-30
Fumbles-Lost	2-0	2-1
Time of Poss.	31:06	29:05



Baltimore 30 Pittsburgh 17

2014 AFC WILD CARD (JAN. 3, 2015)



PITTSBURGH — QB Joe Flacco's 21-yard touchdown pass to TE Crockett Gillmore midway through the fourth quarter sealed the victory for Baltimore in the AFC Wild Card Game at Heinz Field.

Pittsburgh moved the ball well in the first half but only managed to come away with three field goals by K Shaun Suisham (45, 22 and 47). Baltimore RB Bernard Pierce scored on a five-yard run and K Justin Tucker connected on a 28-yard field goal to give Baltimore its 10 points of the first half, and the Ravens led 10-9 at the break.

Tucker connected from 45 yards early in the third quarter to put Baltimore up 13–9. Flacco threw an 11-yard touchdown pass to WR Torrey Smith midway through the third quarter to give the Ravens a 20-9 advantage.

The Steelers got a splash play from their defense early in the fourth quarter when rookie DE Stephon Tuitt recovered a Ravens' fumble. QB Ben Roethlisberger then connected with WR Antonio Brown for a 44-yard gain and rookie WR Martavis Bryant for a six-yard touchdown to cut the lead to 20-15.

Baltimore responded with a 52-yard field goal by Tucker to increase the Ravens' lead to 23-15. On the Steelers' ensuing drive, Roethlisberger was picked off by LB Terrell Suggs. On Baltimore's next play, Flacco hit Gillmore for the game-deciding touchdown.

The Steelers tried to rally but Roethlisberger was picked off in the end zone. A blocked punt for a safety by S Shamarko Thomas cut the Ravens' lead to 30–17.

Trailing by 13, Pittsburgh took over with less than two minutes remaining. TE Heath Miller fumbled and the Ravens secured the football and took over at the Pittsburgh 38-yard line. Baltimore then went into its victory formation.

RB Le'Veon Bell, the team's MVP, wasn't able to suit up due to a knee injury.

GAME SUMN	MARY				
	1	2	3	4	F
Ravens	0	10	10	10	30
STEELERS	3	6	0	8	17

TEAM	Q	TIME	PLAY	DRIVE	SCORE
PIT	1	1:29	Suisham 45 yd. FG	9-33; 5:36	3-0
BAL	2	12:28	Pierce 5 yd. run (Tucker kick)	8-80; 4:01	3-7
PIT	2	5:40	Suisham 22 yd. FG	12-82; 6:48	6-7
BAL	2	2:41	Tucker 28 yd. FG	10-70; 2:59	6-10
PIT	2	0:37	Suisham 47 yd. FG	9-53; 2:04	9-10
BAL	3	10:06	Tucker 45 yd. FG	9-57; 4:54	9-13
BAL	3	4:13	T. Smith 11 yd. pass from Flacco (Tucker kick)	6-69; 3:25	9-20
PIT	4	11:01	Bryant 6 yd. pass from Roethlisberger (Pass failed)	2-45; 0:50	15-20
BAL	4	8:47	Tucker 52 yd. FG	7-29; 2:14	15-23
BAL	4	7:56	Gilmore 21 yd. pass from Flacco (Tucker kick)	1-21; 0:07	15-30
PIT	4	1:56	Punt block by S. Thomas out of end zone for safety		17-30

INDIVIDUAL S	STATISTICS	TEAM STA	TISTICS	
RUSHING	BAL – Forsett 16-40; Flacco 8-8; Pierce 1-5, 1 TD. PIT – Harris 9-25; Tate 5-19; Roethlisberger 2-16; Bryant 1-6; Johnson 1-3; Archer 1-(-1).	1st Downs 3rd Downs 4th Downs Total Net Yards	Ravens 19 4-11 (36%) 1-1 (100%) 299	Steelers 22 5-16 (31%) 2-3 (67%) 387
PASSING	BAL – Flacco 29-18-0, 259, 2 TD. PIT – Roethlisberger 45- 31-2, 334, 1 TD; Gradkowski 3-2-0, 22.	Plays-Avg. Rushing Yards Rush AttAvg. Passing Yards AttCompInt.	55-5.4 53 25-2.1 246 29-18-0	72-5.4 68 19-3.6 319 348-33-2
RECEIVING	BAL – Smith Sr. 5-101; Daniels 4-70; T. Smith 2-28, 1TD; Juszczyk 2-16; Gilmore 1-21, 1TD; Brown 1-9; Forsett 1-7; Aiken 1-4; Jones 1-3. PIT - Brown 9-117; Miller 6-76; Wheaton 5-66; Bryant 5-61, 1TD; Archer 3-15; Tate 2-9; Harris 2-6; Heyward-Bey 1-6.	Sacks By Punts-Avg. Penalties Fumbles-Lost Time of Poss.	5-37 2-24.5 2-14 2-1 23:43	1-13 3-38.3 8-114 2-1 35:17







Pittsburgh 18 Cincinnati 16

2015 AFC WILD CARD (JAN. 9, 2016)



CINCINNATI — K Chris Boswell connected on a game-winning 35-yard field goal with 14 seconds remaining in the game to beat the Bengals, 18-16, in the AFC Wild Card Game at Paul Brown Stadium.

Pittsburgh led 15–0 after three quarters, thanks to three Boswell field goals and a 10-yard touchdown pass from QB Ben Roethlisberger to WR Martavis Bryant.

The Steelers defense also forced three turnovers (one interception and two fumbles) in the first three quarters to help give Pittsburgh the 15-point advantage.

On the final play of the third quarter, Roethlisberger injured his shoulder, and he was taken to the locker room to be evaluated. On Cincinnati's ensuing possession, RB Jeremy Hill scored on a one-yard run to cut the lead to 15-7.

After a Steelers' punt, the Bengals marched into Steelers' territory where K Mike Nugent made a 36-yard field goal to cut Pittsburgh's lead to 15-10.

Shortly after the two-minute warning, Cincinnati took a 16-15 lead when QB AJ McCarron threw a 25-yard touchdown pass to WR A.J. Green. On Pittsburgh's ensuing drive, QB Landry Jones, filling in for Roethlisberger, was picked off by LB Vontaze Burfict.

LB Ryan Shazier though would force a fumble on Hill, which was recovered by CB Ross Cockrell, giving the Steelers one more chance. Roethlisberger came back into the game and led the team on a nine-play, 74-yard drive that was capped off by Boswell's game-winning 35-yarder.

GAME SUMMARY							
	1	2	3	4	F		
STEELERS	0	6	9	3	18		
Bengals	0	0	0	16	16		

TEAM	Q	TIME	PLAY	DRIVE	SCORE
PIT	2	2:27	Boswell 39 yd. FG	6-20; 2:30	3-0
PIT	2	0:33	Boswell 30 yd. FG	9-63; 1:16	6-0
PIT	3	10:09	Boswell 34 yd. FG	5-47; 2:04	9-0
PIT	3	5:02	Bryant 10 yd. pass from Roethlisberger (Pass failed)	6-82; 3:29	15-0
CIN	4	13:57	Hill 1 yd. run (Nugent kick)	3-46; 0:50	15-7
CIN	4	5:12	Nugent 36 yd. FG	13-70; 5:59	15-10
CIN	4	1:50	Green 25 yd. pass from McCarron (Run failed)	7-45; 1:38	15-16
CIN	4	0:14	Boswell 35 yd. FG	9-74; 1:09	18-16

INDIVIDUAL STATISTICS			
RUSHING	PIT – Todman 11-65; Toussaint 17-58; Bryant 1-44. CIN – Hill 12-50, 1TD; Bernard 6-28; McCarron 5-9; Burkhead 1-4.		
PASSING	PIT – Roethlisberger 31-18- 0, 229, 1TD; Jones 5-2-1, 11. CIN – McCarron 41-23-1, 212, 1TD.		
RECEIVING	PIT – Brown 7-119; Bryant 5-29, 1TD; Toussaint 4-60; Wheaton 2-23; Miller 2-9. CIN - Green 5-71, 1TD; Eifert 5-58; Jones 4-32; Hill 3-27; Sanu 3-17; Bernard 2-2; Burkhead 1-5.		

TEAM STATISTICS								
	Steelers	Bengals						
1st Downs	21	19						
3rd Downs	2-13 (15%)	5-15 (33%)						
4th Downs	1-1 (100%)	1-1 (100%)						
Total Net Yards	369	279						
Plays-Avg.	69-5.3	68-4.1						
Rushing Yards	167	91						
Rush AttAvg.	29-5.8	24-3.8						
Passing Yards	202	188						
AttCompInt.	36-20-1	41-23-1						
Sacks By	3-24	4-38						
Punts-Avg.	7-41.9	6-42.5						
Penalties	10-142	8-79						
Fumbles-Lost	2-1	5-3						
Time of Poss.	30:37	29:23						



Pittsburgh 16 **Denver 23**

2015 AFC DIVISIONAL PLAYOFF (JAN. 17, 20)



DENVER — The Broncos beat the Steelers 23-16 in the 2015 AFC Divisional Playoff at Sports Authority Field at Mile High.

Denver K Brandon McManus connected on two first quarter field goals to give the Broncos an early 6-0 lead. Pittsburgh took a 7-6 lead late in the first quarter on RB Fitzgerald Toussaint's one-yard touchdown run.

K Chris Boswell made a 43-yard field goal early in the second quarter to extend the Steelers' lead to 10-6. McManus' 51-yard field goal as time expired in the first half cut Pittsburgh's lead to 10-9 at the break.

Teams exchanged field goals in the third quarter, and the Steelers led 13-12 heading into the final period. Pittsburgh traveled to Denver's 34-yard line early in the fourth quarter, but CB Bradley Roby forced a fumble on Toussaint that was recovered by DE DeMarcus Ware.

QB Peyton Manning then led Denver on a 13-play drive that was capped off by RB C.J. Anderson's one-yard run. After a successful two-point conversion, Denver led 20-13.

The Broncos held the Steelers on fourth down. McManus made a 45-yard field goal to extend Denver's lead to 23-13. Boswell made a 47-yard field goal with 19 seconds remaining in the game to cut the lead to 23-16 but Pittsburgh's onside kick attempt was recovered by Denver, ending the game.

GAME SUMMARY						
	1	2	3	4	F	
STEELERS	7	3	3	3	16	
Broncos	6	3	3	11	23	

TEAM	Q	TIME	PLAY	DRIVE	SCORE
DEN	1	11:21	McManus 28 yd. FG	5-20; 1:57	0-3
DEN	1	3:40	McManus 41 yd. FG	4-8; 1:26	0-6
PIT	1	1:22	Toussaint 1 yd. run (Boswell kick)	5-80; 2:18	7-6
PIT	2	10:19	Boswell 43 yd. FG	7-60; 3:53	10-6
DEN	2	0:00	McManus 51 yd. FG	11-62; 3:14	10-9
PIT	3	9:32	Boswell 28 yd. FG	8-69; 2:19	13-9
DEN	3	2:45	McManus 41 yd. FG	7-30; 3:08	13-12
DEN	4	3:00	Anderson 1 yd. run (Pass to Thomas)	13-65; 6:52	13-20
DEN	4	0:53	McManus 45 yd. FG	4-3; 0:56	13-23
PIT	4	0:19	Boswell 47 yd. FG	4-51; 0:34	16-23

INDIVIDUAL	STATISTICS
RUSHING	PIT — Bryant 2-40; Toussaint 12-39, 1 TD; Todman 5-6. DEN — Anderson 15-72, 1 TD; Hillman 16-38; Manning 2-(-1).
PASSING	PIT — Roethlisberger 37-24-0, 339. DEN — Manning 37-21-0, 222.
RECEIVING	PIT – Bryant 9-154; Wheaton 5-30; Toussaint 3-2; Heyward-Bey 2-64; Coates 2-61; James 1-22; Miller 1-5; Spaeth 1-1. DEN - Sanders 5-85; Thomas 4-40; Fowler 2-35; Latimer 2-18; Green 2-14; Anderson 2-11; Daniels 2-10; Norwood 1-10; Caldwell 1-(-1).

TEAM STATISTICS						
	Steelers	Broncos				
1st Downs	16	19				
3rd Downs	2-12 (17%)	3-15 (20%)				
4th Downs	0-2 (0%)	0-1 (0%)				
Total Net Yards	396	324				
Plays-Avg.	59-6.7	71-4.6				
Rushing Yards	85	109				
Rush AttAvg.	19-4.5	33-3.3				
Passing Yards	311	215				
AttCompInt.	37-24-0	37-21-0				
Sacks By	1-7	3-28				
Punts-Avg.	6-39.7	6-47.0				
Penalties	5-38	4-49				
Fumbles-Lost	2-1	1-0				
Time of Poss.	28:27	31:33				

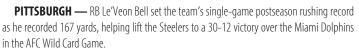
www.steelers.com





Miami 12 Pittsburgh 30

2016 AFC WILD CARD (JAN. 8, 2017)



Pittsburgh raced to an early lead thanks to two touchdown passes from QB Ben Roethlisberger to WR Antonio Brown. The two connected on a 50-yard score and then on a 62-yard score to give the Steelers a 14-0 lead midway through the first quarter. K Dustin Franks got the Dolphins on the board late in the first quarter.

Early in the second quarter, Bell scored on a one-yard run to give Pittsburgh a 20-3 lead. Franks made a 47-yard field goal late in the second guarter, and the Steelers led 20-6 at the break.

The Steelers scored 10 points in the third quarter to seal the victory. K Chris Boswell made a 34-yard field goal, and Bell scored his second rushing touchdown of the game to make it 30-6. Miami got a late touchdown on QB Mat Moore's four-yard touchdown to RB Damien Williams.

Pittsburgh's defense forced three turnovers and recorded 5.0 sacks, which are tied for the most sacks in team history in a single game since sacks became an official statistic in 1982.

GAME SUMMARY							
	1	2	3	4	F		
Dolphins	3	3	0	6	12		
STEELERS	14	6	10	0	30		

TEAM	Q	TIME	PLAY	DRIVE	SCORE
PIT	1	12:15	Brown 50 yd. pass from Roethlisberger (Boswell	kick) 5-85; 2:45	7-0
PIT	1	6:50	Brown 62 yd. pass from Roethlisberger (Boswell	kick) 6-90; 3:10	14-0
MIA	1	3:06	Franks 38 yd. FG	7-39; 3:44	14-3
PIT	2	12:39	Bell 1 yd. run (Missed PAT)	10-83; 5:27	20-3
MIA	2	4:52	Franks 47 yd. FG	12-39; 7:47	20-6
PIT	3	6:32	Boswell 34 yd. FG	8-43; 4:16	23-6
PIT	3	2:05	Bell 8 yd. run (Boswell kick)	7-25; 4:18	30-6
MIA	4	5:57	Williams 4 yd. pass from Moore (Pass failed)	9-70; 4:20	30-12

INDIVIDUAL STATISTICS				
RUSHING	MIA – Ajayi 16-33; Williams 3-14; Thomas 1-3; Moore 1-2. PIT – Bell 29-167, 2 TD; Roethlisberger 4-10; D. Williams 2-2.			
PASSING	MIA – Moore 36-29-1, 289, 1 TD. PIT – Roethlisberger 18-13- 2, 197, 2 TD.			
RECEIVING	MIA – Landry 11–102; Stills 5–82; Sims 5–34; Parker 4–55; Ajayi 3–12; Williams 1–4, 1 TD. PIT – Brown 5–124, 2TD; Ayers 2–21; Bell 2–7; Rogers 1–19; Heyward-Bey 1–10; Hamilton 1–10; James 1–6.			

TEAM STATISTICS							
	Dolphins	Steelers					
1st Downs	18 (1-16-1)	19 (9-7-3)					
3rd Downs	6-14 (43%)	4-9 (44%)					
4th Downs	2-4 (50%)	0-0 (0%)					
Total Net Yards	305	367					
Plays-Avg.	62-4.9	54-6.8					
Rushing Yards	52	179					
Rush AttAvg.	21-2.5	35-5.1					
Net Passing	253	188					
AttCompInt.	36-29-1	18-13-2					
Sacks By	1-9	5-36					
Punts-Avg.	2-51.0	2-39.5					
Penalties	6-64	6-60					
Fumbles-Lost	3-2	0-0					
Time of Poss.	32:02	27:58					



Pittsburgh 18 **Kansas City 16**

2016 AFC DIVISIONAL PLAYOFF (JAN. 15, 2017)



KANSAS CITY — K Chris Boswell made an NFL single-game postseason record six field goals, and RB Le'Veon Bell set the team's single postseason game rushing record, recording 170 yards, as they helped lift the Steelers to an 18-16 victory over the Kansas City Chiefs at Arrowhead Stadium.

Boswell's 22-yard field goal gave Pittsburgh the early 3-0 lead. Kansas City took its only lead of the game on QB Alex Smith's five yard touchdown pass to WR Albert Wilson.

Boswell made three field goals, 38 yards, 36 yards and 45 yards, to give Pittsburgh a 12-7 lead at halftime. Boswell's 43-yard field goal early in the third guarter increased Pittsburgh's lead to 15-7.

K Cairo Santos connected on a 43-yard field goal late in the third guarter to cut the Steelers' lead to 15-10. Boswell's final field goal of the game gave the Steelers an eight-point advantage, 18–10, early in the fourth quarter.

With less than three minutes remaining in the game, Chiefs' RB Spencer Ware scored on a one-yard run. Pittsburgh's defense stopped the Chiefs' two point try.

QB Ben Roethlisberger's first-down completion to WR Antonio Brown after the two-minute warning, sealed the victory for Pittsburgh.

GAME SUMMARY									
	1	2	3	4	F				
STEELERS	6	6	3	3	18				
Kansas City	7	0	3	6	16				

TEAM	Q	TIME	PLAY	DRIVE	SCORE
PIT	1	9:38	Boswell 22 yd. FG	11-66; 5:22	3-0
KC	1	6:09	Wilson 5 yd. pass from Smith (Santos kick)	6-55; 3:29	3-7
PIT	1	3:51	Boswell 38 yd. FG	7-55; 2:18	6-7
PIT	2	9:18	Boswell 36 yd. FG	14-53; 6:30	9-7
PIT	2	0:55	Boswell 45 yd. FG	9-28; 4:08	12-7
PIT	3	10:06	Boswell 43 yd. FG	7-49; 3:42	15-7
KC	3	0:10	Santos 48 yd. FG	7-16; 2:50	15-10
PIT	4	9:49	Boswell 43 yd. FG	10-45; 5:21	18-10
KC	4	2:43	Ware 1 yd. run (Pass failed)	13-75; 7:06	18-16

INDIVIDUAL	STATISTICS
RUSHING	PIT – Bell 30-170; Roethlisberger 4-1. KC – Ware 8-35, 1 TD; Hill 3-18; Smith 2-9; West 1-(-1).
PASSING	PIT — Roethlisberger 30-21-1, 224. KC — Smith 34-20-1, 172, 1TD.
RECEIVING	PIT — Brown 6-108; James 5-83; Rogers 5-27; Bell 2-(-4); Ayers 1-6; Hamilton 1-4. KC - Kelce 5-77; Hill 4-77; Maclin 2-28; Conley 2-19; West 2-14; Wilson 2-3, 1 TD; Ware 2-1; Sherman 1-3.

TEAM STATISTICS							
	Steelers	Chiefs					
1st Downs	20 (10-10-0)	16 (4-9-3)					
3rd Downs	7-15 (47%)	2-9 (22%)					
4th Downs	0-0 (0%)	2-2 (0%)					
Total Net Yards	389	227					
Plays-Avg.	66-5.9	49-4.6					
Rushing Yards	171	61					
Rush AttAvg.	34-5.0	14-4.4					
Net Passing	218	166					
AttCompInt.	31-20-1	34-20-1					
Sacks By	1-6	1-6					
Punts-Avg.	1-35.0	4-45.8					
Penalties	4-53	6-60					
Fumbles-Lost	0-0	1-1					
Time of Poss.	34:13	25:47					









Pittsburgh 17 **New England 26**

AFC CHAMPIONSHIP (JAN. 22.



FOXBOROUGH — QB Tom Brady threw for 384 yards with three touchdowns to help lift the Patriots to a 36-17 victory over the Steelers in the AFC Championship Game.

New England led 10–0 at the end of the first quarter. K Stephen Gostkowski made a 31-yard field goal on the Patriots' opening drive, and Brady threw a 16-yard touchdown to WR Chris Hogan.

Early in the second quarter, RB DeAngelo Williams scored on a five-yard run to cut the lead to 10-6. But it would be the closest Pittsburgh would get the rest of the game.

Midway through the second quarter, Brady connected with Hogan again, this time for a 34-yard touchdown. K Chris Boswell made a 23-yard field goal late in the second quarter. New England led 17-9 at halftime.

The Patriots scored 19 unanswered points to put the game out of reach. Gostkowski made a 47-yard field goal. RB LeGarrette Blount scored on a one-yard run. Brady threw a 10-yard touchdown pass to WR Julian Edelman. And Gostkowski connected on a 26-yard field goal.

Pittsburgh's final points of the game came on a 30-yard touchdown pass from QB Ben Roethlisberger to WR Cobi Hamilton.

GAME SUMMARY									
	1	2	3	4	F				
STEELERS (13-6)	0	9	0	8	17				
Patriots (16-2)	10	7	16	3	36				

TEAM	Q	TIME	PLAY	DRIVE	SCORE
NE	1	13:08	Gostkowski 31 yd. FG	6-62; 1:52	0-3
NE	1	2:47	Hogan 16 yd. pass from Brady (Gostkowski kick)	11-80; 4:36	0-10
PIT	2	11:31	D. Williams 5 yd. run (Kick failed)	13-84; 6:16	6-10
NE	2	7:43	Hogan 34 yd. pass from Brady (Gostkowski kick)	9-82; 3:48	6-17
PIT	2	1:39	Boswell 23 yd. FG	15-70; 6:04	9-17
NE	3	9:59	Gostkowski 47 yd. FG	9-55; 3:11	9-20
NE	3	2:44	Blount 1 yd. run (Gostkowski kick)	8-88; 3:52	9-27
NE	3	1:35	Edelman 10 yd. pass from Brady (Kick failed)	4-28; 1:01	9-33
NE	4	6:24	Gostkowski 26 yd. FG	8-24; 3:50	9-36
PIT	4	3:36	Hamilton 30 yd. pass from Roethlisberger (Pass to D. Williams)	9-75; 2:48	17-36

INDIVIDUAL S	TATISTICS
RUSHING	PIT – D. Williams 14-34, 1 TD; Bell 6-20. NE – Blount 16-47, 1 TD; Lewis 6-11; White 1-0; Brady 4-(-1).
PASSING	PIT – Roethlisberger 47-31-1, 314, 1TD. NE – Brady 42-32-0, 384, 3TD.
RECEIVING	PIT – Brown 7-77; Rogers 7-66; D. Williams 7-51; James 5-48; Hamilton 2-37, 1TD; Coates 2-34; Johnson 1-1. NE - Hogan 9-180, 2 TD; Edelman 8-118, 1TD; Bennett 5-32; White 3-8; Amendola 2-12; Lewis 2-8; Develin 1-13; Blount 1-8; Mitchell 1-5.

I LAM SIAI	151105	TEAM STATISTICS									
	Steelers	Patriots									
1st Downs	22 (3-18-1)	26 (8-17-1)									
3rd Downs	9-15 (60%)	11-17 (65%)									
4th Downs	0-1 (0%)	0-0 (0%)									
Total Net Yards	368	431									
Plays-Avg.	67-5.5	71-6.1									
Rushing Yards	54	57									
Rush AttAvg.	20-2.7	27-2.1									
Net Passing	314	374									
AttCompInt.	47-31-1	42-32-0									
Sacks By	2-10	0-0									
Punts-Avg.	4-38.5	2-48.5									
Penalties	3-19	2-10									
Fumbles-Lost	1-1	0-0									
Time of Poss.	28:34	31:26									



Jacksonville 45 Pittsburgh 42



2017 AFC DIVISIONAL PLAYOFF (JAN. 14, 201

PITTSBURGH — The Steelers were unable to overcome a 21-point deficit in their 45-42 AFC Divisional Playoff loss to the Jacksonville Jaguars at Heinz Field.

Three straight rushing touchdowns gave Jacksonville a 21–0 lead early in the second guarter. Pittsburgh rallied with a 23-yard touchdown pass from QB Ben Roethlisberger to WR Antonio Brown, but a Steelers' fumble recovered by Jacksonville and returned for a touchdown on the following Pittsburgh drive allowed the Jaguars to maintain their 21-point lead.

The Steelers responded with 14 straight points off of Roethlisberger touchdown passes, first to WR Martavis Bryant, then to RB Le'Veon Bell.

Each team added seven more points early in the fourth quarter, Jacksonville with a touchdown run from RB Leonard Fournette and Pittsburgh with a second touchdown reception from Brown.

With less than five minutes remaining, Jaguars QB Blake Bortles connected with FB Tommy Bohanon on a 14-yard touchdown pass. The Steelers cut their deficit back to seven with an 8-yard touchdown run by Bell.

With just 1:45 remaining, Jacksonville K Josh Lambo converted a 45-yard field goal that increased the score to 45-42.

Roethlisberger recorded his fifth touchdown pass of the day, finding WR JuJu Smith-Schuster in the end zone for a 4-yard score, but the Steelers came up short as time expired.

GAME SUMMARY								
	1	2	3	4	F			
Jaguars	14	14	0	17	45			
STEELERS	0	14	7	21	42			

TEAM	Q	TIME	PLAY	DRIVE	SCORE
JAX	1	10:40	Fournette 1 yd. run (Lambo kick)	8-66; 4:20	7-0
JAX	1	5:26	Fournette 18 yd. run (Lambo kick)	1-18; 0:05	14-0
JAX	2	11:31	Yeldon 4 yd. run (Lambo kick)	11-75; 4:36	21-0
PIT	2	8:20	Brown 23 yd. pass from Roethlisberger (Boswell kick)	6-64; 3:11	21-7
JAX	2	2:20	Smith 50 yd. fumble return (Lambo kick)		28-7
PIT	2	0:25	Bryant 36 yd. pass from Roethlisberger (Boswell kick)	7-51; 1:55	28-14
PIT	3	9:09	Bell 19 yd. pass from Roethlisberger (Boswell kick)	10-77; 5:51	28-21
JAX	4	10:34	Fournette 3 yd. run (Lambo kick)	5-61; 2:10	35-21
PIT	4	9:05	Brown 43 yd. pass from Roethlisberger (Boswell kick)	5-75; 1:29	35-28
JAX	4	4:19	Bohanon 14 yd. pass from Bortles (Lambo kick)	8-75; 4:46	42-28
PIT	4	2:18	Bell 8 yd. run (Boswell kick)	12-75; 2:01	42-35
JAX	4	1:45	Lambo 45 yd. Field Goal	4-9; 0:33	45-35
PIT	4	0:01	Smith-Schuster 4 yd. pass from Roethlisberger (Boswell kick)	10-75; 1:44	45-42

INDIVIDUAL	STATISTICS	TEAM STATISTICS				
RUSHING	JAX – Fournette 25-109, 3 TD; Bortles 5-35; Yeldon 5-20, TD. PIT – Bell 16-67, TD; Roethlisberger 2-16.	1st Downs 3rd Downs 4th Downs	Jaguars 22 8-14 (57%) 1-1 (100%)	Steelers 28 7-16 (44%) 4-6 (67%)		
PASSING	JAX – Bortles 24-14-0, 214, TD. PIT – Roethlisberger 58-37- 1, 469, 5TD.		378 61-6.2 164	545 78-7.0 83		
RECEIVING	JAX – Yeldon 3-57; Lee 3-28; Fournette 2-10; Cole 1-45; Koyack 1-21; O'Shaughnessy 1-19; Bohanon 1-14, TD; Hurns 1-12; Westbrook 1-8. PIT - McDonald 10-112; Bell 9-88, TD; Brown 7-132, 2 TD; Smith-Schuster 3-5, TD; Bryant 2-78, TD; James 1-12.	Rush AttAvg. Net Passing AttCompInt. Sacks By Punts-Avg. Penalties Fumbles-Lost Time of Poss.	35-4.7 212 58-37-1 2/7 4-32.8 3-40 1-0 28:50	18-4.6 462 34-20-1 0/0 2-39.5 4-25 1-1 31:10		







Cleveland 48 Pittsburgh 37



AFC WILD CARD (JAN. 10, 2021)

FOXBOROUGH — Cleveland defeated Pittsburgh, 48-37, in the wild card round, picking up the Browns' first postseason victory in more than a quarter-century.

Cleveland QB Baker Mayfield threw for 263 yards and three touchdowns, including a screen pass that Nick Chubb turned into a 40-yard score that halted the Steelers' momentum after the Steelers pulled within 12. Kareem Hunt added 48 yards and two TDs on the ground while Cleveland's defense forced five turnovers.

The victory was the Browns' first postseason triumph of any kind since beating New England on New Year's Day 1995 — three months before Mayfield was born — and their first playoff win on the road since Dec. 28, 1969.

The Steelers certainly helped, ending a season in which they started 11-0 with a thud that could reverberate for years. Ben Roethlisberger ended his comeback season by throwing for 501 yards on an NFL-record 47 completions with four touchdowns and four interceptions.

Pittsburgh's problems started on the first play from scrimmage when center Maurkice Pouncey's snap sailed by Roethlisberger into the end zone. Cleveland's Karl Joseph fell on it for a touchdown. Roethlisberger threw three first-half interceptions, two of which led directly to Browns scores.

By the time the Steelers found their footing, they were down 28-0. Even when they did get it going on a 1-yard touchdown run by James Conner with 1:44 to go in the half, the Browns stormed right back. Mayfield capped a cathartic opening half with a masterful 64-yard drive that ended with a 7-yard toss to Austin Hooper with 34 seconds remaining. Pittsburgh countered with a field goal in the closing seconds but trailed 35-10 at the break.

Pittsburgh tried to claw back in it. The Steelers pulled within 35-23 at the end of the third quarter.

GAME SUMMARY							
	1	2	3	4	F		
Browns (12-5)	28	7	0	13	48		
STEELERS (12-5)	0	10	13	14	37		

TEAM	Q	TIME	PLAY	DRIVE	SCORE
CLE	1	14:46	K.Joseph fumble recovery in end zone (C.Parkey kick)		7-0
CLE	1	9:46	J.Landry 40 yd. pass from B.Mayfield (C.Parkey kick)	3-46, 0:58	14-0
CLE	1	4:40	K.Hunt 11 yd. run (C.Parkey kick)	6-65, 3:00	21-0
CLE	1	1:56	K.Hunt 8 yd. run (C.Parkey kick)	3-15, 1:22	28-0
PIT	2	1:44	J.Conner 1 yd. run (C.Boswell kick)	13-89, 5:36	28-7
CLE	2	0:34	A.Hooper 7 yd. pass from B.Mayfield (C.Parkey kick)	9-64, 1:10	35-7
PIT	2	0:00	C.Boswell 49 yd. Field Goal	5-37, 0:34	35-10
PIT	3	7:22	E.Ebron 17 yd. pass from B.Roethlisberger (pass failed)	8-84, 3:45	35-16
PIT	3	2:57	J.Smith-Schuster 5 yd. pass from B.Roethlisberger (C.Boswell	kick) 12-68, 3:25	35-23
CLE	4	12:32	N.Chubb 40 yd. pass from B.Mayfield (C.Parkey kick)	6-80, 2:20	42-23
PIT	4	11:08	C.Claypool 29 yd. pass from B.Roethlisberger (pass failed)	4-76, 1:24	42-29
CLE	4	4:28	C.Parkey 24 yd. Field Goal	13-59, 6:40	45-29
CLE	4	2:51	C.Parkey 37 yd. Field Goal	4-6, 0:25	48-29
PIT	4	1:09	C.Claypool 7 yd. pass from B.Roethlisberger (B.Roethlisberger-J.Conne	r pass) 8-77, 1:42	48-37

INDIVIDUAL C	TATICTICC	TEAM CTAT	TICTICC	
INDIVIDUAL S	TATISTICS	TEAM STAT	151165	
	CLE – Chubb 18-76; Hunt		Browns	Steelers
	8-48, 2TD; Mayfield 5-3.	1st Downs	30 (8-12-0)	34 (5-29-0)
RUSHING	PIT – Conner 11-37, 1	3rd Downs	6-14 (43%)	8-15 (53%)
	TD; Snell 2-13; D.Watt 2-2;	4th Downs	0-0 (0%)	3-3 (100%)
	Roethlisberger 1-0.	Total Net Yards	390	553
	CLE – Mayfield 34-21-0, 263, 3 TD.	Plays-Avg.	65-6.0	84-6.6
PASSING	PIT – Roethlisberger 68-47-4, 501, 4TD.	Rushing Yards	127	52
		Rush AttAvg.	31-4.1	16-3.3
	CLE – Hooper 7-46, 1 TD;	Net Passing	263	501
	Landry 5-92, 1TD; Chubb 4-69,	AttCompInt.	34-21-0	68-47-4
	1 TD; Higgins 2-28; Hunt 1-13;	Sacks By	0-0	0-0
	Peoples-Jones 1–8; Njoku 1–7.	Punts-Avg.	5-36.4	3-32.35
RECEIVING	PIT - Smith-Schuster 13-157, 1TD; Johnson 11-117; Ebron	Penalties	3-20	4-25
	7-62, 1TD; Washington 5-72;	Fumbles-Lost	0-0	1-1
	Claypool 5-59, 2 TD; Conner 5-30; Snell 1-4.	Time of Poss.	27:14	32:46















Pittsburgh 16 Minnesota 6

SUPER BOWL IX (JAN. 12, 1975)



NEW ORLEANS —The Steelers made their first appearance in the Super Bowl and captured their first NFL Championship with a 16-6 victory.

The veteran Vikings, meanwhile, had been to the Super Bowl twice before. The Vikings had a savvy leader in quarterback Fran Tarkenton. The Steelers had a strong defense but their quarterback, Terry Bradshaw, was unproven.

The first half was dominated by both defenses. Pittsburgh concentrated on the middle of the Minnesota defensive line. One defensive tackle, Ernie Holmes, played over Vikings' center Mick Tingelhoff, while the other tackle, Joe Greene, lined up at an angle pointed directly at Tingelhoff. Holmes sometimes took on the Vikings' center directly, allowing Greene to knife through and pursue Tarkenton. At other times, Greene would smash into Tingelhoff while Holmes looped behind him.

The only score in the first half was a safety registered by the Pittsburgh Steelers. Fran Tarkenton fumbled a hand-off to Dave Osborn, scrambled to recover the ball in the end zone, and was downed by Pittsburgh defensive end Dwight White.

Leading 2-0, Pittsburgh kicked to Minnesota to open the second half and the Vikings' Bill Brown fumbled and Mary Kellum recovered for Pittsburgh at the Minnesota 30. The Steelers took four plays to go the distance, with Franco Harris taking the ball in from the 9.


Harris was named game MVP. He ran for 158 yards on 34 tries, both new highs for the Super Bowl, and Rocky Bleier added 65 yards on 17 carries. Minnesota, meanwhile, managed only 17 yards rushing.

Denied on the ground, the Vikings weren't much better in the air. Tarkenton, under constant pressure from Greene, Holmes, White, and L.C. Greenwood, completed only 11-of-26 attempts for 102 yards—an average of fewer than four yards per pass.

Despite their dominance, Pittsburgh's 9-0 lead was far from safe, and it narrowed to 9-6 in the final quarter when Matt Blair blocked Bobby Walden's punt, and Terry Brown recovered in the end zone.

After that touchdown, Pittsburgh put the game on ice with a drive that began on its 34.
The big play of the drive was a 30-yard toss from Bradshaw to Larry Brown, who later scored
the final TD

Soon after the ensuing kickoff, Pittsburgh's Mike Wagner intercepted a Tarkenton pass, and the Steelers held possession until the game was nearly over.



The Steelers celebrate their safety against Vikings' quarterback Fran Tarkenton in Super Bowl IX.

INDIVIDUAL S	INDIVIDUAL STATISTICS						
RUSHING	PIT – Harris 34-158, 1 TD; Bleier 17-65; Bradshaw 5-33; Swann 1-(-7). MIN – Foreman 12-18; Tarkenton 1-0; Osborn 8-(-1).						
PASSING	PIT – Bradshaw 14-9-0, 96, 1TD. MIN – Tarkenton 26-11-3, 102.						
RECEIVING	PIT – Brown 3-49, 1 TD; Stallworth 3-24; Bleier 2-11; Lewis 1-12. MIN - Foreman 5-50; Voigt 2-31; Osborn 2-7; Gilliam 1-16; Reed 1-9.						

TEAM STAT	TISTICS	
	Steelers	Vikings
First Downs	17 (11-5-1)	9 (2-5-2)
Third Downs	7-18	5-12
Fourth Downs	0-0 (0%)	0-0 (0%)
Total Net Yards	333	119
Plays-Avg.	73-4.6	47-2.5
Rushing Yards	249	17
AttAvg.	57-4.4	21-0.8
Passing Yards	84	102
Sacked by Opp.	2-12	0-0
AttCompInt.	14-9-0	26-11-3
Punts-Avg.	7-34.7	6-37.2
Penalties	8-122	4-18
Fumbles-Lost	4-2	3-2
Time of Poss.	30:36	29:24

GAME SUMMARY						
	1	2	3	4	F	
STEELERS	0	2	7	7	16	
Vikings	0	0	0	6	6	

TEAM	Q	PLAY		SCORE
PIT	2	Safety (White downed Tarkenton in end zone)	_	2-0
PIT	3	Harris 9 run (Gerela kick)	4-30, 1:24	9-0
MIN	4	Brown Recovered blocked punt (kick failed)	_	9-6
PIT	4	Brown 4 pass from Bradshaw (Gerela kick)	11-66, 6:47	16-6





Pittsburgh 21 Dallas 17

ER BOWL X (JAN. 18, 1976)



MIAMI — What were, at the time, the two most popular teams in the NFL met in Super Bowl X, and the contrast between their styles was as great as the hue of their jerseys.

The glitzy, white-clad Dallas Cowboys—"America's Team"—combined a high-tech offense and a state-of-the-art Flex Defense to put on a dazzling show each Sunday. They were easy to like, and for once, they even had something of an underdog aura, having reached the Super Bowl as a Wild Card team. The black-clad Pittsburgh Steelers, out to defend their Super Bowl victory of the year before, lived by a Steel-hard defense occasionally spelled by a grind-it-out running attack that would have been at home in the NFL of the 1930s.

The Cowboys struck first when Roger Staubach zeroed in on Drew Pearson for a 29-yard touchdown pass.

Before the end of the quarter, Pittsburgh evened the score on a seven-yard pass from Terry Bradshaw to tight end Randy Grossman. Setting up the score was a 32-yard pass to Lynn Swann, whose health was questionable because of a concussion he had suffered in the AFC Championship Game. Swann out-leaped a Dallas defender, then magically kept both feet inside the sideline to make his catch.

Dallas reclaimed the lead at 10-7 only 15 seconds into the second quarter when Toni Fritsch booted a 36-yard field goal.

Later, Pittsburgh's Roy Gerela, playing at less than 100 percent because of a cracked rib he suffered making a tackle on the opening kickoff, shanked a field-goal try and Dallas went to the locker room with a 10-7 lead.

Defense continued to dominate in the scoreless third quarter. Pittsburgh sacked Staubach seven times during the game and forced him to scramble on numerous occasions. Moreover, they pressured him into an uncharacteristic 3 interceptions.

One of the interceptions set up another field-goal try by Gerela, but he pulled it left from 33 yards. Dallas safety Cliff Harris mockingly patted him on the helmet, only to be unceremoniously dumped on his hip pads by irate Pittsburgh linebacker Jack Lambert. The inspired Steelers dominated after that.

In the fourth quarter, Steelers reserve fullback Reggie Harrison blocked Mitch Hoopes's punt. The ball rolled through the end zone for a safety to cut the Cowboys' lead to 10-9. Gerela, who'd donned a corset to protect his ribs, regained his kicking touch with field goals of 36 and 18 yards to put the Steelers in front 15-10.


With 3:02 left in the game, Bradshaw lofted a long pass to game MVP Swann, who caught the ball at the five and took it over the goal line to complete a 64-yard lightning strike. Swann finished the day with 161 yards on four catches, a 40.3 average-per-catch. Gerela missed the extra point.

bulls-eye to Percy Howard—the only pass Howard caught during his entire career.
Terry Hanratty replaced Bradshaw, still woozy from the hit suffered after his touchdown

It took Staubach only 1:14 to get the touchdown back, completing a drive with a 34-yard

pass to Swann, but the Steelers were stalled on a fourth-and-9 at the Dallas 41 with almost a minute and a half to go. Coach Noll feared a blocked kick and called for a Rocky Bleier run that gained only 2 yards. Noll was gambling that his defense could stop the Cowboys.

Trailing only 21-17, Staubach had the ball back with more time than he usually needed to negotiate 61 yards. The Cowboys reached Pittsburgh's 38. With five seconds left, Staubach launched his final pass into the end zone. Steelers Mike Wagner batted the ball, which was caught by the Steelers, Glen Edwards and the Steelers had their second consecutive Super Bowl victory.



Pittsburgh's "Steel Curtain" defense forced Cowboys' quarterback Roger Staubach into throwing three interceptions in the Steelers' Super Bowl X victory.

INDIVIDUAL S	INDIVIDUAL STATISTICS						
RUSHING	DAL — Newhouse 16-56; Staubach 5-22; Dennison 5-16; Pearson 5-14. PIT — Harris 27-82; Bleier 15-51; Bradshaw 4-16.						
PASSING	DAL – Staubach 24–15–3 204, 2 TD. PIT – Bradshaw 19–9–0 209, 2 TD.						
RECEIVING	DAL – P. Pearson 5-53; Young 3-31, 1 TD; D. Pearson 2-59, 1 TD; Newhouse 2-12; Howard 1-34, 1 TD; Fugett 1-9; Dennison 1-6. PIT - Swann 4-161, 1 TD; Stallworth 2-8; Harris 1-26; Grossman 1-7, 1 TD; Brown 1-7.						

TEAM STAT	TISTICS	
	Cowboys	Steelers
First Downs	14 (6-8-0)	13 (7-6-0)
Third Downs	4-15 (27%)	8-21 (38%)
Total Net Yards	270	339
Plays-Avg.	62-4.4	67-5.1
Rushing Yards	108	149
AttAvg.	31-3.5	46-3.2
Passing Yards	162	209
AttCompInt.	24-15-3	19-9-0
Punts-Avg.	7-35	4-39.8
Fumbles-Lost	4-0	4-0
Penalties-Yds.	2-20	0-0

GAME SUMMARY							
	1	2	3	4	F		
Cowboys	7	3	0	7	17		
STEELERS	7	0	0	14	21		

TEAM	Q	PLAY	SCORE
DAL	1	D. Pearson 29 pass from Staubach (Fritsch kick)	0-7
PIT	1	Grossman 7 pass from Bradshaw (Gerela kick)	7-7
DAL	2	Fritsch 36 FG	7-10
PIT	4	Safety, Harrison blocks kick	9-10
PIT	4	Gerela 36 FG	12-10
PIT	4	Gerela 18 FG	15-10
PIT	4	Swann 64 pass from Bradshaw (kick failed)	21-10
DAL	4	Howard 34 pass from Staubach (Fritsch kick)	21-17





Pittsburgh 35 Dallas 21




MIAMI —This was more than just the first rematch in Super Bowl history: It re-staged what many still consider the most enjoyable and dramatic Super Bowl battle to that point. Opportunity—recognizing it and capitalizing on it—was the theme. Failure to embrace it would play a hand too. It was the Steelers, though, who managed a 35-31 victory.

Dallas had its chances. The Cowboys took a 14-7 lead in the second quarter when linebacker Mike Hegman simply took the ball away from Steelers quarterback Terry Bradshaw and ran 37 yards to score. But Bradshaw countered immediately with a 75-yard touchdown strike to John Stallworth.

In the third quarter, trailing 21-14, Dallas marched from its 42 to the Steelers' 10. On third-andthree, Cowboys quarterback Roger Staubach saw tight end Jackie Smith alone in the end zone. Smith slipped and fell reaching for Staubach's pass and Dallas settled for a 27-yard field goal.

Pittsburgh scored two touchdowns early in the fourth quarter—a 22-yard run by Franco Harris and an 18-yard pass from Bradshaw to Swann. Harris' score followed a pass-interference call against Dallas cornerback Benny Barnes, who was covering Swann. The mistake cost the Cowboys 33 yards. Dallas did score touchdowns with 2:27 and 22 seconds to play, on passes from Staubach to tight end Billy Joe Dupree and wide receiver Butch Johnson, but Pittsburgh held on to win, 35-31.

With the victory, the Steelers became the first team to win three Super Bowls. The two teams set a Super Bowl record for points scored.



Steelers' quarterback Terry Bradshaw threw for 318 yards and four touchdowns in the 35-31 victory over Dallas in Super Bowl XIII.

INDIVIDUAL S	STATISTICS	
RUSHING	PIT – Harris 20-68, 1 TD; Bleier 2-3; Bradshaw 2-(- 5). DAL – Dorsett 15-96; Newhouse 8-3; Pearson 1-(-13); Staubach 4-37; Pearson 1-6; Laidlaw 3-12.	
PASSING	PIT – Bradshaw 30-17-1, 318, 4 TD. DAL – Staubach 30-17-1, 228, 3 TD.	
RECEIVING	PIT – Swann 7-154, 1 TD; Stallworth 3-115, 2 TD; Grossman 3-29; Harris 1-22; Bleier 1-7, 1 TD; Bell 2-21. DAL – Dorsett 5-44; D. Pearson 4-73; Hill 2-49, 1 TD; Johnson 2-30, 1 TD; Dupree 2-17, 1 TD; P. Pearson 2-15.	

ı	TEAM STATISTICS					
		Steelers	Cowboys			
	First Downs	19 (2-15-2)	20 (6-13-1)			
	Third Downs	9-15 (60%)	9-16 (56%)			
	Total Net Yards	357	317			
	Plays-Avg.	58-6.2	67-4.7			
	Rushing Yards	66	141			
	AttAvg.	24-2.8	32-4.4			
	Passing Yards	291	176			
	AttCompInt.	30-17-1	30-17-1			
	Punts-Avg.	3-43.0	5-39.6			
	Fumbles-Lost	2-2	3-2			
	Penalties-Yds.	5-35	9-89			

GAME SUMMARY						
	1	2	3	4	F	
STEELERS	7	14	0	14	35	
Cowboys	7	7	3	14	31	

TEAM	Q	PLAY	SCORE
PIT	1	Stallworth 28 pass from Bradshaw (Gerela kick)	7-0
DAL	1	Hill 39 pass from Staubach (Septien kick)	7-7
DAL	2	Hegman 37 fumble recovery return (Septian kick)	7-14
PIT	2	Stallworth 75 pass from Bradshaw (Gerela kick)	14-14
PIT	2	Bleier 7 pass from Bradshaw (Gerela kick)	21-14
DAL	3	Septien 27 FG	21-17
PIT	4	Harris 22 run (Gerela kick)	28-17
PIT	4	Swann 18 pass from Bradshaw (Gerela kick)	35-17
DAL	4	DuPree 7 pass from Staubach (Septien kick)	35-24
DAL	4	Johnson 4 pass from Staubach (Septien kick)	35-31





Pittsburgh 31 Los Angeles Rams 19

SUPER BOWL XIV (JAN. 20.



PASADENA –There was a moment of heroism and self-sacrifice when an old warrior, Los Angeles Rams defensive end Jack Youngblood, announced his intention to play in his team's first Super Bowl despite a fractured leg.

There was a rush of "What if?" euphoria as the underdog Rams took a 19-17 lead into the fourth guarter.

And there was cold reality: Pittsburgh, a team with as much patience as talent, struck quickly and surely for two touchdowns in the fourth quarter and it was over. The 31-19 victory was the Steelers' fourth in the Super Bowl in only six seasons.

The signature image of Super Bowl XIV is of Steelers wide receiver John Stallworth at the Rams' 32, looking back over his head for a lofty Terry Bradshaw pass, catching it in stride just over the outstretched arms of Rams cornerback Rod Perry, and continuing into the end zone for a 73-yard touchdown.

The Steelers had taken the lead and then surrendered it in the third quarter. Bradshaw hit wide receiver Lynn Swann over the middle for a 47-yard score. The Rams came back with a 24-yard halfback pass from Lawrence McCutcheon to Ron Smith that made it 19-17 before Bradshaw-to-Stallworth put Pittsburgh ahead for good.

Los Angeles intercepted Bradshaw three times, but it was the Steelers' lone interception—by Jack Lambert—that punctuated the ending. With the score 24-19 and the Rams driving, Lambert intercepted a pass from quarterback Vince Ferragamo at the Pittsburgh 14.

For the second year in a row, Bradshaw was named the game's most valuable player after passing for 309 yards and 2 touchdowns.

J. Je	
	C D D
1-10	

Steelers' running back Franco Harris ran for two touchdowns, including the game's final score, as Pittsburgh recorded a 31-19 win over the Los Angeles Rams in Super Bowl XIV.

passing for 505 yards and 2 touchdowns.					
INDIVIDUAL	STATISTICS				
RUSHING	LAR – Tyler 17-60; Bryant 6-30, 1 TD; McCutcheon 5-10; Ferragamo 1-7. PIT – Harris 20-46, 2 TD; Bleier 10-25; Bradshaw 3-9; Thornton 4-4.				
PASSING	LAR – Ferragamo 25-15-1, 212; McCutcheon 1-1-0, 24, 1 TD. PIT – Bradshaw 21-14-3, 309, 2 TD.				
RECEIVING	LAR — Waddy 3-75; Bryant 3-21; Tyler 3-20; Dennard 2-32; Nelson 2-20; Hill 1-28; Smith 1-24, 1 TD; McCutcheon 1-16. PIT — Swann 5-79, 1 TD; Stallworth 3-121, 1 TD; Harris 3-66; Cunningham 2-21; Thornton 1-22.				

TEAM STATISTICS					
	Rams	Steelers			
First Downs	16 (6-9-1)	19 (8-10-1)			
Third Downs	6-16 (38%)	9-14 (64%)			
Total Net Yards	301	393			
Plays-Avg.	59-5.1	58-6.8			
Rushing Yards	107	84			
AttAvg.	29-3.7	37-2.3			
Passing Yards	194	309			
AttCompInt.	26-16-1	21-14-3			
Punts-Avg.	5-44.0	2-42.5			
Fumbles-Lost	0-0	0-0			
Penalties-Yds.	2-26	6-65			

	1	2	3	4	F
Rams	7	6	6	0	19
STEELERS	3	7	7	14	31

TEAM	Q	PLAY	SCORE
PIT	1	Bahr 41 FG	3-0
LA	1	Bryant 1 run (Corral kick)	3-7
PIT	2	Harris 1 run (Bahr kick)	10-7
LA	2	Corral 31 FG	10-10
LA	2	Corral 45 FG	10-13
PIT	3	Swann 47 pass from Bradshaw (Bahr kick)	17-13
LA	3	Smith 24 pass from McCutcheon (kick failed)	17-19
PIT	4	Stallworth 73 pass from Bradshaw (Bahr kick)	24-19
PIT	4	Harris 1 run (Bahr kick)	31-19





Dallas 27 Pittsburgh 17

BOWL XXX (JAN. 28



TEMPE —After producing 10 lopsided outcomes in its last 12 editions, the Super Bowl was due for some drama. Pittsburgh was up to the task and made a game of it, but the game turned on two interceptions by the game's Most Valuable Player, Dallas cornerback Larry Brown as the Steelers fell to the Cowboys, 27-17.

The first of Brown's interceptions came midway through the third quarter. No Steelers receiver was within 10 yards when Brown accepted Neil O'Donnell's misfired pass at the Cowboys' 38 and returned it 44 yards to the Steelers' 18. Troy Aikman's pass to Michael Irvin took Dallas to the one, and Emmitt Smith scored to give the Cowboys a 20-7 lead.

The Steelers made it 20-10 with Norm Johnson's 46-yard field goal, and then recovered an onside kick. They reduced the gap to 20-17 when Bam Morris scored from the one with 6:36 to play. With 4:15 left, Pittsburgh had the ball again at its 32 after forcing Dallas to punt.

Two plays later, Brown intercepted O'Donnell at the Steelers' 39 and returned it to the six. Smith scored from the four two plays later, and the Cowboys had locked up their record-tying fifth Super Bowl. The Steelers never led, and Dallas scored on its first three possessions—a three-yard pass from Aikman to tight end Jay Novacek and two field goals by Chris Boniol for a 13-0 lead. Shortly before halftime, the Steelers made it 13-7 when O'Donnell threw a six-yard touchdown pass to Yancey Thigpen.

The statistical irony of the day was that O'Donnell entered the game as the NFL's career leader in fewest interceptions per pass attempt. On the game's final play, he was intercepted for the third time.



Pittsburgh's defense limited Dallas to just 56 rushing yards in their Super Bowl XXX matchup.

INDIVIDUAL STATISTICS					
RUSHING	DAL — Smith 18-49, 2 TD; Johnston 2-8; Williams 1-2; Aikman 4-(-3). PIT — Morris 19-73, 1 TD; Pegram 6-15; Stewart 4-15 O'Donnell 1-0; Williams 1-0.				
PASSING	DAL — Aikman 23–15–0, 209, 1 TD. PIT — O'Donnell 49–28–3, 239, 1 TD.				
RECEIVING	DAL – Irvin 5-76; Novacek 5-50; Williams 2-29; Sanders 1-47; Johnston 1-4; Smith 1-3. PIT – Hastings 10-98; Mills 8-78; Thigpen 3-19, 1 TD; Morris 3-18;				

Holliday 2-19; Williams 2-7.

TEAM STATISTICS						
	Cowboys	Steelers				
First Downs	15 (5-10-0)	25 (9-15-1)				
Third Downs	2-10 (20%)	9-19 (47%)				
Total Net Yards	254	310				
Plays-Avg.	50-5.1	84-3.7				
Rushing Yards	56	103				
AttAvg.	25-2.2	31-3.3				
Passing Yards	198	207				
AttCompInt.	23-15-0	49-28-3				
Punts-Avg.	5-38.2	4-44.8				
Fumbles-Lost	0-0	2-0				
Penalties-Yds.	5-25	2-15				

GAME SUMMARY							
	1	2	3	4	F		
Cowboys	10	3	7	7	27		
STEELERS	0	7	0	10	17		

TEAM	Q	PLAY	DRIVE	SCORE
DAL	1	Boniol 42 FG	7-47, 2:55	0-3
DAL	1	Novacek 3 pass from Aikman (Boniol kick)	8-75, 4:35	0-10
DAL	2	Boniol 35 FG	14-62, 8:44	0-13
PIT	2	Thigpen 6 pass from O'Donnell	13-54, 3:39	7-13
DAL	3	Smith 1 run (Boniol kick)	2-18, 0:36	7-20
PIT	4	Johnson 46 FG	11-52; 4:13	10-20
PIT	4	Morris 1 run (Johnson kick)	9-52, 4:44	17-20
DAL	4	Smith 4 run (Boniol kick)	2-6, 0:18	17-27





Pittsburgh 21 Seattle 10

SUPER BOWL XL (FEB. 5, 2006)



DETROIT —Pittsburgh won its fifth Super Bowl title and its first in 26 years as it captured a 21-10 victory over the Seattle Seahawks at Ford Field. The Steelers' fifth title matched the most in NFL history, tying the San Francisco 49ers and Dallas Cowboys.

Backed by predominantly a Pittsburgh crowd, the Steelers were led by Super Bowl MVP Hines Ward, who finished with a game-high 123 receiving yards on five catches (24.6 avg.) with one touchdown.

Pittsburgh struggled offensively in the first quarter as it did not gain a single first down, but found itself down only 3-0 after Seattle's Josh Brown booted a 47-yard field goal with 22 seconds remaining in the opening period.

The Steelers' offense came to life briefly on their first drive of the second quarter, including a 18-yard end-around run by Ward, but it was stalled as QB Ben Roethlisberger was picked off by the Seahawks' S Michael Boulware.

However, Pittsburgh's defense, which gave up just three points in both of its two previous games in the first half, continued to buckle down and halt any Seattle chances of extending its lead.

The Steelers finally got on the board late in the second quarter as Roethlisberger followed a block by RB Jerome Bettis and dove into the end zone for a one-yard touchdown run, giving Pittsburgh a 7-3 halftime lead. It was his second postseason rushing touchdown and the first-ever by a Steelers' quarterback in a Super Bowl.

Pittsburgh came out of halftime and stretched its lead to 14-3 on the second play of the half as RB Willie Parker darted 75 yards for a score, just 22 seconds into the third guarter. The 75-yard run was the longest in Super Bowl history, surpassing L.A. Raider Marcus Allen's 74-yard run against Washington in Super Bowl XVIII.

After a missed field goal by Brown on Seattle's first drive of the second half, the Steelers appeared on the verge of breaking the game open as they drove down to the Seahawks' seven-yard line on the ensuing drive. However, Roethlisberger threw an interception at the four-yard line to Kelly Herndon, which he returned 76 yards to the Pittsburgh 20. Three plays later Seattle scored on a 16-yard pass from QB Matt Hasselbeck to TE Jerramy Stephens to cut the lead to 14-10.

The Seahawks had an opportunity to take the lead early in the fourth quarter before Hasselbeck was picked off by CB lke Taylor at the Steelers' five-yard line. Taylor finished with a team-best seven tackles.

INDIVIDUAL S	TATISTICS
RUSHING	SEA – Alexander 20-95; Hasselbeck 3-35; Strong 2-7. PIT – Parker 10-93, 1 TD; Bettis 14-43; Roethlisberger 7-25, 1 TD; Ward 1-18; Haynes 1-2.
PASSING	SEA – Hasselbeck 49-26-1, 273, 1 TD. PIT – Roethlisberger 21-9-2, 123, 0 TDs; Randle El 1-1-0, 43, 1 TD.
RECEIVING	SEA – Engram 6-70; Jurevicius 5-93; Jackson 5-50; Stevens 3-25, 1 TD; Strong 2-15; Hannam 2-12; Alexander 2-2; Morris 1-6. PIT –Ward 5-123, 1 TD; Randle El 3-22; Wilson 1-20; Parker 1-1.

TEAM STATISTICS						
	Seahawks	Steelers				
1st Downs	20 (5-15-0)	14 (6-8-0)				
3rd Downs	5-17 (29%)	8-15 (53%)				
4th Downs	1-2 (50%)	0-0 (0%)				
Total Net Yards	396	339				
Plays-Avg.	77-5.1	56-6.1				
Rushing Yards	137	181				
Rush AttAvg.	25-5.5	33-5.5				
Passing Yards	259	158				
Sacks	1-8	3-14				
AttCompInt.	49-26-1	22-10-2				
Punts-Avg.	6-50.2	6-48.7				
Penalties	7-70	3-20				
Fumbles-Lost	0-0	0-0				
Time of Poss.	33:02	26:58				

Pittsburgh all but sealed the game four plays later on a gadget play, which became a part of the Steelers' arsenal throughout the season. WR Antwaan Randle El took a reverse handoff from Parker and threw a 43-yard strike to Ward, pushing the Pittsburgh lead to 21-10 with just under nine minutes remaining in the game. Randle El became the first wide receiver in Super Bowl history to throw for a touchdown.

The Steelers' defense clamped down on the final two Seattle possessions while the offense milked the clock for over four minutes in the final minutes of the game to post the victory.

Roethlisberger became the youngest starting quarterback to win a Super Bowl and finished 9-of-21 for 123 yards. Parker finished with a team-high 93 yards on 10 carries, while Bettis added 43 yards on 14 rushes.

Pittsburgh's defense racked up three sacks, including one each from CB Deshea Townsend, LB Clark Haggans and NT Casey Hampton.



Pittsburgh's Deshea Townsend had one of three sacks in the Steelers' 21-10 victory over the Seattle Seahawks in Super Bowl XL.

GAME SUMM	ARY				
	1	2	3	4	F
Seahawks	3	0	7	0	10
STEELERS	0	7	7	7	21

TEAM	Q	TIME	PLAY	DRIVE	SCORE
SEA	1	0:22	Brown 47 FG	7-22; 3:39	0-3
PIT	2	1:55	Roethlisberger 1 run (Reed kick)	11-59; 6:20	7-3
PIT	3	14:38	Parker 75 run (Reed kick)	2-75; 0:22	14-3
SEA	3	6:45	Stevens 16 pass from Hasselbeck (Brown kick)	3-20; 0:53	14-10
PIT	4	8:56	Ward 43 pass from Randle El (Reed kick)	4-56; 1:50	21-10





Pittsburgh 27 Arizona 23

BOWL XLIII (FEB. 1, 2009)



TAMPA — Trailing by three points with only 2:30 left in the fourth guarter, QB Ben Roethlisberger led the Steelers on an eight -play, 78-yard scoring drive, punctuated by a six-yard touchdown pass to WR Santonio Holmes to clinch the Steelers' NFL record sixth Lombardi Trophy with a 27–23 victory over the Arizona Cardinals in Super Bowl XLIII.

Pittsburgh, which led most of the evening, struck first after Arizona deferred the opening kick. Roethlisberger and WR Hines Ward connected for a 38-yard gain on the Steelers' second play from scrimmage, setting up an eventual 18-yard field goal by K Jeff Reed to make it 3-0. RB Gary Russell increased that lead to double digits, 10–0, when he plunged in from one-yard out early in the second quarter. Arizona quickly answered that score as QB Kurt Warner hit TE Ben Patrick in the back of the end zone on a one-yard scoring strike to cut the Pittsburgh lead to 10-7.

Arizona appeared as though they were going to take their first lead as the first half was set to expire, but LB James Harrison swung momentum back into Pittsburgh's favor by intercepting Warner at the goal-line, racing 100 yards behind several outstanding blocks by his teammates, and diving into the end zone with two Cardinals on his back for the longest play in Super Bowl history, and a 17-7 Steelers advantage at the half.

A 21-yard field goal by Reed capped a 16-play, 79-yard drive which took 8:39 off the third quarter clock, upping the Steelers' lead to 20-7.

Arizona got back onto the scoreboard midway through the fourth quarter as Warner tossed another one-yard score, this time to WR Larry Fitzgerald, cutting the Steelers' lead to 20-14. A costly holding penalty in the end zone against Steelers' C Justin Hartwig gave the Cardinals a safety, further decreasing the Steelers' advantage to 20–16.

On the second play following the ensuing free kick, Warner found Fitzgerald on a 64-yard scoring strike through the middle of the Steelers' defense to give Arizona its first lead of the night, 23-20.

Roethlisberger and the Steelers were down, but not out. Backed up to their own 12-yard line following a holding call, Roethlisberger promptly completed four-of-six passes, three to Holmes, including a 40-yarder that moved the ball to the Arizona six. On second-and-goal, Roethlisberger scrambled to his right and threaded a perfect pass through three defenders, where Holmes kept his toes in bounds for a six-yard touchdown reception and a 27-23 Steelers' lead with 42 seconds remaining.

Arizona had one more chance, but LB LaMarr Woodley sacked Warner, forcing a fumble recovered by DE Brett Keisel, and the Steelers had their second championship in four seasons. Holmes was named the game's MVP after catching nine passes for 131 yards (14.6 avg.) and the game-winning touchdown reception. He caught four passes for 73 yards on the winning drive. Roethlisberger finished 21-of-30 for 256 yards with one touchdown and one interception for a passer rating of 93.2.TE Heath Miller caught five passes for 57 yards (11.4 avg.).

Defensively, Woodley recorded both Steelers' sacks, giving him two sacks in each of his four postseason games, an NFL record.



WR Santonio Holmes catches the game-winning six-yard touchdown pass from QB Ben Roethlisberger to seal the Steelers' victory in Super Bowl XLIII.

INDIVIDUAL S	STATISTICS
RUSHING	PIT — Parker 19-53; Moore 1-6; Roethlisberger 4-2; Russell 2-(-3), 1 TD. ARI — James 9-33; Warner 1-0; Hightower 1-0; Arrington 1-0.
PASSING	PIT — Roethlisberger 30-21-1, 256, 1 TD. ARI — Warner 43-31-1, 377, 3 TD.
RECEIVING	PIT — Holmes 9-131, 1 TD; Miller 5-57; Ward 2-43; Washington 1-11; Davis 1-6; Spaeth 1-6; Moore 1-4; Parker 1-(-2). ARI —Boldin 8-84; Fitzgerald 7-127, 2 TD; Breaston 6-71; James 4-28; Arrington 2-35; Hightower 2-13; Urban 1-18; Patrick 1-1, 1 TD.

TEAM STAT	TISTICS	
	Steelers	Cardinals
1st Downs	20 (4-12-4)	23 (2-20-1)
3rd Downs	4-10 (40%)	3-8 (38%)
4th Downs	0-0 (0%)	0-0 (0%)
Total Net Yards	292	407
Plays-Avg.	58-5.0	57-7.1
Rushing Yards	58	33
Rush AttAvg.	26-2.2	12-2.8
Passing Yards	234	374
Sacks	2-3	2-22
AttCompInt.	30-21-1	43-31-1
Punts-Avg.	3-46.3	5-36.0
Penalties	7-56	11-106
Fumbles-Lost	0-0	2-1
Time of Poss.	33:01	26:59

GAME SUMMARY							
	1	2	3	4	F		
STEELERS	3	14	3	7	27		
Cardinals	0	7	0	16	23		

TEAM	Q	TIME	PLAY	DRIVE	SCORE
PIT	1	9:45	Reed 18 FG	9-71; 5:15	3-0
PIT	2	14:01	Russell 1 run (Reed kick)	11-69; 7:12	10-0
ARI	2	8:34	Patrick 1 pass from Warner (Rackers kick)	9-83; 5:27	10-7
PIT	2	0:00	Harrison 100 interception return (Reed kick)	—;—	17-7
PIT	3	2:11	Reed 21 FG	16-79; 8:39	20-7
ARI	4	7:33	Fitzgerald 1 pass from Warner (Rackers kick)	8-87; 3:57	20-14
ARI	4	2:58	Safety (Hartwig Holding in End Zone)	—;—	20-16
ARI	4	2:37	Fitzgerald 64 pass from Warner (Rackers kick)	2-64; 0:21	20-23
PIT	4	0:35	Holmes 6 pass from Roethlisberger (Reed kick)	8-78: 2:02	27-23





Green Bay 31 Pittsburgh 25

OWL XLV (FEB. 6. 2011)



ARLINGTON —The Steelers could not overcome an early 18-point deficit and fell short in their quest for their seventh Super Bowl victory, losing to the Green Bay Packers 31-25 in Super Bowl XLV.

The Packers struck first when QB Aaron Rodgers found WR Jordy Nelson for a 29-yard touchdown pass late in the first quarter to give Green Bay the 7-0 lead. Only 24 seconds later, Steelers' QB Ben Roethlisberger was picked off by S Nick Collins, who returned it 37 yards for a touchdown to give the Packers a 14-0 lead at the end of the first quarter.

The Steelers got on the board early in the second quarter when K Shaun Suisham connected from 33 yards to cut the Packers' lead to 14-3. On the Steelers' next possession, Roethlisberger was picked off again. On the Packers' ensuing drive, Rodgers found WR Greg Jennings for a 21-yard touchdown to put Green Bay ahead 21-3.

The Steelers though would cut the lead to 21–10 when WR Hines Ward caught an eight-yard touchdown pass from Roethlisberger late in the first half. Ward finished the game with seven catches for 78 yards and one touchdown.

Pittsburgh cut the lead to 21–17 in the third quarter when RB Rashard Mendenhall scored from eight yards. Mendenhall finished with a game-high 63 yards rushing and one touchdown.

The Steelers' defense forced the Packers to punt on every third-quarter possession, and the offense looked to take the lead. However, on the first play of the fourth quarter, Mendenhall fumbled, the Packers marched down the field, and Rodgers found Jennings again, this time for an eight-yard score, increasing their lead to 28-17.

The Steelers, however, responded on their ensuing possession as Roethlisberger found WR Mike Wallace for a 25-yard touchdown pass, and with a two-point conversion, the Steelers were only down 28-25.

On the Packers' next drive, K Mason Crosby connected from 23 yards out to give Green Bay a
six-point lead. The Steelers still had time, taking over with two minutes left in the game, but
they failed to convert a fourth-and-five from their own 33-yard line



WR Mike Wallace finished with nine catches for 89 yards and a touchdown in Super Bowl XLV.

INDIVIDUAL !	STATISTICS
RUSHING	PIT — Mendenhall 14-63, 1TD; Roethlisberger 4-31; Redman 2-19; Moore 3-13. GB — Starks 11-52; Rodgers 2-(-1).
PASSING	PIT — Roethlisberger 40-25-2, 263, 2TD. GB — Rodgers 39-24-0, 304, 3 TD.
RECEIVING	PIT — Wallace 9-89, 1TD; Ward 7-78, 1TD; Randle El 2-50; Sanders 2-17; Miller 2-12; Spaeth 1-9; Mendenhall 1-7; Brown 1-1. GB — Nelson 9-140, 1TD; Jones 5-50; Jennings 4-64, 2TD; Driver 2-28; Jackson 1-14; Quarless 1-5; Hall 1-2; Crabtree 1-1.

TEAM STAT	ristics	
	Steelers	Cardinals
1st Downs	19 (8-11-0)	15 (4-11-0)
3rd Downs	7-13 (54%)	6-13 (46%)
4th Downs	0-1 (0%)	0-0 (0%)
Total Net Yards	387	338
Plays-Avg.	64-6.0	55-6.1
Rushing Yards	126	50
Rush AttAvg.	23-5.5	13-3.8
Passing Yards	261	288
AttCompInt.	40-25-2	39-24-0
Sacks By	3-16	1-2
Punts-Avg.	3-51.0	6-40.5
Penalties	6-55	7-67
Fumbles-Lost	1-1	1-0
Time of Poss.	33:25	26:35

GAME SUMMARY							
	1	2	3	4	F		
STEELERS	0	10	7	8	25		
Packers	14	7	0	10	31		

TEAM	Q	TIME	PLAY	DRIVE	SCORE
GB	1	3:44	Nelson 29 pass from Rodgers (Crosby kick)	9-80; 4:33	0-7
GB	1	3:20	Collins 37 interception return (Crosby kick)	—;—	0-14
PIT	2	11:08	Suisham 33 FG	13-49; 7:12	3-14
GB	2	2:24	Jennings 21 pass from Rodgers (Crosby kick)	4-53; 2:04	3-21
PIT	2	0:39	Ward 8 pass from Roethlisberger (Suisham kick)	7-77; 1:45	10-21
PIT	3	10:19	Mendenhall 8 run (Suisham kick)	5-50; 2:20	17-21
GB	4	11:57	Jennings 8 pass from Rodgers (Crosby kick)	8-55; 2:53	17-28
PIT	4	7:34	Wallace 25 pass from Roethlisberger (Suisham kick)	7-66; 4:23	25-28
GB	4	2:07	Crosby 23 FG	10-70; 5:27	25-31



		MOST GAMES
Rank	No.	Name
1.	22	Ben Roethlisberger (2004-20)
2.	19	Mel Blount (1972-83)
	19	Terry Bradshaw (1972–82)
	19	Franco Harris (1972-83)
5.	18	Larry Brown (1972-83)
	18	Hines Ward (2001–11)
	18	James Harrison (2002, 2004-12, 2014-16)
		MOST POINTS (CAREER)
Rank	No.	Name
1.	102	Franco Harris (1972-83)
2.	85	Jeff Reed (2003-10)
3.	81	Roy Gerela (1972–78)
4.	72	John Stallworth (1974-84)
5.	68	Gary Anderson (1982–94)
		MOST POINTS (GAME)
Rank	No.	Name
1.	18	Chris Boswell (1-15-17 at Kansas City)
2.	16	Norm Johnson (1-6-96 vs. Buffalo)
3.	14	Gary Anderson (12–31–89 at Houston)
		MOST TOUCHDOWNS (CAREER)
Rank	No.	Name
1.	17	Franco Harris (1972–83)
2.	12	John Stallworth (1974–84)
3.	10	Hines Ward (2001–11)
4.	9	Lynn Swann (1974-82)
1.	9	Jerome Bettis (1996-05)
	,	MOST TOUCHDOWNS (GAME)
Rank	Na	Name
	No.	1141114
1. 2.	3	Franco Harris (12-22-74 vs. Buffalo)
Ζ.	2	21 times, last by Chase Claypool (1-10-21 vs. Cleveland)
		MOST FIELD GOALS (CAREER)
Rank	No.	Name
1.	16	Jeff Reed (2003-10)
	16	Chris Boswell (2015-20)
3.	15	Roy Gerela (1972-78)
	15	Gary Anderson (1982–94)
		MOST FIELD GOALS (GAME)
Rank	No.	Name
1.	*6	Chris Boswell (1-15-17 at Kansas City)
2.	4	Chris Boswell (1-9-16 at Cincinnati)
	4	Norm Johnson (1-6-1996 vs. Buffalo)
	4	Gary Anderson (12/31/1989 at Houston)
	MOST	CONSECUTIVE FIELD GOALS (CAREER)
Rank	No.	Name
		Chris Boswell (1-9-16 at Cincinnati through 1-10-21 vs.
1.	16	Cleveland)

		LONGEST FIELD GOAL
Rank	No.	Name
1.	50	Gary Anderson (12-31-89 at Houston)
·	50	Norm Johnson (12–29–96 vs. Indianapolis)
3.	49	Chris Boswell (1-10-21 vs. Cleveland)
	48	Gary Anderson (12–31–89 at Houston)
	47	Jeff Reed (1–22–06 at Denver)
	47	Shaun Suisham (1-3-15 vs. Baltimore)
	47	Chris Boswell (1-17-16 at Denver)
3.	46	Norm Johnson (1–28–96 vs. Dallas)
	46	Kris Brown (1–20–02 vs. Baltimore)
	46	Jeff Reed (1-18-09 vs. Baltimore)
	MOST	FIELD GOAL ATTEMPTS (CAREER)
Rank	No.	Name
	26	Roy Gerela (1972–78)
	19	Gary Anderson (1982–94)
	18	Jeff Reed (2002-10)
ļ <u>.</u>	16	Chris Boswell (2015-20)
	MOS'	T FIELD GOAL ATTEMPTS (GAME)
Rank	No.	Name
	6	Chris Boswell (1–15–17 at Kansas City)
<u>. </u>	4	7 times, last time by Chris Boswell (1-9-16 at Cincinnati)
··).	3	10 times, last time by Chris Boswell (1–17–16 at Denver)
		Γ EXTRA POINTS MADE (CAREER)
\I		
lank	No.	Name
	37 36	Jeff Reed (2003-10)
		Roy Gerela (1972-78)
		ST EXTRA POINTS MADE (GAME)
ank	No.	Name
•	6	Chris Boswell (1-14-18 vs. Jacksonville)
	5	Roy Gerela (1-21-79 vs. Dallas)
	5	Jeff Reed (1–11–09 vs. San Diego)
	4	11 times, last time by Shaun Suisham (1–15–11 vs. Baltimore)
	MOST EX	KTRA POINTS ATTEMPTED (CAREER)
Rank	No.	Name
	42	Roy Gerela (1971–78)
	37	Jeff Reed (2002-2010)
	23	Gary Anderson (1982-94)
	MOST I	EXTRA POINTS ATTEMPTED (GAME)
lank	No.	Name
	6	Chris Boswell (1-14-18 vs. Jacksonville)
	5	Roy Gerela (1-21-79 vs. Dallas)
	5	Matt Bahr (12–30–79 vs. Miami)
	5	Jeff Reed (1–11–09 vs. San Diego)
	4	14 times, last time by Chris Boswell (1-8-17 vs. Miami)
		OST RUSHING YARDS (CAREER)
Rank	No.	Name
	1,556	Franco Harris (1972–83)
).	674	Jerome Bettis (1996-05)
 3.	480	Rocky Bleier (1972-79)
	471	Willie Parker (2005–08)
1.	4/ 1	VVIIIIC I dIKCI (ZUUJ-UO)







5.

424

Le'Veon Bell (2016-17)



	MOST RUSHING YARDS (GAME)				
Rank	No.	Name			
1.	170	Le'Veon Bell (1-15-17 at Kansas City)			
2.	167	Le'Veon Bell (1-8-17 vs. Miami)			
3.	158	Franco Harris (1–12–75 vs. Minnesota)			
4.	153	Franco Harris (12–27–75 vs. Baltimore)			
5.	146	Willie Parker (1-11-09 vs. San Diego)			
6.	133	Barry Foster (1-7-95 vs. Cleveland)			
7.	132	Franco Harris (12–19–76 at Baltimore)			
8.	121	Rashard Mendenhall (1–23–11 vs. N.Y. Jets)			
	121	Isaac Redman (1-8-12 at Denver)			
10.	120	Merril Hoge (1-7-90 at Denver)			
	MOS	ST RUSHING ATTEMPTS (CAREER)			

	MOST	RUSHING ATTEMPTS (CAREER)
Rank	No.	Name
1.	400	Franco Harris (1972-83)
2.	199	Jerome Bettis (1996-05)
3.	141	Rocky Bleier (1972–79)
4.	127	Willie Parker (2005-08)
5.	81	Le'Veon Bell (2016-17)

	M	DST RUSHING ATTEMPTS (GAME)
Rank	No.	Name
1.	34	Franco Harris (1–12–75 vs. Minnesota)
2.	30	Le'Veon Bell (1-15-17 at Kansas City)
3.	29	Le'Veon Bell (1-8-17 vs. Miami)
	29	Franco Harris (12-29-74 at Oakland)
5.	28	Franco Harris (12-24-77 at Denver)
6.	27	Willie Parker (1/11/09 vs. San Diego)
	27	Franco Harris (12/27/75 vs. Baltimore)
	27	Franco Harris (1/18/76 vs. Dallas)
	27	Franco Harris (1/4/76 vs. Oakland)
	27	Rashard Mendenhall (1/23/11 vs. N.Y. Jets)
	27	Jerome Bettis (1/15/05 vs. N.Y. Jets)

	MOST	F RUSHING TOUCHDOWNS (CAREER)
Rank	No.	Name
1.	16	Franco Harris (1972-83)
2.	9	Jerome Bettis (1996-05)
3.	4	Rocky Bleier (1972-79)
	4	Bam Morris (1994-95)
	4	Kordell Stewart (1995–2001)
	4	Amos Zereoue (2001-02)
	4	Rashard Mendenhall (2010)
	1400	T DUCKING TOUCHDOWNE (CAME)

	MOST	RUSHING TOUCHDOWNS (GAME)
Rank	No.	Name
1.	3	Franco Harris (12-22-74 vs. Buffalo)
2.	2	13 times, last time by Le'Veon Bell (1-8-17 vs. Miami)

Rank	No.	Name
1.	7.13	Isaac Redman (2010–2011)
2.	6.33	Merril Hoge (1989-93)
3.	5.27	Terry Bradshaw (1972–82)
4.	5.23	Le'Veon Bell (2016-17)
5.	5.22	Kordell Stewart (1995–2001)
6.	5.13	Frank Pollard (1982-84)
7.	4.71	Walter Abercrombie (1982-84, 1988)
8.	4.44	Barry Foster (1992, 1994)
9.	4.33	Tim Worley (1989)
10.	4.00	Reggie Harrison (1974-77)

	Ll	JNUEST RUNS FRUM SCRIMMAGE			
Rank	No.	Name			
1.	75	Willie Parker (2–5–06 vs. Seattle)			
2.	50	Franco Harris (12–19–76 at Baltimore)			
3.	49	Merril Hoge (12-31-89 at Houston)			
4.	45	Merril Hoge (1-7-90 at Denver)			
5.	44	Martavis Bryant (1–9–16 at Cincinnati)			
6.	6. 40 Martavis Bryant (1–17–16 at Denver)				
	40	Kordell Stewart (1-3-98 vs. New England)			
8.	38	Le'Veon Bell (1-15-17 at Kansas City)			
9.	36	Amos Zereoue (1-5-03 vs. Cleveland)			
10.	35	Rashard Mendenhall (1-3-11 vs. N.Y. Jets)			

	M	MOST YARDS PASSING (CAREER)	
Rank	No.	Name	
1.	5,757	Ben Roethlisberger (2004-20)	
2.	3,833	Terry Bradshaw (1972-82)	
3.	1,690	Neil O'Donnell (1992-95)	
4.	744	Kordell Stewart (1995-97, 2001)	
5.	633	Tommy Maddox (2002)	
	1	ACCT VADDE DACCING (CAME)	

Rank	No.	Name
1.	501	Ben Roethlisberger (1-10-21 vs. Cleveland)
2.	469	Ben Roethlisberger (1-14-18 vs. Jacksonville)
3.	367	Tommy Maddox (1–5–03 vs. Cleveland)
4.	349	Neil O'Donnell (1–15–95 vs. San Diego)
5.	339	Ben Roethlisberger (1-17-16 at Denver)
6.	337	Ben Roethlisberger (1-5-08 vs. Jacksonville)
7.	334	Ben Roethlisberger (1-3-15 vs. Baltimore)
8.	325	Terry Bradshaw (1–9–83 vs. San Diego)
9.	318	Terry Bradshaw (1-21-79 vs. Dallas)
10.	314	Ben Roethlisberger (1-22-17 at New England

	MU	DI PASSING ATTEMPTS (CAREER)
Rank	No.	Name
1.	744	Ben Roethlisberger (2004-20)
2.	456	Terry Bradshaw (1972–82)
3.	273	Neil O'Donnell (1992-95)
4.	142	Kordell Stewart (1995–2001)
5.	89	Tommy Maddox (2002)

www.steelers.com
y @Steelers
 y @Steelers
 Q @Steelers
 Q @Steelers





		7		
1	Steeler	t		
1	-	٠		
	-		_	_

		DST PASSING ATTEMPTS (GAME)	
Rank	No.	Name	
1.	68	Ben Roethlisberger (1-10-21 vs. Cleveland)	
2.	58	Ben Roethlisberger (1-14-18 vs. Jacksonville)	
3.	54	Neil O'Donnell (1-15-95 vs. San Diego)	
<u>4.</u>	49	Neil O'Donnell (1-28-96 vs. Dallas)	
5.	48	Tommy Maddox (1-5-03 vs. Cleveland)	
6.	47	Ben Roethlisberger (1-22-17 at New England)	
7.	45	Ben Roethlisberger (1-3-15 vs. Baltimore)	
8.	42	Ben Roethlisberger (1-5-08 vs. Jacksonville)	
	42	Kordell Stewart (1-27-02 vs. New England)	
	42	Neil O'Donnell (1-8-94 at Kansas City)	
	MU	ST PASSES COMPLETED (CAREER)	
Rank	No.	Name	
1.	469	Ben Roethlisberger (2004-20)	
2.	261	Terry Bradshaw (1972–82)	
3.	158	Neil O'Donnell (1992-95)	
4.	69	Kordell Stewart (1995–2001)	
5.	51	Tommy Maddox (2002)	
	M	OST PASSES COMPLETED (GAME)	
Rank	No.	Name	
1.	47	Ben Roethlisberger (1-10-21 vs. Cleveland)	
2.	37	Ben Roethlisberger (1-14-18 vs. Jacksonville)	
3.	32	Neil O'Donnell (1-15-95 vs. San Diego)	
4.	31	Ben Roethlisberger (1-22-17 at New England)	
	31	Ben Roethlisberger (1-3-14 vs. Baltimore)	
б.	30	Tommy Maddox (1–5–03 vs. Cleveland)	
7.	29	Ben Roethlisberger (1-5-08 vs. Jacksonville)	
8.	28	Neil O'Donnell (1–28–96 vs. Dallas)	
	28	Terry Bradshaw (1–9–83 vs. Dan Diego	
10.	25	Ben Roethlisberger (2-6-11 vs. Green Bay)	
	25	Neil O'Donnell (1–14–96 vs. Indianapolis)	
	M	OST CONSECUTIVE COMPLETIONS	
Rank	No.	Name	
1.	14	Ben Roethlisberger (1-14-18 vs. Jacksonville)	
	14	Terry Bradshaw (1–9–83 vs. San Diego)	
3.	13	Ben Roethlisberger (1-22-17 at New England)	
		LONGEST PASS COMPLETIONS	
Rank	No.	Name	
1.	76t	Terry Bradshaw to Frank Lewis (12–19–76 at Baltimore)	
2.	75t	Terry Bradshaw to John Stallworth (1-21-79 vs. Dallas)	
3.	73t	Terry Bradshaw to John Stallworth (1–20–80 vs. L.A. Rams)	
		Ben Roethlisberger to Santonio Holmes (1-18-09	
4.	65t	Baltimore)	
	65t	Mark Malone to John Stallworth (1-6-85 at Miami)	
6.	64t	Terry Bradshaw to Lynn Swann (1–18–76 vs. Dallas)	
7.	62t	Ben Roethlisberger to Antonio Brown (1-8-17 vs.	
		Miami)	
8.	60	Terry Bradshaw to Franco Harris (12–23–72 vs Oakland)	
9.	58	Cliff Stout to John Stallworth (1–20–80 at L.A. Raiders)	

		MPLETION PCT. (CAREER) - MIN. 50 AT	
Rank	No.	Name	
1.	63.0%	Ben Roethlisberger (469-744, 2004-20)	
2.	58.0%	Mike Tomczak (29–50, 1994–97)	
3.	57.9%	Neil O'Donnell (133-232, 1992-95)	
4.	57.3%	Tommy Maddox (51-89, 2002)	
5.	57.2%	Terry Bradshaw (261-456, 1972-82)	
HIG	GHEST CO	IMPLETION PCT. (GAME) - MIN. 15 ATT	
Rank	No.	Name	
1.	77.8%	Terry Bradshaw (14–18, 12–19–76 at Baltimore)	
2.	73.7%	Ben Roethlisberger (14-19, 1-8-06 at Cincinnati)	
3.	72.4%	Ben Roethlisberger (21-29, 1-22-06 at Denver)	
4.	72.2%	Ben Roethlisberger (13-18, 1-8-17 vs. Miami)	
5.	71.8%	Terry Bradshaw (28–39, 1–9–83 vs. San Diego)	
<u>5.</u> 6.	70.0%	Ben Roethlisberger (21-30, 2-1-09 vs. Arizona)	
7.	69.6%	Neil O'Donnell (16-23, 1-7-95 vs. Cleveland)	
7. 8.	69.1%	Ben Roethlisberger (47-68, 1-10-21 vs. Cleveland)	
8. 9.		Ben Roethlisberger (47-08, 1-10-21 vs. Cieveiana Ben Roethlisberger (29-42, 1-5-08 vs. Jacksonville	
9. 10.	69.0%	 	
10.	68.9%	Ben Roethlisberger (31-45, 1-3-15 vs. Baltimore)	
	MUS	T TOUCHDOWN PASSES (CAREER)	
Rank	No.	Name	
1.	34	Ben Roethlisberger (2004-20)	
2.	30	Terry Bradshaw (1972–82)	
3.	9	Neil O'Donnell (1992–95)	
4.	5	Tommy Maddox (2002)	
5.	4	Mark Malone (1983-84)	
	MO	ST TOUCHDOWN PASSES (GAME)	
Rank	No.	Name	
1.	5	Ben Roethlisberger (1-14-18 vs. Jacksonville)	
<u>1.</u> 2.	4	Ben Roethlisberger (1-14-16 vs. Jacksonvine)	
۷٠	4	Terry Bradshaw (1–21–79 vs. Dallas)	
1	3		
4.	3	Terry Bradshaw (12–19–76 at Baltimore)	
		Mark Malone (1-6-85 at Miami)	
	3	Neil O'Donnell (1–8–94 at Kansas City)	
	3	Tommy Maddox (1–5–03 vs. Cleveland)	
	3	Ben Roethlisberger (1-8-06 at Cincinnati)	
	MU5'I	PASSES INTERCEPTED (CAREER)	
Rank	No.	Name	
1.	28	Ben Roethlisberger (2004-20)	
2.	26	Terry Bradshaw (1972–82)	
3.	8	Kordell Stewart (1995–2001)	
	8	Neil O'Donnell (1992-95)	
5.	4	Mike Tomczak (1994, 1996-97)	
		T PASSES INTERCEPTED (GAME)	
		Name	
Dank	No	INAME	
Rank	No.		
Rank 1.	No. 4	Ben Roethlisberger (1-10-21 vs. Cleveland) 10 times, last time by Ben Roethlisberger (1-5-08 vs.	

47

10.

Terry Bradshaw to Lynn Swann (1–20–80 vs. L.A. Rams)



		MOST RECEPTIONS (CAREER)
Rank	No.	Name
	88	Hines Ward (2001–11)
)	57	John Stallworth (1974–84)
.	51	Antonio Brown (2010-17)
	51	Franco Harris (1972-83)
).	49	Heath Miller (2005–15)
).	48	Lynn Swann (1974-82)
'. '.	43	Ernie Mills (1992-96)
· B.	31	Andre Hastings (1993-96)
).).	27	Antwaan Randle El (2002, 2004–05, 2010)
0.	26	Yancey Thigpen (1992-97)
0.	20	
		MOST RECEPTIONS (GAME)
Rank	No.	Name
l .	13	JuJu Smith-Schuster (1-10-21 vs. Cleveland)
2.	11	Diontae Johnson (1-10-21 vs. Cleveland)
	11	Franco Harris (1–9–83 vs. San Diego)
	11	Hines Ward (1–5–03 vs. Cleveland)
5.	10	Vance McDonald (1-14-18 vs. Jacksonville)
	10	John Stallworth (12–30–78 vs. Denver)
	10	Andre Hastings (1–28–96 vs. Dallas)
	10	Hines Ward (1-15-05 vs. N.Y. Jets)
	10	Hines Ward (1–5–08 vs. Jacksonville)
0.	9	Le'Veon Bell (1-14-18 vs. Jacksonville)
	9	Santonio Holmes (2-1-09 vs. Arizona)
	9	Mike Wallace (2-6-11 vs. Green Bay)
	9	Antonio Brown (1–3–15 vs. Baltimore)
	9	Martavis Bryant (1–17–16 at Denver)
	-	IST YARDS RECEIVING (CAREER)
Rank	No.	Name
	1,181	Hines Ward (2001–11)
)	1,054	John Stallworth (1974-84)
S	907	Lynn Swann (1974–82)
ŀ	837	Antonio Brown (2010-17)
).	587	Heath Miller (2005–15)
	587	Ernie Mills (1992-96)
<u>'</u> .	504	Franco Harris (1972-83)
8.	378	Plaxico Burress (2001–04)
).	365	Antwaan Randle El (2002, 2004-05, 2010)
0.	352	Yancey Thigpen (1992–97)
	M	OST YARDS RECEIVING (GAME)
Rank	No.	Name
	161	Lynn Swann (1–18–76 vs. Dallas)
· 2.	157	Juju Smith-Schuster (1-10-21 vs. Cleveland)
4. 3.	156	John Stallworth (12-30-78 vs. Denver)
		The state of the s
ł.	154	Martavis Bryant (1–17–16 at Denver)
).	135	Hines Ward (1–5–08 vs. Jacksonville)
).	132	Antonio Brown (1–14–18 vs. Jacksonville)
·	131	Santonio Holmes (2-1-09 vs. Arizona)
8.	124	Antonio Brown (1–8–17 vs. Miami)
0.	124 123	Lynn Swann (1-21-79 vs. Dallas) Hines Ward (2-5-06 vs. Seattle)

	MOST	TOUCHDOWNS RECEIVING (CAREER)
Rank	No.	Name
1.	12	John Stallworth (1974-84)
2.	10	Hines Ward (2001–11)
3.	9	Lynn Swann (1974–82)
4.	4	Antonio Brown (2010-17)
	4	Heath Miller (2005-15)
6.	3	Martavis Bryant (2014–15, '17)
	3	Santonio Holmes (2007-08)
	3	Plaxico Burress (2001–2004)
	MOS	T TOUCHDOWNS RECEIVING (GAME)
Rank	No.	Name
1.	2	7 times, last time by Chase Claypool (1-10-21 vs. Cleveland)
M	INST CO	NSECUTIVE GAMES WITH A RECEPTION
Rank	No.	Name
1.	17	John Stallworth (12–29–74 at Oakland to 1–6–85 at Miami)
1.	17	Hines Ward (1-20-02 vs. Baltimore — 2-6-11 vs. Green Bay)
3.	13	Lynn Swann (12–27–75 vs. Baltimore to 1–9–83 vs. San Diego)
٥.	13	MOST PUNTS (CAREER)
Rank	No.	Name
1.	48	Bobby Walden (1972-76)
2.	36	Josh Miller (1996-2001)
3.	26	Chris Gardocki (2004-05)
4.	25	Jordan Berry (2015-20)
	25	Craig Colquitt (1978-84)
6. 7.	18	Mark Royals (1992-94)
	14	Mitch Berger (2008)
8.	12	Tom Rouen (2002)
	12	Jeremy Kapinos (2010–11) Rohn Stark (1995)
	IZ	
		MOST PUNTS (GAME)
Rank	No.	Name
1.	9	Josh Miller (1-3-98 vs. New England)
	9	Josh Miller (1–5–97 at New England)
3.	8	Craig Colquitt (1–1–84 at Los Angeles Raiders)
4.	7	Jordan Berry (1-9-16 at Cincinnati)
	7	Mitch Berger (1–18–09 vs. Baltimore)
	7	Bobby Walden (12–26–76 at Oakland)
_	7	Bobby Walden (1-12-75 vs. Minnesota)
8.	6	Mark Royals (1–8–94 at Kansas City)
	6	Bobby Walden (12-23-72 vs. Oakland)
	6	Josh Miller (1–20–02 vs. Baltimore)
	6	Josh Miller (1-27-02 vs. New England)
	6	Tom Rouen (1-11-03 at Tennessee)
	6	Jordan Berry (1-17-16 at Denver)



		LEKS IN THE POSTSEASON
		UNT AVERAGE (CAREER) - MIN. 10 PUNTS
Rank	No.	Name
1.	47.4	Jeremy Kapinos (2010–11)
2.	44.1	Mark Royals (1992–94)
3.	43.8	Craig Colquitt (1978–84)
4.	42.9	Chris Gardocki (2004–05)
5.	42.5	Mitch Berger (2008)
6.	41.5	Bobby Walden (1972-76)
7.	40.1	Jordan Berry (2015-20)
8.	39.5	Josh Miller (1996)
9.	38.1	Rohn Stark (1995)
10	33.6	Tom Rouen (2002)
HI	GHEST	PUNT AVERAGE (GAME) - MIN. 3 PUNTS
Rank	No.	Name
1.	51.0	Jeremy Kapinos (2–6–11 vs. Green Bay)
2.	48.7	Chris Gardocki (2-5-06 vs. Seattle)
3.	48.5	Jeremy Kapinos (1–15–11 vs. Baltimore)
4.	48.0	Mitch Berger (1–11–09 vs. San Diego)
5.	47.0	Chris Gardocki (1–8–06 at Cincinnati))
6.	46.3	Mitch Berger (2–1–09 vs. Arizona)
7.	46.0	Jeremy Kapinos (1-8-12 at Denver)
8.	44.8	Rohn Stark (1–28–96 vs. Dallas)
9.	44.7	Mark Royals (1–8–94 at Kansas City)
10.	44.4	Mark Royals (1–15–95 vs. San Diego)
		LONG PUNTS
Rank	No.	Name
1.	66	Craig Colquitt (1-6-80 vs. Houston)
2.	62	Jeremy Kapinos (1–8–12 at Denver)
3.	61	Bobby Walden (12-23-72 vs. Oakland)
4.	60	2 times, last time by Chris Gardocki (2-5-06 vs. Seattle)
6.	59	3 times, last time by Jordan Berry (1–10–21 vs. Cleveland)
9.	56	Jeremy Kapinos (2–6–11 vs. Green Bay)
10.	55	4 times, last time by Jeremy Kapinos (1–15–11 vs. Baltimore)
		MOST PUNT RETURNS (CAREER)
Rank	No.	Name
1.	26	Antwaan Randle El (2002-10)
2.	23	Theo Bell (1976-79)
۷.	14	Glen Edwards (1972-77)
3		dell'Edwards (1972 77)
		Lynn Swann (1974–82)
	12	Lynn Swann (1974-82) Antonio Brown (2010-16)
4.	12 12	Antonio Brown (2010-16)
4.	12 12 10	Antonio Brown (2010-16) Rod Woodson (1989-96)
4. 6.	12 12 10 10	Antonio Brown (2010-16) Rod Woodson (1989-96) Jahine Arnold (1996)
4. 6.	12 12 10 10 7	Antonio Brown (2010-16) Rod Woodson (1989-96) Jahine Arnold (1996) Santonio Holmes (2007-08)
4.6.	12 12 10 10 7 7	Antonio Brown (2010-16) Rod Woodson (1989-96) Jahine Arnold (1996) Santonio Holmes (2007-08) Andre Hastings (1993-96)
4.6.	12 12 10 10 7 7	Antonio Brown (2010-16) Rod Woodson (1989-96) Jahine Arnold (1996) Santonio Holmes (2007-08) Andre Hastings (1993-96) Troy Edwards (2001)
4.6.8.	12 12 10 10 7 7 7	Antonio Brown (2010-16) Rod Woodson (1989-96) Jahine Arnold (1996) Santonio Holmes (2007-08) Andre Hastings (1993-96) Troy Edwards (2001) MOST PUNT RETURNS (GAME)
4. 6. 8. Rank	12 12 10 10 7 7 7 7	Antonio Brown (2010-16) Rod Woodson (1989-96) Jahine Arnold (1996) Santonio Holmes (2007-08) Andre Hastings (1993-96) Troy Edwards (2001) MOST PUNT RETURNS (GAME) Name
4. 6. 8. Rank	12 12 10 10 7 7 7 7 No.	Antonio Brown (2010-16) Rod Woodson (1989-96) Jahine Arnold (1996) Santonio Holmes (2007-08) Andre Hastings (1993-96) Troy Edwards (2001) MOST PUNT RETURNS (GAME) Name Theo Bell (1-7-79 vs. Houston)
3. 4. 6. 8. Rank 1. 2. 6.	12 12 10 10 7 7 7 7	Antonio Brown (2010-16) Rod Woodson (1989-96) Jahine Arnold (1996) Santonio Holmes (2007-08) Andre Hastings (1993-96) Troy Edwards (2001) MOST PUNT RETURNS (GAME) Name

		T PUNT RETURN YARDS (CAREER)
Rank	No.	Name
1.	288	Antwaan Randle El (2002–10)
2.	195	Theo Bell (1976-79)
3.	133	Glen Edwards (1972–77)
4.	111	Jahine Arnold (1996)
5.	103	Santonio Holmes (2007–08)
	MU	ST PUNT RETURN YARDS (GAME)
Rank	No.	Name
1.	91	Theo Bell (1-7-79 vs. Houston)
2.	78	Will Blackwell (1-3-98 vs. New England)
3.	77	Antwaan Randle El (1-5-03 vs. Cleveland)
	77	Jahine Arnold (12-29-96 vs. Indianapolis)
5.	73	Santonio Holmes (1-11-09 vs. San Diego)
6.	65	Troy Edwards (1-20-02 vs. Baltimore)
7.	53	Andre Hastings (1–14–96 vs. Indianapolis)
8.	50	Antwaan Randle El (1-15-06 at Indianapolis)
9.	40	Antwaan Randle El (1-23-05 vs. New England)
10.	34 400 T D	Jahine Arnold (1–5–97 at New England)
		UNT RETURN TOUCHDOWNS (CAREER)
Rank	No.	Name
1.	1	Antwaan Randle El (2002-10)
	1	Santonio Holmes (2007–08)
	MUST	PUNT RETURN TOUCHDOWNS (GAME)
Rank	No.	Name
1.	1	Antwaan Randle El (1-5-03 vs. Cleveland)
	1	Santonio Holmes (1–11–09 vs. San Diego)
HIGH	EST PU	'NT RETURN AVERAGE (CAREER) - MIN. 10
Rank	No.	Name
1.	11.1	Jahine Arnold (1996)
	11.1	Antwaan Randle El (2002-10)
3.	9.5	Glen Edwards (1972-77)
4.	8.5	Theo Bell (1976-79)
5.	7.7	Lynn Swann (1974–82)
6.	6.2	Rod Woodson (1989-96)
HIG	HEST F	PUNT RETURN AVERAGE (GAME) - MIN. 3
Rank	No.	Name
1.	19.5	Will Blackwell (1–3–98 vs. New England)
2.	19.3	Antwaan Randle-El (1-5-03 vs. Cleveland)
3.	17.7	Andre Hastings (1-14-96 vs. Indianapolis)
4.	16.3	Troy Edwards (1–20–02 vs. Baltimore)
5.	15.4	Jahine Arnold (12-29-96 vs. Indianapolis)
		LONGEST PUNT RETURNS
Rank	No.	Name
1.	67t	Santonio Holmes (1–11–09 vs. San Diego)
2.	66t	Antwaan Randle El (1-5-03 vs. Cleveland)
3.	58	Will Blackwell (1-3-98 vs. New England)
4.	35	Troy Edwards (1–20–02 vs. Baltimore)
4.		



		COM WOVODE DEMUNYO (OADERN)
	M	OST KICKOFF RETURNS (CAREER)
Rank	No.	Name
1.	17	Ernie Mills (1992–96)
2.	16	Larry Anderson (1978-79)
3.	13	Antonio Brown (2010-16)
4.	11	Ike Taylor (2004–2014)
5.	10	Rod Woodson (1989-96)
	10	Antwaan Randle El (2002-10)
	N	NOST KICKOFF RETURNS (GAME)
Rank	No.	Name
1.	6	Ray-Ray McCloud (1-10-21 vs. Cleveland)
2.	5	5 times, last time by Najeh Davenport (1–5–08 vs. Jacksonville)
7.	4	13 times, last by Antonio Brown (2-6-11 vs. Green Bay)
	MOST	KICKOFF RETURN YARDS (CAREER)
Rank	No.	Name
1.	387	Larry Anderson (1978-79)
2.	354	Ernie Mills (1992-96)
3.	257	Antonio Brown (2010-16)
J.		T KICKOFF RETURN YARDS (GAME)
Danla		
Rank	No.	Name
1.		Larry Anderson (1-20-80 vs. Los Angeles Rams)
2.	146	Ray-Ray McCloud (1-10-21 vs. Cleveland)
3.	106	Rich Erenberg (1–6–85 at Miami)
<u>4.</u> 5.	99	Ernie Mills (1–5–97 at New England)
	96	Ernie Mills (1–14–96 vs. Indianapolis)
6.	88	Antonio Brown (2-6-11 vs. Green Bay)
7.	86	2 times, last time by Lee Mays (1–11–03 at Tennessee)
9.	85 TOT 141	Antonio Brown (1-15-11 vs. Baltimore)
HIUH	ESI KII	CKOFF RETURN AVERAGE (CAREER) - MIN. 10
Rank	No.	Name
1.	24.2	Larry Anderson (1978-79)
2.	20.8	Ernie Mills (1992-96)
3.	19.8	Antonio Brown (2010-16)
4.	18.3	Antwaan Randle-El (2002-10)
5.	18.0	lke Taylor (2004–14)
HIGH	EST KI	CKOFF RETURN AVERAGE (GAME) - MIN. 3
Rank	No.	Name
1.	32.4	Larry Anderson (1–20–80 vs. Los Angeles Rams)
2.	27.0	Lee Mays (1-11-03 at Tennessee)
3.	25.7	Steve Davis (12-22-03 at Oakland)
4.	25.3	Steve Davis (12-29-74 at Oakland)
		LONGEST KICKOFF RETURNS
Rank	No.	Name
1.	NO.	Larry Anderson (1–20–80 vs. Los Angeles Rams)
2.	38	· · · · · · · · · · · · · · · · · · ·
3.	36	Antonio Brown (2-6-11 vs. Green Bay) Ernie Mills (1-5-97 at New England)
J.		- -
	36	lke Taylor (1–8–06 at Cincinnati)

		2020 SEASON IN-REVIEW 2	259
	N	MOST INTERCEPTIONS (CAREER)	
Rank	No.	Name	
1.	5	Jack Ham (1972–82)	
	5	Mike Wagner (1972–78)	_
3.	4	Mel Blount (1972-83)	
	4	Levon Kirkland (1992–97)	
5.	3	Glen Edwards (1972–77)	
	3	Chad Scott (1997–2004)	
	3	Troy Polamalu (2004–14)	
	3	Ike Taylor (2004-14)	
		MOST INTERCEPTIONS (GAME)	
Rank	No.	Name	
1.	2	Jack Ham (12–29–74 at Oakland)	
··	2	Mike Wagner (1–4–76 vs. Oakland)	
	2	Brent Alexander (1–20–02 vs. Baltimore)	_
N		TERCEPTION RETURN YARDS (CAREER)	
Rank	No.	Name	
1.	100	James Harrison (2002, 2004–12, 2014–16)	
2.	91	Mike Wagner (1972-78)	
3.	89	Glen Edwards (1972–77)	
4.	72	J.T. Thomas (1973-79)	
5.	59	Mel Blount (1972-83)	
6.	58	Troy Polamalu (2004-14)	
7.	56	Ike Taylor (2004–14)	
8.	46	Chad Scott (1997, 2001-04)	
9.	35	Valentino Blake (2014–15)	
	35	Loren Toews (1973-83)	
	MOST I	NTERCEPTION RETURN YARDS (GAME)	
Rank	No.	Name	
1.	100	James Harrison (2-1-09 vs. Arizona)	
2.	40	Troy Polamalu (1-18-09 vs. Baltimore)	
3.	37	J.T. Thomas (12–29–74 at Oakland)	
4.	35	Antwon Blake (1-9-16 at Cincinnati)	
	35	Glen Edwards (1–18–76 vs. Dallas)	
	35	Mike Wagner (1–4–76 vs. Oakland)	
	35	J.T. Thomas (1–18–76 vs. Dallas)	
8.	32	Brent Alexander (1–20–02 vs. Baltimore)	
9.	31	lke Taylor (1–5–08 vs. Jacksonville)	
10.	28	Eric Williams (12-30-84 at Denver)	
	28	Glen Edwards (12-31-72 vs. Miami)	
MOST	Γ INTEF	RCEPTION RETURN TOUCHDOWNS (CAREER]
Rank	No.	Name	
1.	1	James Harrison (2002, 2004–12, 2014–16)	
	1	Troy Polamalu (2004-14)	_
Mns	T INTE	ERCEPTION RETURN TOUCHDOWNS (GAME)	
Rank	No.	Name	
1.	1	James Harrison (2-1-09 vs. Arizona)	
1.	1	panics namoun (z = 1.07 vs. Mizula)	_

Troy Polamalu (1–18–09 vs. Baltimore)



	Ľ	INGEST INTERCEPTION RETURNS
Rank	No.	Name
1.	100t	James Harrison (2–1–09 vs. Arizona)
2.	40t	Troy Polamalu (1–18–09 vs. Baltimore)
3.	37	J.T. Thomas (12-29-74 at Oakland)
4.	35	3 times, last time by Antwon Blake (1-9-16 at Cincinnati)
7.	32	Brent Alexander (1–20–02 vs. Baltimore)
8.	31	lke Taylor (1–5–08 vs. Jacksonville)
		MOST POINTS SCORED
Rank	No.	Opponent (Date)
1.	42	vs. Jacksonville (1–14–18)
	42	vs. Indianapolis (12-29-96)
3.	40	vs. Buffalo (1-6-96)
J.	40	at Baltimore (12-19-76)
5.	37	vs. Cleveland (1–10–21)
6.	36	vs. Cleveland (1–10–21)
7.	35	vs. Dallas (1-21-79)
1.	35	vs. San Diego (1–11–09)
0		
9.	34	at Denver (1-22-06)
	34	vs. Houston (1-7-79)
	34	vs. Miami (12-30-79)
		MOST POINTS ALLOWED
Rank	No.	Opponent (Date)
1.	48	vs. Cleveland (1–10–21)
2.	45	at Miami (1-6-85)
	45	vs. Jacksonville (1-14-08)
4.	41	vs. New England (1–23–05)
5.	38	at L.A. Raiders (1–1–84)
6.	36	at New England (1-22-07)
7.	34	at Denver (12-24-77)
	34	at Tennessee (1–11–03)
9.	33	vs. Cleveland (1-5-03)
	33	at Oakland (12-22-73)
		FEWEST POINTS SCORED
Rank	No.	Opponent (Date)
1.	0	vs. Philadelphia (12–21–47)
2.	3	vs. Buffalo (1-9-93)
	3	at New England (1–5–97)
4.	7	vs. New England (1–3–98)
	7	at Oakland (12-26-76)
6	10	at L.A. Raiders (1–1–84)
7.	13	vs. San Diego (1–15–95)
-	13	vs. Oakland (12-23-72)
9.	14	at Oakland (12-22-73)
10.	16	at Denver (1-17-06)
	16	vs. Oakland (1-4-76)
	16	at Minnesota (1–12–75)
	10	at minitizata (1 = 12 - 1 3)

		2020 SEASON IN-REVIEW 2	260
		THURST POLYMO ALLOWED	
		FEWEST POINTS ALLOWED	
Rank	No.	Opponent (Date)	
1.	5	vs. Houston (1-7-79)	_
2.	6	vs. New England (1–3–98)	
	6	vs. Minnesota (1-12-75)	_
4.	7	vs. Oakland (12-23-72)	_
5.	9	vs. Cleveland (1-7-95)	_
6.	10	vs. Baltimore (1-20-02)	_
	10	vs. Seattle (2-5-06)	_
	10	vs. Oakland (1-4-76)	_
	10	vs. Denver (12-30-78)	\dashv
	10	vs. Baltimore (12-27-75)	
		POINTS SCORED BY BOTH TEAMS	
Rank	No.	Opponent (Date)	
1.	87	vs. Jacksonville (1–14–18, Jacksonville 45, Pittsburgh 42)	
2.	85	vs. Cleveland (1-10-21, Cleveland 48, Pittsburgh 37)	_
3.	73	at Miami (1-6-85, Miami 45, Pittsburgh 28)	_
4.	69	vs. Cleveland (1–5–03, Pittsburgh 36, Cleveland 33)	4
5.	68	vs. New England (1-23-05, New England 41, Pittsburgh 27)	\dashv
6.	66	vs. Dallas (1-21-79, Pittsburgh 35, Dallas 31)	-
7.	65	at Tennessee (1–11–03, Tennessee 34, Pittsburgh 31)	_
8.	61	vs. Buffalo (1-6-96, Pittsburgh 40, Buffalo 21)	\dashv
9.	60	vs. Jacksonville (1–5–08, Jacksonville 31, Pittsburgh 29)	-
10.	59 59	vs. San Diego (1–11–09, Pittsburgh 35, San Diego 24)	-
		vs. San Diego (1–9–83, San Diego 31, Pittsburgh 28)	
		ST POINTS SCORED BY BOTH TEAMS	
Rank	No.	Opponent (Date)	
1.	13	vs. New England (1–3–98, Pittsburgh 7, New England 6)	-
2.	20	at Oakland (12-23-72, Pittsburgh 13, Oakland 7)	\dashv
3.	21	vs. Philadelphia (12-21-47, Philadelphia 21, Pittsburgh 0) vs. Minnesota (1-12-75, Pittsburgh 16, Minnesota 6)	\dashv
<u>4.</u> 5.	22 26	vs. Oakland (1–4–76, Pittsburgh 16, Oakland 10)	-
6.	27	vs. Buffalo (1-9-93, Buffalo 24, Pittsburgh 3)	-
7.	30	vs. San Diego (1–15–95, San Diego 17, Pittsburgh 13)	-
8.	31	at Oakland (12-26-76, Oakland 24, Pittsburgh 7)	\dashv
0.	31	at New England (1–5–97, New England 28, Pittsburgh 3)	=
	31	vs. Seattle (2-5-06, Pittsburgh 21, Seattle 10)	\dashv
	31	MOST TOUCHDOWNS SCORED	
Rank	No.		
	1.	Opponent (Date) vs. Jacksonville (1-4-18)	
<u>1.</u> 2.	5	7 times, last time vs. Cleveland (1–10–21)	\dashv
9.	4	13 times, last time vs. Geveralid (1–10–21)	\dashv
<i>J</i> .		MOST TOUCHDOWNS ALLOWED	
Daml			
Rank	No.	Opponent (Date)	
1.	6	3 times, last time vs. Cleveland (1–10–21)	\dashv
4.	5	2 times, last time vs. New England (1–23–05)	\dashv

9 times, last time at New England (1-22-17)









		MOST RUSHING TOUCHDOWNS
Rank	No.	Opponent (Date)
1.	5	vs. Indianapolis (12–29–96)
2.	3	5 times, last time vs. San Diego (1–11–09)
7.	2	17 times, last time vs. Miami (1-8-17)
	MOS'	T RUSHING TOUCHDOWNS ALLOWED
Rank	No.	Opponent (Date)
1.	4	2 times, last time vs. Jacksonville (1–14–18)
3.	3	at New England (1-5-97)
4.	2	11 times, last time vs. Cleveland (1-10-21)
		MOST TOUCHDOWNS PASSING
Rank	No.	Opponent (Date)
1.	5	vs. Jacksonville (1-14-18)
2.	4	vs. Cleveland (1-10-21)
	4	vs. Dallas (1–21–79)
4.	3	5 times, last time at Cincinnati (1–8–06)
9.	2	17 times, last time vs. Miami (1-8-17)
	MOS	T TOUCHDOWNS PASSING ALLOWED
Rank	No.	Opponent (Date)
1.	4	at Miami (1-6-85)
2.	3	8 times, last time vs. Cleveland (1–10–21)
10.	2	16 times, last time vs. Baltimore (1–3–15)
	1	MOST DEFENSIVE TOUCHDOWNS
Rank	No.	Opponent (Date)
1.	1	6 times, last time vs. N.Y. Jets (1–23–11)
l	MOST D	EFENSIVE TOUCHDOWNS BY OPPONENT
Rank	No.	Opponent (Date)
1.	1	12 times, last time vs. Cleveland (1-10-21)
		MOST PATS/ATTEMPTS
Rank	No.	Opponent (Date)
1.	6/6	vs. Jacksonville (1–14–18)
2.	5/5	4 times, last time vs. San Diego (1–11–09)
6.	4/4	14 times, last time vs. Miami (1–8–17)
		T PATS/ATTEMPTS BY OPPONENT
Rank	No.	Opponent (Date)
1.	6/6	3 times, last time vs. Cleveland (1–10–21)
4.	5/5	2 times, last time vs. New England (1-23-05)
6.	4/4	7 times, last time vs. Green Bay (2-6-11)
		MOST FIELD GOALS MADE
Rank	No.	Opponent (Date)
1.	NO.	at Kansas City (1–15–17)
2.	4	4 times, last time at Cincinnati (1–9–16)
6.	3	5 times, last time at Denver (1–17–16)
·.		FIELD GOALS MADE BY OPPONENT
Rank		
Kank 1.	No. 5	Opponent (Date) at Denver (1-17-16)
2.	4	at Oakland (12-22-73)
3.	3	4 times, last time vs. Baltimore (1–3–15)
J.	را	ד נוווכא, ומאנ נווווכ אא. שמונווווטוכ (ו־א־ וא)

No. Opponent (Date)			·
1. 34 vs. Cleveland (1-10-21) 2. 30 vs. Cleveland (1-5-03) 3. 29 at Baltimore (12-9-76) 29 vs. Buffalo (12-9-76) 49 vs. Buffalo (12-9-74) 5. 28 vs. Jacksonville (1-14-18) 6. 27 vs. Miami (12-30-79 7. 26 vs. San Diego (1-9-83 8. 25 vs. Dallas (1-28-96) 25 at Denver (12-30-84) 10. 24 vs. Indianapolis (12-29-96) 24 vs. Jacksonville (1-5-08)) 24 vs. Denver (12-30-78) MOST FIRST DOWNS BY OPPONENT Rank No. Opponent (Date) 1. 29 at Tennessee (1-11-03) 29 vs. San Diego (1-9-83) 3. 28 at Marsas City (1-8-94) 28 at Miami (1-6-85) 5. 26 at New England (1-22-17) 6. 24 at Oakland (12-22-73) 24 at L.A. Raiders (1-1-84) 8. 23 vs. Denver (1-11-98) 23 vs. Arizona (2-1-09) 10. 22 vs. Jacksonville (1-14-18) 24 at Houston (12-31-89) MOST FIRST DOWNS BY BOTH TEAMS Rank No. Opponent (Date) 3. 51 vs. Cleveland (1-10-21, Pittsburgh 34, Cleveland 20) 4. 50 Jacksonville (22) 4. 50 Jacksonville (22) 4. 50 Jacksonville (22) 4. 50 Jacksonville (1-19-98, Jacksonville (1-14-18, Pittsburgh 28, Jacksonville (22) 4. 50 Jacksonville (22) 4. 50 Jacksonville (22) 4. 50 Jacksonville (1-19-76, Pittsburgh 30, Cleveland 21) 4. 51 vs. Cleveland (1-10-21, Pittsburgh 30, Cleveland 21) 51 vs. Cleveland (1-10-21, Pittsburgh 30, Cleveland 21) 52 vs. Denver (1-11-98, Denver 23, Pittsburgh 28, Jacksonville (22) 53 times, last time vs. Jacksonville (1-14-18, Pittsburgh 28, Jacksonville (22) 54 vs. Cleveland (1-10-21, Pittsburgh 30, Cleveland 21) 55 vs. Geveland (1-10-21, Pittsburgh 30, Cleveland 21) 56 vs. Geveland (1-10-21, Pittsburgh 30, Cleveland 21) 57 vs. Gleveland (1-10-97, Pittsburgh 26, Baltimore 19) 58 FEWEST FIRST DOWNS 59 vs. Baltimore (12-19-76, Pittsburgh 26, Baltimore 19) 59 vs. Baltimore (12-19-76, Pittsburgh 26, Baltimore 19) 50 vs. Baltimore (12-10-00) 51 vs. Baltimore (12-10-00) 52 vs. Baltimore (12-10-00) 53 vs. Baltimore (12-10-00) 54 vs. Baltimore (12-10-00) 55 vs. Baltimore (12-10-00) 56 vs. Baltimore (12-10-00) 57 vs. Baltimore (12-10-00) 58 vs. Baltimore (12-00-00) 59 vs. Minnesota (1-12-75) 50 vs. Minnesota (1-12-75) 50 vs. Minneso			MOST FIRST DOWNS
2. 30 vs. Cleveland (1-5-03) 3. 29 at Baltimore (12-19-76) 29 vs. Buffalo (12-22-74) 5. 28 vs. Jacksonville (1-14-18) 6. 27 vs. Miami (12-30-79) 7. 26 vs. San Diego (1-9-83) 8. 25 vs. Dallas (1-28-96) 25 at Denver (12-30-84) 10. 24 vs. Indianapolis (12-29-96) 24 vs. Jacksonville (1-5-08)) 24 vs. Denver (12-30-78) MOST FIRST DOWNS BY OPPONENT Rank No. Opponent (Date) 1. 29 at Tennessee (1-11-03) 29 vs. San Diego (1-9-83) 3. 28 at Kansas City (1-8-94) 42 at L.A. Raiders (1-1-84) 8. 23 vs. Denver (1-11-98) 24 at L.A. Raiders (1-1-84) 8. 23 vs. Denver (1-11-98) 25 at Houston (12-31-89) MOST FIRST DOWNS BY BOTH TEAMS Rank No. Opponent (Date) 1. 25 vs. San Diego (1-9-83, San Diego 29, Pittsburgh 26) 27 vs. San Diego (1-9-83, San Diego 29, Pittsburgh 26) 28 vs. Cleveland (1-10-21, Pittsburgh 34, Cleveland 21) 3 times, last time vs. Jacksonville (1-14-18, Pittsburgh 28, Jacksonville 22) 4. 50 Jacksonville 22 7. 49 at Kansas City (101) (1-8-94, Kansas City 28, Pittsburgh 21) 8. 48 at New England (1-2-17, New England 26, Pittsburgh 27) 9. 46 vs. Denver (1-11-98, Denver 23, Pittsburgh 28) 10. 45 at Baltimore (1-19-76, Pittsburgh 26) 11 vs. Cleveland (1-10-21, Pittsburgh 28, Jacksonville 21) 12 at New England (1-2-17, New England 26, Pittsburgh 29, Jacksonville 21) 13 times, last time vs. Jacksonville (1-14-18, Pittsburgh 29) 14 vs. Denver (1-11-98, Denver 23, Pittsburgh 29) 15 at New England (1-2-17, New England 26, Pittsburgh 29) 16 vs. Denver (1-11-98, Denver 23, Pittsburgh 29) 17 vs. Baltimore (1-19-76, Pittsburgh 26, Baltimore 19) 18 TEWEST FIRST DOWNS 19 vs. Baltimore (1-18-09) 29 vs. Minnesota (1-12-77) 30 vs. Minnesota (1-12-77) 31 vs. Cleveland (1-12-29-96) 32 vs. Minnesota (1-12-77) 33 vs. Minnesota (1-12-75) 44 vs. Minnesota (1-12-75) 45 vs. Minnesota (1-12-75) 46 vs. Minnesota (1-12-75) 47 vs. Minnesota (1-12-75) 48 vs. Minnesota (1-12-75) 49 vs. Minnesota (1-12-75)	Rank	No.	Opponent (Date)
3. 29 at Baltimore (12-19-76) 29 vs. Buffalo (12-22-74) 5. 28 vs. Jacksonville (1-14-18) 6. 27 vs. Miami (12-30-79) 7. 26 vs. San Diego (1-9-83) 8. 25 vs. Dallas (1-28-96) 25 at Denver (12-30-84) 10. 24 vs. Indianapolis (12-29-96) 24 vs. Jacksonville (1-5-08) 25 vs. Dallas (1-28-96) 26 vs. Jacksonville (1-5-08) 27 vs. Jacksonville (1-5-08) 28 vs. Denver (12-30-78) MOST FIRST DOWNS BY OPPONENT Rank No. Opponent (Date) 1. 29 at Tennessee (1-11-03) 29 vs. San Diego (1-9-83) 3. 28 at Kansas City (1-8-94) 28 at Miami (1-6-85) 5. 26 at New England (1-22-17) 6. 24 at Oakland (12-22-73) 24 at L.A. Raiders (1-1-84) 8. 23 vs. Denver (1-11-98) 23 vs. Arizona (2-1-09) 10. 22 vs. Jacksonville (1-14-18) 24 at Houston (12-31-89) MOST FIRST DOWNS BY BY DYPONENT Rank No. Opponent (Date) 1. 55 vs. San Diego (1-9-83, San Diego 29, Pittsburgh 26) 2. 54 vs. Cleveland (1-10-21, Pittsburgh 34, Cleveland 20) 3. 51 vs. Cleveland (1-10-21, Pittsburgh 34, Cleveland 21) 3. 3 times, last time vs. Jacksonville (1-14-18, Pittsburgh 28, Jacksonville 22) 4. 50 Jacksonville 22 7. 49 at Kansas City (01) (1-8-94, Kansas City 28, Pittsburgh 29, Jacksonville 29, 46 vs. Denver (1-11-98, Denver 23, Pittsburgh 23) 10. 45 at Baltimore (1-19-76, Pittsburgh 26, Baltimore 19) FEWEST FIRST DOWNS BY OPPONENT Rank No. Opponent (Date) 1. 11 vs. Baltimore (1-18-09) 2. 12 at New England (1-5-07) 3. 13 4 times, last time at Oakland (12-26-76) 4. 14 vs. Seattle (2-5-06) 5. 15 vs. Indianapolis (12-29-96) 6. 2 vs. Indianapolis (12-29-96) 7. 3. 4 vs. Indianapolis (12-29-96) 7. 4 vs. Maltimore (1-12-002) 8. 4 vs. Indianapolis (12-29-96) 9. 4 vs. Minnesota (1-12-75)	1.	34	vs. Cleveland (1-10-21)
29 vs. Buffalo (12-22-74)	2.	30	vs. Cleveland (1-5-03)
5. 28 vs. Jacksonville (1-14-18) 6. 27 vs. Miami (12-30-79 7. 26 vs. San Diego (1-9-83 8. 25 vs. Dallas (1-28-96) 25 at Denver (12-30-84) 10. 24 vs. Indianapolis (12-29-96) 24 vs. Jacksonville (1-5-08)) 25 vs. Denver (12-30-78) MOST FIRST DOWNS BY OPPONENT Rank No. Opponent (Date) 1. 29 at Tennessee (1-11-03) 29 vs. San Diego (1-9-83) 3. 28 at Kansas City (1-8-94) 28 at New England (1-22-17) 6. 24 at Oakland (12-22-73) 29 vs. Arizona (2-1-09) 20 vs. Jacksonville (1-14-18) 21 at L.A. Raiders (1-1-84) 22 vs. Denver (1-11-98) 23 vs. Arizona (2-1-09) 10. 22 vs. Jacksonville (1-14-18) 25 at Houston (12-31-89) MOST FIRST DOWNS BY BOTH TEAMS Rank No. Opponent (Date) 1. 55 vs. Cleveland (1-0-21, Pittsburgh 34, Cleveland 20) 3. 51 vs. Cleveland (1-10-12, Pittsburgh 34, Cleveland 21) 3 times, last time vs. Jacksonville (1-14-18, Pittsburgh 28, Jacksonville 22) 7. 49 at New England (1-22-17, New England 26, Pittsburgh 21) 4. 50 Jacksonville (22) 7. 49 at New England (1-22-17, Pittsburgh 34, Cleveland 21) 4. 50 Jacksonville (21) 7. 49 at Rainsas City (01) (1-8-94, Kansas City 28, Pittsburgh 28, Jacksonville (22) 7. 49 at Rainsas City (01) (1-8-94, Kansas City 28, Pittsburgh 21) 4. 4 at New England (1-22-17, New England 26, Pittsburgh 27) 50 defense of the proponent (Date) 1. 11 vs. Seattle (2-9-06) 1. 21 at New England (1-2-2-77) 2. 14 vs. Seattle (2-9-06) 3. 15 at Oakland (12-22-73) FEWEST FIRST DOWNS BY OPPONENT Rank No. Opponent (Date) 1. 7 vs. Baltimore (1-20-02) 2. 8 vs. Indianapolis (12-29-96) 3. 9 vs. Minnesota (1-12-75) 4. 10 3 times, last time vs. Cleveland (1-7-95)	3.	29	at Baltimore (12-19-76)
6. 27 vs. Miami (12-30-79 7. 26 vs. San Diego (1-9-83 8. 25 vs. Dallas (1-28-96) 25 at Denver (12-30-84) 10. 24 vs. Indianapolis (12-29-96) 24 vs. Jacksonville (1-5-08)) 24 vs. Denver (12-30-78) MOST FIRST DOWNS BY OPPONENT Rank No. Opponent (Date) 1. 29 at Tennessee (1-11-03) 29 vs. San Diego (1-9-83) 3. 28 at Kansas City (1-8-94) 28 at Maimi (1-6-85) 5. 26 at New England (1-22-17) 6. 24 at Oakland (12-22-73) 24 at L.A. Raiders (1-1-84) 8. 23 vs. Denver (1-11-98) 29 vs. Arizona (2-1-09) 10. 22 vs. Jacksonville (1-14-18) 21 at Houston (12-31-89) MOST FIRST DOWNS BY BOTH TEAMS Rank No. Opponent (Date) 1. 55 vs. Cleveland (1-10-21, Pittsburgh 26) 2. 54 vs. Cleveland (1-10-21, Pittsburgh 34, Cleveland 20) 3. 51 vs. Cleveland (1-6-93, Pittsburgh 34, Cleveland 21) 4. 50 Jacksonville (22) 7. 49 at New England (1-22-17), New England 26, Pittsburgh 21) 4. 4 st New England (1-22-17, New England 26, Pittsburgh 22) 9. 46 vs. Denver (1-11-98, Denver 23, Pittsburgh 21) 4. 4 st New England (1-22-17, New England 26, Pittsburgh 22) 9. 46 vs. Denver (1-11-98, Denver 23, Pittsburgh 21) 4. 4 st Baltimore (12-19-76, Pittsburgh 23, Pittsburgh 22) 9. 46 vs. Denver (1-11-98, Denver 23, Pittsburgh 22) 9. 46 vs. Denver (1-11-98, Denver 23, Pittsburgh 22) 9. 47 vs. Baltimore (1-21-976, Pittsburgh 26, Baltimore 19) FEWEST FIRST DOWNS BY OPPONENT Rank No. Opponent (Date) 1. 11 vs. Baltimore (1-2-97, Pittsburgh 26, Baltimore 19) FEWEST FIRST DOWNS BY OPPONENT Rank No. Opponent (Date) 1. 11 vs. Baltimore (1-2-2-73) FEWEST FIRST DOWNS BY OPPONENT Rank No. Opponent (Date) 1. 7 vs. Baltimore (1-2-0-02) 2. 8 vs. Indianapolis (12-29-96) 3. 9 vs. Minnesota (1-12-75) 4. 10 3 times, last time vs. Cleveland (1-7-95)		29	vs. Buffalo (12-22-74)
7. 26 vs. San Diego (1-9-83 8. 25 vs. Dallas (1-28-96) 25 at Denver (12-30-84) 10. 24 vs. Indianapolis (12-29-96) 24 vs. Jacksonville (1-5-08)) 24 vs. Denver (12-30-78) MOST FIRST DOWNS BY OPPONENT Rank No. Opponent (Date) 1. 29 at Tennessee (1-11-03) 29 vs. San Diego (1-9-83) 3. 28 at Kansas (ity (1-8-94) 28 at Miami (1-6-85) 5. 26 at New England (1-22-17) 6. 24 at Oakland (12-22-73) 24 at L.A. Raiders (1-11-84) 8. 23 vs. Arizona (2-1-09) 10. 22 vs. Jacksonville (1-14-18) 22 at Houston (12-31-89) MOST FIRST DOWNS BY BOTH TEAMS Rank No. Opponent (Date) 1. 55 vs. San Diego (1-9-83, San Diego 29, Pittsburgh 26) 2. 54 vs. Cleveland (1-10-21, Pittsburgh 34, Cleveland 20) 3. 51 vs. Cleveland (1-5-03, Pittsburgh 34, Cleveland 21) 4. 50 Jacksonville (2) 7. 49 at Kansas City (01) (1-8-94, Kansas City 28, Pittsburgh 21) 8. 48 at New England (1-22-17, New England 26, Pittsburgh 22) 9. 46 vs. Denver (1-11-98, Denver 23, Pittsburgh 23) 10. 45 at Baltimore (12-19-76, Pittsburgh 24, Baltimore 19) FEWEST FIRST DOWNS Rank No. Opponent (Date) 1. 11 vs. Baltimore (1-18-09) 2. 12 at New England (1-5-97) 3. 13 4 times, last time at Oakland (12-26-76) 7. 14 vs. Seattle (2-5-06) 8. 15 at Oakland (12-22-73) FEWEST FIRST DOWNS BY OPPONENT Rank No. Opponent (Date) 1. 7 vs. Baltimore (1-20-02) 2. 8 vs. Indianapolis (12-29-96) 3. 9 vs. Minnesota (1-12-75) 4. 10 3 times, last time vs. Cleveland (1-7-95)	5.	28	vs. Jacksonville (1-14-18)
8.	6.	27	vs. Miami (12-30-79
25	7.	26	vs. San Diego (1-9-83
10. 24 vs. Indianapolis (12-29-96) 24 vs. Jacksonville (1-5-08)) 24 vs. Denver (12-30-78) MOST FIRST DOWNS BY DPPONENT Rank No. Opponent (Date) 1. 29 at Tennessee (1-11-03) 29 vs. San Diego (1-9-83) 3. 28 at Kansas City (1-8-94) 28 at Miami (1-6-85) 5. 26 at New England (1-22-17) 6. 24 at Oakland (12-22-73) 24 at L.A. Raiders (1-1-84) 8. 23 vs. Denver (1-11-98) 23 vs. Arizona (2-1-09) 10. 22 vs. Jacksonville (1-14-18) 24 at Houston (12-31-89) MOST FIRST DOWNS BY BOTH TEAMS Rank No. Opponent (Date) 1. 55 vs. San Diego (1-9-83, San Diego 29, Pittsburgh 26) 2. 54 vs. Cleveland (1-10-21, Pittsburgh 34, Cleveland 20) 3. 51 vs. Cleveland (1-10-21, Pittsburgh 39, Cleveland 21) 4. 50 Jacksonville (22) 7. 49 at Kansas City (01) (1-8-94, Kansas City 28, Pittsburgh 28, Jacksonville (22) 7. 49 at Kansas City (01) (1-8-94, Kansas City 28, Pittsburgh 21) 8. 48 at New England (1-22-17, New England 26, Pittsburgh 22) 9. 46 vs. Denver (1-11-98, Denver 23, Pittsburgh 23) 10. 45 at Baltimore (1-18-09) 2. 12 at New England (1-5-97) 3. 13 4 times, last time at Oakland (12-26-76) 4. 10 vs. Seattle (2-5-06) 8. 15 at Oakland (12-22-73) FEWEST FIRST DOWNS BY OPPONENT Rank No. Opponent (Date) 1. 7 vs. Baltimore (1-20-02) 2. 8 vs. Indianapolis (12-29-96) 3. 9 vs. Minnesota (1-12-75) 4. 10 3 times, last time vs. Cleveland (1-7-95)	8.	25	vs. Dallas (1-28-96)
24 vs. Jacksonville (1-5-08) 24 vs. Denver (12-30-78)		25	at Denver (12–30–84)
No. Opponent (Date)	10.	24	vs. Indianapolis (12-29-96)
MOST FIRST DOWNS BY OPPONENT		24	vs. Jacksonville (1–5–08))
Rank No. Opponent (Date)		24	vs. Denver (12-30-78)
1. 29 at Tennessee (1-11-03) 29 vs. San Diego (1-9-83) 3. 28 at Kansas City (1-8-94) 28 at Miami (1-6-85) 5. 26 at New England (1-22-17) 6. 24 at Oakland (12-22-73) 24 at L.A. Raiders (1-1-84) 8. 23 vs. Denver (1-11-98) 23 vs. Arizona (2-1-09) 10. 22 vs. Jacksonville (1-14-18) 24 at Houston (12-31-89) MOST FIRST DOWNS BY BOTH TEAMS Rank No. Opponent (Date) 1. 55 vs. San Diego (1-9-83, San Diego 29, Pittsburgh 26) 2. 54 vs. Cleveland (1-10-21, Pittsburgh 34, Cleveland 20) 3. 51 vs. Cleveland (1-5-03, Pittsburgh 30, Cleveland 21) 4. 50 Jacksonville 22) 7. 49 at Kansas City (0T) (1-8-94, Kansas City 28, Pittsburgh 28, Jacksonville 22) 7. 49 at Kansas City (0T) (1-8-94, Kansas City 28, Pittsburgh 21) 8. 48 at New England (1-22-17, New England 26, Pittsburgh 29) 9. 46 vs. Denver (1-11-98, Denver 23, Pittsburgh 23) 10. 45 at Baltimore (12-19-76, Pittsburgh 26, Baltimore 19) FEWEST FIRST DOWNS Rank No. Opponent (Date) 1. 11 vs. Baltimore (1-18-09) 2. 12 at New England (1-5-97) 3. 13 4 times, last time at Oakland (12-26-76) 7. 14 vs. Seattle (2-5-06) 8. 15 at Oakland (12-22-73) FEWEST FIRST DOWNS BY OPPONENT Rank No. Opponent (Date) 1. 7 vs. Baltimore (1-20-02) 2. 8 vs. Indianapolis (12-29-96) 3. 9 vs. Minnesota (1-12-75) 4. 10 3 times, last time vs. Cleveland (1-7-95)		M	OST FIRST DOWNS BY OPPONENT
1. 29 at Tennessee (1-11-03) 29 vs. San Diego (1-9-83) 3. 28 at Kansas City (1-8-94) 28 at Miami (1-6-85) 5. 26 at New England (1-22-17) 6. 24 at Oakland (12-22-73) 24 at L.A. Raiders (1-1-84) 8. 23 vs. Denver (1-11-98) 23 vs. Arizona (2-1-09) 10. 22 vs. Jacksonville (1-14-18) 24 at Houston (12-31-89) MOST FIRST DOWNS BY BOTH TEAMS Rank No. Opponent (Date) 1. 55 vs. San Diego (1-9-83, San Diego 29, Pittsburgh 26) 2. 54 vs. Cleveland (1-10-21, Pittsburgh 34, Cleveland 20) 3. 51 vs. Cleveland (1-5-03, Pittsburgh 30, Cleveland 21) 4. 50 Jacksonville 22) 7. 49 at Kansas City (0T) (1-8-94, Kansas City 28, Pittsburgh 28, Jacksonville 22) 7. 49 at Kansas City (0T) (1-8-94, Kansas City 28, Pittsburgh 21) 8. 48 at New England (1-22-17, New England 26, Pittsburgh 29) 9. 46 vs. Denver (1-11-98, Denver 23, Pittsburgh 23) 10. 45 at Baltimore (12-19-76, Pittsburgh 26, Baltimore 19) FEWEST FIRST DOWNS Rank No. Opponent (Date) 1. 11 vs. Baltimore (1-18-09) 2. 12 at New England (1-5-97) 3. 13 4 times, last time at Oakland (12-26-76) 7. 14 vs. Seattle (2-5-06) 8. 15 at Oakland (12-22-73) FEWEST FIRST DOWNS BY OPPONENT Rank No. Opponent (Date) 1. 7 vs. Baltimore (1-20-02) 2. 8 vs. Indianapolis (12-29-96) 3. 9 vs. Minnesota (1-12-75) 4. 10 3 times, last time vs. Cleveland (1-7-95)	Rank	No.	Opponent (Date)
3. 28 at Kansas City (1-8-94) 28 at Miami (1-6-85) 5. 26 at New England (1-22-17) 6. 24 at Oakland (12-22-73) 24 at L.A. Raiders (1-1-84) 8. 23 vs. Denver (1-11-98) 23 vs. Arizona (2-1-09) 10. 22 vs. Jacksonville (1-14-18) 22 at Houston (12-31-89) MOST FIRST DOWNS BY BOTH TEAMS Rank No. Opponent (Date) 1. 55 vs. San Diego (1-9-83, San Diego 29, Pittsburgh 26) 2. 54 vs. Cleveland (1-10-21, Pittsburgh 34, Cleveland 20) 3. 51 vs. Cleveland (1-5-03, Pittsburgh 30, Cleveland 21) 4. 50 Jacksonville 22 7. 49 at Kansas City (0T) (1-8-94, Kansas City 28, Pittsburgh 28, Jacksonville (2) 7. 49 at Kansas City (0T) (1-8-94, Kansas City 28, Pittsburgh 21) 8. 48 at New England (1-22-17, New England 26, Pittsburgh 22) 9. 46 vs. Denver (1-11-98, Denver 23, Pittsburgh 23) 10. 45 at Baltimore (12-19-76, Pittsburgh 26, Baltimore 19) FEWEST FIRST DOWNS Rank No. Opponent (Date) 1. 11 vs. Baltimore (1-18-09) 2. 12 at New England (1-5-97) 3. 13 4 times, last time at Oakland (12-26-76) 7. 14 vs. Seattle (2-5-06) 8. 15 at Oakland (12-22-73) FEWEST FIRST DOWNS BY OPPONENT Rank No. Opponent (Date) 1. 7 vs. Baltimore (1-20-02) 2. 8 vs. Indianapolis (12-29-96) 3. 9 vs. Minnesota (1-12-75) 4. 10 3 times, last time vs. Cleveland (1-7-95)		29	•••
3. 28 at Kansas City (1-8-94) 28 at Miami (1-6-85) 5. 26 at New England (1-22-17) 6. 24 at Oakland (12-22-73) 24 at L.A. Raiders (1-1-84) 8. 23 vs. Denver (1-11-98) 23 vs. Arizona (2-1-09) 10. 22 vs. Jacksonville (1-14-18) 22 at Houston (12-31-89) MOST FIRST DOWNS BY BOTH TEAMS Rank No. Opponent (Date) 1. 55 vs. San Diego (1-9-83, San Diego 29, Pittsburgh 26) 2. 54 vs. Cleveland (1-10-21, Pittsburgh 34, Cleveland 20) 3. 51 vs. Cleveland (1-5-03, Pittsburgh 30, Cleveland 21) 4. 50 Jacksonville 22 7. 49 at Kansas City (0T) (1-8-94, Kansas City 28, Pittsburgh 28, Jacksonville (2) 7. 49 at Kansas City (0T) (1-8-94, Kansas City 28, Pittsburgh 21) 8. 48 at New England (1-22-17, New England 26, Pittsburgh 22) 9. 46 vs. Denver (1-11-98, Denver 23, Pittsburgh 23) 10. 45 at Baltimore (12-19-76, Pittsburgh 26, Baltimore 19) FEWEST FIRST DOWNS Rank No. Opponent (Date) 1. 11 vs. Baltimore (1-18-09) 2. 12 at New England (1-5-97) 3. 13 4 times, last time at Oakland (12-26-76) 7. 14 vs. Seattle (2-5-06) 8. 15 at Oakland (12-22-73) FEWEST FIRST DOWNS BY OPPONENT Rank No. Opponent (Date) 1. 7 vs. Baltimore (1-20-02) 2. 8 vs. Indianapolis (12-29-96) 3. 9 vs. Minnesota (1-12-75) 4. 10 3 times, last time vs. Cleveland (1-7-95)		29	vs. San Diego (1-9-83)
28 at Miami (1-6-85) 5. 26 at New England (1-22-17) 6. 24 at Oakland (12-22-73) 24 at L.A. Raiders (1-1-84) 8. 23 vs. Denver (1-11-98) 23 vs. Arizona (2-1-09) 10. 22 vs. Jacksonville (1-14-18) 22 at Houston (12-31-89) MOST FIRST DOWNS BY BOTH TEAMS Rank No. Opponent (Date) 1. 55 vs. San Diego (1-9-83, San Diego 29, Pittsburgh 26) 2. 54 vs. Cleveland (1-10-21, Pittsburgh 34, Cleveland 20) 3. 51 vs. Cleveland (1-10-21, Pittsburgh 30, Cleveland 21) 4. 50 Jacksonville 22) 7. 49 at Kansas City (0T) (1-8-94, Kansas City 28, Pittsburgh 28, Jacksonville 22) 8. 48 at New England (1-22-17, New England 26, Pittsburgh 22) 9. 46 vs. Denver (1-11-98, Denver 23, Pittsburgh 23) 10. 45 at Baltimore (12-19-76, Pittsburgh 26, Baltimore 19) FEWEST FIRST DOWNS Rank No. Opponent (Date) 1. 11 vs. Baltimore (1-18-09) 2. 12 at New England (1-5-97) 3. 13 4 times, last time at Oakland (12-26-76) 7. 14 vs. Seattle (2-5-06) 8. 15 at Oakland (12-22-73) FEWEST FIRST DOWNS BY OPPONENT Rank No. Opponent (Date) 1. 7 vs. Baltimore (1-12-00) 2. 8 vs. Indianapolis (12-29-96) 3. 9 vs. Minnesota (1-12-75) 4. 10 3 times, last time vs. Cleveland (1-7-95)	3.	28	
5. 26 at New England (1-22-17) 6. 24 at Oakland (12-22-73) 24 at L.A. Raiders (1-1-84) 8. 23 vs. Denver (1-11-98) 23 vs. Arizona (2-1-09) 10. 22 vs. Jacksonville (1-14-18) 25 at Houston (12-31-89) MOST FIRST DOWNS BY BOTH TEAMS Rank No. Opponent (Date) 1. 55 vs. San Diego (1-9-83, San Diego 29, Pittsburgh 26) 2. 54 vs. Cleveland (1-10-21, Pittsburgh 34, Cleveland 20) 3. 51 vs. Cleveland (1-5-03, Pittsburgh 30, Cleveland 21) 4. 50 3 times, last time vs. Jacksonville (1-14-18, Pittsburgh 28, Jacksonville 22) 7. 49 at Kansas City (OT) (1-8-94, Kansas City 28, Pittsburgh 21) 8. 48 at New England (1-22-17, New England 26, Pittsburgh 22) 9. 46 vs. Denver (1-11-98, Denver 23, Pittsburgh 23) 10. 45 at Baltimore (12-19-76, Pittsburgh 26, Baltimore 19) FEWEST FIRST DOWNS Rank No. Opponent (Date) 1. 11 vs. Baltimore (1-18-09) 2. 12 at New England (1-5-97) 3. 13 4 times, last time at Oakland (12-26-76) 7. 14 vs. Seattle (2-5-06) 8. 15 at Oakland (12-22-73) FEWEST FIRST DOWNS BY OPPONENT Rank No. Opponent (Date) 1. 7 vs. Baltimore (1-20-02) 2. 8 vs. Indianapolis (12-29-96) 3. 9 vs. Minnesota (1-12-75) 4. 10 3 times, last time vs. Cleveland (1-7-95)		28	
6. 24 at Oakland (12-22-73) 24 at L.A. Raiders (1-1-84) 8. 23 vs. Denver (1-11-98) 23 vs. Arizona (2-1-09) 10. 22 vs. Jacksonville (1-14-18) 25 at Houston (12-31-89) MOST FIRST DOWNS BY BOTH TEAMS Rank No. Opponent (Date) 1. 55 vs. San Diego (1-9-83, San Diego 29, Pittsburgh 26) 2. 54 vs. Cleveland (1-10-21, Pittsburgh 34, Cleveland 20) 3. 51 vs. Cleveland (1-5-03, Pittsburgh 30, Cleveland 21) 4. 50 3 times, last time vs. Jacksonville (1-14-18, Pittsburgh 28, Jacksonville 22) 7. 49 at Kansas City (OT) (1-8-94, Kansas City 28, Pittsburgh 21) 8. 48 at New England (1-22-17, New England 26, Pittsburgh 22) 9. 46 vs. Denver (1-11-98, Denver 23, Pittsburgh 23) 10. 45 at Baltimore (12-19-76, Pittsburgh 26, Baltimore 19) FEWEST FIRST DOWNS Rank No. Opponent (Date) 1. 11 vs. Baltimore (1-18-09) 2. 12 at New England (1-5-97) 3. 13 4 times, last time at Oakland (12-26-76) 7. 14 vs. Seattle (2-5-06) 8. 15 at Oakland (12-22-73) FEWEST FIRST DOWNS BY OPPONENT Rank No. Opponent (Date) 1. 7 vs. Baltimore (1-20-02) 2. 8 vs. Indianapolis (12-29-96) 3. 9 vs. Minnesota (1-12-75) 4. 10 3 times, last time vs. Cleveland (1-7-95)	5.	26	
8. 23 vs. Denver (1-11-98) 23 vs. Arizona (2-1-09) 10. 22 vs. Jacksonville (1-14-18) 24 at Houston (12-31-89) MOST FIRST DOWNS BY BOTH TEAMS Rank No. Opponent (Date) 1. 55 vs. San Diego (1-9-83, San Diego 29, Pittsburgh 26) 2. 54 vs. Cleveland (1-10-21, Pittsburgh 34, Cleveland 20) 3. 51 vs. Cleveland (1-5-03, Pittsburgh 30, Cleveland 21) 4. 50 3 times, last time vs. Jacksonville (1-14-18, Pittsburgh 28, Jacksonville 22) 7. 49 at Kansas City (0T) (1-8-94, Kansas City 28, Pittsburgh 21) 8. 48 at New England (1-22-17, New England 26, Pittsburgh 22) 9. 46 vs. Denver (1-11-98, Denver 23, Pittsburgh 23) 10. 45 at Baltimore (12-19-76, Pittsburgh 26, Baltimore 19) FEWEST FIRST DOWNS Rank No. Opponent (Date) 1. 11 vs. Baltimore (1-18-09) 2. 12 at New England (1-5-97) 3. 13 4 times, last time at Oakland (12-26-76) 7. 14 vs. Seattle (2-5-06) 8. 15 at Oakland (12-22-73) FEWEST FIRST DOWNS BY OPPONENT Rank No. Opponent (Date) 1. 7 vs. Baltimore (1-20-02) 2. 8 vs. Indianapolis (12-29-96) 3. 9 vs. Minnesota (1-12-75) 4. 10 3 times, last time vs. Cleveland (1-7-95)	6.	24	
23 vs. Arizona (2-1-09) 10. 22 vs. Jacksonville (1-14-18) 22 at Houston (12-31-89) MOST FIRST DOWNS BY BOTH TEAMS Rank		24	at L.A. Raiders (1–1–84)
23 vs. Arizona (2-1-09) 10. 22 vs. Jacksonville (1-14-18) 22 at Houston (12-31-89) MOST FIRST DOWNS BY BOTH TEAMS Rank	8.	23	vs. Denver (1-11-98)
A		23	
MOST FIRST DOWNS BY BOTH TEAMS Rank No. Opponent (Date) 1. 55 vs. San Diego (1-9-83, San Diego 29, Pittsburgh 26) 2. 54 vs. Cleveland (1-10-21, Pittsburgh 34, Cleveland 20) 3. 51 vs. Cleveland (1-5-03, Pittsburgh 30, Cleveland 21) 4. 50 3 times, last time vs. Jacksonville (1-14-18, Pittsburgh 28, Jacksonville 22) 7. 49 at Kansas City (OT) (1-8-94, Kansas City 28, Pittsburgh 21) 8. 48 at New England (1-22-17, New England 26, Pittsburgh 22) 9. 46 vs. Denver (1-11-98, Denver 23, Pittsburgh 23) 10. 45 at Baltimore (12-19-76, Pittsburgh 26, Baltimore 19) FEWEST FIRST DOWNS Rank No. Opponent (Date) 1. 11 vs. Baltimore (1-18-09) 2. 12 at New England (1-5-97) 3. 13 4 times, last time at Oakland (12-26-76) 7. 14 vs. Seattle (2-5-06) 8. 15 at Oakland (12-22-73) FEWEST FIRST DOWNS BY OPPONENT	10.	22	vs. Jacksonville (1-14-18)
Rank No. Opponent (Date) 1. 55 vs. San Diego (1-9-83, San Diego 29, Pittsburgh 26) 2. 54 vs. Cleveland (1-10-21, Pittsburgh 34, Cleveland 20) 3. 51 vs. Cleveland (1-5-03, Pittsburgh 30, Cleveland 21) 4. 50 3 times, last time vs. Jacksonville (1-14-18, Pittsburgh 28, Jacksonville 22) 7. 49 at Kansas City (0T) (1-8-94, Kansas City 28, Pittsburgh 21) 8. 48 at New England (1-22-17, New England 26, Pittsburgh 22) 9. 46 vs. Denver (1-11-98, Denver 23, Pittsburgh 23) 10. 45 at Baltimore (12-19-76, Pittsburgh 26, Baltimore 19) FEWEST FIRST DOWNS Rank No. Opponent (Date) 1. 11 vs. Baltimore (1-18-09) 2. 12 at New England (1-5-97) 3. 13 4 times, last time at Oakland (12-26-76) 7. 14 vs. Seattle (2-5-06) 8. 15 at Oakland (12-22-73) FEWEST FIRST DOWNS BY OPPONENT Rank No. Opponent (Date) 1.		22	at Houston (12-31-89)
Rank No. Opponent (Date) 1. 55 vs. San Diego (1-9-83, San Diego 29, Pittsburgh 26) 2. 54 vs. Cleveland (1-10-21, Pittsburgh 34, Cleveland 20) 3. 51 vs. Cleveland (1-5-03, Pittsburgh 30, Cleveland 21) 4. 50 3 times, last time vs. Jacksonville (1-14-18, Pittsburgh 28, Jacksonville 22) 7. 49 at Kansas City (0T) (1-8-94, Kansas City 28, Pittsburgh 21) 8. 48 at New England (1-22-17, New England 26, Pittsburgh 22) 9. 46 vs. Denver (1-11-98, Denver 23, Pittsburgh 23) 10. 45 at Baltimore (12-19-76, Pittsburgh 26, Baltimore 19) FEWEST FIRST DOWNS Rank No. Opponent (Date) 1. 11 vs. Baltimore (1-18-09) 2. 12 at New England (1-5-97) 3. 13 4 times, last time at Oakland (12-26-76) 7. 14 vs. Seattle (2-5-06) 8. 15 at Oakland (12-22-73) FEWEST FIRST DOWNS BY OPPONENT Rank No. Opponent (Date) 1.		MOS	ST FIRST DOWNS BY BOTH TEAMS
2. 54 vs. Cleveland (1-10-21, Pittsburgh 34, Cleveland 20) 3. 51 vs. Cleveland (1-5-03, Pittsburgh 30, Cleveland 21) 4. 50 3 times, last time vs. Jacksonville (1-14-18, Pittsburgh 28, Jacksonville 22) 7. 49 at Kansas City (0T) (1-8-94, Kansas City 28, Pittsburgh 21) 8. 48 at New England (1-22-17, New England 26, Pittsburgh 22) 9. 46 vs. Denver (1-11-98, Denver 23, Pittsburgh 23) 10. 45 at Baltimore (12-19-76, Pittsburgh 26, Baltimore 19) FEWEST FIRST DOWNS Rank No. Opponent (Date) 1. 11 vs. Baltimore (1-18-09) 2. 12 at New England (1-5-97) 3. 13 4 times, last time at Oakland (12-26-76) 7. 14 vs. Seattle (2-5-06) 8. 15 at Oakland (12-22-73) FEWEST FIRST DOWNS BY OPPONENT Rank No. Opponent (Date) 1. 7 vs. Baltimore (1-20-02) 2. 8 vs. Indianapolis (12-29-96) 3. 9 vs. Minnesota (1-12-75) 4. 10	Rank	No.	Opponent (Date)
3. 51 vs. Cleveland (1–5–03, Pittsburgh 30, Cleveland 21) 4. 50 3 times, last time vs. Jacksonville (1–14–18, Pittsburgh 28, Jacksonville 22) 7. 49 at Kansas City (0T) (1–8–94, Kansas City 28, Pittsburgh 21) 8. 48 at New England (1–22–17, New England 26, Pittsburgh 22) 9. 46 vs. Denver (1–11–98, Denver 23, Pittsburgh 23) 10. 45 at Baltimore (12–19–76, Pittsburgh 26, Baltimore 19) FEWEST FIRST DOWNS Rank No. Opponent (Date) 1. 11 vs. Baltimore (1–18–09) 2. 12 at New England (1–5–97) 3. 13 4 times, last time at Oakland (12–26–76) 7. 14 vs. Seattle (2–5–06) 8. 15 at Oakland (12–22–73) FEWEST FIRST DOWNS BY OPPONENT Rank No. Opponent (Date) 1. 7 vs. Baltimore (1–20–02) 2. 8 vs. Indianapolis (12–29–96) 3. 9 vs. Minnesota (1–12–75) 4. 10 3 times, last time vs. Cleveland (1–7–95)	1.	55	vs. San Diego (1-9-83, San Diego 29, Pittsburgh 26)
4. 50 3 times, last time vs. Jacksonville (1-14-18, Pittsburgh 28, Jacksonville 22) 7. 49 at Kansas City (0T) (1-8-94, Kansas City 28, Pittsburgh 21) 8. 48 at New England (1-22-17, New England 26, Pittsburgh 22) 9. 46 vs. Denver (1-11-98, Denver 23, Pittsburgh 23) 10. 45 at Baltimore (12-19-76, Pittsburgh 26, Baltimore 19) FEWEST FIRST DOWNS Rank No. Opponent (Date) 1. 11 vs. Baltimore (1-18-09) 2. 12 at New England (1-5-97) 3. 13 4 times, last time at Oakland (12-26-76) 7. 14 vs. Seattle (2-5-06) 8. 15 at Oakland (12-22-73) FEWEST FIRST DOWNS BY OPPONENT Rank No. Opponent (Date) 1. 7 vs. Baltimore (1-20-02) 2. 8 vs. Indianapolis (12-29-96) 3. 9 vs. Minnesota (1-12-75) 4. 10 3 times, last time vs. Cleveland (1-7-95)	2.	54	vs. Cleveland (1-10-21, Pittsburgh 34, Cleveland 20)
 Jacksonville 22) 49 at Kansas City (OT) (1-8-94, Kansas City 28, Pittsburgh 21) 8. 48 at New England (1-22-17, New England 26, Pittsburgh 22) 9. 46 vs. Denver (1-11-98, Denver 23, Pittsburgh 23) 10. 45 at Baltimore (12-19-76, Pittsburgh 26, Baltimore 19) FEWEST FIRST DOWNS Rank No. Opponent (Date) 11 vs. Baltimore (1-18-09) 2. 12 at New England (1-5-97) 3. 13 4 times, last time at Oakland (12-26-76) 7. 14 vs. Seattle (2-5-06) 8. 15 at Oakland (12-22-73) FEWEST FIRST DOWNS BY OPPONENT Rank No. Opponent (Date) 1. 7 vs. Baltimore (1-20-02) 2. 8 vs. Indianapolis (12-29-96) 3. 9 vs. Minnesota (1-12-75) 4. 10 3 times, last time vs. Cleveland (1-7-95) 	3.	51	vs. Cleveland (1-5-03, Pittsburgh 30, Cleveland 21)
Jacksonville 22 7. 49 at Kansas City (0T) (1-8-94, Kansas City 28, Pittsburgh 21) 8. 48 at New England (1-22-17, New England 26, Pittsburgh 22) 9. 46 vs. Denver (1-11-98, Denver 23, Pittsburgh 23) 10. 45 at Baltimore (12-19-76, Pittsburgh 26, Baltimore 19) FEWEST FIRST DOWNS Rank No. Opponent (Date) 1. 11 vs. Baltimore (1-18-09) 2. 12 at New England (1-5-97) 3. 13 4 times, last time at Oakland (12-26-76) 7. 14 vs. Seattle (2-5-06) 8. 15 at Oakland (12-22-73) FEWEST FIRST DOWNS BY OPPONENT Rank No. Opponent (Date) 1. 7 vs. Baltimore (1-20-02) 2. 8 vs. Indianapolis (12-29-96) 3. 9 vs. Minnesota (1-12-75) 4. 10 3 times, last time vs. Cleveland (1-7-95)	1	50	3 times, last time vs. Jacksonville (1-14-18, Pittsburgh 28,
8. 48 at New England (1-22-17, New England 26, Pittsburgh 22) 9. 46 vs. Denver (1-11-98, Denver 23, Pittsburgh 23) 10. 45 at Baltimore (12-19-76, Pittsburgh 26, Baltimore 19) FEWEST FIRST DOWNS Rank No. Opponent (Date) 1. 11 vs. Baltimore (1-18-09) 2. 12 at New England (1-5-97) 3. 13 4 times, last time at Oakland (12-26-76) 7. 14 vs. Seattle (2-5-06) 8. 15 at Oakland (12-22-73) FEWEST FIRST DOWNS BY OPPONENT Rank No. Opponent (Date) 1. 7 vs. Baltimore (1-20-02) 2. 8 vs. Indianapolis (12-29-96) 3. 9 vs. Minnesota (1-12-75) 4. 10 3 times, last time vs. Cleveland (1-7-95)	4.	30	·
9.		49	
10. 45 at Baltimore (12-19-76, Pittsburgh 26, Baltimore 19) FEWEST FIRST DOWNS Rank No. Opponent (Date) 1. 11 vs. Baltimore (1-18-09) 2. 12 at New England (1-5-97) 3. 13 4 times, last time at Oakland (12-26-76) 7. 14 vs. Seattle (2-5-06) 8. 15 at Oakland (12-22-73) FEWEST FIRST DOWNS BY OPPONENT Rank No. Opponent (Date) 1. 7 vs. Baltimore (1-20-02) 2. 8 vs. Indianapolis (12-29-96) 3. 9 vs. Minnesota (1-12-75) 4. 10 3 times, last time vs. Cleveland (1-7-95)		48	
Rank No. Opponent (Date)			
Rank No. Opponent (Date) 1. 11 vs. Baltimore (1-18-09) 2. 12 at New England (1-5-97) 3. 13 4 times, last time at Oakland (12-26-76) 7. 14 vs. Seattle (2-5-06) 8. 15 at Oakland (12-22-73) FEWEST FIRST DOWNS BY OPPONENT Rank No. Opponent (Date) 1. 7 vs. Baltimore (1-20-02) 2. 8 vs. Indianapolis (12-29-96) 3. 9 vs. Minnesota (1-12-75) 4. 10 3 times, last time vs. Cleveland (1-7-95)	10.	45	
1. 11 vs. Baltimore (1-18-09) 2. 12 at New England (1-5-97) 3. 13 4 times, last time at Oakland (12-26-76) 7. 14 vs. Seattle (2-5-06) 8. 15 at Oakland (12-22-73) FEWEST FIRST DOWNS BY OPPONENT Rank No. Opponent (Date) 1. 7 vs. Baltimore (1-20-02) 2. 8 vs. Indianapolis (12-29-96) 3. 9 vs. Minnesota (1-12-75) 4. 10 3 times, last time vs. Cleveland (1-7-95)			FEWEST FIRST DOWNS
2. 12 at New England (1-5-97) 3. 13 4 times, last time at Oakland (12-26-76) 7. 14 vs. Seattle (2-5-06) 8. 15 at Oakland (12-22-73) FEWEST FIRST DOWNS BY OPPONENT Rank No. Opponent (Date) 1. 7 vs. Baltimore (1-20-02) 2. 8 vs. Indianapolis (12-29-96) 3. 9 vs. Minnesota (1-12-75) 4. 10 3 times, last time vs. Cleveland (1-7-95)	Rank	No.	Opponent (Date)
3.	1.	11	vs. Baltimore (1–18–09)
7.	2.	12	at New England (1-5-97)
8.	3.	13	4 times, last time at Oakland (12-26-76)
FEWEST FIRST DOWNS BY OPPONENT Rank No. Opponent (Date) 1. 7 vs. Baltimore (1-20-02) 2. 8 vs. Indianapolis (12-29-96) 3. 9 vs. Minnesota (1-12-75) 4. 10 3 times, last time vs. Cleveland (1-7-95)	7.	14	vs. Seattle (2-5-06)
Rank No. Opponent (Date) 1. 7 vs. Baltimore (1-20-02) 2. 8 vs. Indianapolis (12-29-96) 3. 9 vs. Minnesota (1-12-75) 4. 10 3 times, last time vs. Cleveland (1-7-95)	8.	15	at Oakland (12–22–73)
Rank No. Opponent (Date) 1. 7 vs. Baltimore (1-20-02) 2. 8 vs. Indianapolis (12-29-96) 3. 9 vs. Minnesota (1-12-75) 4. 10 3 times, last time vs. Cleveland (1-7-95)		FEV	NEST FIRST DOWNS BY OPPONENT
1. 7 vs. Baltimore (1-20-02) 2. 8 vs. Indianapolis (12-29-96) 3. 9 vs. Minnesota (1-12-75) 4. 10 3 times, last time vs. Cleveland (1-7-95)	Rank		
2. 8 vs. Indianapolis (12-29-96) 3. 9 vs. Minnesota (1-12-75) 4. 10 3 times, last time vs. Cleveland (1-7-95)			
3. 9 vs. Minnesota (1-12-75) 4. 10 3 times, last time vs. Cleveland (1-7-95)		8	
4. 10 3 times, last time vs. Cleveland (1-7-95)		9	
7. 11 vs. Houston (1-6-80)	4.	10	
	7.	11	vs. Houston (1-6-80)



		MOST FIRST DOWNS RUSHING
Rank	No.	Opponent (Date)
1.	18	vs. Buffalo (12-22-74)
2.	16	vs. Indianapolis (12–29–96)
3.	14	vs. Miami (12–30–79)
	14	vs. Cleveland (1-7-95)
5.	13	vs. Baltimore (12-27-75)
	MOST I	FIRST DOWNS RUSHING BY OPPONENT
Rank	No.	Opponent (Date)
1.	14	at Oakland (12-22-73)
2.	13	at Los Angeles Raiders (1–1–84)
3.	11	vs. Miami (12–31–72)
4.	10	2 times, last time at Tennessee (1–11–03)
	F	'EWEST FIRST DOWNS RUSHING
Rank	No.	Opponent (Date)
1.	1	vs. Baltimore (1-18-09)
2.	2	vs. Dallas (1-21-79)
3.	3	3 times, last time at New England (1–22–17)
6.	4	6 times, last time vs. Jacksonville (1-14-18)
F	EWEST	FIRST DOWNS RUSHING BY OPPONENT
Rank	No.	Opponent (Date)
1.	0	3 times, last time vs. Baltimore (1-20-02)
4.	1	3 times, last time vs. Miami (1-8-17)
7.	2	7 times, last time vs. N.Y. Jets (1-23-11)
14.	3	3 times, last time vs. Cleveland (1-7-95)
		MOST FIRST DOWNS PASSING
Rank	No.	Opponent (Date)
1.	29	vs. Cleveland (1–10–21)
2.	24	vs. Cleveland (1-5-03)
3.	23	vs. Jacksonville (1-14-18)
4.	19	vs. San Diego (1–9–83)
5.	18	at New England (1-22-17)
6.	17	2 times, last time vs. Jacksonville (1–5–08)
	MOST 1	FIRST DOWNS PASSING BY OPPONENT
Rank	No.	Opponent (Date)
Rank 1.	No. 20	Opponent (Date) vs. Arizona (2-1-09)
1.	20	vs. Arizona (2-1-09)
1.	20 19	vs. Arizona (2-1-09) 2 times, last time at Kansas City (OT) (1-8-94)
1. 2. 4.	20 19 18	vs. Arizona (2–1–09) 2 times, last time at Kansas City (OT) (1–8–94) 4 times, last at Tennessee (1–11–03)
1. 2. 4. 8.	20 19 18 17 16	vs. Arizona (2-1-09) 2 times, last time at Kansas City (OT) (1-8-94) 4 times, last at Tennessee (1-11-03) at New England (1-22-17) vs. Miami (1-8-17)
1. 2. 4. 8. 9.	20 19 18 17 16	vs. Arizona (2–1–09) 2 times, last time at Kansas City (OT) (1–8–94) 4 times, last at Tennessee (1–11–03) at New England (1–22–17) vs. Miami (1–8–17) *EWEST FIRST DOWNS PASSING
1. 2. 4. 8. 9.	20 19 18 17 16	vs. Arizona (2-1-09) 2 times, last time at Kansas City (OT) (1-8-94) 4 times, last at Tennessee (1-11-03) at New England (1-22-17) vs. Miami (1-8-17) *EWEST FIRST DOWNS PASSING Opponent (Date)
1. 2. 4. 8. 9. Rank 1.	20 19 18 17 16 No.	vs. Arizona (2-1-09) 2 times, last time at Kansas City (OT) (1-8-94) 4 times, last at Tennessee (1-11-03) at New England (1-22-17) vs. Miami (1-8-17) **EWEST FIRST DOWNS PASSING Opponent (Date) vs. Baltimore (12-27-75)
1. 2. 4. 8. 9. Rank 1. 2.	20 19 18 17 16 No. 3	vs. Arizona (2-1-09) 2 times, last time at Kansas City (OT) (1-8-94) 4 times, last at Tennessee (1-11-03) at New England (1-22-17) vs. Miami (1-8-17) *EWEST FIRST DOWNS PASSING Opponent (Date) vs. Baltimore (12-27-75) vs. Minnesota (1-12-75)
1. 2. 4. 8. 9. Rank 1. 2. 3.	20 19 18 17 16 No. 3 4	vs. Arizona (2-1-09) 2 times, last time at Kansas City (OT) (1-8-94) 4 times, last at Tennessee (1-11-03) at New England (1-22-17) vs. Miami (1-8-17) *EWEST FIRST DOWNS PASSING Opponent (Date) vs. Baltimore (12-27-75) vs. Minnesota (1-12-75) 3 times, last time vs. Dallas (1-18-76)
1. 2. 4. 8. 9. Rank 1. 2. 3.	20 19 18 17 16 No. 3 4 6	vs. Arizona (2-1-09) 2 times, last time at Kansas City (OT) (1-8-94) 4 times, last at Tennessee (1-11-03) at New England (1-22-17) vs. Miami (1-8-17) *EWEST FIRST DOWNS PASSING Opponent (Date) vs. Baltimore (12-27-75) vs. Minnesota (1-12-75) 3 times, last time vs. Dallas (1-18-76) *FIRST DOWNS PASSING BY OPPONENT
1. 2. 4. 8. 9. Rank 1. 2. 3. Rank	20 19 18 17 16 No. 3 4 6 EWEST	vs. Arizona (2-1-09) 2 times, last time at Kansas City (OT) (1-8-94) 4 times, last at Tennessee (1-11-03) at New England (1-22-17) vs. Miami (1-8-17) *EWEST FIRST DOWNS PASSING Opponent (Date) vs. Baltimore (12-27-75) vs. Minnesota (1-12-75) 3 times, last time vs. Dallas (1-18-76) *FIRST DOWNS PASSING BY OPPONENT Opponent (Date)
1. 2. 4. 8. 9. Rank 1. 2. 3.	20 19 18 17 16 No. 3 4 6	vs. Arizona (2-1-09) 2 times, last time at Kansas City (OT) (1-8-94) 4 times, last at Tennessee (1-11-03) at New England (1-22-17) vs. Miami (1-8-17) *EWEST FIRST DOWNS PASSING Opponent (Date) vs. Baltimore (12-27-75) vs. Minnesota (1-12-75) 3 times, last time vs. Dallas (1-18-76) *FIRST DOWNS PASSING BY OPPONENT

	MOST F	IRST DOWNS BY PENALTY (STEELERS)
Rank	No.	Opponent (Date)
1.	5	3 times, last time at Cincinnati (1–9–16)
4.	4	3 times, last time vs. N.Y. Jets (1–23–11)
7.	3	6 times, last time vs. Miami (1-8-17)
	MOST F	IRST DOWNS BY PENALTY (STEELERS)
Rank	No.	Opponent (Date)
1.	4	2 times, last time vs. San Diego (1–9–83)
3.	3	7 times, last time at Kansas City (1–15–17)
10.	2	18 times, last time vs. Baltimore (1–15–11)
		MOST NET YARDS GAINED
Rank	No.	Opponent (Date)
1.	553	vs. Cleveland (1-10-21)
2.	545	vs. Jacksonville (1-14-18)
3.	526	at Baltimore (12-19-76)
4.	455	at Miami (1-6-85)
5.	438	vs. Buffalo (12-22-74)
6.	432	vs. Cleveland (1-5-03)
	MOST	F NET YARDS GAINED BY OPPONENT
Rank	No.	Opponent (Date)
1.	569	at Miami (1-6-85)
2.	479	vs. San Diego (1-9-83)
3.	447	2 times, last time at Denver (1–8–12)
5.	431	at New England (1-22-17)
6.	430	at Tennessee (1–11–03)
		FEWEST NET YARDS GAINED
Rank	No.	Opponent (Date)
1.	213	at New England (1-5-97)
2.	223	at Oakland (12-22-73)
3.	237	at Oakland (12-26-76)
4.	240	vs. Buffalo (1-9-93)
5.	250	vs. Miami (12-31-72)
	FEWE!	ST NET YARDS GAINED BY OPPONENT
Rank	No.	Opponent (Date)
1.	119	vs. Minnesota (1-12-75)
2.	126	vs. Baltimore (1-15-11)
3.	142	vs. Houston (1-7-79)
4.	146	vs. Indianapolis (12-29-96)
5.	150	vs. Baltimore (1–20–02)
		MOST TOTAL PLAYS
Rank	No.	Opponent (Date)
1.	84	vs. Cleveland (1-10-21)
	84	vs. Dallas (1-28-96)
3.	80	2 times, last time vs. San Diego (1-15-95)
5.	78	2 times, last vs. Jacksonville (1–14–18)
7.	76	at Denver (12–24–77)
8.	74	3 times, last vs. Jacksonville (1–5–08)

www.steelers.com
y @Steelers
 y @Steelers
 Q @Steelers
 Q @Steelers



56

52

STEELERS IN THE POSTSEASON

	O I LL	DENS IN THE TOSTOLMOON
	M	OST TOTAL PLAYS BY OPPONENT
Rank	No.	Opponent (Date)
1.	82	at Tennessee (OT) (1-11-03)
2.	81	at Kansas City (OT) (1-8-94)
3.	77	vs. Seattle (2-5-06)
4.	76	vs. Oakland (1-4-76)
5.	74	at Oakland (12-22-73)
		FEWEST TOTAL PLAYS
Rank	No.	Opponent (Date)
1.	46	at Oakland (12-22-73)
2.	48	vs. Miami (12-31-72)
3.	54	vs. Miami (1-8-17)
	_	

6.	58	3 times, last time vs. Arizona (2-1-09)
	FEWE	ST TOTAL PLAYS BY OPPONENT
Rank	No.	Opponent (Date)
1.	47	3 times, last time vs. San Diego (1–15–95)
4.	49	at Kansas City (1–15–17)
5.	50	3 times, last time vs. San Diego (1–11–09)
8.	51	vs. Baltimore (1-20-02)

2 times, last time vs. Seattle (2-5-06)

MOST YARDS GAINED RUSHING		
Rank	No.	Opponent (Date)
1.	249	vs. Minnesota (1-12-75)
2.	238	vs. Cleveland (1-7-95)
3.	235	vs. Buffalo (12-22-74)
4.	231	vs. Indianapolis (12-29-96)
5.	225	at Baltimore (12–19–76)

3 times, last time vs. Indianapolis (12-29-96)

	MOST YARDS GAINED RUSHING BY OPPONENT		
Rank	No.	Opponent (Date)	
1.	232	at Oakland (12-22-73)	
2.	194	at New England (1-5-97)	
3.	193	vs. Miami (12-31-72)	
4.	188	at Los Angeles Raiders (1-1-84)	
5.	169	vs. Buffalo (1-9-93)	

FEWEST YARDS GAINED RUSHING		
Rank	No.	Opponent (Date)
1.	43	vs. Jacksonville (1-5-08)
2.	52	vs. Cleveland (1–10–21)
	52	vs. Baltimore (1–18–09)
4.	54	at New England (1–22–17)
5.	58	2 times, last time vs. Arizona (2-1-09)
7.	65	at Oakland (12-22-73)

FEWEST YARDS GAINED RUSHING BY OPPONENT		
Rank	No.	Opponent (Date)
1.	15	vs. San Diego (1-11-09)
2.	17	vs. Minnesota (1-12-75)
3.	22	vs. Baltimore (1-20-02)
4.	24	vs. Houston (1-6-80)
5.	25	vs. Miami (12-30-79)
6.	29	at Oakland (12-29-74)

		2020 SEASON IN-REVIEW 263
	,	ACCOM DISCUSSION AMERICAN
		MOST RUSHING ATTEMPTS
Rank	No.	Opponent (Date)
1.	57	vs. Minnesota (1-12-75)
2.	51	3 times, last time vs. Cleveland (1-7-95)
5.	50	at Oakland (12-29-74)
6.	49	vs. Baltimore (1-20-02)
7.	47	vs. Houston (1-7-79)
	MOST	RUSHING ATTEMPTS BY OPPONENT
Rank	No.	Opponent (Date)
1.	55	at Oakland (12-22-73)
2.	51	at Oakland (12-26-76)
3.	49	vs. Miami (12-31-72)
4.	41	vs. Baltimore (12-27-75)
5.	39	vs. Buffalo (1-9-93)
		FEWEST RUSHING ATTEMPTS
Rank	No.	Opponent (Date)

FEWEST RUSHING ATTEMPTS			
Rank	No.	Opponent (Date)	
1.	16	vs. Cleveland (1–10–21)	
2.	18	vs. Jacksonville (1-14-18)	
3.	19	2 times, last time vs. Denver (1–17–06)	
5.	20	4 times, last time at New England (1-22-17)	
9.	21	at Oakland (12-26-76)	
10.	22	vs. New England (1-27-02)	

	FEWEST RUSHING ATTEMPTS BY OPPONENT		
Rank	No.	Opponent (Date)	
1.	11	2 times, last time vs. San Diego (1-11-09)	
3.	12	vs. Arizona (2-1-09)	
4.	13	vs. Green Bay (2-6-11)	
5.	14	2 times, last time at Kansas City (1–15–17)	

MOST NET YARDS GAINED PASSING		
Rank	No.	Opponent (Date)
1.	501	vs. Cleveland (1–10–21)
2.	462	vs. Jacksonville (1-14-18)
3.	349	vs. San Diego (1-15-95)
4.	343	vs. Cleveland (1-5-03)
5.	325	vs. San Diego (1-9-83)
6.	319	vs. Baltimore (1-3-15)

Rank	No.	Opponent (Date)
1.	435	at Miami (1-6-85)
2.	409	vs. Cleveland (1-5-03)
3.	374	2 times, last time at New England (1-22-17)
5.	333	vs. San Diego (1-9-83)
6.	331	at Tennessee (1–11–03)

	FEV	VEST NET TAKUS UNINED PASSINU
Rank	No.	Opponent (Date)
1.	43	vs. Philadelphia (12-21-47)
2.	76	vs. Baltimore (12-27-75)
3.	84	vs. Minnesota (1-12-75)
4.	90	at New England (1–5–97)
5.	95	at Oakland (12-29-74)

y @Steelers
 y @SteelersPRDept
 f /Steelers
 Q @Steelers
 ♣ @Steelers

www.steelers.com



FEV	VEST NI	ET YARDS GAINED PASSING BY OPPONENT
Rank	No.	Opponent (Date)
1.	63	at Oakland (12-26-76)
2.	70	vs. Houston (1–7–79)
3.	72	vs. Baltimore (12-27-75)
4.	78	vs. Oakland (12–23 72)
5.	91	vs. Baltimore (1-15-11)
		MOST PASS ATTEMPTS
Rank	No.	Opponent (Date)
1.	68	vs. Cleveland (1-10-21)
2.	58	vs. Jacksonville (1-14-18)
3.	54	vs. San Diego (1-15-95)
4.	49	vs. Dallas (1-28-96)
5.	48	2 times, last time vs. Baltimore (1-3-15)
7.	47	at New England (1-22-17)
	MOS	T PASS ATTEMPTS BY OPPONENT
Rank	No.	Opponent (Date)
1.	49	vs. Seattle (2-5-06)
2.	48	at Houston (OT) (12–31–89)
3.	45	at Tennessee (1–11–03)
4.	44	2 times, last time vs. New England (1–3–98)
6.	43	2 times, last time vs. Arizona (2–1–09)
		FEWEST PASS ATTEMPTS
Rank	No.	Opponent (Date)
1.	13	vs. Baltimore (12-27-75)
2.	14	vs. Minnesota (1-12-75)
3.	17	at Oakland (12-29-74)
4.	18	2 times, last time vs. Miami (1-8-17)
6.	19	3 times, last time vs. N.Y. Jets (1-23-11)
	FEWE	EST PASS ATTEMPTS BY OPPONENT
Rank	No.	Opponent (Date)
1.	16	2 times, last time at Oakland (12–26–76)
3.	17	at Oakland (12-22-73)
4.	18	vs. Philadelphia (12-21-47)
5.	20	at Denver (1-7-90)
6.	21	2 times, last time at Denver (1-8-12)
		MOST PASS COMPLETIONS
Rank	No.	Opponent (Date)
1.	47	vs. Cleveland (1-10-21)
2.	37	vs. Jacksonville (1-14-18)
3.	33	vs. Baltimore (1-3-15)
4.	32	vs. San Diego (1-15-95)
5.	31	at New England (1-22-17)
6.	30	vs. Cleveland (1-5-03)
7.	29	vs. Jacksonville (1-5-08)
	MOST	PASS COMPLETIONS BY OPPONENT
Rank	No.	Opponent (Date)
1.	32	at New England (1–22–17)
	31	vs. Arizona (2–1–09)
2.	101	V3. / \ I \ CO I \ CO
2. 3. 6.	29	3 times, last time vs. Miami (1–8–17) 2 times, last time at Tennessee (OT) (1–11–03)

		FEWERT DACE COMPLETIONS
		FEWEST PASS COMPLETIONS
Rank	No.	Opponent (Date)
<u> . </u>	4	vs. Philadelphia (12-21-47)
)	8	2 times, last time vs. Baltimore (12-27-75)
·.	9	2 times, last time vs. Dallas (1–18–76)
).	10	3 times, last time vs. N.Y. Jets (1–23–11) 2 times, last time vs. Houston (1–7–79)
⁷ .		T PASS COMPLETIONS BY OPPONENT
Rank	No.	Opponent (Date)
	8	vs. Baltimore (12-27-75)
	9	vs. Jacksonville (1–5–08)
	1.4	3 times, last time at Denver (1–8–12)
2.	11 12	6 times, last time vs. San Diego (1–15–95) 4 times, last time at Denver (1–7–90)
Ζ.		
		PASS COMPLETIONS BY BOTH TEAMS
Rank	No.	Opponent (Date)
	91	vs. Cleveland (1-5-03)
	89	at New England (1-22-17)
	87	at Tennessee (0T) (1-11-03)
·.	86	at Kansas City (0T) (1-8-94)
	84	vs. Jacksonville (1–14–18)
i.	81 OCT D	3 times, last time vs. New England (1-27-02)
		SSES HAD INTERCEPTIONS (STEELERS)
Rank	No.	Opponent (Date)
	4	vs. Cleveland (1–10–21)
	3	10 times, last time vs. Jacksonville (1–5–08)
M	IUST PA	ISSES HAD INTERCEPTIONS (OPPONENT)
lank	No.	Opponent (Date)
	5	vs. Houston (1–7–79)
	3	6 times, last time vs. Baltimore (1–18–09)
	2	13 times, last time vs. Jacksonville (1–5–08)
	MO	IST SACKS ALLOWED (SINCE 1982)
ank	No.	Opponent (Date)
	7.0	vs. Buffalo (1-9-93)
	6.0	2 times, last time vs. Baltimore (1–15–11)
	5.0	3 times, last time vs. Baltimore (1–3–15)
		MOST SACKS (SINCE 1982)
lank	No.	Opponent (Date)
	5.0	3 times, last time vs. Miami (1-8-17)
	4.0	7 times, last time vs. Jacksonville (1-5-08)
1.	3.0	8 times, last time at Cincinnati (1–9–16)
		MOST PUNTS
lank	No.	Opponent (Date)
	9	2 times, last time vs. New England (1-3-98)
	8	at Los Angeles Raiders (1–1–84)
· ·	7	6 times, last time at Cincinnati (1–9–16)
		MOST PUNTS BY OPPONENT
Rank	No.	Opponent (Date)
	9	vs. Baltimore (12-27-75)
).	8	3 times, last time vs. Baltimore (1-20-02)
).	7	7 times, last time vs. Baltimore (1-18-09)

www.steelers.com



		CEWECT DINTE			
FEWEST PUNTS					
Rank	No.	Opponent (Date)			
1.	1	4 times, last time at Kansas City (1–15–17)			
5.	2	8 times, last time vs. Jacksonville (1–14–18)			
		FEWEST PUNTS BY OPPONENT			
Rank	No.	Opponent (Date)			
1.	1	vs. San Diego (1–9–83)			
2.	2	6 times, last time at New England (1–22–17)			
8.	3	at Cincinnati (1–8–06)			
	HIGHES	T PUNTING AVERAGE (MIN. 3 PUNTS)			
Rank	No.	Opponent (Date)			
1.	51.3	vs. Miami (12-31-72)			
2.	51.0	2 times, last time vs. Green Bay (2-6-11)			
4.	48.7	vs. Seattle (2-5-06)			
5.	48.5	vs. Baltimore (1-15-11)			
6.	48.2	vs. Oakland (12-23-72)			
HIG	HEST F	PUNTING AVERAGE BY OPPONENT (MIN. 3			
		PUNTS)			
Rank	No.	Opponent (Date)			
1.	53.8	vs. Baltimore (1-15-11)			
2.	50.2	vs. Seattle (2-5-06)			
3.	50.0	2 times, last time vs. Jacksonville (1–5–08)			
5.	47.2	vs. San Diego (1–11–09)			
6.	47.0	at Denver (1-17-06)			
		MOST PENALTIES			
Rank	No.	Opponent (Date)			
1.	12	at Baltimore (12-19-76)			
2.	11	vs. Denver (12-30-78)			
3.	10	2 times, last time at Cincinnati (1–9–16)			
		MOST PENALTIES BY OPPONENT			
Rank	No.	Opponent (Date)			
1.	12	vs. New England (1–27–02)			
2.	11	vs. Arizona (2–1–09)			
3.	9	5 times, last time at Indianapolis (1–15–06)			
J.		MOST YARDS PENALIZED			
D I.	N.				
Rank	No.	Opponent (Date)			
1. 1	142	at Cincinnati (1-9-16)			
2.	122	vs. Minnesota (1-12-75)			
3.	114	vs. Baltimore (1-3-15)			
	MOS'				
Rank	No.	Opponent (Date)			
1.	106	vs. Arizona (2-1-09)			
2.	104	2 times, last time vs. San Diego (1–11–09)			
4.	92	at Tennessee (1-11-03)			
		MOST TURNOVERS			
Rank	No.	Opponent (Date)			
1.	7	vs. Oakland (1-4-76)			
2.	5	3 times, last time vs. Cleveland (1–10–21)			
_	1.4	1 (4 5 00)			

	MOST TURNOVERS BY OPPONENT					
Rank	No.	Opponent (Date)				
1.	9	vs. Houston (1-7-79)				
2.	5	2 times, last time vs. Oakland (1-4-76)				
4.	4	8 times, last time at Cincinnati (1-9-16)				
	MOST FUMBLES LOST					
Rank	No.	Opponent (Date)				
1.	4	vs. Oakland (1-4-76)				
2.	3	3 times, last time vs. Miami (12-30-79)				
5.	2	7 times, last time vs. Baltimore (1–15–11)				
	MO	ST FUMBLES LOST BY OPPONENT				
Rank	No.	Opponent (Date)				
1.	4	vs. Houston (1-7-79)				
2.	3	2 times, last time at Cincinnati (1–9–16)				
4.	2	13 times, last time vs. Miami (1-8-17)				

4

6 times, last time vs. Jacksonville (1–5–08)